

Forecaster

PREMIUM PLAYER ANAL

PLAYER PROFILES FANTASY PROJECTIONS **PRINTER-FRIENDLY TIP SHEETS**

> MIKE TROUT LOS ANGELES ANGELS

J. UPTON ン

10 WHO TO WATCH

The Sports

BREAKOUT STARS IMPACT ROOKIES SURE-FIRE SLEEPERS

HARPER ightarrow



THE LOWDOWN TEAM REPORTS **PROJECTED LINEUPS** SMART STATS **BOLD PREDICTIONS**

GET THE EDGE THE ULTIMATE GUIDE FOR FANTASY DOMINANCE



CONTENTS

Player Index	3
Get the Edge	4
Team Previews	10
Catchers	26
First Basemen	28
Second Basemen	30
Third Basemen	32
Shortstops	34
Outfielders	36
Designated Hitters	42
Starting Pitchers	43
Relief Pitchers	53
Printer-friendly Tip Sheets	60-77
Depth charts	78
2012 Statistics	83
Abbreviations	91

Editor-in-Chief Mario Prata

Chief of Statistics and Production Nicolas Chabot

Managing Editor Luke Rheaume

Editors

Gabriel Farnesi, Duff Wallis, Glenn Gingerich, Huy-Du Nguyen (Statistics), Danh Nguyen (Statistics)

Photography Icon Sports Media



Published by XML Team Solutions Inc.

President Alan Karben

Executive Director, Project Management Casev Trauer

Director, Software Development Paul Kellv

Director, Information Technology Gary Lawrence Murphy

Director, Sales Jerry Karben

Director, Business Development and Enterprise Sales Digger Turnbull

Director, Editorial Mario Prata

XML Team Solutions Inc. Phone: 800.XML.TEAM www.xmlteam.com

Copyright © 2013 XML Team Solutions Inc. All rights reserved. Reproduction in whole or in part without prior written permission of the Publisher is prohibited. Although every effort is taken to ensure the accuracy in this product, The Sports Forecaster and/or XML Team Solutions Inc. and/or its partners assume no responsibility for statistical or content errors.

February 25, 2013

USER GUIDE

Welcome to this ninth edition of The Sports Forecaster's online fantasy baseball special, the only draft-day package of facts, advice and tip sheets you need for your fantasy league. The following pages will provide a heads-up view of what to expect in the MLB in 2013, both team-wise and player-wise. A few pointers to keep in mind:

The Forecasts

Each player was analyzed separately, keeping in mind his skills, his position in the depth chart, his teammates, his health history and all other factors (contract disputes, suspensions, law problems, etc) that could affect his performance in the 2012 season. Predicting a player's statistical forecast is not a perfect science; there is no magic formula that will guarantee the outcome of a season. Add in the inevitable injuries, training-camp performances, feuds with managers/coaching staff, etc., and the job becomes that much harder. However, do use the player forecasts as a tool to help you make better picks. The first few rounds in a draft are usually easy enough. Go with the best player available. But once the fifth or sixth round begins, here's your tool to help make your selections. And remember, the difference between a .300 and .260 hitter over the course of a season is only ONE more hit per week!

The Forecaster Value (FV)

Forecaster Values are based on a scale of 99 (70 being the league average). It's important to keep in mind that they were awarded strictly on a fantasy basis. It's also important to note that the values were attributed by position-all the hitters mixed together, the starting pitchers and the relief pitchers-meaning that the top players at those positions have a Value of 99. In order to come up with the Forecaster Value, we've taken into account-although at variable degreesseveral statistical factors which are usually highly rewarded (or not) in fantasy leagues, most notably: runs, total bases, RBI, walks, strikeouts and stolen bases for hitters and innings pitched, wins, losses, saves, hits allowed, walks, strikeouts and ERA for pitchers.

The Grades

Grades from the projected lineup within the teamby-team previews are derived from both past performance and future projections. All grades are 100 per cent stats based. They run from A+ to F. The league average is always C+. The grades don't necessary follow an exact percentage curve but the categories were split into nine groups, which are not always equal. To be graded in certain categories, a player must have played a minimum number of games, received a certain number of at-bats or logged enough innings. If the minimum numbers were not reached, or in cases of insufficient data to grade the player, a hyphen (-) is used in its place.

On Base Percentage

A player with a good OBP will give you points in numerous stat categories. All in all, on-base percentage is a more powerful stat than batting average or slugging percentage. Basic baseball: getting on base and not recording an out.

Power

If you subtract batting average from slugging percentage, you get a better result of a batter's power potential (i.e.: subtracting singles from the slugging percentage). You might come across a 40-homer player with a grade lower than a 30-homer player, because this rating is not about the number of home runs but rather the average number of times a player doesn't stop at first base when he puts the ball in play. The stats line for a pitcher is along the same lines. You can take any hurler and make him toss the exact same 90 pitches to the same batting lineup (assuming the

Im Be sure to click on player names in each team's projected lineup, as well as in the Tip Sheets (p. 60-81), for The Sports Forecaster's in-depth online bios and stats.

batters would swing the exact same way every time), but in different parks or with different teammates, and you will never get the same result twice. There are two exceptions to this rule: walks and strikeouts. If you push the analysis a little further, K/9IP (strikeouts per nine innings) is the only percentage for which the pitcher is 100 per cent responsible. We used the K/9IP stats to grade pitchers under the power category; it's not about throwing fireballs, but rather about the pitchers who are successful in making batters return to the dugout with their bats still in their hands.

Steals

Steal, steal, steal... it's as simple as that. The grade is not about general speed (triples, fielding range), and it's not about having a good stolenbase percentage either. Many fantasy leaguers don't pay attention to speedsters because they don't collect as many points in other categories. However in most leagues, 40 stolen bases is worth as much as 40 home runs! If at some point during the draft you hesitate between two players, don't forget to check his steals grade.

Consistency

Relief pitchers can make a huge impact on your fantasy team, despite only logging a few innings every second or third day. A bad outing is a lot worse for your ERA and WHIP than one inning without giving up a run. Similar to the quality start for the starting pitchers, a reliever is given one quality outing when, in any amount of innings pitched in relief, no runs were earned and less than 20 per cent of batters faced reached base.

Stamina

The stamina grade is self-explanatory. The IP/ GS (innings pitched per games started) statistic was used to measure stamina for starting pitchers. Some fantasy leagues prefer not to give any points for innings pitched, especially in leagues that adopt an unlimited number of roster moves during the season. Others think the number of innings pitched has nothing to do with performance.

Control

Pitchers who stay ahead of hitters (in the count) are usually more successful. We would have to analyze every at-bat to know exactly how often a pitcher is ahead or not ahead in the count, but the K/BB (strikeouts to walks) ratio gives us a pretty good idea of a pitcher's control.

Position eligibility: based on a minimum of 15 games played at that position in 2012. Best is always to verify with your league commish as to the requirements in this category.

See abbreviations on page 91.

Note: All ages are as of April 1, 2013.

Don't miss our late March Update edition of this Fantasy Preview magazine. What went down at camp? Which rookies will start the season in the bigs? We'll have all the info you need! - SportsForecaster.com



Player index

58

58

30

58

56 56

28

30

48

33

46

35

34

37

51

33

26

35

56

51

47

58

26

33 53

34

55

44

50

53 35

31

56

50 36

40

39

51

50

45

30

55

57 29

38

32

57 42

53

42

51

40

46 41

56

49

31

41

37

37

26

36

51

56

41

53

36 46

27

47

43

51

45

58

55

42

34 35

39

32

45

39 43

32

30

42

55

51

31

29

30

38

47

31

56

Aardsma, David, NYY Aceves, Alfredo, Bos Ackley, Dustin, Sea Affeldt, Jeremy, SF Alburguergue, Al, Det Allen, Cody, Cle Alonso, Yonder, SD Altuve, Jose, Hou Alvarez, Henderson, Mia Alvarez, Pedro, Pit Anderson, Brett, Oak Andino, Robert, Sea Andrus, Elvis, Tex Aoki, Norichika, Mil Archer, Chris, TB Arenado, Nolan, Col Arencibia, J.P., Tor Arias, Joaquin, SF Arredondo, Jose, Cin Arrieta, Jake, Bal Arrovo, Bronson, Cin Aumont, Phillippe, Phi Avila, Alex, Det Aviles, Mike, Cle Axford, John, Mil Avbar, Erick, LAA Bailey, Andrew, Bos Bailey, Homer, Cin Baker, Scott, ChC Balfour, Grant, Oak Barmes, Clint, Pit Barney, Darwin, ChC Bastardo, Antonio, Phi Bauer, Trevor, Cle Bautista, Jose, Tor Baxter, Mike, NYM Bay, Jason, Sea Beachy, Brandon, Atl Beavan, Blake, Sea Beckett, Josh, LAD Beckham, Gordon, CWS Belisario, Ronald, LAD Belisle, Matt. Col Belt, Brandon, SF Beltran, Carlos, StL Beltre, Adrian, Tex Benoit, Joaquin, Det Berkman, Lance, Tex Betancourt Rafael Col Betemit, Wilson, Bal Billingsley, Chad, LAD Blanco, Gregor, SF Blanton, Joe, LAA Boesch, Brennan, Det Boggs, Mitchell, StL Bonderman, Jeremy, Sea Bonifacio, Emilio, Tor Bourjos, Peter, LAA Bourn, Michael, Cle Brantley, Michael, Cle Brantly, Rob, Mia Braun, Ryan, Mil Britton, Zach, Bal Brothers, Rex, Col Brown, Domonic, Phi Broxton, Jonathan, Cin Bruce, Jay, Cin Buchholz, Clay, Bos Buck, John, NYM Buehrle, Mark, Tor Bumgarner, Madison, SF Bundy, Dylan, Bal Burnett A.J. Pit Burnett, Sean, LAA Burton, Jared, Min Butler, Billy, KC Cabrera, Asdrubal, Cle Cabrera Everth SD Cabrera, Melky, Tor Cabrera, Miguel, Det Cahill, Trevor, Ari Cain, Lorenzo, KC Cain. Matt. SF Callaspo, Alberto, LAA Cano, Robinson, NYY Canzler, Russ, Bal Capps, Carter, Sea Capuano, Chris, LAD Carpenter, Matt, StL Carp. Mike. Bos Carroll, Jamey, Min Carter, Chris, Hou Cashner, Andrew, SD Casilla, Alexi, Bal Casilla, Santiago, SF

Castillo, Welington, ChC 27 26 Castro, Jason, Hou Castro, Starlin, ChC 34 57 Cedeno, Xavier, Hou Cespedes, Yoenis, Oak 36 46 Chacin, Jhoulys, Col Chamberlain, Joba, NYY 58 Chapman, Aroldis, Cin 46 Chatwood, Tyler, Col 52 Chavez, Eric, Ari 33 51 Chen, Bruce, KC Chen, Wei-Yin, Bal 44 Chisenhall, Lonnie, Cle 33 Choo, Shin-Soo, Cin 38 54 Cishek, Steve, Mia 55 Clippard, Tyler, Wsh Cloyd, Tyler, Phi 52 50 Cobb, Alex, TB Coke, Phil, Det 56 56 Coleman Louis KC Collins, Tim, KC 55 Colon, Bartolo, Oak 49 Colvin, Tyler, Col 39 Constanza, Jose, Atl 41 56 Cook, Rvan, Oak 29 Cooper, David, Tor 50 Corbin, Patrick, Ari Correia, Kevin, Min 47 Cosart, Jarred, Hou 57 Cowgill, Collin, NYM 40 34 Cozart, Zack, Cin 28 Craig, Allen, StL Crain, Jesse, CWS 57 Crawford, Brandon, SF 35 Crawford, Carl, LAD 39 38 Crisp, Coco, Oak Crow, Aaron, KC 56 Cruz, Luis, LAD 33 Cruz, Nelson, Tex 38 Cuddver, Michael, Col 37 Cueto, Johnny, Cin 43 Cust, Jack, TB 42 Danks, John, CWS 47 Darvish. Yu. Tex 43 Davis, Chris, Ba 28 Davis, Ike, NYM 28 41 Davis, Rajai, Tor Davis, Wade, KC 47 de Aza Aleiandro CWS 38 39 DeJesus, David, ChC Delabar, Steve, Tor 56 De la Rosa, Jorge, Col 48 Delgado, Randall, Ari 51 49 Dempster, Rvan, Bos 40 Denorfia, Chris, SD DeRosa, Mark, Tor 29 Descalso, Daniel, StL 31 Desmond, Ian, Wsh 34 48 Detwiler, Ross, Wsh De Vries, Cole, Min 51 Diamond, Scott, Min 49 Dickey, R.A., Tor 44 Dirks, Andy, Det 39 33 Dominguez, Matt. Hou 32 Donaldson, Josh, Oak Doolittle, Sean, Oak 55 Doubront, Felix, Bos 49 42 Doumit, Ryan, Min 34 Drew, Stephen, Bos 38 Duda, Lucas, NYM Duensing, Brian, Min 57 Dunn, Adam, CWS 42 Dunn, Mike, Mia 58 39 Eaton, Adam, Ar 55 Edgin, Josh, NYM 26 31 Ellis, A.J., LAD Ellis, Mark, LAD Ellsbury, Jacoby, Bos 36 Encarnacion, Edwin, Tor 42 Eovaldi, Nathan, Mia 49 Escobar, Alcides, KC 34 Escobar, Yunel, TB 34 30 Espinosa, Danny, Wsh Estrada, Marco, Mil 46 37 Ethier, Andre, LAD Familia, Jeurys, NYM 57 Feldman, Scott, ChC 51 52 Feliz, Neftali, Tex Fernandez, Jose D., Mia 48 28 Fielder, Prince, Det Fien, Casey, Min 58 49 Fiers, Michael, Mil Figgins, Chone, Mia 33 44 Fister, Doug, Det 35 Florimon, Pedro, Mir

Flowers, Tyler, CWS Flovd, Gavin, CWS Forsythe, Logan, SD Fowler, Dexter, Col Francisco, Juan, Atl Francis, Jeff, Col Francoeur, Jeff, KC Frasor, Jason, Tex Frazier, Todd, Cin Freeman, Freddie. Atl Freese, David, StL Freiman, Nate, Hou Friedrich, Christian, Col Frieri, Ernesto, LAA Fujikawa, Kyuji, ChC Fuld, Sam, TB Furcal, Rafael, StL Gallardo, Yovani, Mil Garcia, Avisail, Det Garcia Christian Wsh Garcia, Freddy, SD Garcia, Jaime, StL Gardner, Brett, NYY Garza, Matt, ChC Gee, Dillon, NYM Gentry, Craig, Tex Getz, Chris, KC Giavotella, Johnny, KC Gibson, Kyle, Min Goldschmidt, Paul, Ari Gomes, Jonny, Bos Gomez, Carlos, Mil Gonzalez, Adrian, LAD Gonzalez, Alex, Mil Gonzalez, Carlos, Col Gonzalez, Gio, Wsh Gonzalez, Marwin, Hou Gonzalez, Michael, Mil Gonzalez, Miguel, Bal Gordon, Alex, KC Gordon, Dee, LAD Gorzelanny, Tom, Mil Gose, Anthony, Tor Grandal, Yasmani. SD Granderson, Curtis, NYY Greene, Tyler, Hou Green, Taylor, Mil Gregerson, Luke, SD Gregorius, Didi, Ari Greinke, Zack, LAD Griffin, A.J., Oak Grilli, Jason, Pit Guthrie, Jeremy, KC Gutierrez, Franklin, Sea Gyorko, Jedd, SD Hafner, Travis, NYY Hairston, Scott, ChC Halladay, Roy, Phi Hamels, Cole, Phi Hamilton, Billy, Cin Hamilton, Josh, LAA Hammel, Jason, Bal Hanigan, Ryan, Cin Hanrahan, Joel, Bos Hanson, Tommy, LAA Happ, J.A., Tor Harang, Aaron, LAD Hardy, J.J., Bal Haren, Dan, Wsh Harper, Bryce, Wsh Harrell, Lucas, Hou Harrison, Matt. Tex Hart, Corey, Mil Harvey, Matt, NYM Headley, Chase, SD Hechavarria, Adeiny, Mia Hefner, Jeremy, NYM Hellickson, Jeremy, TB Helton, Todd, Col Henderson, Jim, Mil Hendriks, Liam, Min Hernandez, David, Ari Hernandez, Felix, Sea Herrera, Kelvin, KC Heyward, Jason, Atl Hicks, Aaron, Min Hill, Aaron, Ari Hochevar, Luke, KC Holland, Derek, Tex Holland, Greg, KC Holliday, Matt, StL Hosmer, Eric, KC Howard, Rvan, Phi Howell, J.P., LAD Hudson, Daniel, Ari

Hudson, Tim, Atl Hughes, Phil, NYY Hultzen, Danny, Sea Humber, Philip, Hou Hunter, Torii, Det lannetta, Chris, LAA Ibanez, Raul, Sea Iglesias, Jose, Bos Infante, Omar, Det Iwakuma, Hisashi, Sea Izturis. Maicer. Tor Jackson, Austin, Det Jackson, Brett, ChC Jackson, Edwin, ChC Jansen, Kenley, LAD Janssen, Casey, Tor Jaso, John, Oak Jay, Jon, StL Jennings, Desmond, TB Jeter Derek NYY Jimenez, Ubaldo, Cle Johnson, Chris, Atl Johnson, Jim, Bal Johnson, Josh, Tor Johnson Kelly TB Johnson, Reed, Atl Johnson, Steve, Bal Jones, Adam, Bal Jones, Garrett, Pit Jones, Nate, CWS Jovce, Matt. TB Jurrjens, Jair, Bal Kelly, Casey, SD Kelly, Joe, StL Kemp, Matt. LAD Kendrick, Howard, LAA Kendrick, Kyle, Phi Kennedy, Ian, Ari Keppinger, Jeff, CWS Kershaw, Clayton, LAD Keuchel, Dallas, Hou Kimbrel, Craig, Atl Kinsler, Ian, Tex Kipnis, Jason, Cle Kluber, Corey, Cle Konerko, Paul, CWS Kontos, George, SF Kottaras, George, KC Kratz Frik Phi Kubel, Jason, Ari Kuroda, Hiroki, NYY Lackey, John, Bos Laird, Gerald, Atl Lannan, John, Phi LaRoche, Adam, Wsh Latos, Mat, Cin Lawrie, Brett, Tor Layne, Tom, SD League, Brandon, LAD Leake, Mike, Cin LeBlanc, Wade, Mia Lee, Carlos, FA Lee, Cliff, Phi LeMahieu, D.J., Col Lester, Jon, Bos Lewis, Colby, Tex Liddi, Alex, Sea Lilly, Ted, LAD Lincecum, Tim, SF Lind, Adam, Tor Lindblom, Josh, Tex Lindstrom, Matt. CWS Liriano Francisco Pit Lobaton, Jose, TB Locke, Jeff, Pit Loe, Kameron, Sea Logan, Boone, NYY Lohse, Kyle, FA Loney, James, TB Longoria, Evan, TB Lopez, Wilton, Col Lowrie, Jed, Oak Lucrov, Jonathan, Mil Ludwick, Rvan, Cin Luebke, Cory, SD Luetge, Lucas, Sea Lyles, Jordan, Hou Lvnn, Lance, StL Lyon, Brandon, NYM Machado, Manny, Bal Madson, Ryan, LAA Maholm, Paul, Atl Maine, John, Mia Marcum, Shaun, NYM Markakis, Nick, Bal

27

46

31

37

33

50

39

57

32

28

32

29

51

54

54

41

34

43

41

55

52

48

38

46

48

40

31

31

50

28

38

39

28

35

36

43

35

57

48

36

35

56

41

27

38

35

29

54

35

43

48

53

47

39

31

42

40

44

43

41

36

46

27

54

45

51

51 34

45

37

48

46

28

45

32

35

57

44

29

57

52

53

43

54

36

41

30

48

44

53

36

28

28

57

51

49

44

50

48

39 26

39

35

30

45

31

37

40

45

53

53

27

38

36

34

46

33

54

43

31

41

54

36 29

56 38

51

50 51

36

30

50

43

33

43

52

53

30

30

49

29

58 27

27

38

45

49

27 50

29

43

32

55 54

52

49

29 44

31

44

50

33 49

43

29

55

58

46

27

52

58 57

47

28

32

58 30 26

37

51

58

48

44

58

32

54 46

52

48

36

54

49

56

40

52

41

40

42

40

26

45

40

55

26

41

40

38

45

26

47

36

47

54

57 40

52

44

52

55

33

46

46

47

45

26

26

26 44

29

50

42

29

33

28

58

28

46

37

52

29

53

32 30

37

45

42

35 28

48

54

41

27

33

50

48

44 40

52

45

44

27

50

35

50

47

51

29

42

29

39

53 44

40

53

39

46

30

50

42

37

35

35

58

47

54

58

26

53

54

49

48

30

38

26 33

32

48

49

26

32

43

35

28

54

37

49

34

32 52

34

54

27

38

57

38

53

39

57

36 34

42

47

42

53

28

30

55

31

53

33

55

58

35

46

47 34

47

53

53

26 55

38

27

52

41

40

26

57

31 35

50

46

45

27

45

45

29

32 33

26

45

45

47

55

48

40

43

39

31 42

30

32

34 43

34

58

52

Smith, Joe, Cle

58

Marmol, Carlos, ChC Marquis, Jason, SD Marshall, Sean, Cin Marte, Starling, Pit Martinez, Carlos E., StL Martinez, Fernando, Hou Martinez, J.D., Hou Martinez, Victor, Det Martin, Leonys, Tex Martin, Russell, Pit Masterson, Justin, Cle Mastroianni, Darin, Min Matusz, Brian, Bal Mauer, Joe, Min Maxwell, Justin, Hou Mayberry, John, Phi Maybin, Cameron, SD McAllister, Zach, Cle McCann, Brian, Atl McCarthy, Brandon, Ari McCutchen, Andrew, Pit McDonald, James, Pit McGee, Jake, TB McHugh, Collin, NYM McLouth, Nate, Bal McPherson, Kyle, Pit Medlen, Kris, Atl Mejia, Jenrry, NYM Melancon, Mark, Pit Mesoraco, Devin, Cin Middlebrooks, Will, Bos Miley, Wade, Ari Miller, Shelby, StL Milone, Tommy, Oak Minor, Mike, Atl Molina, Yadier, StL Montero, Jesus, Sea Montero, Miguel, Ari Moore, Matt. TB Moore, Tyler, Wsh Morales, Franklin, Bos Morales, Kendrys, Sea Moreland, Mitch, Tex Morel, Brent, CWS Morneau, Justin. Min Morris, Bryan, Pit Morrison, Logan, Mia Morrow, Brandon, Tor Morse Michael Sea Morton, Charlie, Pit Moss, Brandon, Oak Motte, Jason, StL Moustakas, Mike, KC Murphy, Daniel, NYM Murphy, David, Tex Myers, Brett, Cle Myers, Wil, TB Nakajima, Hiroyuki, Oak Napoli, Mike, Bos Narveson, Chris, Mil Nathan, Joe, Tex Nava, Daniel, Bos Navarro, Dioner, ChC Nelson, Chris, Col Nicasio, Juan, Col Niemann, Jeff, TB Niese, Jonathon, NYM Nieuwenhuis, Kirk, NYM Noesi, Hector, Sea Nolasco, Ricky, Mia Norris, Bud, Hou Norris, Derek, Oak Nova, Ivan, NYY Nunez, Eduardo, NYY Odorizzi, Jake, TB Ogando, Alexi, Tex Oliver, Andrew, Pit Olt Mike Tex Ortiz, David, Bos Pacheco, Jordan, Col Pagan, Angel, SF Papelbon, Jonathan, Phi Parker, Jarrod, Oak Parmelee, Chris, Min Parnell, Bobby, NYM Parra, Gerardo, Ari Peavy, Jake, CWS Pedroia, Dustin, Bos Pelfrey, Mike, Min Pena, Carlos, Hou Pence, Hunter, SF Pennington, Cliff, Ari Peralta, Jhonny, Det Peralta, Joel, TB Peralta, Wily, Mil

Perez, Chris, Cle Perez, Martin, Tex Perez, Salvador, KC Perkins, Glen, Min Pestano, Vinnie, Cle Pettitte, Andy, NYY Phelps, David, NYY Phillips, Brandon, Cin Pierre, Juan, Mia Pierzynski, A.J., Tex Plouffe, Trevor, Min Polanco, Placido, Mia Pomeranz, Drew, Col Porcello, Rick, Det Posey, Buster, SF Prado, Martin, Ari Price, David, TB Profar, Jurickson, Tex Puiols, Albert, LAA Putz J.J. Ari Quentin, Carlos, SD Quintana, Jose, CWS Ramirez, Alexei, CWS Ramirez, Aramis, Mil Ramirez, Erasmo, Sea Ramirez, Hanley, LAD Ramos, A.J., Mia Ramos, Wilson, Wsh Rasmus, Colby, Tor Rauch, Jon. Mia Reddick, Josh, Oak Reed, Addison, CWS Reimold, Nolan, Bal Resop, Chris, Oak Revere, Ben, Phi Reyes, Jose, Tor Revnolds, Mark, Cle Richard, Clayton, SD Rios, Alex, CWS Rivera, Juan, NYY Rivera, Mariano, NYY Rizzo, Anthony, ChC Roberts, Brian, Bal Robertson, David, NYY Roberts, Ryan, TB Rodney, Fernando, TB Rodriguez, Alex, NYY Rodriguez, Fernando, Oak 56 Rodriguez, Francisco, FA Rodriguez, Henry, Wsh Rodriguez, Sean, TB Rodriguez, Wandy, Pit Rogers, Mark, Mil Rollins, Jimmy, Phi Romero, Ricky, Tor Romo, Sergio, SF Rondon, Bruce, Det Rosario, Wilin, Col Rosenthal, Trevor, StL Ross, Cody, Ari Ross, David, Bos Ross, Tyson, SD Ruf, Darin, Phi Ruggiano, Justin. Mia Ruiz, Carlos, Phi Russell, James, ChC Rutledge, Josh, Col Ryan, Brendan, Sea Rvu. Hvun-Jin. LAD Sabathia, CC, NYY Sale, Chris, CWS Saltalamacchia, J., Bos Samardzija, Jeff, ChC Sanchez, Anibal, Det Sanchez, Gaby, Pit Sandoval, Pablo, SF Sano, Miguel, Min Santana Carlos Cle Santana, Ervin, KC Santana, Johan, NYM Santiago, Hector, CWS Santos, Sergio, Tor Saunders, Joe, Sea Saunders, Michael, Sea Scherzer, Max, Det Schierholtz, Nate, ChC Schumaker, Skip, LAD Scott, Luke, TB Scutaro, Marco, SF Seager, Kyle, Sea Segura, Jean, Mil Shields, James, KC Simmons, Andrelton, Atl Sipp, Tony, Ari Skaggs, Tyler, Ari

42 Smith, Seth, Oak Smoak, Justin, Sea 29 Smyly, Drew, Det 49 Snider, Travis, Pit 39 Solano, Donovan, Mia 31 Soria, Joakim, Tex 56 Soriano, Alfonso, ChC 39 Soriano, Rafael, Wsh 53 27 Soto, Geovany, Tex Span, Denard, Wsh 37 Stammen, Craig, Wsh 57 Stanton, Giancarlo, Mia 36 Stewart, Chris, NYY 27 Stewart, Ian, ChC 33 Storen, Drew, Wsh 55 Straily, Dan, Oak 51 Strasburg, Stephen, Wsh 43 Street Huston SD 55 57 Strop, Pedro, Bal 37 Stubbs Drew Cle 37 Suzuki, Ichiro, NYY 27 Suzuki, Kurt, Wsh 28 Swisher, Nick, Cle 40 Tabata, Jose, Pit Taveras, Oscar, StL 41 Teheran, Julio, Atl 50 Teixeira, Mark, NYY 28 Teiada, Ruben, NYM 34 Thornton, Matt, CWS 57 Tillman, Chris, Bal 46 Torres, Andres, SF 41 Trout, Mike, LAA 36 Trumbo, Mark, LAA 42 Tulowitzki, Troy, Col 34 47 Turner, Jacob, Mia Uehara, Koji, Bos 56 Uggla, Dan, Atl 31 37 Upton, B.J., Atl Upton Justin Atl 36 Utley, Chase. Phi 30 Valdespin, Jordany, NYM 31 Valverde, Jose, FA 54 Vargas, Jason, LAA 47 Venable, Will, SD 40 Venters, Jonny, Atl 56 Veras, Jose, Hou 54 43 Verlander, Justin, Det Viciedo, Dayan, CWS 38 37 Victorino, Shane, Bos Villanueva, Carlos, ChC 48 Vogelsong, Ryan, SF 48 Volquez, Edinson, SD 44 Votto, Joey, Cin 28 Wada, Tsuyoshi, Bal 52 Wainwright, Adam, StL 43 Walden, Jordan, Atl 55 Walker, Neil, Pit 30 Walker, Taijuan, Sea 52 29 Wallace, Brett, Hou 56 Watson, Tony, Pit 44 Weaver, Jered, LAA 31 Weeks, Jemile, Oak Weeks, Rickie, Mil 30 Wells, Casper, Sea 41 Wells, Vernon, LAA 40 Werth, Jayson, Wsh 38 49 Westbrook, Jake, StL Wheeler, Zack, NYM 47 White, Alex, Hou 52 Wieters, Matt, Bal 26 Wigginton, Ty, StL 33 Wilhelmsen, Tom, Sea 54 37 Willingham, Josh, Min Wilson, C.J., LAA 44 Wood, Travis, ChC 49 45 Worley, Vance, Min 32 Wright, David, NYM 41 Yelich Christian Mia 32 Youkilis, Kevin, NYY Young, Chris B., Oak 42 50 Young, Chris, FA Young, Delmon, Phi 39 Young, Eric, Col 41 Young, Michael, Phi 32 Zimmermann, J., Wsh 44 32 Zimmerman, Ryan, Wsh 49 Zito, Barry, SF Zobrist, Ben, TB 36 Zunino, Mike, Sea 27



THE ULTIMATE GUIDE FOR DRAFT-DAY DOMINANCE C| =



Fantasy factors & fiction

Knowing who the most valuable players are is obviously the key to winning in fantasy baseball, but how exactly do we know from year to year? Keeping up on signings is key, but tracking trends can be equally helpful. So which type of players should you target in '13, and which should you avoid? Get the Edge, with our overview ...

Skew to hitters early

Depending on the era, either pitchers or hitters seem to find a way (as a group) to get an upper hand on the other. A decade ago the hitters had it, as Barry Bonds, Mark McGwire, Sammy Sosa and others smashed batting records. In more recent years the edge has shifted somewhat to pitchers. To wit: five years ago (2008), the average MLB hitter had an OPS of .749. Last season, it was .724. So what does that mean for your fantasy strategy? Simply that there are fewer elite hitters than elite pitchers these days, so target the hitters earlier in your draft.

Be careful with closers

Having quality closers on a fantasy team is a key to winning, but the role has become increasingly volatile on most MLB squads. Indeed, more than half of the 30 teams in the majors are projected to have a different closer to begin 2013 than they had in 2012. So clearly, drafting a closer early on can be a big mistake (especially since it often means passing on a much-needed elite hitter). Wait until the middle rounds, and then wait for sleepers to emerge throughout the season.

'Catch' you later!

Wait on drafting a catcher. Much like closers in pitching, catchers in hitting can be very hard to depend on-even the ones who are supposed to be elite. Last season, not a single catcher reached 550 at-bats, and not one hit either 30 home runs or drove in 100 runs. Moreover, while having a great-hitting backstop such as Joe Mauer or Buster Posey can be a real fantasy advantage, both those MVPs have extensive injury histories (which often goes hand in hand with the position).

Beware the all-or-nothing slugger

There was a time in fantasy baseball when focusing on home run hitters was a solid tactic. The homers would also usually bring RBI's, runs and sometimes good batting averages. In recent years, however, several batters have become much more one-dimensional. In fact, of the 27 MLB players who hit 30 or more homers in 2012, just 12 also reached the 100-RBI mark. In sharp contrast, 11 years ago (2002), 23 of the 28 guys who hit 30 or more dingers had at least 100 runs batted in. More proof: last season, five of MLB's top 10 home

run hitters didn't even register 150 hits: Curtis Granderson, Adam Dunn, Giancarlo Stanton, Josh Willingham and Jay Bruce.

Remember veteran imports

In 2012, fantasy owners who knew about veteran international free agents such as Yu Darvish and Yoenis Cespedes reaped the benefits by snapping them up early. This year's international free agents aren't quite as highly regarded, but a few are worth considering in the middle rounds of fantasy drafts: Hiroyuki Nakajima, SS, Athletics. At 30, Nakajima is an experienced ballplayer who owns a nice mix of speed, power and patience. Hyun-Jin Ryu, SP, Dodgers. Dominant in South Korea, lefty Ryu is expected to be in the starter mix for the Dodgers in 2013.

Kyuji Fujikawa, RP, Cubs. An overpowering strikeout pitcher in Japan, the 32-year-old may be the Cubs' new closer before long.



Consider contract status

Anyone who drafted the usually-dependable Albert Pujols last season (after his big new deal with the Angels) experienced what a postsigning letdown is like, just as those who picked up Chase Headley can attest to how some players react in a major way to a contract year. So this season, be a bit wary of players such as Josh Hamilton and Zack Greinke (who just inked massive new contracts), and perhaps upgrade the likes of Jacoby Ellsbury and Justin Morneau (who may become free agents).

Welcome to the AL, Houston!

This season's move by the Houston Astros to the AL doesn't have major fantasy implications, but do keep it in mind. Not only will the Astros now have a designated hitter (so sluggers such as Brett Wallace and Chris Carter should see more playing time), but Houston pitchers probably get a minor downgrade (since the average AL hitter produced a .731 OPS last season, compared to .718 for NLers) ..





PITCHERS

A healthy arm is like gold in fantasy baseball

SHIFTING UP

Aroldis Chapman, SP, Reds. The dominant closer will go back to his preferred love, starting. He's just as valuable in the rotation. Matt Harvey, SP, Mets. The Mets have a good

one in Harvey, who looked poised beyond his vears last season.

Kris Medlen, SP, Braves. As long as he can remain healthy, Medlen may continue to dominate the National League.

Mike Minor, SP, Braves. Minor accepted the Braves' challenge towards him last year and he's a better pitcher for it.

Wily Peralta, SP, Brewers. He only turns 24 in May, so the future is very bright for Peralta. He ought to wear shades.

Chris Sale, SP, White Sox. The White Sox finally decided last year that Sale is a starter, not a reliever. He should take off.

Jeff Samardzija, SP, Cubs. He was always talented, but Samardzija finally put it together last year. He is Jered Weaver-like.

Chris Tillman, SP, Orioles. There is competition for jobs in Baltimore's starting rotation but Tillman has one of the best arms.

Jordan Zimmermann, SP, Nationals. While teammates Strasburg and Gonzalez get most of the attention, Zimmermann is quite good.

BOUNCING BACK

Dillon Gee. SP. Mets. Before his shoulder problems, Gee was establishing himself as part of the Mets' pitching nucleus. Tommy Hanson, SP, Angels. A loss of velocity was at the root of the problem but

Hanson is only 26. He should rebound. Wade Davis, SP, Royals. While caught in the numbers game in Tampa Bay, Davis should now be entrenched as a starter.

Josh Johnson, SP, Blue Jays. The Marlins' former ace should be plenty motivated to bounce back as he enters his walk year. Jon Lester, SP, Red Sox. The likely ace of the Red Sox probably bottomed out with his 2012 performance (9-14, 4.82 ERA). Tim Lincecum, SP, Giants. A 5.18 earned-run

average in 2012 was probably an aberration for the two-time Cy Young winner.

Cory Luebke, SP, Padres. Arguably San Diego's most talented arm, Luebke's elbow woes need to be a thing of the past.

Ricky Romero, SP, Blue Jays. As long as he doesn't walk as many batters (105 in 181 IP in 2012), his talent will lead the way.

BUYER BEWARE

Bronson Arroyo, SP, Reds. In seven seasons in Cincinnati, Arroyo has surrendered more hits than innings pitched four times.

Chad Billingsley, SP, Dodgers. Opting against elbow surgery may merely prolong Billingsley's issues this season. He's a big risk. Chris Carpenter, SP, Cardinals. While he



Chisox lefty Chris Sale has exemplary command of the strike zone.

MUST HAVE Verlander, Tigers

Hernandez, Mariners Kershaw, Dodgers Price, Rays Kimbrel, Braves Papelbon, Phillies Hamels, Phillies Strasburg, Nationals Darvish, Rangers Cain, Giants

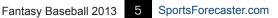


hasn't decided to retire, Carpenter (shoulder) is a major long shot to pitch at all this season. Ryan Dempster, SP, Red Sox. Veteran Dempster surrenders a lot of dingers, and now he must fend against the 'Green Monster'. Frank Francisco, RP, Mets. A wonky elbow and the presence of Bobby Parnell make Francisco an extremely vulnerable closer.

Matt Garza, SP, Cubs. Injuries are a factor here, as well as the uncertainty of where Garza will be by the end of 2013.

Luke Hochevar, SP, Royals. The Royals opted to strengthen the rotation in part because of Hochevar's chronic underachievement.

Tim Hudson, SP, Braves. 'Huddy' has been great for Atlanta, but sooner or later his age and innings accumulation will factor in. John Lackey, SP, Red Sox. Coming back from Tommy John surgery at age 34, Lackey hasn't pitched well since leaving Anaheim. Brandon League, RP, Dodgers. The Dodgers have anointed League their closer but there are better options here (Kenley Jansen). Ryan Madson, RP, Angels. A late start to 2013 may force Madson (elbow) to set up Ernesto Frieri-instead of the other way around. Jason Marquis, SP, Padres. He's gutsy and can win games, but his other numbers won't even look good pitching at PETCO Park. Ivan Nova, SP, Yankees. The Yankees' patience figures to wear thin here, as David Phelps could beat him out of the No. 5 iob. Johan Santana, SP, Mets. The Mets ace was quite good for stretches last season, but his body appears to be breaking down. Huston Street, SP, Padres. Street is terrific but never fully healthy, plus the Padres have Luke Gregerson lurking in the weeds. Barry Zito, SP, Giants. The crafty lefty had his best season since leaving Oakland in 2006, but





he's 34 and inconsistent.

Two trends among pitchers in fantasy baseball to watch out for: dominant closers that convert to the starting rotation and Asian imports. Both affect the starter pool significantly...

TOP 5 BREAKOUTS

Wei-Yin Chen, SP, Orioles. After a solid first big-league campaign, look for Chen to take it to the next level.

Matt Moore, SP, Rays. With James Shields gone, Moore should move up Tampa Bay's pecking order.

Jonathon Niese, SP, Mets. With health concerns for Johan Santana and Dillon Gee, is Niese the Mets' ace?

Jarrod Parker, SP, Athletics. A healthy Parker should emerge as Oakland's ace right-hander this season.

Sergio Romo, RP, Giants. Brian Wilson is gone and there should be a plethora of save opportunities here.



LATER-ROUND GEMS

Carter Capps, RP, Mariners. Big right-hander could step in for Tom Wilhelmsen and wind up closing for Seattle this season.

Ryan Cook, RP, Athletics. The 25-year-old saved 14 games last season, and Grant Balfour is usually on shaky grounds.


Jason Grilli, RP, Pirates. After dealing Joel Hanrahan away, Grilli should finally get a shot at being a full-time closer.

Tom Layne, RP, Padres. While he has Huston Street and Luke Gregerson to contend with for saves, Layne is a talent.

Bobby Parnell, RP, Mets. The Mets figure to play a lot of one-run ball games in 2013, and Parnell should eventually close.

Glen Perkins, RP, Twins. Getting to the close is the problem in Minnesota, since Perkins usually shuts the door in the ninth.





SLEEPERS

Ross Detwiler, SP, Nationals. Washington's No. 5 starter? He should get favorable match-ups in 2013.

Scott Diamond, SP, Twins. The Twins need solid lefty Diamond to become a stalwart for their rotation.

Ernesto Frieri, RP, Angels. Ryan Madson is hurting; this is Frieri's opportunity to run with the closer job.

Miguel Gonzalez, SP, Orioles. He emerged as a big-game pitcher last year. Buck Showalter loves him.

Hisashi lwakuma, SP, Mariners. Seattle is moving the fences in but Iwakuma should come out of it unscathed.

Zach McAllister, SP, Indians. Indians pitching is often overlooked but McAllister has the goods to shine.

Vinnie Pestano, RP, Indians. Whenever the Tribe deal away Chris Perez, Pestano will close for them.

David Phelps, SP, Yankees. He may start or relieve for the Yanks, but figures prominently in 2013.

Hector Santiago, SP, White Sox. Though he failed as a closer, Santiago could shine as a screwball starter.

Joakim Soria, RP, Rangers. Once he's completely healthy, Soria should be a great addition here.

TOP ROOKIES

1. Bruce Rondon, RP, Tigers. Detroit is a true AL contender so rookie Rondon should rack up the saves.

2. Kyuji Fujikawa, RP, Cubs. The Cubs insist Carlos Marmol is still their closer. Don't believe it.

3. Shelby Miller, SP, Cardinals. With Chris Carpenter likely done, it should be Miller time at Busch.

4. Mark Rogers, SP, Brewers. A big-time prospect pre-injury, Rogers can still salvage his career.

5. Cody Allen, RP, Indians. The Tribe have two righties for the late innings but Allen will challenge.

6. Zack Wheeler, SP, Mets. It's only a matter of time before Wheeler joins Matt Harvey in Queens.

7. Jarred Cosart, RP, Astros. Whether as a starter or reliever, Cosart should be a factor in 2013.







HITTERS

Speed is back in a big way in fantasy baseball SHIFTING UP

Dustin Ackley, 2B, Mariners. The Mariners have added power, so Ackley has more value now as a main catalyst.

Starlin Castro, SS, Cubs. Few shortstops can hit like Castro, and he's part of the growing core group in Chicago.

Yoenis Cespedes, LF, Athletics. His debut performance was spectacular and the Cuban should feel even more comfortable.

lan Desmond, SS, Nationals. This Expos draft pick is slowly becoming an all-around stud who can do a bit of everything.

Freddie Freeman, 1B, Braves. His left-handed power is tremendous and Freeman now has a ton of support in the lineup.

Paul Goldschmidt, 1B, Diamondbacks. A rare talent, this 230-pounder missed joining the 20/20 club by two steals last season. Bryce Harper, LF, Nationals. The much-ballyhooed outfielder won't have to patrol center

field with Denard Span around. Jason Heyward, RF, Braves. Heyward is now part of the most exciting outfield in baseball, along with the Upton brothers.

Austin Jackson, CF, Tigers. The strikeouts are coming down and the walks are going up. Next up: stealing more bases.

Jason Kipnis, 2B, Indians. While he batted leadoff and second a lot last year, Kipnis should be the No. 3 hitter of the future.

Manny Machado, 3B, Orioles. While he may switch back to shortstop eventually, he has the look of a classic third baseman.

Miguel Montero, C, Diamondbacks. Leftyhitting RBI men are rare from the catching position: Arizona has an edge with Montero. Will Middlebrooks, 3B, Red Sox. The

24-year-old needs to be more patient for sure, but his home-run power is real.

Salvador Perez, C, Royals. Injuries dented Perez' 2012 performance but he still hit .301 with 11 home runs in 289 at-bats.

Ben Revere, CF, Phillies. Miscast in right field with the Twins, Revere should thrive as a center-fielder in the National League.

Josh Rutledge, 2B, Rockies. There's competition at second base for the natural shortstop but Rutledge displays good power.

Andrelton Simmons, SS, Braves. Whether he leads off or not, lanky Simmons has a very bright future as a cornerstone infield player in Atlanta.

Giancarlo Stanton, RF, Marlins. Ticked off by Miami's most recent fire sale, Stanton will unleash his fury on National League pitchers.



MUST HAVE Bautista, Blue Jays Braun, Brewers Cabrera, Tigers Cano, Yankees Fielder. Tiders Gonzalez, Rockies Longoria, Rays

Pujols, Angels

Trout, Angels

Upton, Braves



Mark Trumbo, DH, Angels. It must be nice to bat behind the likes of Mike Trout, Albert Pujols AND Josh Hamilton all the time.

Matt Wieters, C, Orioles. Switch-hitting catchers with Wieters' type of power and offensive ability are extremely rare in baseball.

BOUNCING BACK

Travis Hafner, DH, Yankees. While he may sit against most left-handers, Hafner could feast on Yankee Stadium's right-field porch. Victor Martinez, DH, Tigers. The Tigers don't want to use him behind the plate anymore, so 'V-Mart' should remain healthy in 2013. Justin Morneau, 1B, Twins. The big Canadian managed to stay healthy in 2012, setting up a big year before free agency in 2013. Carlos Santana, C, Indians. This supremely talented switch-hitter should benefit from playing under Terry Francona this season. Luke Scott, DH, Rays. The Rays lack power, which is Scott's forte. While he's not a great everyday player, he'll produce. Kevin Youkilis, 3B, Yankees. A strange

replacement for 'A-Rod' in the Bronx, Youkilis should win over fans pretty quickly this year.

BUYER BEWARE

Melky Cabrera, LF, Blue Jays. While he could be in a perfect spot (batting second), Cabrera's PED history should sound off alarms. Torii Hunter, RF, Tigers. The veteran batted in arguably the best spot in baseball last year: between Mike Trout and Albert Pujols. David Ortiz, DH, Red Sox. While 'Big Papi' appears to be healthy again, his Achilles may continue to be an issue moving forward. Brian Roberts, 2B, Orioles. Injuries have limited Roberts to just 115 games the last three seasons. He comes with much risk.



With baseball's crackdown on performance-enhancing drugs trending these days, teams look for players who can do more than simply launch home runs. Offensive versatility is key...

TOP 5 BREAKOUTS

Eric Hosmer, 1B, Royals. He's too good to continue being average. Expect a massive bust-out campaign here.

Desmond Jennings, CF, Rays. With B.J. Upton gone, the Rays now need Jennings' speed to emerge in all facets.

Brett Lawrie, 3B, Blue Jays. With so much new talent around him, Lawrie can't miss becoming a star in Toronto.

Anthony Rizzo, 1B, Cubs. The Cubs' rebuild will be gradual; Rizzo's ascent in the National League won't be.

Wilin Rosario, C, Rockies. He emerged last season but may become Colorado's cleanup hitter this time around.



Alex Rodriguez, 3B, Yankees. While he may return to action at some point this season, Rodriguez (hip surgery) was already in decline. Drew Stubbs, RF, Indians. Perhaps a move across state from Cincinnati to Cleveland will help Stubbs reduce his ridiculous K rate.

LATER-ROUND GEMS

Erick Aybar, SS, Angels. If the switch-hitting shortstop is picked to bat second with the Angels this season, he will be a draft steal. Michael Brantley, LF, Indians. The solid linedrive hitter moves to left field permanently with Michael Bourn around. He should steal more. Everth Cabrera, SS, Padres. The NL's reigning

stolen-base champ has holes in his game, but his speed is a constant weapon.

Tyler Flowers, C, White Sox. He has waited patiently for his shot so look for Flowers to do a good job replacing A.J. Pierzynski.

Brett Gardner, CF, Yankees. Whether the Yankees play him in center or left field, expect Gardner to be healthy and steal tons of bases.

Matt Joyce, LF, Rays. With prospect Wil Myers looming, Joyce should have a lot of motivation to put it all together offensively.

Jonathan Lucroy, C, Brewers. A quality hitter behind the plate, Lucroy may not lose as many at-bats to his backup this season.

David Murphy, LF, Rangers. The quintessential fourth outfielder should finally get his shot as an everyday left-fielder in 2013.





SLEEPERS

Yonder Alonso, 1B, Padres. With PETCO Park becoming more hitter-friendly, Alonso should benefit greatly.

Norichika Aoki, RF, Brewers. He started last season as Milwaukee's fourth outfielder but forced Corey Hart to 1B.

Brandon Belt, 1B, Giants. He doesn't get as many at-bats as most 1B due to Buster Posey but he is emerging.

Chris Carter, LF, Astros. With Houston, he may be their top run producer and home-run threat this year.

Allen Craig, 1B, Cardinals. A quality RBI man, he seems to finally have a regular job at first base in St. Louis.

Todd Frazier, 3B, Reds. It appears Cincinnati is finally ready to give Frazier a position to call his own.

Mike Moustakas, 3B, Royals. He was once a can't-miss prospect but now flies somewhat under the radar.

Jean Segura, SS, Brewers. Acquired from the Angels last year, he is fast and can also be a solid hitter in the bigs.

Justin Smoak, 1B, Mariners. We're still waiting for the Smoak to clear but he continues to get opportunities.

Denard Span, CF, Nationals. The Nationals will ask Span to run more than he did in Minnesota. He's capable.

TOP ROOKIES

1. Adam Eaton, CF, Diamondbacks. Arizona's new table-setter, he should be among the NL's steals leaders in '13.

2. Hiroyuki Nakajima, SS, Athletics. Perhaps a stopgap measure, Nakajima may surprise with his all-round skills.

3. Wil Myers, OF, Rays. It's a matter of time before Myers begins assaulting American League pitching.

4. Jurickson Profar, SS, Rangers. Arguably the top prospect in the game, he just needs an everyday opportunity.

5. Travis d'Arnaud, C, Mets. The plan calls for John Buck to keep d'Arnaud's seat warm in the early going.

6. Mike Olt, 1B, Rangers. Stuck at third (Adrian Beltre), Olt's best shot for quality at-bats is at first base.

7. Avisail Garcia, LF, Tigers. The young Miguel Cabrera clone could platoon in left field to start off in 2013.







HOW THEY'L

FEARLESS FORECASTS

WORLD SERIES CHAMPION Washington Nationals

AL CHAMPION **Detroit Tigers**

WORLD SERIES MVP Ryan Zimmerman, Nationals

AL MOST VALUABLE PLAYER Albert Pujols, Angels

NL MOST VALUABLE PLAYER Joey Votto, Reds

AL CY YOUNG Felix Hernandez, Mariners

NL CY YOUNG Stephen Strasburg, Nationals



AL ROOKIE OF THE YEAR **Bruce Rondon, Tigers**

NL ROOKIE OF THE YEAR Adam Eaton, Diamondbacks

AL MANAGER OF THE YEAR Joe Maddon, Rays

NL MANAGER OF THE YEAR **Don Mattingly, Dodgers**



14.272

Strasburg

American League

East Division	League Rk
1. Tampa Bay Rays	3
2. Toronto Blue Jays *	4
3. New York Yankees	7
4. Baltimore Orioles	9
5. Boston Red Sox	10

Central Division

1. Detroit Tigers	1
2. Chicago White Sox	6
3. Kansas City Royals	11
4. Cleveland Indians	13
5. Minnesota Twins	14

West Division

1. Los Angeles Angels	2
2. Oakland Athletics *	5
3. Texas Rangers	8
4. Seattle Mariners	12
5. Houston Astros	15
* Wild Card	



National League

East Division	League Rk
1. Washington Nationals	1
2. Philadelphia Phillies	6
3. Atlanta Braves	7
4. New York Mets	12
5. Miami Marlins	15

Central **D**ivision

1. Cincinnati Reds	2
2. St. Louis Cardinals *	5
3. Milwaukee Brewers	8
4. Pittsburgh Pirates	11
5. Chicago Cubs	13

West Division

1. Los Angeles Dodgers	3
2. San Francisco Giants *	4
3. San Diego Padres	9
4. Colorado Rockies	10
5. Arizona Diamondbacks	14



Fantasy Baseball 2013 9 SportsForecaster.com



ARIZONA DIAMONDBACKS

NATIONAL LEAGUE - WEST DIVISION

With Justin Upton now in Atlanta, will the offense dry up completely in the Desert? Diamondbacks GM Kevin Towers is counting on the opposite effect, hoping burgeoning talents such as Paul Goldschmidt, Miguel Montero and Adam Eaton step up.

PITCHING

Slowly, Arizona is becoming more of a pitching team than a hitting squad. There is strength in numbers in the rotation, led by right-handers Ian Kennedy and Trevor Cahill. Lefties Wade Miley and Patrick Corbin offer a different look, while newcomer Brandon McCarthy hopes he can rebound from a scary beaning while with Oakland. Rehabilitating Daniel Hudson and youngsters Randall Delgado and Tyler Skaggs provide impressive depth. The bullpen is solid, led by right-handers J.J. Putz and David Hernandez.

HITTING

Rookie Eaton finally gives Arizona a legitimate table-setter for the top of the order. He, along with the production of veteran newcomers Martin Prado and Cody Ross, will help make up for Upton's departure. That said, this lineup now lacks a true game-breaking threat in the middle of the order. That is why Goldschmidt and Montero are particularly important pieces in 2013.

X-FACTOR

The D'backs emphasized defense at the shortstop position in the off-season, bringing in rookie Didi Gregorius from Cincinnati in a deal that sent top prospect Trevor Bauer to Cleveland. This is further proof Arizona intends to win more with improved defense.

WHO TO WATCH

Paul Goldschmidt → Breakout player Miguel Montero → Breakout player Randall Delgado → Super sleeper Adam Eaton → Rookie to watch

Tyler Skaggs → Rookie to watch



TOP PROSPECTS

Adam Eaton → Ready now Didi Gregorius → Ready now Tyler Skaggs → Mid 2013 Matt Davidson → 2014

Archie Bradley -> Long term

ATLANTA BRAVES

NATIONAL LEAGUE - EAST DIVISION

The retirement of Chipper Jones opens a world of uncertainty at third base but otherwise the Braves are pretty well covered. The real question is whether Atlanta is any further ahead offensively with the Upton brothers in the lineup.

PITCHING

Tim Hudson stands to be most affected by the revamped defense. The glove work of a Juan Francisco/Chris Johnson platoon at third and novice shortstop Andrelton Simmons will be critical to Hudson and, to a lesser extent, the entire pitching staff. Projected starters Kris Medlen, Mike Minor, Brandon Beachy and Julio Teheran each lacks for something (whether it's experience or optimal health). Veteran lefty Paul Maholm comes off his best season. The NL's premier bullpen adds ex-Angels fireballer Jordan Walden to the setup mix for closer Craig Kimbrel.

HITTING

The brothers Upton, Justin Upton from Arizona and B.J. Upton from Tampa, are in their primes and the supporting cast is excellent. Right-fielder Jason Heyward should make a serious run at the NL MVP. First sacker Freddie Freeman, catcher Brian McCann and second baseman Dan Uggla can slug with anyone and it all starts with Simmons in the leadoff spot. That said, the Braves need to make better contact across the board and improve on last year's .247 team batting average.

X-FACTOR

For a playoff team the Braves have made a lot of changes. How effectively they integrate all the new faces is the defining issue for Atlanta.

WHO TO WATCH

Freddie Freeman → Rising star Jason Heyward → Rising star Andrelton Simmons → Sleeper Kris Medlen → Rising star Mike Minor → Sleeper



TOP PROSPECTS Julio Teheran → Ready now Sean Gilmartin → Mid 2013 Christian Bethancourt → 2014 Evan Gattis → 2014 J.R. Graham → 2014



PROJECTED LINEUP

Rotation	Control	Stamina	Power	FV
1. Ian Kennedy (RHP)	B+	А	В	86
2. Trevor Cahill (RHP)	C+	B+	C+	75
3. Brandon McCarthy (RHP) 🗸	B+	В	C+	63
4. Wade Miley (LHP)	B+	B+	С	73
5. Patrick Corbin (LHP)	В	В	C+	51
Randall Delgado (RHP) 🗸	В	F	A	42
Tyler Skaggs (LHP)	С	В	В	36
Daniel Hudson (RHP)	B+	B+	C+	37
Closer	Control	Consistency	Power	FV
	B	B+	Power B+	74
1. J.J. Putz (RHP)				
Setup	Control	Consistency		FV
1. David Hernandez (RHP)	B+	B+	A+	78
2. Tony Sipp (LHP) 🗸	C+	В	А	60
Batting Order	On Base	Power	Speed	FV
1. Adam Eaton (CF)	C+	D	B+	60
2. Martin Prado (3B) 🗸	В	D+	В	82
3. Aaron Hill (2B)	С	В	C+	77
4. Miguel Montero (C)	B+	В	F	73
5. Cody Ross (RF) 🗸	С	В	D+	66
6. Jason Kubel (LF)	C+	B+	F	66
7. Paul Goldschmidt (1B)	В	B+	С	81
8. Didi Gregorius (SS) 🗸	D+	F	C+	52
Cliff Pennington (SS) 🗸	D+	D	C+	49
denotes new acquisition				

denotes new acquisition

Notable Departures: Trevor Bauer (Cle); Geoff Blum (Retired); Chris Johnson (Atl); Matt Lindstrom (CWS); Justin Upton (Atl); Ryan Wheeler (Col); Chris B. Young (Oak)



PROJECTED LINEUP

Rotation	Control	Stamina	Power	FV
1. Tim Hudson (RHP)	С	В	D+	56
2. Kris Medlen (RHP)	B+	А	В	79
3. Paul Maholm (LHP)	C+	C+	C+	72
4. Mike Minor (LHP)	В	В	В	74
5. Julio Teheran (RHP)	C+	A+	B+	45
Brandon Beachy (RHP)	B+	D+	В	39
Closer	Control	Consistency	Power	FV
1. Craig Kimbrel (RHP)	А	A+	A+	99
Setup	Control	Consistency	Power	FV
1. Jonny Venters (LHP)	В	D+	A+	64
2. Jordan Walden (RHP) 🗸	B+	В	A+	67
3. Eric O'Flaherty (LHP)	В	B+	B+	57
Batting Order	On Base	Power	Speed	FV
1. Andrelton Simmons (SS)	C+	D+	В	69
2. Jason Heyward (RF)	В	B+	B+	87
3. Justin Upton (LF) 🗸	В	B+	C+	90
4. Brian McCann (C)	C+	В	F	67
5. B.J. Upton (CF) 🗸	D+	В	А	76
6. Freddie Freeman (1B)	В	B+	F	85
7. Dan Uggla (2B)	С	C+	F	61
8. Juan Francisco (3B)	С	B+	D	46
Chris Johnson (3B) 🗸	D+	С	D	49
1 A				

✓ denotes new acquisition

Notable Departures: Michael Bourn (Cle); Randall Delgado (Ari); Chad Durbin (Phi); Tommy Hanson (LAA); Chipper Jones (Retired); Jair Jurrjens (Bal); Martin Prado (Ari); David Ross (Bos)

Fantasy Baseball 2013 10 SportsForecaster.com



BALTIMORE ORIOLES

AMERICAN LEAGUE - EAST DIVISION

Is the shocker team of 2012 set to surprise again in 2013? Obviously Buck Showalter's charges won't be as overlooked this time around, so they need to be even better—especially in an AL East that's seen the Blue Jays improve dramatically.

PITCHING

Despite lacking star power the Orioles' pitching was the team strength in 2012. They led the league in saves (55) thanks to returning closer Jim Johnson, which was key since the top wins guy was starter Wei-Yin Chen (with just 12). It's not fair to expect a repeat from Johnson so Baltimore needs starters Jason Hammel, Chris Tillman, Miguel Gonzalez and others to step up (especially with talented Brian Matusz now in a relief role). Perhaps top prospect Dylan Bundy will help soon.

HITTING

Last season Baltimore's offense was actually mediocre, but it can be much improved. Outfielders Nick Markakis and Adam Jones get most of the attention, but the Orioles have an above-average offensive infield including power hitters at shortstop (J.J. Hardy) and first base (Chris Davis), plus potential stars in third baseman Manny Machado and catcher Matt Wieters. Vets Brian Roberts, Nate McLouth and Wilson Betemit round out the group.

X-FACTOR

Having such unproven starting pitching means cornerstone catcher Wieters, 26, must keep growing as a game-caller. The team also needs his middle-of-the-order bat to be more consistent for the O's to be seen as true contenders.

WHO TO WATCH

Matt Wieters → Breakout player

Manny Machado → Rising star

Nate McLouth → Sleeper

Brian Roberts -> Buyer beware

Dylan Bundy → Rookie to watch

BOSTON RED SOX

AMERICAN LEAGUE - EAST DIVISION

The shift from the Theo Epstein-Terry Francona regime to the Ben Cherington-Bobby Valentine pairing last season was disastrous. With Valentine now replaced by the more player-friendly John Farrell as manager, can the Sox get their mojo back in 2013?

PITCHING

With former ace Josh Beckett gone to the Dodgers in a multi-player deal last year, newcomer Ryan Dempster, 35, may assume staff leadership. Returnees Jon Lester and Clay Buchholz are both above-average and capable of bouncing back, while still-young lefties Felix Doubront and Franklin Morales have sleeper potential. If aging John Lackey can stay healthy this may be a solid group, and new closer Joel Hanrahan can certainly shut the door.

HITTING

With heart-of-the-order first baseman Adrian Gonzalez also gone, Boston now looks to sometimes-catcher Mike Napoli to replace him. They have speed at the top with outfielders Jacoby Ellsbury and Shane Victorino, and proven vet leaders in DH David Ortiz, second baseman Dustin Pedroia and outfielder Jonny Gomes. If lower-order guys Will Middlebrooks, Stephen Drew and Jarrod Saltalamacchia produce, Boston will score regularly.

X-FACTOR

UNDY) C.WELCH; (DOUBRONT) M.LOMOGLIO / ICON SMI

At 29 Ellsbury is firmly in his prime, and when healthy he can be that rare catalyst who truly sets the tone. His only problem is he has been healthy in just two of the past four seasons. Having their table-setter stay on the field is vital for Boston.

WHO TO WATCH W. Middlebrooks → Primed for a breakout

Felix Doubront → Sleeper Koji Uehara → Super sleeper Mike Napoli → Buyer beware John Lackey → Buyer beware



TOP PROSPECTS Jose Iglesias → Mid 2013 Xander Bogaerts → 2014

TOP PROSPECTS

L.J. Hoes → Mid 2013

Xavier Avery -> Mid 2013

Dylan Bundy → Mid 2013

Jonathan Schoop → 2014

Kevin Gausman → Long term

Jackie Bradley \rightarrow 2014 Allen Webster \rightarrow 2014 Matt Barnes \rightarrow Long term



PROJECTED LINEUR

Rotation	Control	Stamina	Power	FV
1. Jason Hammel (RHP)	C+	B+	В	70
2. Wei-Yin Chen (LHP)	В	B+	В	78
3. Chris Tillman (RHP)	В	A	C+	71
4. Miguel Gonzalez (RHP)	С	В	С	60
5. Jake Arrieta (RHP)	B+	F	Α	40
Zach Britton (LHP)	С	B+	В	38
Jair Jurrjens (RHP) 🗸	С	B+	D	42
Dylan Bundy (RHP)	C+	B+	В	39
Closer	Control	Consistency	Power	FV
1. Jim Johnson (RHP)	С	B+	D	77
Setup	Control	Consistency		FV
1. Pedro Strop (RHP)	D+	С	B+	63
2. Brian Matusz (LHP)	B+	A+	A+	67
3. Steve Johnson (RHP)	C+	-	А	77
Batting Order	On Base	Power	Speed	FV
1. Brian Roberts (2B)	В	С	B+	67
Alexi Casilla (2B) 🗸	С	С	В	52
2. J.J. Hardy (SS)	D+	В	C+	76
3. Nick Markakis (RF)	А	В	F	82
4. Adam Jones (CF)	С	В	B+	85
5. Matt Wieters (C)	В	B+	F	80
6. Manny Machado (3B)	D+	В	C+	75
7. Chris Davis (1B)	С	А	D	74
8. Wilson Betemit (DH)	D+	С	F	43
Russ Canzler (DH) 🗸	D+	С	F	44
9. Nate McLouth (LF)	С	С	В	52
Nolan Reimold (LF)	B+	B+	D+	61
denotes new acquisition				

denotes new acquisition

Notable Departures: Robert Andino (Sea); Nick Johnson (Retired); Mark Reynolds (Cle); Joe Saunders (Sea)

Rotation	Control	Stamina	Power	FV
1. Jon Lester (LHP)	В	B+	В	80
2. Ryan Dempster (RHP) 🗸	C+	D+	C+	58
3. Clay Buchholz (RHP)	С	А	С	72
4. Felix Doubront (LHP)	C+	C+	В	57
5. Franklin Morales (LHP)	D+	B+	В	48
John Lackey (RHP)	С	A+	С	55
Closer	Control	Consistency	Power	FV
1. Joel Hanrahan (RHP) 🗸	D+	C+	А	75
Setup	Control	Consistency	Power	FV
1. Andrew Bailey (RHP)	В	С	В	67
2. Koji Uehara (RHP) 🗸	A+	A+	B+	65
3. Alfredo Aceves (RHP)	В	В	B+	60
Batting Order	On Base	Power	Speed	FV
1. Jacoby Ellsbury (CF)	B+	В	А	91
2. Shane Victorino (RF) 🗸	С	В	B+	81
3. Dustin Pedroia (2B)	B+	В	В	90
4. David Ortiz (DH)	А	B+	F	71
5. Mike Napoli (1B) 🗸	C+	B+	F	76
6. Will Middlebrooks (3B)	D	B+	С	65
7. Stephen Drew (SS) 🗸	С	C+	С	63
8. Jonny Gomes (LF) 🗸	B+	В	D+	73
9. Jarrod Saltalamacchia (C)	D+	C+	F	48
David Ross (C) 🗸	С	А	F	47
1 1 1				

✓ denotes new acquisition

Notable Departures: James Loney (TB); Mark Melancon (Pit); Cody Ross (Ari)



CHICAGO CUBS

NATIONAL LEAGUE - CENTRAL DIVISION

The Theo Epstein/Jed Hoyer Era enters Year 2 with no apparent sign of discontent amongst the Wrigley faithful. With Epstein providing PR cover, Hoyer can continue the painstaking task of rebuilding a barren farm system while ownership offers the carrot of a major stadium renovation. The 'winning' part is at least another year away. Keep the 'old style' coming and no one gets hurt.

PITCHING

PREVIEWS

EAM

The Jeff Samardzija experiment finally paid off last year. The converted Notre Dame football star became a bona fide major-league starter and enters 2013 as the staff ace. With no help coming from the farm, management went shopping for mid-level free agents Edwin Jackson, Carlos Villanueva and Scott Feldman. Travis Wood returns as the top lefty while ailing righty Matt Garza is the wild card and potential trade bait if healthy. Former Japanese all-star Kyuji Fujikawa will push Carlos Marmol for the closer's job—possibly right out of town.

HITTING

Alfonso Soriano had a remarkable year as the only bona fide RBI threat in the order last season. Anthony Rizzo and Starlin Castro will be the other key run producers. The rest of the lineup is a mixed bag of seasoned pros and seat-fillers, none of whom will be around when the playoff circus returns to Wrigleyville.

X-FACTOR

The Cubs will try to accelerate the rebuild via trades for Soriano and Marmol but otherwise will stay the course while recent high draft picks gestate in the minors.

WHO TO WATCH

Anthony Rizzo → Breakout player Starlin Castro → Rising star

Scott Baker -> Sleeper

Kyuji Fujikawa → Sleeper

Matt Garza → Buyer beware



TOP PROSPECTS

Brett Jackson → Mid 2013 Javier Baez → Mid 2013 Arodys Vizcaino → 2014 Albert Almora → Long term Jorge Soler → Long term

Long term denot ng term Notable D



PROJECTED LINEUF

Rotation	Control	Stamina	Power	FV
1. Jeff Samardzija (RHP)	В	А	B+	78
2. Matt Garza (RHP)	В	B+	В	72
3. Edwin Jackson (RHP) 🗸	В	B+	В	76
4. Travis Wood (LHP)	В	B+	C+	55
5. Scott Feldman (RHP) 🗸	B+	D	C+	39
Carlos Villanueva (RHP) 🗸	C+	B+	В	61
Scott Baker (RHP) 🗸	В	В	В	53
Closer	Control	Consistency	Power	FV
1. Carlos Marmol (RHP)	С	D+	A+	78
Setup	Control	Consistency	Power	FV
1. Kyuji Fujikawa (RHP)	В	-	A+	72
2. James Russell (LHP)	C+	В	В	63
Batting Order	On Base	Power	Speed	FV
1. David DeJesus (CF)	С	D	D+	58
2. Darwin Barney (2B)	F	F	D	53
3. Starlin Castro (SS)	В	В	B+	87
4. Anthony Rizzo (1B)	B+	В	D+	86
5. Alfonso Soriano (LF)	D+	В	D	65
6. Nate Schierholtz (RF) 🗸	С	В	C+	57
Scott Hairston (RF) 🗸	D	C+	D+	56
7. Ian Stewart (3B)	C+	В	F	53
8. Welington Castillo (C)	С	С	F	45
Dioner Navarro (C) 🗸	D+	D	F	43

✓ denotes new acquisition

Notable Departures: Tony Campana (Ari); Bryan LaHair (Japan).

CHICAGO WHITE SOX

AMERICAN LEAGUE - CENTRAL DIVISION

After coming close to the playoffs last season, have the White Sox done enough to take the next step? Manager Robin Ventura helped them improve, but he'll need to keep working his magic since very little has changed on the field.

PITCHING

Jake Peavy isn't the lights-out stud he once was but he is a quality ace, so if lefty Chris Sale continues his ascent as one of MLB's most dominant young starters and John Danks bounces back, they join the ever-solid Gavin Floyd as a strong top four. Converted reliever Hector Santiago (a screwballer) and fellow lefty Jose Quintana both have starter sleeper appeal, and young closer Addison Reed anchors a deep bullpen.

HITTING

Despite featuring several key hitters with big holes in their swings, the ChiSox were one of the AL's best run-producing teams in 2012. Core sluggers Alex Rios, Adam Dunn and Paul Konerko are joined by underrated journeyman infielder Jeff Keppinger early in the order, with speedy Alejandro de Aza again expected to lead off. The bottom of the order has pop (Dayan Viciedo, Alexei Ramirez and Gordon Beckham) but little patience.

X-FACTOR

Tyler Flowers won't likely replace A.J. Pierzynski's 27 homers at catcher (at least not this year), but he must try to replace his defense and game-calling. If Chicago is set to score less (which seems likely) they must give up fewer runs too, so much will hinge on Flowers' handling of the staff.

WHO TO WATCH

Chris Sale → Rising star **Tyler Flowers → Sleeper** Hector Santiago → Sleeper Jesse Crain → Sleeper John Danks → Buyer beware



TOP PROSPECTS Carlos Sanchez → 2014 Jared Mitchell → 2014 Trayce Thompson → Long term Courtney Hawkins → Long term Scott Snodgress → Long term



PROJECTED LINEUP

Rotation	Control	Stamina	Power	FV
1. Jake Peavy (RHP)	B+	B+	В	73
2. Chris Sale (LHP)	B+	С	В	74
3. Gavin Floyd (RHP)	C+	B+	C+	70
4. Hector Santiago (LHP)	С	B+	B+	68
5. Jose Quintana (LHP)	С	B+	D+	56
John Danks (LHP)	C+	A+	С	64
Closer	Control	Consistency	Power	FV
1. Addison Reed (RHP)	В	С	A+	81
Setup	Control	Consistency	Power	FV
1. Matt Thornton (LHP)	В	В	B+	62
2. Nate Jones (RHP)	В	C+	A+	65
3. Jesse Crain (RHP)	C+	B+	A+	63
Batting Order	On Base	Power	Speed	FV
1. Alejandro de Aza (CF)	В	С	А	74
2. Jeff Keppinger (3B) 🗸	С	D+	F	65
3. Alex Rios (RF)	D+	C+	В	77
4. Adam Dunn (DH)	В	B+	F	73
5. Paul Konerko (1B)	В	C+	F	72
6. Dayan Viciedo (LF)	D	В	F	69
7. Alexei Ramirez (SS)	С	С	В	71
8. Gordon Beckham (2B)	С	C+	С	67
9. Tyler Flowers (C)	D+	В	F	52
denotes new acquisition				

denotes new acquisition

Notable Departures: Philip Humber (Hou); Francisco Liriano (Pit); Brett Myers (Cle); A.J. Pierzynski (Tex); Kevin Youkilis (NYY)

RIZZO) W.WIMMER; (FLOWERS) ZUMAPRESS / ICON SMI



CINCINNATI REDS

NATIONAL LEAGUE - CENTRAL DIVISION

The Reds can be as good as anyone in the NL. The move of Aroldis Chapman from the bullpen to the rotation could provide the game-changer that puts them over the top. A stacked batting order is set in stone and bad to the bone.

PITCHING

The boldest experiment in the majors this spring is attracting eyeballs from San Francisco to Atlanta. If Chapman and his triple-digit heater can make the transition to starting every fifth day then the Reds may be unstoppable. Everyone else in the rotation will be better and that's saying something given the quality and depth of last year's group. Johnny Cueto, Mat Latos, Bronson Arroyo and Homer Bailey all return. A deep bullpen anchored by Jonathan Broxton means the starters will be fresh for the stretch run.

HITTING

Exchanging Drew Stubbs for sweeter-swinging Shin-Soo Choo was a potential stroke of genius, no pun intended. Like Stubbs, the multi-skilled Choo is also known to strike out but he makes far better contact for the leadoff spot. Behind him, the lineup is stacked and built for success at Great American Ball Park, one of the friendliest in MLB for the long ball. It's a lineup that will wear opponents down and has few, if any, weaknesses.

X-FACTOR

Chapman is the lynchpin but don't overlook a full season's worth of third baseman Todd Frazier, a possible breakout by catcher Devin Mesoraco and the pending arrival of minor-league base-stealing phenom Billy Hamilton. Did we say they were stacked?

WHO TO WATCH

H. Bailey → Primed for a breakout Aroldis Chapman → Rising star Todd Frazier → Sleeper

Bronson Arroyo → Buyer beware Billy Hamilton → Rookie to watch



TOP PROSPECTS

Billy Hamilton → Mid 2013 Daniel Corcino → 2014 Tony Cingrani → 2014 Neftali Soto → Long term Robert Stephenson → Long term



PROJECTED LINEUP

Rotation	Quarteral	01	D	FV
	Control	Stamina	Power	
1. Johnny Cueto (RHP)	B+	B+	B	85
2. Mat Latos (RHP)	В	B+	В	87
3. Bronson Arroyo (RHP)	B+	В	С	65
4. Homer Bailey (RHP)	B+	B+	В	81
5. Aroldis Chapman (LHP)	B+	B+	A+	70
Mike Leake (RHP)	C+	С	34	
Closer	Control	Consistency	Power	FV
1. Jonathan Broxton (RHP)	B+	С	A+	97
Setup	Control	Consistency	Power	FV
1. Sean Marshall (LHP)	B+	A	A+	66
2. Jose Arredondo (RHP)	С	В	A+	65
Batting Order	On Base	Power	Speed	FV
1. Shin-Soo Choo (CF) 🗸	С	С	В	70
2. Brandon Phillips (2B)	C+	C+	В	83
3. Joey Votto (1B)	A+	B+	D	89
4. Ryan Ludwick (LF)	C+	А	F	75
5. Jay Bruce (RF)	C+	А	C+	84
6. Todd Frazier (3B)	C+	B+	D+	77
7. Zack Cozart (SS)	D+	C+	C+	68
8. Ryan Hanigan (Ć)	C+	D	F	45
Devin Mesoraco (C)	C+	C+	F	45
denotes new acquisition				

denotes new acquisition

PROJECTED LINEUP

Rotation

Closer

Setup

Justin Masterson (RHP)

. Ubaldo Jimenez (RHP)

3. Brett Myers (RHP) 🗸

4. Zach McAllister (RHP)

5. Corey Kluber (RHP)

1. Chris Perez (RHP)

2. Joe Smith (RHP)

3. Cody Allen (RHP)

Batting Order

1. Michael Bourn (CF) 🗸

3. Jason Kipnis (2B)

4. Nick Swisher (1B) 🗸

5. Carlos Santana (C)

6.Mark Reynolds (DĤ) 🗸

7. Michael Brantley (LF)

Mike Aviles (3B) 🗸

9. Drew Stubbs (RF) 🗸

✓ denotes new acquisition

3. Lonnie Chisenhall (3B)

2. Asdrubal Cabrera (SS)

1. Vinnie Pestano (RHP)

Trevor Bauer (RHP) 🗸

Notable Departures: Miguel Cairo (Retired); Didi Gregorius (Ari); Ryan Madson (LAA); Dioner Navarro (ChC); Drew Stubbs (Cle)

Stamina

B+

A+

В

D+

C+

А

B+

R+

Power

D

C+

C+

B+

B+

B+

С

C+

В

Control Consistency

Control Consistency

Control

С

B+

B+

C+

В

B+

C+

On Base

C+

C+

В

B+

C+

C+

D+

Notable Departures: Shin-Soo Choo (Cin): Travis Hafner (NYY): Tony Sipp (Ari)

Powe

C+

B+

B+

В

Powe

Powe

B+

A+

C+

Speed

A+

C+

R+

F

D

B+

C+

F\

71

78

75

56

44

FV

FV

77

65

FV

79

79

84

87

67

78

55

76

75

CLEVELAND INDIANS

AMERICAN LEAGUE - CENTRAL DIVISION

The off-season addition of several proven bats should help Cleveland improve on last season's dismal offensive production. Yet, with their AL-worst pitching not nearly as improved, will the newfound slugging be enough to at least make the Tribe competitive?

PITCHING

The veteran trio of Justin Masterson, Ubaldo Jimenez and Brett Myers (now a starter again) is a solid start to any rotation, but after last season all three must prove they can still be above-average options. Underrated youngsters Zach McAllister and Corey Kluber are worth watching and should round out the quintet, while fire-balling, uber-prospect Trevor Bauer may push for starts if he can harness his immense talent. Good-but-erratic Chris Perez anchors the 'pen.

HITTING

Cleveland's run production seems bound to improve this season thanks to the arrival of leadoff hitter and steals king Michael Bourn, slugger Nick Swisher (who should play first base) and big-swinging masher Matt Reynolds. They (along with veteran infielder Mike Aviles) should take a lot of pressure off young cornerstones Carlos Santana, Jason Kipnis and Asdrubal Cabrera. Speedy outfielder Michael Brantley remains a nice sleeper for the Indians.

X-FACTOR

New manager Terry Francona is a proven winner and a coup for Cleveland, and he should pull enough levers to at least make this team harder to beat. Solving the pitching issues won't be easy however, so don't expect a Baltimore-type surprise.

WHO TO WATCH

Carlos Santana → Breakout player Jason Kipnis → Rising star Lonnie Chisenhall → Sleeper

Zach McAllister → Sleeper Vinnie Pestano → Sleeper



TOP PROSPECTS

Trevor Bauer → Mid 2013 Dorssys Paulino → Long term Francisco Lindor → Long term Danny Salazar → Long term Ronny Rodriguez → Long term



Fantasy Baseball 2013 13 SportsForecaster.com

3AILEY) S.KANE; (SANTANA) J.DELEON / ICON SMI

COLORADO ROCKIES

NATIONAL LEAGUE - WEST DIVISION

It was a Rocky Mountain low in 2012, as Colorado lost a franchise-worst 98 games to finish last in the NL West. Despite that fact, very few moves were made in the offseason...aside from the appointment of former Rockies shortstop Walt Weiss as the new manager.

PITCHING

This is a major problem area for Colorado. They have quantity (approximately 10 starting candidates for the rotation this spring), but lack quality. If Jhoulys Chacin doesn't emerge as the ace of the staff this year, the Rockies have no chance. Furthermore, Drew Pomeranz, Tyler Chatwood, Juan Nicasio and Christian Friedrich must also step up. Fortunately, the bullpen is sound with Rafael Betancourt closing the door in the ninth.

HITTING

The outfield is a team strength with Carlos Gonzalez-Dexter Fowler-Michael Cuddyer from left to right field, with Tyler Colvin and Eric Young in reserve. Shortstop Troy Tulowitzki is one of the best in the business, but the rest of the infield has holes and question marks. Catcher Wilin Rosario is a budding star, while Colorado will try to squeeze one more year out of aging first baseman Todd Helton.

X-FACTOR

Can Weiss get the most out of his 25-man roster? The Rockies do have plenty of interchangeable parts (Colvin, Young, Jordan Pacheco, Chris Nelson, Josh Rutledge, D.J. LeMahieu et al) in the field and on the bench, which should provide the new manager with plenty of options.

WHO TO WATCH

Wilin Rosario -> Rising star

Josh Rutledge → Sleeper

Jordan Pacheco → Sleeper D.J. LeMahieu → Super sleeper

Todd Helton → Buyer beware



TOP PROSPECTS

Rvan Wheeler → Mid 2013 Tim Wheeler → Mid 2013 Nolan Arenado → Mid 2013 David Dahl → Long term Trevor Story -> Long term

DETROIT TIGERS

AMERICAN LEAGUE - CENTRAL DIVISION

The still-contending Tigers have more stars than most teams...but do they have what it takes to win a World Series? The rotation, batting order and bullpen have bright lights but also some question marks, so manager Jim Leyland must fill in the blanks.

PITCHING

All-world ace Justin Verlander ensures few (if any) long losing streaks, and the improving Max Scherzer may battle him for the AL strikeout title. Quality vet Anibal Sanchez is back and late bloomer Doug Fister will get his regular turn. Disappointing Rick Porcello and promising lefty Drew Smyly should compete for spot No. 5, while rookie flamethrower Bruce Rondon should have first dibs on closer duties in an otherwise veteran (if erratic) bullpen.

HITTING

Miguel Cabrera's historic 2012 Triple Crown makes him the obvious star, but he has strong company at the top of Detroit's order: an improving Austin Jackson leads off, classy vet Torii Hunter is likely in the 2-hole, slugging star Prince Fielder protects Cabrera, and venerable DH Victor Martinez returns from his knee injury. After Martinez things get less stellar, but Jhonny Peralta and Alex Avila are above-average hitters and Omar Infante is solid.

X-FACTOR

ACHECO) M.GOLDMAN; (FISTER) ZUMAPRESS / ICON SMI

Big Rondon regularly throws over 100 m.p.h. and by all accounts has a closer's mentality, but he has yet to pitch in the majors. If he can't hold down the closer job, Detroit's pitching may be challenged early and often.

WHO TO WATCH

Bruce Rondon → Primed for a breakout Doug Fister → Sleeper

Austin Jackson -> Sleeper

Al Alburquerque -> Super sleeper Avisail Garcia -> Super sleeper



TOP PROSPECTS

Bruce Rondon → Ready now Avisail Garcia -> Ready now Casey Crosby → Mid 2013 Nick Castellanos → 2014 Kevin Eichhorn -> Long term





PROJECTED LINEUP

Rotation	Control	Stamina	Power	FV
1. Jhoulys Chacin (RHP)	C+	В	В	70
2. Jorge De la Rosa (LHP)	С	C+	В	59
3. Drew Pomeranz (LHP)	C+	С	В	63
4. Tyler Chatwood (RHP)	D	F	С	29
Christian Friedrich (LHP)	B+	C+	А	41
5. Jeff Francis (LHP)	В	C+	С	49
Juan Nicasio (RHP)	С	C+	В	45
Closer	Control	Consistency	Power	FV
1. Rafael Betancourt (RHP)	B+	B+	B+	85
Setup	Control	Consistency	Power	FV
1. Wilton Lopez (RHP) 🗸	В	В	В	59
2. Rex Brothers (LHP)	В	C+	A+	65
Batting Order	On Base	Power	Speed	FV
1. Dexter Fowler (CF)	В	B+	В	75
Tyler Colvin (CF)	С	C+	C+	63
2. Josh Rutledge (2B)	D	C+	C+	55
D.J. LeMahieu (2B)	D	D+	D+	48
3. Carlos Gonzalez (ĹF)	B+	B+	B+	94
4. Troy Tulowitzki (SS)	В	В	C+	85
5. Wilin Rosario (C)	C+	A+	D	74
6. Michael Cuddyer (RF)	C+	В	С	78
7. Todd Helton (1B)	D	D+	F	42
Jordan Pacheco (1B)	С	С	D+	66
8. Chris Nelson (3B)	D	D+	D	52

denotes new acquisition

Notable Departures: Alex White (Hou)

PROJECTED LINEUP

Rotation	Control	Stamina	Power	FV
1. Justin Verlander (RHP)	B+	А	B+	99
2. Doug Fister (RHP)	B+	А	C+	78
3. Anibal Sanchez (RHP)	B+	А	В	78
4. Max Scherzer (RHP)	А	B+	A+	88
5. Drew Smyly (LHP)	C+	D+	C+	58
Rick Porcello (RHP)	C+	B+	D+	56
Closer	Control	Consistency	Power	FV
1. Bruce Rondon (RHP)	C+	-	A+	80
Setup	Control	Consistency	Power	FV
1. Joaquin Benoit (RHP)	C+	В	B+	62
2. Phil Coke (LHP)	C+	C+	В	66
3. Al Alburquerque (RHP)	C+	-	A+	67
Batting Order	On Base	Power	Speed	FV
1. Austin Jackson (CF)	В	C+	B+	81
2. Torii Hunter (RF) 🗸	D	С	D+	61
3. Miguel Cabrera (3B)	A+	А	D	99
4. Prince Fielder (1B)	A+	B+	F	94
5. Victor Martinez (DH)	C+	С	F	74
6. Andy Dirks (LF)	C+	B+	D	60
Avisail Garcia (LF)	D	C+	С	45
7. Jhonny Peralta (SS)	F	С	F	59
8. Alex Avila (C)	B+	C+	F	64
9. Omar Infante (2B)	С	D	C+	63

✓ denotes new acquisition

Notable Departures: Jeremy Bonderman (Sea); Gerald Laird (Atl); Andrew Oliver (Pit); Jose Valverde (FA); Delmon Young (Phi)

Fantasy Baseball 2013 14 SportsForecaster.com

HOUSTON ASTROS

AMERICAN LEAGUE - WEST DIVISION

Will the Astros take off by switching leagues? Not likely. Despite the big move to the junior circuit, most of the Astros' issues remain from last season. New manager Bo Porter needs supreme patience to get the job done (eventually). For now, Houston, we have problems.

PITCHING

The clear ace of the Astros staff is 28-year-old right-hander Bud Norris, but for how long? Norris was the subject of countless trade rumors in the off-season. GM Jeff Luhnow is committed to rebuilding the 'Stros his way, so Norris isn't likely to finish 2013 in Houston. The rest of the rotation and bullpen are a hodgepodge of castoffs, prospects, has-beens and never-weres. Jordan Lyles, Alex White, John Ely, Brad Peacock and Jarred Cosart offer hope.

HITTING

There is some upside here, especially if off-season acquisition Chris Carter pans out as a big home-run and RBI man. Second baseman Jose Altuve is the closest thing Houston has to a sure thing with the bat, but there are massive questions all over the lineup. If promising catcher Jason Castro can stay healthy, he'll be a huge help.

X-FACTOR

The good news for Astros fans is that help is on the way...especially on offense. Future star shortstop Carlos Correa, future leadoff man Delino DeShields jr., multi-tooled outfielder George Springer and first baseman Jonathan Singleton will all give the team a boost when they arrive. It's now up to Luhnow to rebuild the pitching staff.

WHO TO WATCH

J. Castro → Primed for a breakout

Chris Carter → Primed for a breakout

Jose Veras → Sleeper

Jordan Lyles → Sleeper

Jarred Cosart → Super sleeper



TOP PROSPECTS

Brad Peacock \rightarrow Mid 2013 Jonathan Singleton \rightarrow 2014 George Springer \rightarrow 2014 Delino DeShields Jr. \rightarrow 2014 Carlos Correa \rightarrow Long term

PROJECTED LINEUF

Rotation	Control	Stamina	Power	FV
1. Bud Norris (RHP)	В	В	B+	83
2. Lucas Harrell (RHP)	С	C+	С	61
3. Philip Humber (RHP) 🗸	С	C+	С	62
4. Jordan Lyles (RHP)	В	В	C+	62
5. Dallas Keuchel (LHP)	D	D+	F	29
Alex White (RHP) 🗸	D+	B+	C+	36
John Ely (RHP) 🗸	D	F	С	26
Brad Peacock (RHP) 🗸	С	F	А	27
Closer	Control	Consistency	Power	FV
1. Jose Veras (RHP) 🗸	C+	C+	A	77
Setup	Control	Consistency	Power	FV
2. Jarred Cosart (RHP)	С	-	А	62
3. Xavier Cedeno (LHP)	C+	А	А	62
Batting Order	On Base	Power	Speed	FV
1. Tyler Greene (SS)	D+	В	C+	59
Marwin Gonzalez (SS)	С	С	С	47
2. Jose Altuve (2B)	C+	D+	B+	70
3. Carlos Pena (DH) 🗸	С	C+	F	59
4. Chris Carter (LF) 🗸	B+	A	F	69
5. Brett Wallace (1B)	С	A	F	51
Nate Freiman (1B) 🗸	D	C+	F	47
6. Fernando Martinez (RF)	D	C+	F	48
J.D. Martinez (RF)	С	В	F	50
7. Matt Dominguez (3B)	D	В	F	53
8. Jason Castro (C)	В	В	F	59
9. Justin Maxwell (CF)	D	C+	C+	45
1				

denotes new acquisition

Notable Departures: Francisco Cordero (FA); Wilton Lopez (Col); Jed Lowrie (Oak); Fernando Rodriguez (Oak)

KANSAS CITY ROYALS

AMERICAN LEAGUE - CENTRAL DIVISION

After years of being in seemingly constant rebuilding mode, the Royals now appear intent on finally 'going for it'. With a rebuilt starting pitching staff to go with their promising batting lineup, will KC be the surprise team of the AL Central?

PITCHING

In 2012 opponents bat .270 against them (13th in the 14-team AL), and this off-season GM Dayton Moore addressed that by acquiring three righty starters: ace James Shields, former Angel Ervin Santana and still-promising Wade Davis. Solid Jeremy Guthrie, erratic Luke Hochevar and journeyman Bruce Chen are around for depth, and the bullpen is stocked with great young arms (notably Greg Holland, lefty Tim Collins and righty Kelvin Herrera).

HITTING

The biggest price of Moore's bold off-season moves was sending top hitting prospect Wil Myers to the Rays, but the outfield is still solid with athletic center-fielder Lorenzo Cain, veteran right-fielder Jeff Francoeur and quality left-fielder Alex Gordon. The anchor here is cleanup DH Billy Butler, while young catcher Salvador Perez is a true talent. To move forward, however, the Royals need more from first baseman Eric Hosmer, third baseman Mike Moustakas and Johnny Giavotella at second base.

X-FACTOR

A healthy Salvador Perez will be key to the batting order improving, and the talented backstop also must handle the new-look starting staff, so he's clearly the one to watch for KC.

WHO TO WATCH

Eric Hosmer → Breakout player Salvador Perez → Rising star Mike Moustakas → Sleeper Wade Davis → Sleeper

Kelvin Herrera → Super sleeper



TOP PROSPECTS

John Lamb → Long term Yordano Ventura → Long term Kyle Zimmer → Long term Bubba Starling → Long term Jorge Bonifacio → Long term



PROJECTED LINEUR

Rotation	Control	Stamina	Power	FV
1. James Shields (RHP) 🗸	B+	А	B+	92
2. Jeremy Guthrie (RHP)	C+	В	С	66
3. Ervin Santana (RHP) 🗸	С	B+	C+	77
4. Wade Davis (RHP) 🗸	С	B+	С	64
5. Luke Hochevar (RHP)	В	B+	C+	61
Bruce Chen (LHP)	C+	D+	В	43
Closer	Control	Consistency	Power	FV
1. Greg Holland (RHP)	C+	В	A+	84
Setup	Control	Consistency	Power	FV
1. Kelvin Herrera (RHP)	А	С	B+	71
2. Aaron Crow (RHP)	В	B+	B+	64
3. Tim Collins (LHP)	C+	В	A+	68
4. Louis Coleman (RHP)	C+	D+	A+	65
Batting Order	On Base	Power	Speed	FV
1. Lorenzo Cain (CF)	D+	C+	В	66
2. Alcides Escobar (SS)	С	D+	А	74
3. Alex Gordon (LF)	В	В	В	84
4. Billy Butler (DH)	B+	В	D	87
5. Salvador Perez (C)	B+	В	F	68
6. Eric Hosmer (1B)	B+	В	B+	86
7. Jeff Francoeur (RF)	D	С	С	65
8. Mike Moustakas (3B)	C+	В	С	76
9. Chris Getz (2B)	С	D	В	57
Johnny Giavotella (2B)	В	С	D+	51
denotes new acquisition				

denotes new acquisition

Notable Departures: Wil Myers (TB); Jake Odorizzi (TB); Joakim Soria (Tex)



CASTRO) R.TAPIA; (PEREZ) V.MUZIK / ICON SMI

LOS ANGELES ANGELS

AMERICAN LEAGUE - WEST DIVISIO

How heavenly is a lineup that features Mike Trout, Albert Pujols AND Josh Hamilton? It could be argued that no team in MLB can now say they boast more viable MVP candidates than the Angels. Is that enough to bring a second World Series title to Anaheim?

PITCHING

Ace Jered Weaver will be hard-pressed to repeat his 20-5 record of 2012, but at least the Angels appear to have a stable rotation from 1-5: Weaver, C.J. Wilson, Tommy Hanson, Jason Vargas and Joe Blanton. The latter three were acquired in the off-season from Atlanta, Seattle and free agency, respectively. The bullpen should be solid if new projected closer Ryan Madson (elbow) is healthy. Strikeout machine Ernesto Frieri and lefty newcomer Sean Burnett provide excellent late-inning depth.

HITTING

Beyond the Angels' big three on offense, second baseman Howard Kendrick and shortstop Erick Aybar could play major roles in 2013. Massive power hitter Mark Trumbo figures to do a lot of DHing this season, but is versatile enough to spell several regulars whenever needed. Overall, the Angels should score a lot of runs. It all starts at the top with super-catalyst Trout.

X-FACTOR

Speedy Peter Bourjos is one of the few players in baseball who can push Trout to an outfield corner. He's that good defensively and just as fast as the reigning AL Rookie of the Year. However, he must hit more in order to play regularly. If not, the Angels will turn to forgotten man Vernon Wells.

WHO TO WATCH

Erick Aybar → Primed for a breakout Mike Trout → Rising star

Ernesto Frieri -> Sleeper

Tommy Hanson → Sleeper

Ryan Madson -> Buyer beware



NATIONAL LEAGUE - WEST DIVISION

If riches and excess are trademarks of the Hollywood scene, then these Los Angeles Dodgers will blend right in with the crowd this season. The Dodgers have a lot of players to choose from this spring, but will they be able to put a T-E-A-M together, and not just a collection of talent?

PITCHING

As many as eight quality starting pitching candidates will vie for a rotation spot on the Dodgers, but they'll be led by the lefty-righty combination of Clayton Kershaw and newcomer Zack Greinke. Beyond that, manager Don Mattingly has to choose from among Josh Beckett, Hyun-Jin Ryu, Chris Capuano, Aaron Harang, Chad Billingsley and Ted Lilly (the latter two are coming off injury). The bullpen is deep as well, with Brandon League, Kenley Jansen, Ronald Belisario, J.P. Howell and several others capable of pitching late in games.

HITTING

MVP candidates Matt Kemp (CF), Adrian Gonzalez (1B) and Hanley Ramirez (SS) lead the way here, but there isn't a quality leadoff option (since Dee Gordon lost his shortstop iob) and questions linger at second and third base. Things would be helped greatly if corner outfielders Carl Crawford and Andre Ethier returned to past form.

X-FACTOR

RIERI) J.CORDES; (BELISARIO) C.WILLIAMS / ICON SMI

The Dodgers have a massive payroll, but there aren't enough spots in the lineup to please everyone. Mattingly faces a daunting task to keep everybody on the roster happy. Is this group overflowing with talent or simply dysfunctional?

WHO TO WATCH

Ronald Belisario → Sleeper Carl Crawford -> Buyer beware Ted Lilly → Buyer beware Chad Billingsley → Buyer beware Hyun-Jin Ryu -> Rookie to watch



TOP PROSPECTS Paco Rodriguez → Ready now Hyun-Jin Ryu → Ready now Zach Lee -> 2014

TOP PROSPECTS

Nick Maronde → Mid 2013

Taylor Lindsey → Long term

Randal Grichuk → Long term

Kaleb Cowart → 2014

C.J. Cron → Long term

Joc Pederson → Long term Yasiel Puig → Long term



PROJECTED LINEUP

Rotation	Control	Stamina	Power	FV
1. Jered Weaver (RHP)	B+	B+	C+	80
2. C.J. Wilson (LHP)	C+	А	В	80
3. Tommy Hanson (RHP) 🗸	C+	В	B+	74
4. Jason Vargas (LHP) 🗸	В	B+	С	67
5. Joe Blanton (RHP) 🗸	A+	A+	В	71
Closer	Control	Consistency	Power	FV
1. Ryan Madson (RHP) 🗸	C+		A+	78
Setup	Control	Consistency	Power	FV
1. Ernesto Frieri (RHP)	В	В	A+	73
2. Sean Burnett (LHP) 🗸	В	В	В	60
3. Scott Downs (LHP)	С	В	С	53
Batting Order	On Base	Power	Speed	FV
1. Mike Trout (LF)	А	В	A+	97
2. Erick Aybar (SŚ)	C+	C+	B+	77
3. Albert Pujols (1B)	B+	A	D+	96
4. Josh Hamilton (RF) 🗸	В	A	C+	87
5. Mark Trumbo (DH)	D+	B+	D	71
6. Howard Kendrick (2B)	D+	С	В	71
7. Alberto Callaspo (3B)	C+	D	D+	66
8. Chris lannetta (C)	C+	В	F	62
9. Peter Bourjos (CF)	D+	С	C+	48
✓ denotes new acquisition				

denotes new acquisition

Notable Departures: Zack Greinke (LAD); Dan Haren (Wsh); Torii Hunter (Det); Maicer Izturis (Tor); Kendrys Morales (Sea); Ervin Santana (KC); Jordan Walden (Atl)

PROJECTED LINEU

Rotation	Control	Stamina	Power	FV
1. Clayton Kershaw (LHP)	B+	А	B+	96
2. Zack Greinke (RHP) 🗸	B+	B+	B+	92
3. Josh Beckett (RHP)	В	В	В	76
4. Hyun-Jin Ryu (LHP)	B+	С	A+	43
5. Chris Capuano (LHP)	C+	D+	В	38
Aaron Harang (RHP)	С	F	В	42
Chad Billingsley (RHP)	С	D+	В	41
Ted Lilly (LHP)	C+	А	C+	55
Closer	Control	Consistency		FV
1. Brandon League (RHP)	С	С	C+	76
Setup	Control	Consistency		FV
1. Kenley Jansen (RHP)	A	A	A+	79
2. Ronald Belisario (RHP)	C+	B+	B+	68
3. J.P. Howell (LHP) 🗸	С	В	В	62
Batting Order	On Base	Power	Speed	FV
1. Mark Ellis (2B)	C	D	C	52
Skip Schumaker (2B) 🗸	C+	D	 D+	50
2. Andre Ethier (RF)	B	 B+	 D+	80
	<u>В</u> +	<u>В+</u>	 B+	85
3. Matt Kemp (CF)				
4. Adrian Gonzalez (1B)	A	<u>C+</u>	D	86
5. Hanley Ramirez (SS)	B	<u>C+</u>	B+	87
6. Carl Crawford (LF)	D+	С	B+	65
7. A.J. Ellis (C)	B+	С	F	61
8. Luis Cruz (3B)	D+	С	F	55
denotes new acquisition				

denotes new acquisition

Notable Departures: Joe Blanton (LAA); Randy Choate (StL); John Ely (Hou); Juan Rivera (NYY); Shane Victorino (Bos)

Fantasy Baseball 2013 16 SportsForecaster.com

MIAMI MARLINS

NATIONAL LEAGUE - EAST DIVISION

It's official: Giancarlo Stanton is the winner of "Survivor - Everglades". He alone remains from the stellar core of last year's would-be championship team, but a subsistence diet of breaking balls and intentional walks is scant reward for being the 'last man standing'.

PITCHING

The mega-trade with Toronto restores holdover Ricky Nolasco as, ahem, head of the rotation. Henderson Alvarez had some fine moments as a Blue Jay but lacks a true starter's arsenal. Young right-handers Jacob Turner and Nathan Eovaldi could make nice top-of-the-rotation bookends one day, just not today. The fifth starter may be a lefty: either veteran Wade LeBlanc or Brad Hand. If they ever actually take a lead into the ninth inning, Steve Cishek proved last year that he can close the deal, converting 14 of 15 save chances after the All-Star break. Big and lanky Jon Rauch is a credible addition in the setup role.

HITTING

Stanton is the one marketable face in the lineup, post-purge. There is a home run title in his future but perhaps not in South Florida, where he is naked in the order. Instead of Hanley Ramirez and Jose Reyes, his table-setters this year may be outfielder Juan Pierre and infielder Placido Polanco. Prospects worth watching include rookie catcher Rob Brantly, a .290 hitter after a late-season call-up, and shortstop Adeiny Hechavarria, coming off a strong debut in Toronto.

X-FACTOR

Could it get any worse? Yes, if Stanton is traded.

WHO TO WATCH

Giancarlo Stanton \rightarrow Rising star Rob Brantly \rightarrow Sleeper

Jacob Turner → Sleeper

Christian Yelich → Bookie to watch

Jose Fernandez → Rookie to watch



TOP PROSPECTS

A.J. Ramos → Ready now Christian Yelich → Mid 2013 Jose D. Fernandez → Mid 2013 Jake Marisnick → 2014 Justin Nicolino → Long term

PROJECTED LINEUP

Rotation	Control	Stamina	Power	FV
1. Ricky Nolasco (RHP)	В	B+	С	77
2. Henderson Alvarez (RHP) 🗸	С	C+	D+	61
3. Nathan Eovaldi (RHP)	С	D+	С	54
4. Jacob Turner (RHP)	C+	В	C+	68
5. Wade LeBlanc (LHP)	В	A+	C+	58
Jose D. Fernandez (RHP)	B+	A+	B+	59
Closer	Control	Consistency	Power	FV
1. Steve Cishek (RHP)	С	A	А	75
Setup	Control	Consistency	Power	FV
1. Jon Rauch (RHP) 🗸	C+	A+	В	63
2. A.J. Ramos (RHP)	С	-	А	72
3. Mike Dunn (LHP)	С	B+	А	61
4. Ryan Webb (RHP)	С	C+	С	57
Batting Order	On Base	Power	Speed	FV
1. Juan Pierre (LF) 🗸	C+	F	A	75
2. Placido Polanco (3B) 🗸	С	D	С	69
3. Giancarlo Stanton (RF)	B+	A+	С	86
4. Logan Morrison (1B)	C+	B+	D	75
5. Justin Ruggiano (CF)	С	C+	C+	53
Christian Yelich (CF)	D+	С	С	48
6. Donovan Solano (2B)	С	D+	C+	56
7. Rob Brantly (C)	B+	C+	F	56
Jeff Mathis (C) 🗸	F	D+	F	41
8. Adeiny Hechavarria (SS) 🗸	F	D	C+	57
/ dependence and a second stilling				

denotes new acquisition

Notable Departures: Emilio Bonifacio (Tor); Mark Buehrle (Tor); Yunel Escobar (TB); Josh Johnson (Tor); Carlos Lee (FA); Jose Reyes (Tor)

MILWAUKEE BREWERS

NATIONAL LEAGUE - CENTRAL DIVISION

Winning at home was easy last year, it was the road that killed Milwaukee. The league's best offense scored almost 100 fewer runs and was 13 games below .500 away from sudsy Miller Park.

PITCHING

Manager Ron Roenicke has a handful of candidates for three vacancies in the starting rotation. After the big two of Yovani Gallardo and Marco Estrada jobs are for the taking and the rotation could be fluid all season. Pencil in Mike Fiers for one spot and hope that Chris Narveson can rebound from rotator cuff surgery. We're guessing that John Axford doesn't blow nine saves again and reclaims his status as one of the game's most dependable closers.

HITTING

The Brewers boasted the best balance of speed and power in all of baseball last year, first in the NL in Runs, HR's AND SB's. They owed that rare feat in large part to the offensive machine in left field. Ryan Braun enjoyed his second straight 30-30 season and is young enough at 29 to do it again. Norichika Aoki was terrific in his first season in the leadoff spot, and who knew that ex-Cub Aramis Ramirez would love cheese so much, going off for 80 extra-base hits including 50 doubles. Corey Hart (knee) should be ready by June.

X-FACTOR

The baseball truism that good pitching trumps good hitting was borne out again in Milwaukee. The Brew Crew finished a distant third in the NL Central last season in spite of the league's best offense so it's all on the pitching if this team intends to move up.

WHO TO WATCH

Jon. Lucroy → Primed for a breakout Jean Segura → Sleeper Norichika Aoki → Sleeper Corey Hart → Buyer beware

Ryan Braun → Buyer beware



TOP PROSPECTS Wily Peralta → Ready now

Tyler Thornburg → Mid 2013 Mark Rogers → Mid 2013 Hunter Morris → 2014 Taylor Jungmann → 2014



PROJECTED LINEUP

Rotation	Control	Stamina	Power	FV
1. Yovani Gallardo (RHP)	C+	В	B+	88
2. Marco Estrada (RHP)	B+	C+	B+	70
3. Wily Peralta (RHP)	С	C+	В	68
4. Michael Fiers (RHP)	В	В	B+	54
5. Chris Narveson (LHP)	С	C+	C+	60
Mark Rogers (RHP)	В	B+	B+	65
Closer	Control	Consistency	Power	FV
1. John Axford (RHP)	B+	C	A+	95
Setup	Control	Consistency	Power	FV
1. Michael Gonzalez (LHP) 🗸	C+	C+	А	64
2. Jim Henderson (RHP)	C+	В	Α	62
3. Tom Gorzelanny (LHP) 🗸	С	D	В	64
Batting Order	On Base	Power	Speed	FV
1. Norichika Aoki (RF)	С	С	B+	77
2. Rickie Weeks (2B)	C+	C+	C+	72
3. Ryan Braun (LF)	В	А	B+	95
4. Aramis Ramirez (3B)	C+	В	D+	82
5. Jonathan Lucroy (C)	В	C+	F	64
6. Corey Hart (1B)	С	B+	С	73
7. Carlos Gomez (CF)	F	С	B+	63
8. Jean Segura (SS)	D	D	А	64
/ depotes new seguisition				

denotes new acquisition

Notable Departures: Kameron Loe (Sea); Shaun Marcum (NYM); Francisco Rodriguez (FA); Jose Veras (Hou)





MINNESOTA TWINS

AMERICAN LEAGUE - CENTRAL DIVISION

Do the Twins have enough talent to realistically compete in the high-powered American League? On paper it seems doubtful, especially since they did little to improve over the winter. Still, a healthy Justin Morneau could make a difference.

PITCHING

The staff has a new top starter in Vance Worley (picked up from Philadelphia in the Ben Revere deal), but it's hard to call him an ace. Meanwhile, improving lefty Scott Diamond starts the season dealing with elbow issues. The rest of the likely starters are middling vets (Kevin Correia, Mike Pelfrey and Cole De Vries) and/or unproven youngsters (Kyle Gibson and Liam Hendriks). Underrated duo Glen Perkins and Jared Burton hold down the bullpen.

HITTING

When healthy, the heart of the Twins order is impressive: all-world catcher Joe Mauer, power-hitting left-fielder Josh Willingham and former AL MVP Justin Morneau. All reports suggest Morneau is finally healthy and set for a bounce-back campaign, so Minny at least boasts power. The rest of the lineup, however, is riddled with journeymen (Jamey Carroll and Ryan Doumit), unproven players (Trevor Plouffe, Darin Mastroianni and Pedro Florimon), and not-quite-developed prospects (Chris Parmelee and Aaron Hicks).

X-FACTOR

First baseman Morneau can carry a team and make it better than the sum of its parts, and he's entering a contract year. The Twins desperately need him to be the Morneau of old.

WHO TO WATCH

Kyle Gibson → Primed for a breakout Scott Diamond → Sleeper Chris Parmelee → Super sleeper

Trevor Plouffe → Buyer beware

Miguel Sano → Rookie to watch



TOP PROSPECTS

Aaron Hicks → Ready now Kyle Gibson → Ready now Miguel Sano → 2014 Trevor May → 2014 Byron Buxton → Long term

NEW YORK METS

NATIONAL LEAGUE - EAST DIVISION

Now there's a plan: trade a Cy Young winner for prospects and re-sign your franchise third baseman to a new long-term contract. The Mets appear to be treading water until help arrives from the minors. This is not how New Yorkers like to roll.

PITCHING

Here's trouble. We're half-waiting for omnipresent NYC Mayor Michael Bloomberg to declare the loss of R.A. Dickey a civil emergency. Minus the knuckleballer, Johan Santana gets to write 'ace' inside his cap, though fellow lefty Jonathon Niese could push for that title by year's end. Youngster Matt Harvey, newcomer Shawn Marcum and (eventually) Dillon Gee (blood clot) should complete the rotation. Bobby Parnell may open as the closer instead of Frank Francisco (bone spur). The middle innings are a shambles.

HITTING

The job here is to supply third baseman David Wright with RBI chances. Young shortstop Ruben Tejada could be the answer at leadoff, but this is a station-to-station lineup. Only the Pirates stole fewer bases in the NL last season and that was before unsigned outfielder Andres Torres (13 SB's) left. Daniel Murphy looks perfect for the two-hole; left-fielder Lucas Duda and first baseman Ike Davis offer legit power behind Wright and a bevy of outfield candidates makes for a fluid batting order. John Buck will catch until Travis d'Arnaud is ready.

X-FACTOR

JIAMOND) R.REMPEL; (NIESE) ZUMAPRESS / ICON SMI

The proceeds of the Dickey trade offer the best hope for long-run success. Wright place, wrong time.

WHO TO WATCH

J. Niese → Primed for a breakout Matt Harvey → Rising star Bobby Parnell → Sleeper Frank Francisco → Buyer beware



TOP PROSPECTS Zack Wheeler → Ready now Jeurys Familia → Ready now Travis d'Arnaud → Mid 2013

Wilmer Flores → Mid 2013 Wilmer Flores → Mid 2013 Noah Syndergaard → Long term



PROJECTED LINEUP

Rotation	Control	Stamina	Power	FV
1. Scott Diamond (LHP)	B+	B+	D+	55
2. Vance Worley (RHP) 🗸	C+	В	C+	74
3. Kevin Correia (RHP) 🗸	С	B+	С	68
4. Mike Pelfrey (RHP) 🗸	C+	A+	С	52
5. Kyle Gibson (RHP)	B+	B+	В	50
Cole De Vries (RHP)	В	B+	С	41
Liam Hendriks (RHP)	C+	С	D+	30
Closer	Control	Consistency	Power	FV
1. Glen Perkins (LHP)	B+	B	A+	84
, , , , , , , , , , , , , , , , , , ,	Control		Power	FV
	B	Consistency B+		
1. Jared Burton (RHP)			<u> </u>	67
2. Brian Duensing (LHP)	B+	B+	C	61
3. Casey Fien (RHP)	В	A+	В	61
Batting Order	On Base	Power	Speed	FV
1. Aaron Hicks (CF)	D	D+	B+	40
2. Jamey Carroll (2B)	В	F	C+	66
3. Joe Mauer (C)	A	C+	D+	89
4. Josh Willingham (LF)	C+	B+	F	78
5. Justin Morneau (1B)	В	В	F	75
6. Ryan Doumit (DH)	С	В	F	68
7. Trevor Plouffe (3B)	D+	C+	F	51
8. Chris Parmelee (RF)	С	C+	F	55
Darin Mastroianni (RF)	 D+	D	B+	51
9. Pedro Florimon (SS)	F	<u>D</u>	C+	52
			0.	

denotes new acquisition

Notable Departures: Scott Baker (ChC); Matt Capps (Cle); Alexi Casilla (Bal); Ben Revere (Phi); Denard Span (Wsh)



PROJECTED LINEUP

Rotation	Control	Stamina	Power	FV
1. Johan Santana (LHP)	B+	B+	B+	75
2. Jonathon Niese (LHP)	B+	B+	В	81
3. Matt Harvey (RHP)	B+	C+	A	75
4. Shaun Marcum (RHP) 🗸	С	C+	В	63
5. Zack Wheeler (RHP)	В	B+	B+	64
Jenrry Mejia (RHP)	С	F	С	37
Dillon Gee (RHP)	B+	В	В	61
Closer	Control	Consistency	Power	FV
1. Frank Francisco (RHP)	С	В	В	57
Setup	Control	Consistency	Power	FV
1. Bobby Parnell (RHP)	В	А	А	81
2. Brandon Lyon (RHP) 🗸	C+	В	В	60
3. Josh Edgin (LHP)	В	А	А	67
4. Jeurys Familia (RHP)	С	-	B+	62
Batting Order	On Base	Power	Speed	FV
1. Collin Cowgill (CF) 🗸	C+	С	В	52
2. Daniel Murphy (2B)	C+	С	C+	72
3. David Wright (3B)	C+	В	C+	79
4. Ike Davis (1B)	C+	А	F	76
5. John Buck (C) 🗸	С	С	F	42
Travis d'Arnaud (C) 🗸	С	C+	F	40
6. Lucas Duda (LF)	В	B+	F	67
7. Kirk Nieuwenhuis (RF)	В	C+	C+	56
Mike Baxter (RF)	В	C+	С	52
8. Ruben Tejada (SS)	В	D	C+	64
1 1 1 1 1 1 1 1 1 1 1 1 1 1 1 1 1 1 1				

✓ denotes new acquisition

Notable Departures: Jason Bay (Sea); R.A. Dickey (Tor); Scott Hairston (ChC); Mike Pelfrey (Min); Jon Rauch (Mia); Josh Thole (Tor); Andres Torres (SF); Chris Young (Wsh)

Travis d'Arnaud → Rookie to watch



NEW YORK YANKEES

AMERICAN LEAGUE - EAST DIVISION

Are the Bronx Bombers set to bomb in the Big Apple? They still have a mega-payroll loaded with mega-stars, but many of those stars may be well past their primes. Is there anywhere for them to go but down in the tough AL East?

PITCHING

Longtime Cy Young contender CC Sabathia dipped to just 15 wins last season, partly due to uncommon (for him) minor injuries. He's still the ace, but is fatigue creeping in? Hiroki Kuroda is superb, but at 38 how much is left? The same goes for Andy Pettitte, 40, so younger rotation options Phil Hughes, Ivan Nova and David Phelps must step up. Meanwhile superstar stopper Mariano Rivera, 43, is back from his torn ACL and joined by underrated K-man David Robertson on late-inning duties.

HITTING

Nick Swisher is gone but Kevin Youkilis (3B) and Travis Hafner (DH) have arrived, so the offense is still potent. It's also a year older: Derek Jeter is 38, Mark Teixeira is 32 and declining, Ichiro Suzuki is 39 and, if Alex Rodriguez plays at all in 2013 (he's rehabbing his hip), he's closing in on 38. Youkilis turns 34 in March, Hafner is 35 and even Robinson Cano (30) and now-injured Curtis Granderson (32 in March) are aging.

X-FACTOR

Sabathia has pitched at least 200 innings in each of the past six seasons, and that workload eventually takes its toll. Last season he showed rare signs of wear and tear, and if he doesn't stay healthy a team implosion could follow.

WHO TO WATCH

Brett Gardner → Sleeper **David Phelps → Super sleeper** Alex Rodriguez → Buyer beware

Ivan Nova → Buyer beware

Andy Pettitte → Buyer beware



TOP PROSPECTS

Manny Banuelos → 2014 Mason Williams → Long term Dante Bichette Jr. → Long term Gary Sanchez → Long term Tyler Austin → Long term

Jankees

PROJECTED LINEUP

Rotation	Control	Stamina	Power	FV
1. CC Sabathia (LHP)	B+	B+	В	72
2. Hiroki Kuroda (RHP)	В	B+	C+	75
3. Phil Hughes (RHP)	B+	В	В	79
4. Andy Pettitte (LHP)	C+	В	C+	55
5. Ivan Nova (RHP)	C+	В	В	52
David Phelps (RHP)	В	В	В	59
Closer	Control	Consistency	Power	FV
1. Mariano Rivera (RHP)	B+	B+	81	
Setup	Control	Consistency	Power	FV
1. David Robertson (RHP)	C+	В	A+	68
2. Boone Logan (LHP)	С	B+	A+	63
3. Joba Chamberlain (RHP)	B+	С	A	60
4. David Aardsma (RHP)	С	-	А	59
Batting Order	On Base	Power	Speed	FV
1. Derek Jeter (SS)	С	D+	C+	72
2. Ichiro Suzuki (RF)	D+	С	B+	77
3. Kevin Youkilis (3B) 🗸	В	С	F	70
Alex Rodriguez (3B)	С	С	F	52
4. Robinson Cano (2B)	А	B+	D+	93
5. Mark Teixeira (1B)	С	B+	D	82
6. Curtis Granderson (LF)	В	В	C+	69
7. Travis Hafner (DH) 🗸	А	B+	F	70
8. Chris Stewart (C)	D+	D	F	41
Francisco Cervelli (C)	D+	D	F	40
9. Brett Gardner (CF)	C+	D+	A+	68

✓ denotes new acquisition

Notable Departures: Russ Canzler (Bal); Eric Chavez (Ari); Freddy Garcia (SD); Raul Ibanez (Sea); Derek Lowe (FA); John Maine (Mia); Russell Martin (Pit); Rafael Soriano (Wsh); Nick Swisher (Cle)

OAKLAND ATHLETICS

AMERICAN LEAGUE - WEST DIVISION

For years, the A's were anything but athletic. Mammoth power hitters with questionable gloves and designated hitter profiles used to dominate Oakland's lineup. Times have changed. These days, the Athletics are just that, plus they're also deep and versatile. Oh, and they can pitch too.

PITCHING

The pitching was a huge story in Oakland's 2012 division title run, and most of the main protagonists remain. Only Brandon McCarthy (Arizona) is gone from the rotation, while veteran Bartolo Colon (suspension) won't start the season with everybody else. That said, the staff will continue to get better as long as Jarrod Parker, Brett Anderson, Tommy Milone, A.J. Griffin and Dan Straily continue a normal development curve. The bullpen is also fairly deep, though a little inconsistent.

HITTING

The A's have a solid backup plan at every position heading into 2013, which is the type of depth winning ball clubs need. Projected left-fielder Yoenis Cespedes is the rising star here, and he should feel more comfortable with a big-league season under his belt. Another International signing, Japanese shortstop Hiroyuki Nakajima is intriguing, while the plan for newcomer Jed Lowrie is to play every day but all over the infield.

X-FACTOR

By now, even non-sports fans know all about GM Billy Beane, thanks to the motion picture 'Moneyball'. He is the epitome of the term 'X-factor'. As long as Beane is in Oakland, the club will be pointed in the right direction.

WHO TO WATCH

Jarrod Parker → Breakout player Yoenis Cespedes → Rising star Hiroyuki Nakajima → Sleeper Brandon Moss → Sleeper Derek Norris → Super sleeper



TOP PROSPECTS Dan Straily → Ready now

Grant Green \rightarrow Mid 2013 Miles Head \rightarrow 2014 Michael Choice \rightarrow 2014 Addison Russell \rightarrow Long term



PROJECTED LINEUP

Rotation	Control	Stamina	Power	FV
1. Jarrod Parker (RHP)	C+	B+	В	80
2. Brett Anderson (LHP)	B+	В	В	69
3. Tommy Milone (LHP)	B+	B+	С	68
4. A.J. Griffin (RHP)	B+	В	C+	58
5. Dan Straily (RHP)	C+	D+	В	43
Bartolo Colon (RHP)	B+	B+	C+	57
Closer	Control	Consistency	Power	FV
1. Grant Balfour (RHP)	C+	А	А	82
Setup	Control	Consistency	Power	FV
1. Chris Resop (RHP) 🗸	С	С	C+	62
2. Sean Doolittle (LHP)	А	B+	A+	70
3. Ryan Cook (RHP)	В	B+	А	64
Batting Order	On Base	Power	Speed	FV
1. Coco Crisp (CF)	C+	D+	А	72
2. Jed Lowrie (2B) 🗸	B+	С	C+	81
3. Josh Reddick (RF)	С	В	С	72
 Yoenis Cespedes (LF) 	C+	B+	B+	82
5. Brandon Moss (1B)	D+	В	F	47
6. Josh Donaldson (3B)	C+	C+	D+	66
7. Seth Smith (DH)	C+	В	D	57
Chris B. Young (DH) 🗸	C+	B+	C+	59
8. John Jaso (C) 🗸	B+	D+	D	47
Derek Norris (C)	C+	В	D+	52
9. Hiroyuki Nakajima (SS)	C+	С	C+	61

denotes new acquisition

Notable Departures: Chris Carter (Hou); A.J. Cole (Wsh); Collin Cowgill (NYM); Stephen Drew (Bos); Jonny Gomes (Bos); George Kottaras (KC); Brandon McCarthy (Ari); Brad Peacock (Hou); Cliff Pennington (Ari); Tyson Ross (SD)

Fantasy Baseball 2013 19 SportsForecaster.com

PHILADELPHIA PHILLIES

NATIONAL LEAGUE - EAST DIVISION

The Phillies are burdened with age and big contracts. As they like to say in the investment racket, past performance is no guarantee of future returns.

PITCHING

Roy Halladay says he's ready to go and we take him at his word, but last year's shoulder breakdown was a red flag. The rotation is solid and experienced with Cole Hamels, Cliff Lee and Kyle Kendrick in the top four. Lefty John Lannon arrives from Washington with something to prove and club is counting on him. The Phils hope prospect Tyler Cloyd is as good as his eve-popping minor-league stats suggest. Closer Jonathan Papelbon made a seamless transfer from the AL but his mates in the bullpen blew 15 saves. Newcomer Mike Adams, left-hander Antonio Bastardo and young righty Phillippe Aumont must do better in the setup role.

HITTING

The names are more impressive than the numbers. There's no denying the accomplishments of Chase Utley, Ryan Howard, Michael Young and Jimmy Rollins, all well respected but also past their best years. So it's good that a revamped outfield of Ben Revere, Delmon Young and Domonic Brown (or John Mayberry) injects youth and talent to offset the decay. Revere and Rollins may wreak havoc at the top of the order. Top minor-league prospect Darin Ruf has big power and should arrive by June or sooner, especially if the corner outfielders struggle.

X-FACTOR

Aging stars must recover past form or we could see a mid-season sell-off in Philly.

WHO TO WATCH

Erik Kratz → Super sleeper Tyler Cloyd → Super sleeper Michael Young -> Buyer beware

Delmon Young -> Buyer beware Chase Utley → Buyer beware



TOP PROSPECTS

Phillippe Aumont -> Ready now Darin Ruf → Mid 2013 Tommy Joseph → 2014 Jesse Biddle → 2014

Tyler Cloyd → Mid 2013

PROJECTED LINEU

Rotation	Control	Stamina	Power	FV
1. Cole Hamels (LHP)	B+	B+	B+	92
2. Roy Halladay (RHP)	B+	B+	В	84
3. Cliff Lee (LHP)	A+	A+	B+	82
4. Kyle Kendrick (RHP)	C+	C+	С	52
5. John Lannan (LHP) 🗸	С	C+	С	53
Tyler Cloyd (RHP)	B+	C+	B+	37
Closer	Control	Consistency	Power	FV
1. Jonathan Papelbon (RHP)	А	В	A+	98
	~	0	~	50
Setup	Control	Consistency	Power	FV
Setup	Control	Consistency	Power	FV
Setup 1. Mike Adams (RHP) 🗸	Control C+	Consistency C+	Power B	FV 57
Setup 1. Mike Adams (RHP) ✓ 2. Antonio Bastardo (LHP)	Control C+ C+	Consistency C+ A	Power B A+	FV 57 64

Datting Order	Oll pase	Fower	Sheen	ΓV
1. Ben Revere (CF) 🗸	C+	D	A+	83
2. Jimmy Rollins (SS)	С	С	В	76
3. Chase Utley (2B)	B+	C+	С	67
4. Ryan Howard (1B)	В	В	F	75
5. Delmon Young (LF) 🗸	D	C+	F	65
6. Michael Young (3B) 🗸	C+	С	C+	74
7. Erik Kratz (C)	С	B+	F	44
Carlos Ruiz (C)	С	C+	F	57
8. Domonic Brown (RF)	D+	C+	F	47
John Mayberry (RF)	С	В	D	56

denotes new acquisition

Notable Departures: Josh Lindblom (Tex); Trevor May (Min); Juan Pierre (Mia); Placido Polanco (Mia); Nate Schierholtz (ChC); Brian Schneider (Retired); Vance Worley (Min)

PITTSBURGH PIRATES

NATIONAL LEAGUE - CENTRAL DIVISION

The Jolly Roger was flying high over PA in August but then the Bucs were broadsided by a 9-22 finish last season. Perhaps they just weren't as good as they thought they were. To sink below .500 was a huge disappointment.

PITCHING

A.J. Burnett kept his temper under wraps and produced one of his best seasons at age 35. It's a lot to ask for a repeat but the Pirates need him to be that good again. Wandy Rodriguez saw a further decline in his strikeout rate and James McDonald went from good to terrible and had to be vanked from the rotation. There is little depth behind the veterans. Jason Grilli assumes the closer role after a long career in middle relief/setup roles. The battle for bullpen jobs is wide open this spring and there is room for the kids to step up.

HITTING

The Pirates' power-laden nucleus is led by NL MVP candidate Andrew McCutchen, third baseman Pedro Alvarez and the versatile Garrett Jones. The key will be to find competent table-setters. The leadoff battle between Starling Marte and Jose Tabata could endure all year until one of them establishes consistency. Neil Walker's health will be critical; his bat was on fire during the club's mid-season surge and sorely missed in September when his back went out.

X-FACTOR

Offense is the strength of this team, which is to say that another sub-.500 season beckons unless the pitching staff exceeds expectations. That burden partly falls on new catcher Russell Martin.

WHO TO WATCH Neil Walker -> Sleeper

Jason Grilli -> Sleeper

Jose Tabata → Super sleeper Clint Barmes → Buyer beware

(RATZ) W.WIMMER; (TABATA) /ICON SMI

Francisco Liriano → Buyer beware



TOP PROSPECTS Kyle McPherson → Ready now Bryan Morris → Ready now Gerrit Cole → Mid 2013 Jameson Taillon → 2014 Alen Hanson -> Long term



PROJECTED LINEUR

Rotation	Control	Stamina	Power	FV
1. A.J. Burnett (RHP)	B+	B+	B+	75
2. Wandy Rodriguez (LHP)	C+	B+	С	74
3. James McDonald (RHP)	C+	C+	В	64
4. Francisco Liriano (LHP) 🗸	C+	В	B+	73
5. Jeff Locke (LHP)	C+	-	В	31
Kyle McPherson (RHP)	С	-	C+	34
Andrew Oliver (LHP) 🗸	С	F	A+	38
Charlie Morton (RHP)	С	С	С	31
Closer	Control	Consistency	Power	FV
1. Jason Grilli (RHP)	B+	B+	A+	82
Setup	Control	Consistency	Power	FV
1. Mark Melancon (RHP) 🗸	В	В	A	68
2. Tony Watson (LHP)	C+	А	А	65
3. Bryan Morris (RHP)	C+	-	A+	61
Batting Order	On Base	Power	Speed	FV
1. Starling Marte (LF)	D	C+	В	57
Jose Tabata (LF)	D+	D+	B+	51
2. Neil Walker (2B)	C+	С	С	78
3. Andrew McCutchen (CF)	А	B+	В	87
4. Pedro Alvarez (3B)	D+	В	F	60
5. Garrett Jones (1B)	С	B+	D+	64
Gaby Sanchez (1B)	C+	D+	F	48
6. Russell Martin (C) 🗸	С	С	D+	62
7. Travis Snider (RF)	C+	B+	C+	59
8. Clint Barmes (SS)	F	F	F	41

denotes new acquisition

Notable Departures: Kevin Correia (Min); Joel Hanrahan (Bos); Chris Resop (Oak)

Fantasy Baseball 2013 20 SportsForecaster.com



ST. LOUIS CARDINALS

NATIONAL LEAGUE - CENTRAL DIVISION

The best-run organization in baseball (arguably) is wisely managing the transition to a more youthful lineup without sacrificing its competitive edge. Even the loss of Chris Carpenter (shoulder) won't deter this group from another strong title run.

PITCHING

Sadly, Carpenter may not pitch at all this year, depriving the rotation of its veteran anchor. Rather than lament his loss, celebrate the arrival of Lance Lynn and rookie Shelby Miller as current and future stars. Adam Wainwright is another year removed from arm surgery; Jaime Garcia and Jake Westbrook round out the top four. Miller is potential ROY material with a good chance to be the fifth man. Jason Motte is an elite closer, while setup man Trevor Rosenthal may be the next big thing out of the 'pen.

HITTING

The Cards' rich farm system has quietly delivered a fresh slew of quality bats since 2011; David Freese, Allen Craig, Matt Carpenter and Jon Jay are solid players and fine complements to veterans Matt Holliday and Carlos Beltran. The addition of Beltran offset the departure of Albert Pujols a year ago and catcher Yadier Molina is the below-the-radar team MVP. A healthy and productive Rafael Furcal would be a bonus.

X-FACTOR

St. Louis will contend for sure but overtaking the likes of Cincinnati, San Francisco and Atlanta will require another big year from Beltran and a breakout season by Miller to shore up the rotation.

WHO TO WATCH

Jon Jay → Primed for a breakout Allen Craig → Sleeper

Matt Carpenter → Super sleeper Chris Carpenter → Buyer beware Shelby Miller → Rookie to watch



TOP PROSPECTS

Shelby Miller \rightarrow Ready now Carlos E. Martinez \rightarrow Mid 2013 Oscar Taveras \rightarrow Mid 2013 Kolten Wong \rightarrow Mid 2013 Matt Adams \rightarrow Mid 2013

PROJECTED LINEUP

Rotation	Control	Stamina	Power	FV
1. Adam Wainwright (RHP)	А	B+	B+	88
2. Jaime Garcia (LHP)	В	C+	C+	60
3. Jake Westbrook (RHP)	C+	В	D+	54
4. Lance Lynn (RHP)	C+	В	В	78
5. Shelby Miller (RHP)	C+	В	B+	69
Joe Kelly (RHP)	С	С	С	39
Carlos E. Martinez (RHP)	С	A+	В	30
0	Quarteral	0	D	51/

Closer	Control	Consistency	Power	FV
1. Jason Motte (RHP)	В	А	А	83
Setup	Control	Consistency	Power	FV
1. Mitchell Boggs (RHP)	C+	B+	B+	65
2. Randy Choate (LHP) 🗸	C+	A+	B+	57
3. Trevor Rosenthal (RHP)	С	A+	A+	69
Batting Order	On Base	Power	Speed	FV
1. Rafael Furcal (SS)	C+	D	В	63
2. Carlos Beltran (RF)	C+	В	С	74
3. Matt Holliday (LF)	B+	B+	D	89
4. Allen Craig (1B)	C+	B+	D	83
5. David Freese (3B)	В	C+	F	67
6. Yadier Molina (C)	C+	C+	D+	69
7. Daniel Descalso (2B)	С	D+	С	46
Matt Carpenter (2B)	C+	В	F	58
8. Jon Jay (CF)	В	C+	B+	71

✓ denotes new acquisition

Notable Departures: Kyle Lohse (FA); Skip Schumaker (LAD)

SAN DIEGO PADRES

NATIONAL LEAGUE - WEST DIVISION

The Padres offense may no longer get fenced in moving forward, as the team decided to alter the dimensions at PETCO Park to more hitter-friendly standards for the 2013 campaign. Will it help the San Diego batters more than it hurts the pitchers?

PITCHING

With everybody healthy, the Padres have the makings of a very solid rotation. However, left-hander Cory Luebke (Tommy John surgery) won't be available until mid-season, and right-hander Andrew Cashner (thumb) is questionable for Opening Day. Even prospect Joe Wieland (Tommy John surgery) may have added solid depth but he too won't be a factor until the second half. Therefore, expect early-season struggles for San Diego starting pitching. Fortunately, Huston Street, Luke Gregerson and Tom Layne provide great late-inning relief.

HITTING

The new park dimensions should be great news for slugger Carlos Quentin, San Diego's best hitter. It'll also help third baseman Chase Headley, who otherwise would be hard-pressed to repeat his 2012 breakout numbers. First baseman Yonder Alonso and center-fielder Cameron Maybin should also benefit from the decision to move the fences in.

X-FACTOR

The key for San Diego's playoff chances in 2013 is to not fall behind too much early on, since they should get a big boost with the return of Luebke to the rotation and catcher Yasmani Grandal (50-game suspension for testing positive for PED's) for the offense. Staying afloat without them will be difficult, however.

WHO TO WATCH Yonder Alonso → Primed for a breakout

L. Gregerson → Primed for a breakout Tom Layne → Sleeper

Huston Street → Buyer beware Yasmani Grandal → Buyer beware



TOP PROSPECTS Tom Layne → Ready now Casey Kelly → Ready now Jedd Gyorko → Mid 2013 Robbie Erlin → Mid 2013 AT SEBALL CUM

PROJECTED LINEUP

Rotation	Control	Stamina	Power	FV
1. Edinson Volquez (RHP)	С	C+	В	80
2. Clayton Richard (LHP)	C+	B+	D+	66
3. Jason Marquis (RHP)	С	А	С	58
4. Casey Kelly (RHP)	C+	B+	В	50
Cory Luebke (LHP)	В	A+	В	42
5. Tyson Ross (RHP) 🗸	С	D	С	36
Freddy Garcia (RHP) 🗸	C+	B+	С	29
Andrew Cashner (RHP)	B+	А	A	64
				-
	Control	Consistency	Power	FV
1. Huston Street (RHP)	C+	A+	A	69
Setup	Control	Consistency	Power	FV
1. Luke Gregerson (RHP)	B+	A	A	76
2. Dale Thayer (RHP)	C+	A	В	52
3. Tom Layne (LHP)	B+	A+	A+	71
Batting Order	On Base	Power	Speed	FV
1. Will Venable (RF)	D+	С	B+	55
Chris Denorfia (RF)	D+	D+	С	51
2. Logan Forsythe (2É)	С	С	C+	59
3. Chase Headley (3B)	C+	C+	C+	74
4. Carlos Quentin (LF)	В	B+	F	77
5. Yonder Alonso (1B)	B+	C+	D+	74
6. Cameron Maybin (CF)	D+	С	А	70
7. John Baker (Č)	С	F	F	36
Yasmani Grandal (C)	А	В	F	55
8. Everth Cabrera (SS)	C+	D+	A+	59
1 A A A A A A A A A A A A A A A A A A A				

denotes new acquisition

Notable Departures: Nate Freiman (Hou)



Fantasy Baseball 2013 21 SportsForecaster.com

Rymer Liriano -> Long term

SAN FRANCISCO GIANTS

NATIONAL LEAGUE - WEST DIVISION

After two World Series titles in three years, San Francisco's expectations these days are truly giant. Their pitching staff is as good as anyone's, and catcher Buster Posey's emergence as a perennial MVP candidate helps mask some of the Giants' offensive shortcomings.

PITCHING

Few teams can match San Francisco's starting five of Matt Cain, Madison Bumgarner, Tim Lincecum, Ryan Vogelsong and Barry Zito. They have it all: workhorse inningseating ability, promising upside, strikeouts galore, pitching savvy and veteran big-game experience. The bullpen is almost as impressive, led by new closer Sergio Romo, Santiago Casilla, Jeremy Affeldt, Javier Lopez and George Kontos. They're so good that they let closer Brian Wilson go in the off-season.

HITTING

Posey is the lynchpin on offense, and the Giants make sure to get his bat in the lineup as often as possible (he sees time at first base, too). The Giants won the World Series without suspended left-fielder Melky Cabrera (now with Toronto) in 2012, but it remains to be seen whether Gregor Blanco and Andres Torres can get the job done. Hunter Pence is good lineup protection for Posey.

X-FACTOR

First baseman Brandon Belt is still only 24 years old, so he is primed for a breakout campaign. He needs to show something early, because Giants manager Bruce Bochy likes to keep Posey fresh by using him a lot at first base. It's up to Belt to force his manager's hand.

WHO TO WATCH

Brandon Belt → Primed for a breakout Santiago Casilla → Sleeper

George Kontos → Super sleeper

Ryan Vogelsong → Buyer beware Barry Zito → Buyer beware



TOP PROSPECTS

Joe Panik \rightarrow 2014 Gary Brown \rightarrow 2014 Eric Surkamp \rightarrow 2014 Chris Stratton \rightarrow Long term Kyle Crick \rightarrow Long term

SEATTLE MARINERS

AMERICAN LEAGUE - WEST DIVISION

Like San Diego in the National League, the Mariners have decided to bring the fences in to help the offense. However, Seattle went even further in their pursuit of better production: they added a few big bats with the hope they can finally get over the hump at the dish. Did they do enough?

PITCHING

The face of the Mariners franchise is staff ace Felix Hernandez, and he'll be around for a while (after signing a contract extension through 2019 in the off-season). Eventually, lefty Danny Hultzen and right-hander Taijuan Walker will join 'King Felix' to form a potentially dominant rotation, but Hultzen and Walker may need a little more seasoning. For now, veterans and journeymen will follow Hernandez. The bullpen has a lot of strikeout potential, but not much experience.

HITTING

Proven RBI men Kendrys Morales, formerly of the Angels, and Michael Morse (formerly of the Nationals) were brought in to help a starving offense. Veterans Raul Ibanez and Jason Bay may also help. If the M's are to move up the West Division standings, they'll need to vastly improve their run production. For now, the lineup appears to lack a true leadoff man and overall stability.

X-FACTOR

How many lives does first baseman Justin Smoak have left? Despite the arrival of Morales, Seattle manager Eric Wedge wants Smoak to play regularly at first (with Morales mostly DHing). That said, Wedge has options that he didn't have before, so Smoak needs to get out of the gate quickly in 2013.

WHO TO WATCH

Hisashi Iwakuma → Sleeper Jeremy Bonderman → Super sleeper Taijuan Walker → Rookie to watch Mike Zunino → Rookie to watch Danny Hultzen → Rookie to watch



TOP PROSPECTS Nick Franklin \rightarrow Mid 2013 Mike Zunino \rightarrow Mid 2013 Taijuan Walker \rightarrow Mid 2013 Danny Hultzen \rightarrow Mid 2013 James Paxton \rightarrow 2014



PROJECTED LINEUP

Rotation	Control	Stamina	Power	FV
1. Matt Cain (RHP)	B+	B+	B+	90
2. Madison Bumgarner (LHP)	A	B+	B+	87
3. Tim Lincecum (RHP)	B+	B+	A	91
4. Ryan Vogelsong (RHP)	C+	А	C+	59
5. Barry Zito (LHP)	D+	C+	D+	56
Closer	Control	Consistency	Power	FV
1. Sergio Romo (RHP)	В	A+	B+	79
Setup	Control	Consistency	Power	FV
1. Santiago Casilla (RHP)	C+	В	В	66
2. Jeremy Affeldt (LHP)	С	B+	В	58
3. Javier Lopez (LHP)	C+	A+	C+	58
4. George Kontos (RHP)	В	A+	В	61
		_		
Batting Order	On Base	Power	Speed	FV
1. Angel Pagan (CF)	D+	D+	B+	63
2. Marco Scutaro (2B)	C+	D	C+	74
3. Pablo Sandoval (3B)	С	C+	D+	74
4. Buster Posey (C)	A+	В	D	85
5. Hunter Pence (RF)	D+	C+	C+	76
6. Brandon Belt (1B)	В	B+	В	70
7. Gregor Blanco (LF)	В	D+	B+	53
Andres Torres (LF) 🗸	С	D	В	46
8. Brandon Crawford (SS)	D+	С	D	60
denotes new acquisition				

denotes new acquisition

Notable Departures: Melky Cabrera (Tor); Aubrey Huff (FA); Brian Wilson (FA)



PROJECTED LINEUF

Rotation	Control	Stamina	Power	FV
1. Felix Hernandez (RHP)	A	А	B+	97
2. Hisashi Iwakuma (RHP)	C+	A+	В	78
3. Joe Saunders (LHP) 🗸	В	B+	D+	61
4. Blake Beavan (RHP)	C+	В	D	51
5. Jeremy Bonderman (RHP) 🗸	C+	А	С	57
Danny Hultzen (LHP)	С	A+	A+	51
Taijuan Walker (RHP)	C+	A+	В	29
Closer	Control	,	Power	FV
1. Tom Wilhelmsen (RHP)	C+	В	А	74
Setup	Control	Consistency	Power	FV
1. Lucas Luetge (LHP)	C+	B+	A	61
2. Carter Capps (RHP)	В	D+	A+	70
Batting Order	On Base	Power	Speed	FV
1. Dustin Ackley (2B)	C+	C+	В	76
2. Kyle Seager (3B)	D	С	C+	66
3. Jesus Montero (C)	С	С	F	71
Mike Zunino (C)	С	В	F	42
4. Kendrys Morales (DH) 🗸	C+	B+	F	72
5. Michael Morse (RF) 🗸	C+	B+	D	75
6. Raul Ibanez (LF) 🗸	D	C+	F	58
Jason Bay (LF) 🗸	С	С	D+	61
7. Justin Smoak (1B)	D+	В	F	61
8. Michael Saunders (CF)	C+	B+	C+	53
Franklin Gutierrez (CF)	D+	C+	C+	59
9. Brendan Ryan (SS)	D	F	В	46
Robert Andino (SS) 🗸	D	D+	В	43

✓ denotes new acquisition

Notable Departures: John Jaso (Oak); Kevin Millwood (Retired); Jason Vargas

l

CASILLA) T.MEDINA; (IWAKUMA) J.CORDES / ICON SMI

TAMPA BAY RAYS

AMERICAN LEAGUE - EAST DIVISION

Will the Rays' promising hitting catch up to their fantastic pitching and make them a true title-tier team? There are a handful of new bats, but this squad needs its young hitters to keep improving.

PITCHING

Even with the excellent James Shields traded to KC this past winter, Tampa boasts a highly talented young starting staff. Reigning AL Cy Young winner David Price is the star, but young Matt Moore may be ready to push him after a dazzling 2012 second half. Jeremy Hellickson adds finesse and Jeff Niemann is an underrated vet. Moreover, youngsters Alex Cobb, Chris Archer and Jake Odorizzi have major upside. The reborn Fernando Rodney and rising star Jake McGee highlight a diverse bullpen.

HITTING

Despite the cagey mixing and matching of brilliant manager Joe Maddon, Tampa's batting order wasn't great last season. Much of that was because lineup fulcrum Evan Longoria played just 74 games, so they'll improve with him healthy. The team should see a breakout from leadoff man Desmond Jennings, and the likes of Ben Zobrist, Matt Joyce and Luke Scott are solid. Still, the bottom of the order (James Loney, Yunel Escobar, Kelly Johnson et al) has much to prove.

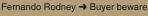
X-FACTOR

Outfielder Wil Myers was picked up from the Royals in the Shields deal, and if he can push his way into the lineup the Rays may be hard to stop. By many accounts the top hitting prospect in baseball, Myers is one to watch.

WHO TO WATCH

Desmond Jennings → Breakout player Matt Moore → Breakout player

James Loney → Sleeper



Wil Myers → Rookie to watch



TOP PROSPECTS

Chris Archer → Ready now Jake Odorizzi → Mid 2013 Wil Myers → Mid 2013 Hak-Ju Lee → 2014 Taylor Guerrieri → Long term

PROJECTED LINEUP

Rotation	Control	Stamina	Power	FV
1. David Price (LHP)	B+	B+	B+	96
2. Jeremy Hellickson (RHP)	C+	В	C+	78
3. Matt Moore (LHP)	C+	C+	A	83
4. Jeff Niemann (RHP)	С	B+	B+	62
5. Alex Cobb (RHP)	C+	C+	C+	49
Chris Archer (RHP)	В	F	A+	43
Closer	Control	Consistency	Power	FV
1. Fernando Rodney (RHP)	С	А	В	80
Setup	Control	Consistency	Power	FV
1. Joel Peralta (RHP)	В	A	A	59
2. Jake McGee (LHP)	А	A+	A+	72
3. Kyle Farnsworth (RHP)	С	B+	B+	58
Batting Order	On Base	Power	Speed	FV
Batting Order 1. Desmond Jennings (CF)	On Base C+	Power C+	Speed A+	FV 83
1. Desmond Jennings (CF)	C+	C+	A+	83
1. Desmond Jennings (CF) 2. Matt Joyce (LF)	C+ C+	C+ B	A+ C	83 68
1. Desmond Jennings (CF) 2. Matt Joyce (LF) 3. Evan Longoria (3B)	C+ C+ A	C+ B A	A+ C D+	83 68 94
1. Desmond Jennings (CF) 2. Matt Joyce (LF) 3. Evan Longoria (3B) 4. Ben Zobrist (RF)	C+ C+ A B+	C+ B A C+	A+ C D+ B	83 68 94 82
1. Desmond Jennings (CF) 2. Matt Joyce (LF) 3. Evan Longoria (3B) 4. Ben Zobrist (RF) 5. Luke Scott (DH)	C+ C+ A B+ D+	C+ B A C+ B+	A+ C D+ B C	83 68 94 82 72
1. Desmond Jennings (CF) 2. Matt Joyce (LF) 3. Evan Longoria (3B) 4. Ben Zobrist (RF) 5. Luke Scott (DH) Wil Myers (DH) 6. James Loney (1B) ✓ 7. Yunel Escobar (SS) ✓	C+ C+ A B+ D+ B	C+ B A C+ B+ B+	A+ C D+ B C D+	83 68 94 82 72 52
1. Desmond Jennings (CF) 2. Matt Joyce (LF) 3. Evan Longoria (3B) 4. Ben Zobrist (RF) 5. Luke Scott (DH) Wil Myers (DH) 6. James Loney (1B) ✓ 7. Yunel Escobar (SS) ✓	C+ C+ B+ D+ B C+	C+ B A C+ B+ B+ C	A+ C D+ B C D+ C+	83 68 94 82 72 52 72 72
1. Desmond Jennings (CF) 2. Matt Joyce (LF) 3. Evan Longoria (3B) 4. Ben Zobrist (RF) 5. Luke Scott (DH) Wil Myers (DH) 6. James Loney (1B) ✓ 7. Yunel Escobar (SS) ✓ 8. Kelly Johnson (2B) ✓ Ryan Roberts (2B)	C+ C+ A B+ D+ B C+ D+	C+ B A C+ B+ B+ C D+	A+ C D+ B C D+ C+ C+	83 68 94 82 72 52 72 63
1. Desmond Jennings (CF) 2. Matt Joyce (LF) 3. Evan Longoria (3B) 4. Ben Zobrist (RF) 5. Luke Scott (DH) Wil Myers (DH) 6. James Loney (1B) ✓ 7. Yunel Escobar (SS) ✓ 8. Kelly Johnson (2B) ✓	C+ C+ A B+ D+ B C+ D+ C+ C+	C+ B A C+ B+ C D+ C	A+ C D+ B C D+ C+ C+ D+ C+	83 68 94 82 72 52 72 63 63 61
1. Desmond Jennings (CF) 2. Matt Joyce (LF) 3. Evan Longoria (3B) 4. Ben Zobrist (RF) 5. Luke Scott (DH) Wil Myers (DH) 6. James Loney (1B) ✓ 7. Yunel Escobar (SS) ✓ 8. Kelly Johnson (2B) ✓ Ryan Roberts (2B)	C+ C+ B+ D+ B C+ D+ C+ C+ C+ D+	C+ B A C+ B+ C D+ C D+ C D	A+ C D+ B C D+ C+ C+ C+ C+ C+ C	83 68 94 82 72 52 72 63 61 47

denotes new acquisition

Notable Departures: Wade Davis (KC); J.P. Howell (LAD); Jeff Keppinger (CWS); Carlos Pena (Hou); James Shields (KC); B.J. Upton (Atl)

TEXAS RANGERS

AMERICAN LEAGUE - WEST DIVISION

Life after Josh Hamilton figures to be a challenge for the Rangers in 2013, but it's not like Ron Washington's club is foreign to the concept of adversity. These Rangers seem to have more holes than the 2010 and 2011 versions that reached the World Series in back-to-back years.

PITCHING

Not surprisingly, Nolan Ryan's team is emphasizing pitching more than ever before. The rotation figures to be a team strength, especially if Alexi Ogando makes a smooth conversion from the bullpen and Colby Lewis and Neftali Feliz return to full strength from elbow injuries. The bullpen is anchored by veteran Joe Nathan, while former Royals closer Joakim Soria (elbow) was added to provide quality depth...eventually.

HITTING

With Hamilton gone, everybody in the Texas lineup must provide a little more. Veteran Michael Young and catcher Mike Napoli are also gone, so the power needs to come from third baseman Adrian Beltre, outfielder Nelson Cruz and second baseman lan Kinsler. David Murphy will now be counted on to play regularly in the outfield, after serving as a part-time player during Hamilton's reign. He is another key ingredient.

X-FACTOR

The Rangers signed veteran catcher A.J. Pierzynski to be the primary catcher this season. He's a bit of a controversial character but does a good job leading a pitching staff. Geovany Soto should again serve as Yu Darvish's personal catcher, adding further depth behind the plate.

WHO TO WATCH David Murphy → Breakout player Yu Darvish → Breakout player Leonys Martin → Sleeper Mike Olt → Super sleeper

Jurickson Profar -> Rookie to watch



TOP PROSPECTS

Leonys Martin → Ready now Jurickson Profar → Ready now Mike Olt → Ready now Martin Perez → Ready now Jorge Alfaro → Long term



PROJECTED LINEUP

Rotation	Control	Stamina	Power	FV
1. Yu Darvish (RHP)	C+	B+	А	94
2. Matt Harrison (LHP)	C+	B+	D+	68
3. Derek Holland (LHP)	В	B+	В	80
4. Alexi Ogando (RHP)	B+	A+	B+	66
5. Colby Lewis (RHP)	B+	A+	C+	50
Neftali Feliz (RHP)	D+	В	В	28
Closer	Control	Consistency	Power	FV
1. Joe Nathan (RHP)	B+	B+	А	75
Setup	Control	Consistency	Power	FV
1. Josh Lindblom (RHP) 🗸	C+	С	A+	69
2. Jason Frasor (RHP) 🗸	С	С	B+	62
3. Joakim Soria (RHP) 🗸	С	-	B+	66
Batting Order	On Base	Power	Speed	FV
1. Ian Kinsler (2B)	В	В	B+	91
1. Ian Kinsler (2B) 2. Elvis Andrus (SS)	B C+	B D	B+ A	91 75
1. Ian Kinsler (2B) 2. Elvis Andrus (SS) 3. Lance Berkman (DH) ✓	B C+ B+	B D C+	B+ A F	91 75 69
1. Ian Kinsler (2B) 2. Elvis Andrus (SS)	B C+ B+ C	B D	B+ A	91 75 69 77
1. Ian Kinsler (2B) 2. Elvis Andrus (SS) 3. Lance Berkman (DH) ✓ 4. Adrian Beltre (3B) 5. Nelson Cruz (RF)	B C+ B+ C C	B D C+ B C+	B+ A F F D+	91 75 69 77 69
1. lan Kinsler (2B) 2. Elvis Andrus (SS) 3. Lance Berkman (DH) ✓ 4. Adrian Beltre (3B)	B C+ B+ C C C+	B D C+ B C+ B	B+ A F F D+ F	91 75 69 77 69 66
 Ian Kinsler (2B) Elvis Andrus (SS) Lance Berkman (DH) ✓ Adrian Beltre (3B) Nelson Cruz (RF) A.J. Pierzynski (C) ✓ Geovany Soto (C) 	B C+ B+ C C	B D C+ B C+ B C+	B+ F F D+ F	91 75 69 77 69 66 43
1. lan Kinsler (2B) 2. Elvis Andrus (SS) 3. Lance Berkman (DH) ✓ 4. Adrian Beltre (3B) 5. Nelson Cruz (RF) 6. A.J. Pierzynski (C) ✓ Geovany Soto (C) 7. David Murphy (LF)	B C+ B+ C C C+	B D C+ B C+ B C+ B	B+ F F D+ F C+	91 75 69 77 69 66 43 80
 Ian Kinsler (2B) Elvis Andrus (SS) Lance Berkman (DH) ✓ Adrian Beltre (3B) Nelson Cruz (RF) A.J. Pierzynski (C) ✓ Geovany Soto (C) David Murphy (LF) Mitch Moreland (1B) 	B C+ C C C+ D+	B D C+ B C+ B C+	B+ A F D+ F C+ F	91 75 69 77 69 66 43 80 47
 Ian Kinsler (2B) Elvis Andrus (SS) Lance Berkman (DH) ✓ Adrian Beltre (3B) Nelson Cruz (RF) A.J. Pierzynski (C) ✓ Geovany Soto (C) David Murphy (LF) Mitch Moreland (1B) Mike Olt (1B) 	B C+ C C C+ D+ B D+ C+	B D C+ B C+ B C+ B C+ B C+ B+	B+ A F D+ F C+ F F	91 75 69 77 69 66 43 80 47 52
 Ian Kinsler (2B) Elvis Andrus (SS) Lance Berkman (DH) ✓ Adrian Beltre (3B) Nelson Cruz (RF) A.J. Pierzynski (C) ✓ Geovany Soto (C) David Murphy (LF) Mitch Moreland (1B) 	B C+ C C C+ D+ B D+	B D C+ B C+ B C+ B C+ B C+	B+ A F D+ F C+ F	91 75 69 77 69 66 43 80 47
 Ian Kinsler (2B) Elvis Andrus (SS) Lance Berkman (DH) ✓ Adrian Beltre (3B) Nelson Cruz (RF) A.J. Pierzynski (C) ✓ Geovany Soto (C) David Murphy (LF) Mitch Moreland (1B) Mike Olt (1B) 	B C+ C C C+ D+ B D+ C+	B D C+ B C+ B C+ B C+ B C+ B+	B+ A F D+ F C+ F F	91 75 69 77 69 66 43 80 47 52

denotes new acquisition

Notable Departures: Mike Adams (Phi); Ryan Dempster (Bos); Scott Feldman (ChC); Josh Hamilton (LAA); Mike Napoli (Bos); Koji Uehara (Bos); Michael Young (Phi)

Fantasy Baseball 2013 23 SportsForecaster.com



TORONTO BLUE JAYS

AMERICAN LEAGUE - EAST DIVISION

In terms of pure talent the Blue Jays may now be tops in baseball. General manager Alex Anthopoulos did a great winter job of going all out to build a contender, but a key issue remains: how long will it all take to jell?

PITCHING

The fact that 2012 ace Ricky Romero is now the No. 5 starter says everything about this staff's overhaul. The Jays traded for reigning NL Cy Young winner R.A. Dickey, Marlins ace Josh Johnson and former All-Star Mark Buehrle. When power pitcher Brandon Morrow is added it becomes a potent mix. The bullpen is less stellar, but has several promising long men (including former starters J.A. Happ and Brett Cecil) and big-armed late-inning options (Sergio Santos, Casey Janssen and Steve Delabar).

HITTING

Adding star shortstop Jose Reyes and sweet-hitting left-fielder Melky Cabrera to the top of the Jays order gives the offense a great boost. It also takes pressure off young talents Brett Lawrie (3B) and Colby Rasmus (CF), while providing more RBI opportunities for sluggers Jose Bautista and Edwin Encarnacion. The bottom of the lineup is less stellar (J.P. Arencibia, Adam Lind and either Maicer Izturis or Emilio Bonifacio) but it's very strong overall.

X-FACTOR

Health and chemistry are critical for Toronto. Re-hired manager John Gibbons is fiery and has a history of clashes with players (so he must adapt) and the new coaching staff must keep the pitchers healthy.

WHO TO WATCH

Brett Lawrie → Primed for a breakout

J.P. Arencibia → Sleeper

Ricky Romero → Sleeper

Steve Delabar → Super sleeper

Melky Cabrera → Buyer beware



TOP PROSPECTS

Marcus Stroman \rightarrow 2014 D.J. Davis \rightarrow Long term Daniel Norris \rightarrow Long term Aaron Sanchez \rightarrow Long term Sean Nolin \rightarrow Long term

WASHINGTON NATIONALS

NATIONAL LEAGUE - EAST DIVISION

Management stuck to its plan; protected Stephen Strasburg and added the missing pieces for a serious championship run. Manager Davey Johnson has a deep squad.

PITCHING

Never mind a 'Big Two' of Strasburg and Gio Gonzalez; it's easily a 'Big Five' including Jordan Zimmermann, Dan Haren and Ross Detwiler, with Haren replacing Edwin Jackson (Cubs). The depth and quality of the rotation is matched in the bullpen with new closer Rafael Soriano joining Drew Storen, Tyler Clippard, Henry Rodriguez and Craig Stammen. The staff with the best ERA in the NL last season should be favored to repeat, and remember this: Strasburg won't be shut down early this time and the outfield defense is better with the addition of Denard Span.

HITTING

The raw power of Michael Morse (Seattle) will be missed but the Nats needed a leadoff man and got one in Span. His speed at the top sets up a daunting and balanced order with Bryce Harper, Ryan Zimmerman, Adam LaRoche, Ian Desmond and Jayson Werth providing thump from both sides. Strongman Danny Espinosa reports a full recovery from a torn rotator cuff and could improve on his 17 HR's. Catcher Kurt Suzuki was reborn at the plate after the trade from Oakland, though he's in for a battle with Wilson Ramos (knee surgery).

X-FACTOR

(RENCIBIA) M.GOLDMAN; (DESMOND) M.GOLDMAN / ICON SMI

The time for development is over. It's time to win in D.C. This long-suffering franchise needs to take the next step. Are they ready?

WHO TO WATCH J. Zimmermann → Primed for a breakout

Jummermann → Primed for a breakout
 L Desmond → Primed for a breakout
 Stephen Strasburg → Breakout player
 Bryce Harper → Rising star
 Ross Detwiler → Sleeper



TOP PROSPECTS Eury Perez → 2014

A.J. Cole → Long term Anthony Rendon → Long term Brian Goodwin → Long term Lucas Giolito → Long term



PROJECTED LINEUP

B-t-ti		o		-
Rotation	Control	Stamina	Power	FV
1. R.A. Dickey (RHP) 🗸	A	B+	<u>B+</u>	79
2. Brandon Morrow (RHP)	C+	C+	A	73
3. Mark Buehrle (LHP) 🗸	C+	А	D+	64
4. Josh Johnson (RHP) 🗸	B+	А	B+	85
5. Ricky Romero (LHP)	С	B+	C+	64
Closer	Control	Consistency	Power	FV
1. Casey Janssen (RHP)	B+	А	В	80
Setup	Control	Consistency	Power	FV
1. Sergio Santos (RHP)	D+	-	B+	71
2. Steve Delabar (RHP)	В	C+	A+	66
Batting Order	On Base	Power	Speed	FV
1. Jose Reyes (SS) 🗸	C+	C+	А	85
2. Melky Cabrera (LF) 🗸	Č	C+	C+	65
	-	C+ A+	C+ C	<u>65</u> 97
2. Melky Cabrera (LF) 🗸	C	-		
2. Melky Cábrera (ĹF) ✔ 3. Jose Bautista (RF)	C A+	A+	C	97
2. Melky Cábrera (ĹF) ✓ 3. Jose Bautista (RF) 4. Edwin Encarnacion (DH)	C A+ B	A+ B	C D+	97 80
2. Melky Cábrera (ĹF) ✓ 3. Jose Bautista (RF) 4. Edwin Encarnacion (DH) 5. Brett Lawrie (3B)	C A+ B B+	A+ B B	C D+ B+	97 80 86
2. Melky Cabrera (ĹF) ✓ 3. Jose Bautista (RF) 4. Edwin Encarnacion (DH) 5. Brett Lawrie (3B) 6. Colby Rasmus (CF)	C A+ B B+ C+	A+ B B C+	C D+ B+ C	97 80 86 70
2. Melky Cabrera (LF) ✓ 3. Jose Bautista (RF) 4. Edwin Encarnacion (DH) 5. Brett Lawrie (3B) 6. Colby Rasmus (CF) 7. J.P. Arencibia (C)	C A+ B B+ C+ C	A+ B B C+ B+	C D+ B+ C F	97 80 86 70 62
2. Melky Cabrera (LF) ✓ 3. Jose Bautista (RF) 4. Edwin Encarnacion (DH) 5. Brett Lawrie (3B) 6. Colby Rasmus (CF) 7. J.P. Arencibia (C) 8. Adam Lind (1B)	C A+ B B+ C+ C D	A+ B B C+ B+ B	C D+ B+ C F	97 80 86 70 62 67
 Melky Cabrera (LF) ✓ Jose Bautista (RF) Edwin Encarnacion (DH) Brett Lawrie (3B) Colby Rasmus (CF) J.P. Arencibia (C) Adam Lind (1B) Mark DeRosa (1B) ✓ 	C A+ B B+ C+ C D C	A+ B B C+ B+ B D+	C D+ B+ C F F D+	97 80 86 70 62 67 58

denotes new acquisition

Notable Departures: Henderson Alvarez (Mia); Mike Aviles (Cle); John Buck (NYM); Travis d'Arnaud (NYM); Jason Frasor (Tex); Addeiny Hechavarria (Mia); Kelly Johnson (TB); Brandon Lyon (NYM); Jake Marisnick (Mia); Jeff Mathis (Mia); Justin Nicolino (Mia); Noah Syndergaard (NYN); Carlos Villanueva (ChC)



PROJECTED LINEUP

Rotation	Control	Stamina	Power	FV
1. Stephen Strasburg (RHP)	А	А	A+	97
2. Gio Gonzalez (LHP)	C+	В	B+	87
3. Jordan Zimmermann (RHP)	B+	В	В	79
4. Dan Haren (RHP) 🗸	B+	B+	В	76
5. Ross Detwiler (LHP)	C+	В	C+	60
Closer	Control	Consistency	Power	FV
1. Rafael Soriano (RHP) 🗸	C+	C+	A	84
Setup	Control	Consistency	Power	FV
1. Drew Storen (RHP)	C+	A+	B+	69
2. Tyler Clippard (RHP)	C+	В	А	67
3. Henry Rodriguez (RHP)	С	B+	A+	60
4. Craig Stammen (RHP)	В	C+	А	63
Batting Order	On Base	Power	Speed	FV
1. Denard Span (CF) 🗸	C+	D+	A	76
2. Jayson Werth (RF)	В	C+	C+	73
3. Ryan Zimmerman (3B)	B+	В	D+	93
4. Adam LaRoche (1B)	С	C+	F	72
5. Bryce Harper (LF)	D+	В	B+	78
6. Ian Desmond (SS)	C+	В	B+	80
7. Danny Espinosa (2B)	C+	В	В	79
8. Kurt Šuzuki (C)	D	D+	D	43
Wilson Ramos (C)	В	В	F	55

✓ denotes new acquisition

Notable Departures: Sean Burnett (LAA); Mark DeRosa (Tor); Michael Gonzalez (Mil); Tom Gorzelanny (Mil); Edwin Jackson (ChC); John Lannan (Phi); Michael Morse (Sea);





Catche	rs																F	<u>פור</u>	iye	r	pro	otil	le
Name, team												Rk. Name, team											
FV Age, Ht, Wt, Season		G	AB	R	Н	HR	RBI	SB	OBP	SLG	AVG	FV Age, Ht, Wt, Season		G	AB	R	Н	HR	RBI	SB	OBP	SLG	G A
. Mauer, Joe, Min	'12 Min	147	545	81	174	10	85	8	.416	.446	.319	11. Pierzynski, A.J., Tex	'12 CWS	135	479	68	133	27	77	0	.326	.501	1.2
89 29, 6-5, 230, 10th	'11 Min	82	296	38	85	3	30	0	.360	.368	.287	66 36, 6-3, 235, 16th	'11 CWS	129	464	38	133	8	48	0	.323	.405	5.2
Eligible: C, 1B, DH	'10 Min	137	510	88	167	9	75	1	.402	.469	.327	Eligible: C	'10 CWS	128	474	43	128	9	56	3	.300	.388	3.2
	Forecast:	152	601	92	188	19	104	6	.397	.481	.313		Forecast:	140	469	59	136	25	67	0	.337	.503	3.2
	→ One of	the fe	w catc	hers w	/ho'll p	push	for 20	0 hit	s.				→ Veterar	n catc	her sho	ould hi	t well	in Arl	lingtor	1.			
2. Santana, Carlos, Cle	'12 Cle	143	507	72	128	18	76	3	.365	.420	.252	12. Lucroy, Jonathan, Mil	'12 Mil	96	316	46	101	12	58	4	.368	.513	5.3
87 26, 5-11, 200, 4th	'11 Cle	155	552	84	132	27	79	5	.351	.457	.239	64 26, 6-0, 195, 4th	'11 Mil	136	430	45	114	12	59	2	.313	.391	١.
Eligible: C, 1B, DH	'10 Cle	46	150	23	39	6	22	3	.401	.467	.260	Eligible: C	'10 Mil	75	277	24	70	4	26	4	.300	.329)
Breakout player	Forecast: → In fanta		567 aques v		158 3's he	30 is va	104 alued 1		.382	.508	.279	Primed for a breakout	Forecast: → Good-h		418 backste	53 op ma			70 o in the	1 e ord		.486	6
			.guoo .		2 0 110										Sucher	ope							
B. Posey, Buster, SF	'12 SF	148	530	78	178	24	103	1	.408	.549	.336	13. Avila, Alex, Det	'12 Det	116	367	42	89	9	48	2	.352	.384	
85 26, 6-1, 220, 5th	'11 SF	45	162	17	46	4	21	3	.368	.389	.284	64 26, 5-11, 210, 5th	'11 Det	141	464	63	137	19 7	82	3	.389	.506	
Eligible: C, 1B	'10 SF Forecast:	108 142	406 515	58 83	124 160	18 20	67 115	0 3	.357 .403	.505 .520	.305 .311	Eligible: C Buyer beware	'10 Det Forecast:	104	294 439	28 60	67 121	15	31 69	2	.316 .370	.340 .451	
	→ NL MV									.520	.311	Buyer beware	A top-h									.431	
Wedness Matt Dal	140 D-1	444	500	07	404	00	00	2	200	405	0.40		1401.44	70	004	07							
4. Wieters, Matt, Bal 80 26, 6-5, 240, 5th	'12 Bal '11 Bal	144 139	526 500	67 72	131 131	23 22	83 68	3 1	.329 .328	.435 .450	.249 .262	14. lannetta, Chris, LAA	'12 LAA '11 Col	79 112	221 345	27 51	53 82	9 14	26 55	1 6	.332 .370	.398 .414	
Eligible: C	'10 Bal	139	446	37	111	11	55	0	.320	.450	.202	Eligible: C	'10 Col	61	188	20	82 37	9	27	1	.370		
Breakout player	Forecast:		544		152		102		.363	.577			Forecast:		370	20 59		17	69	2	.342		_
Broakout playor	→ Wieters									.020	.210		→ Above-							-	.042		
. Rosario, Wilin, Col	'12 Col	117	396	67	107	28	71	4	.312	.530	.270	15. Martin, Russell, Pit	'12 NYY	133	422	50	89	21	53	6	.311	.403	3
74 24, 5-11, 215, 3rd	'11 Col	16	54	6	11	3	8	0	.228	.463	.204	62 30, 5-10, 205, 8th	'11 NYY	125	417	57	99	18	65	8	.324	.408	
Eligible: C	'10 Minors		270	42	77	19	52	1	.342	.552	.285	Eligible: C	'10 LAD	.20	331	45	82	5	26	6	.347	.332	
Rising star	Forecast:		439		126	32	96	3		.574		Buyer beware	Forecast:		489	58		15	57	5	.319	.409	
	→ A budd	ing su	persta	r, he h	as ma	assiv	e fanta	asy a	appeal				→ BA is d	eclinir	ng while	e his p	ower	is inc	creasir	ng.			
6. Montero, Miguel, Ari	'12 Ari	141	486	65	139	15	88	0	.391	.438	.286	16. Arencibia, J.P., Tor	'12 Tor	102	347	45	81	18	56	1	.275	.435	5
73 29, 5-11, 215, 8th	'11 Ari	140	493	65	139	18	86	1	.351	.469	.282	62 27, 6-0, 205, 4th	'11 Tor	129	443	47	97	23	78	1	.282	.438	3
Eligible: C	'10 Ari	85	297	36	79	9	43	0	.332	.438	.266	Eligible: C	'10 Tor	11	35	3	5	2	4	0	.189	.343	3
Breakout player	Forecast:	144	490	67	143	21	93	1	.379	.494	.292	Sleeper	Forecast:	122	376	51	100	22	86	0	.319	.503	3
	→ One of	the to	p hittin	ig cato	hers i	n ba	seball						→ Travis (d'Arna	aud looi	ms no	more	, so ł	ne's ris	sing.			
7. Montero, Jesus, Sea	'12 Sea	135	515	46	134	15	62	0	.298	.386	.260	17. Ellis, A.J., LAD	'12 LAD	133	423	44	114	13	52	0	.373	.414	1
71 23, 6-3, 235, 3rd	'11 NYY	18	61	9	20	4	12	0	.406	.590	.328	61 31, 6-3, 215, 6th	'11 LAD	31	85	8	23	2	11	0	.392	.376	6
Eligible: C, DH	'10 Minors	123	453			21	75	0		.517		Eligible: C	'10 LAD	44	108	6	30	0	16	0		.324	•
Buyer beware	Forecast: → PED lir		589 Id hurt			18 fend	88 d off Z	0 unino		.421	.277		Forecast: → Quietly				128 ery sol		59 ickstop	0 p in L	.379 LA.	.436	i
B. Molina, Yadier, StL	'12 StL	138	505			22			.373	.501	.315	18. Castro, Jason, Hou	'12 Hou		257	29	66	6	29	0	.334	.401	
69 30, 5-11, 225, 10th	'11 StL	139	475 465	55 24	145	14	65 62	4	.349	.465	.305	59 25, 6-3, 215, 3rd	'11 Hou-DL		105	00	40	0	0	0	000	007	,
Eligible: C	'10 StL Forecast:	136 133	465 471	34 60	122 137	6 16	62 69	8	.329 .344	.342 .459		Eligible: C Primed for a breakout	'10 Hou Forecast:	67 123	195 376	26 46	40 102	2	8 54	0	.286	.287 .487	
	Forecast: → Quietly									.409	.231	Finneu for a preakout	Forecast: → Injuries							-		.407	
Deven Salvaday KO	110 1/0	70	000	20	07	44	20		202	474	201		10 01 1	A A A	070	50	101	40					_
9. Perez, Salvador, KC	'12 KC	76 30	289 148	38 20		11	39 21	0		.471 473	.301	19. Ruiz, Carlos, Phi	'12 Phi '11 Phi	114 132		56 40	121		68 40	4	.394	.540	
68 22, 6-3, 245, 3rd Eligible: C	'11 KC '10 Minors	39 00	148 365	20 35	49 106	3 7	21 53	0 1		.473 //11	.331 .290	57 34, 5-10, 205, 8th Eligible: C	'11 Phi '10 Phi	132 121	410 371	49 43	116 112	6 8	40 53	1 0	.371 .400	.383 .447	
Rising star	Forecast:		365 378	35 65	106 118		53 71	0		.411 .524		Liiginie. U	Forecast:	99	371 340	43 47	112 96	° 12	53 49	1		.447	
raony orai	→ Perez ł									.JZ4	JIZ		→ Will mis									.+J3	
	'12 Atl	121	439	44	101	20	67	3	.300	.399	.230	20. Brantly, Rob, Mia	'12 Mia	31	100	14	29	3	8	1	370	.460)
McCann Brian Atl		121	439 466	44 51	126	20 24	07 71	3 3	.300 .351	.399 .466	.230	20. Brantiy, Rob, Mia 56 23, 6-2, 205, 2nd	12 Mia '11 Minors		430	14 58	29 118	3 10	o 62	2	.372	.400	
D. McCann, Brian, Atl	11 Atl				120	<u> - </u>	11	0		. +00	.210	20, 0 2, 200, 210	11 1011013		100	00		.0	52	4	.527	. 100	
67 29, 6-3, 230, 9th	'11 Atl '10 Atl				129	21	77	5	.375	453	.269	Eligible: C	'10 Minors	52	188	26	48	1	21	2	.352	.335	5
	'11 Atl '10 Atl Forecast:	143	400 479 419	63	129 121	21 23	77 75	5 1	.375 .341		.269 .289	Eligible: C Sleeper	'10 Minors Forecast:	52 89	188 312	26 45	48 85	1 10	21 47		.352	.335 .452	



С	Catcher	`S	Player profiles
Die Nieme			
Rk. Name,	Age, Ht, Wt, Season	G AB R H HR RBI SB OBP SLG AVG	Rk. Name, team FV Age, Ht, Wt, Season G AB R H HR RBI SB OBP SLG AVG
	al, Yasmani, SD	G AB R H HR RBI SB OBP SLG AVG '12 SD 60 192 28 57 8 36 0 .394 .469 .297	FV Age, Ht, Wt, Season G AB R H HR RBI SB OBP SLG AVG 31. Mesoraco, Devin, Cin '12 Cin 54 165 17 35 5 14 1 .288 .352 .212
	24, 6-2, 210, 2nd	'11 Minors 105 374 69 114 14 68 0 .401 .500 .305	45 24, 6-1, 225, 3rd '11 Cin 18 50 5 9 2 6 0 .226 .360 .180
Eligible		'10 Minors 8 28 4 8 0 1 0 .394 .321 .286	Eligible: C '10 Minors 113 397 71 120 26 75 3 .377 .587 .302
•	beware	Forecast: 84 299 34 83 14 57 0 .390 .478 .278	Forecast: 87 239 27 58 8 34 1 .342 .414 .243
Buyer	Seware	→ Will get a late start (suspension) but has talent.	→ Former first rounder will push for playing time.
	s, Wilson, Wsh	'12 Wsh 25 83 11 22 3 10 0 .354 .398 .265	32. Hanigan, Ryan, Cin '12 Cin 112 317 25 87 2 24 0 .365 .338 .274
	25, 6-0, 250, 4th	'11 Wsh 113 389 48 104 15 52 0 .334 .445 .267	45 32, 6-0, 210, 7th '11 Cin 91 266 27 71 6 31 0 .356 .357 .267
Eligible	: C	'10 Min/Wsh 22 79 5 22 1 5 0 .305 .405 .278	Eligible: C <u>'10 Cin 70 203 25 61 5 40 0 .405 .429 .300</u>
		Forecast: 99 303 46 84 14 51 0 .350 .485 .277	Forecast: 103 290 21 75 4 26 0 .332 .338 .259
		→ His rehabilitation continues from a torn ACL.	→ Excellent contact hitter with a high OBP.
23. Flower	s, Tyler, CWS	'12 CWS 52 136 19 29 7 13 2 .296 .412 .213	33. Laird, Gerald, Atl '12 Det 63 174 24 49 2 11 0 .337 .374 .282
52	27, 6-4, 245, 5th	'11 CWS 38 110 13 23 5 16 0 .310 .409 .209	44 33, 6-1, 225, 11th '11 StL 37 95 11 22 1 12 1 .302 .358 .232
Eligible	: C	'10 CWS 8 11 2 1 0 0 0 .333 .091 .091	Eligible: C '10 Det 89 270 22 56 5 25 3 .263 .304 .207
Sleepe	r	Forecast: 97 365 48 89 17 46 1 .303 .444 .244	Forecast: 90 276 23 66 8 35 0 .271 .370 .239
		\rightarrow Flowers has some pop and should be the starter.	→ Could play early on with McCann ailing.
24 Norris	Derek, Oak	'12 Oak 60 209 19 42 7 34 5 .276 .349 .201	34. Kratz, Erik, Phi '12 Phi 50 141 14 35 9 26 0 .306 .504 .248
	24, 6-0, 210, 2nd	'11 Minors 104 334 75 70 20 46 13 .367 .446 .210	44 32, 6-4, 255, 4th '11 Phi 2 6 0 2 0 0.333 .500 .333
Eligible		'10 Minors 94 298 67 70 12 49 6 .419 .419 .235	Eligible: C '10 Pit 9 34 2 4 0 1 0 .167 .118 .118
•	sleeper	Forecast: 85 312 38 78 13 59 6 .333 .458 .250	Super sleeper Forecast: 66 186 21 44 11 33 0 .324 .484 .237
ouper	Sicepci	\rightarrow Young catcher should platoon with John Jaso.	→ Good-hitting backup will be Opening Day starter.
			· · · · · · · · · · · · · · · · · · ·
25. Kottara	as, George, KC	'12 Mil/Oak 85 171 20 36 9 31 0 .351 .415 .211	35. Soto, Geovany, Tex '12 ChC/Tex 99 324 45 64 11 39 1 .270 .343 .198
50	29, 6-0, 200, 6th	'11 Mil 49 111 15 28 5 17 0 .311 .459 .252	43 30, 6-1, 220, 9th '11 ChC 125 421 46 96 17 54 0 .310 .411 .228
Eligible	: C	<u>'10 Mil 67 212 24 43 9 26 2 .305 .396 .203</u>	Eligible: C <u>'10 ChC 105 322 47 90 17 53 0 .393 .497 .280</u>
		Forecast: 88 217 28 51 13 44 0 .383 .475 .235	Forecast: 84 262 23 61 10 33 0 .302 .393 .233
		→ Canadian backstop is among the best backups.	→ Former Cub should be Yu Darvish's personal catcher.
26. Saltala	macchia, Jarrod, Bos	'12 Bos 121 405 55 90 25 59 0 .288 .454 .222	36. Suzuki, Kurt, Wsh '12 Oak/Wsh118 408 36 96 6 43 2 .276 .328 .235
	27, 6-4, 235, 7th	'11 Bos 103 358 52 84 16 56 1 .288 .450 .235	43 29, 5-11, 195, 7th '11 Oak 134 460 54 109 14 44 2 .301 .385 .237
Eligible	: C	'10 Tex/Bos 12 24 2 4 0 2 0 .333 .292 .167	Eligible: C '10 Oak 131 495 55 120 13 71 3 .303 .366 .242
		Forecast: 104 333 39 80 13 44 0 .301 .420 .240	Forecast: 92 255 23 63 4 27 3 .289 .353 .247
		→ Boston's No. 1 catcher, 'Salty' will hit home runs.	→ His bat came alive upon arrival from Oakland.
27. Ross, I	David Bos	'12 Att 62 176 18 45 9 23 1 .321 .449 .256	37. Navarro, Dioner, ChC '12 Cin 24 69 6 20 2 12 0 .306 .449 .290
	36, 6-2, 205, 12th	'11 Atl 52 152 14 40 6 23 0 .333 .428 .263	43 29, 5-9, 205, 10th '11 LAD 64 176 13 34 5 17 0 .276 .324 .193
Eligible		'10 Atl 59 121 15 35 2 28 0 .392 .479 .289	Eligible: C '10 TB 48 124 11 24 1 7 0 .270 .258 .194
0		Forecast: 90 242 29 60 15 47 0 .323 .500 .248	Forecast: 87 266 20 68 3 27 0 .305 .346 .256
		\rightarrow D-first veteran should send Lavarnway back to AAA.	→ Journeyman backup provides insurance.
28. Jaso, J	lohn Oak	'12 Sea 108 294 41 81 10 50 5 .394 .456 .276	38. Zunino, Mike, Sea '12 Minors 44 161 35 58 13 43 1 .447 .689 .360
,	Jonn, Оак 29, 6-2, 205, 5th	'12 Sea 108 294 41 81 10 50 5 .394 .456 .276 '11 TB 89 246 26 55 5 27 1 .298 .354 .224	38. Zunino, Mike, Sea '12 Minors 44 161 35 58 13 43 1 .447 .689 .360 42 22, 6-2, 220, 1st '12 NCAA 66 245 53 79 19 67 9 .394 .669 .322
	29, 6-2, 205, 501 :: C, DH	'10 TB 109 339 57 89 5 44 4 .372 .378 .263	Eligible: - '11 NCAA 72 264 75 98 19 67 7 .442 .674 .371
	beware	Forecast: 92 240 31 62 4 26 3 .373 .379 .258	Rookie to watch Forecast: 77 202 17 53 7 28 1 .329 .455 .262
Buyer	Semarc	→ Acquired from Seattle, he adds punch as a catcher.	→ Seattle's top prospect may debut some time in '13.
	on, Jose, TB	'12 TB 69 167 16 37 2 20 0 .323 .317 .222 '11 TB 15 34 2 4 0 0 0 .231 .147 .118	39. Buck, John, NYM '12 Mia 106 343 29 66 12 41 0 .297 .347 .192
	28, 6-0, 210, 4th		42 32, 6-2, 230, 10th '11 Fla 140 466 41 106 16 57 0 .316 .367 .227
Eligible		¹ 10 Minors 79 265 29 69 7 35 1 .339 .385 .260 Forecast: 90 273 26 67 4 34 0 .327 .352 .245	Eligible: C <u>10 Tor 118 409 53 115 20 66 0 .314 .489 .281</u> Forecast: 93 276 21 63 10 36 0 .322 .380 .228
Super	sleeper	Forecast: 90 273 26 67 4 34 0 .327 .352 .245 → He has a solid bat but also still much to prove.	Forecast: 93 276 21 63 10 36 0 .322 .380 .228 \rightarrow Swings for the fences but his average suffers.
	o, Welington, ChC	'12 ChC 52 170 16 45 5 22 0 .337 .418 .265	40. Stewart, Chris, NYY '12 NYY 55 141 15 34 1 13 2 .292 .319 .241
	25, 5-10, 210, 4th	'11 ChC 4 13 0 2 0 0 0 .154 .154 .154	41 31, 6-4, 210, 7th '11 SF 67 162 20 33 3 10 0 .283 .309 .204
Eligible	: C	10 ChC 7 20 3 6 1 5 0 .333 .650 .300	Eligible: C <u>'10 SD 2 0 0 0 0 0 0 000 .000</u>
		Forecast: 89 295 27 76 9 34 0 .318 .403 .258	Forecast: 70 199 26 50 2 20 1 .307 .332 .251
		→ Homegrown prospect has some pop.	→ Big Stewart has a solid bat but may not play a lot.



B		
•	First	basemen

1

Rk. Name. team												Rk. Name, team											
FV Age, Ht, Wt, Season		G	AB	R	н	HR	RBI	SB	OBP	SLG	AVG	FV Age, Ht, Wt, Season		G	AB	R	н	HR	RBI	SB	OBP	SLG	AVG
1. Pujols, Albert, LAA	'12 LAA	154	607	85	173	30	105	8	.343	.516	.285	11. Goldschmidt, Paul, Ari	'12 Ari	145	514	82	147	20	82	18	.359	.490	.286
96 33, 6-3, 230, 13th	'11 StL	147	579	105	173	37	99	9	.366	.541	.299	81 25, 6-3, 230, 3rd	'11 Ari	48	156	28	39	8	26	4	.333	.474	.250
Eligible: 1B, DH	'10 StL	159	587	115	183	42	118	14	.414	.596	.312	Eligible: 1B	'10 Minors	138	525	102	165	35	108	5	.384	.606	.314
AL MVP	Forecast:	159	612	101	185	41	111	6	.367	.575	.302	Breakout player	Forecast:	149	529	91	145	29	96	9	.357	.512	.274
	→ Year 2	in Ana	aheim	should	l be b	etter.							→ Big first	sack	er may	be th	e top	home	e-run t	threa	at.		
2. Fielder, Prince, Det	'12 Det	162	581	83	182	30	108	1	.412	.528	.313	12. Davis, Ike, NYM	'12 NYM	156	519	66	118	32	90	0	.308	.462	.227
94 28, 5-11, 275, 9th	'11 Mil	162	569	95	170	38	120	1	.415	.566	.299	76 26, 6-4, 230, 4th	'11 NYM	36	129	20	39	7	25	0	.383	.543	.302
Eligible: 1B	'10 Mil	161	578	94	151	32	83	1	.401	.471	.261	Eligible: 1B	'10 NYM	147	523	73	138	19	71	3	.351	.440	.264
AL MVP candidate	Forecast:	162	593	94	179	35	117	2	.400	.548	.302		Forecast:	145	515	72	133	34	99	0	.344	.518	.258
	→ The po	wer is	obvio	us but	Princ	e als	o pile	s up	hits.				→ A 30-HF	R sea	son sig	inals l	ne is e	enteri	ng his	prim	ne.		
3. Votto, Joey, Cin	'12 Cin	111	374	59	126	14	56	5	.474	.567	.337	13. Napoli, Mike, Bos	'12 Tex	108	352	53	80	24	56	1	.343	.469	.227
89 29, 6-3, 225, 7th	'11 Cin	161	599	101	185	29	103	8	.416	.531	.309	76 31, 6-0, 215, 8th	'11 Tex	113	369	72	118	30	75	4	.414	.631	.320
Eligible: 1B	'10 Cin	150	547	106	177	37	113	16	.424	.600	.324	Eligible: C, 1B	'10 LAA	140	453	60	108	26	68	4		.468	.238
NL MVP	Forecast:		550		174	30	109	3	.414	.555	.316	Buyer beware	Forecast:		556	82	143	29	88	2		.484	.257
	→ Elite hi	tter is	still ta	pping	his po	tenti	al.						→ He'll pla	iy mo	stly firs	t base	e but l	hip is	sues l	ingei	r.		
4. Hosmer, Eric, KC	'12 KC	152	535	65	124	14	60	16	.304	.359	.232	14. Morneau, Justin, Min	'12 Min	134	505	63	135	19	77	1	.333	.440	.267
86 23, 6-4, 230, 3rd	'11 KC	128	523	66	153	19	78	11	.334	.465	.293	75 31, 6-4, 220, 11th	'11 Min	69	264	19	60	4	30	0	.285	.333	.227
Eligible: 1B	'10 Minors	137	520	87	176	20	86	14	.406	.571	.338	Eligible: 1B, DH	'10 Min	81	296	53	102	18	56	0	.437	.618	.345
Breakout player	Forecast:		565		173	24	101	21	.375	.517	.306	Buyer beware	Forecast:	141	513	71	151	22	87	2	.363	.493	.294
	→ Guys w	/ith his	s talen	t need	to ba	t bet	ter tha	an .23	32.				→ Healthy	and	in a co	ntract	year,	he sl	hould	rebo	ound.		
5. Gonzalez, Adrian, LAD	'12 Bos/LA	D159	629	75	188	18	108	2	.344	.463	.299	15. Morrison, Logan, Mia	'12 Mia	93	296	30	68	11	36	1	.308	.399	.230
86 30, 6-2, 225, 10th	'11 Bos	159	630	108	213	27	117	1	.410	.548	.338	75 25, 6-3, 240, 4th	'11 Fla	123	462	54	114	23	72	2	.330	.468	.247
Eligible: 1B, RF	'10 SD	160	591	87	176	31	101	0	.393	.511	.298	Eligible: 1B, LF	'10 Fla	62	244	43	69	2	18	0	.390	.447	.283
	Forecast:	158	617	90	193	19	102	3	.389	.473	.313		Forecast:	140	533	67	141	28	86	4	.342	.503	.265
	→ A-Gon	z is us	ed to	pitcher	-frien	dly e	nviron	s by	now.				→ Valuabl	e pov	ver sou	rce in	a dep	oleteo	d lineu	p.			
6. Rizzo, Anthony, ChC	'12 ChC	87	337	44	96	15	48	3	.342	.463	.285	16. Howard, Ryan, Phi	'12 Phi	71	260	28	57	14	56	0	.295	.423	.219
86 23, 6-3, 220, 3rd	'11 SD	49	128	9	18	1	9	2	.281	.242	.141	75 33, 6-4, 240, 10th	'11 Phi	152	557	81	141	33	116	1	.346	.488	.253
Eligible: 1B	'10 Minors		531		138	25	100	10	.334	.480	.260	Eligible: 1B	'10 Phi	143	550	87	152	31	108	1	.353	.505	.276
Breakout player	Forecast: → Ready		627 pupa		193 ajor ru	28 in pro	95 oduce	6 r.	.367	.502	.308	Buyer beware	Forecast: → Phils ar		509 Ifident I	79 his Ac	138 hilles	28 is he	95 aled.	0	.356	.485	.271
7. Freeman, Freddie, Atl	'12 Atl	147	540	91	140	23	94	2	.340	.456	.259	17. Davis, Chris, Bal	'12 Bal	139	515			33	85	2		.501	.270
85 23, 6-5, 225, 4th	'11 Atl	157	571	67	161	21	76	4	.346	.448	.282	74 27, 6-3, 230, 6th	'11 Tex/Bal		199	25	53	5	19	1	.305	.402	.266
Eligible: 1B	'10 Atl	20	24	3	4	1	1	0	.167	.333	.167	Eligible: 1B, RF, DH	'10 Tex	45	120	7	23	1	4	3	.279	.292	.192
Rising star	Forecast: → Monste		567		159				.358	.520	.280	Buyer beware	Forecast:			83 ar but		36			.323	.518	.266
		i oppi	orturnit	y 101 a	DIY R	DIU		2013).				→ Davis h	ଣ୍ଡ Iଟ୍	Jit pow	er but	Sun 18	siita		King			
8. Swisher, Nick, Cle	'12 NYY	148	537	75	146	24	93	2	.364	.473	.272	18. Alonso, Yonder, SD	'12 SD	155	549	47	150	9	62	3	.348	.393	.273
84 32, 5-11, 200, 10th	'11 NYY	150	526	81	137	23	85	2	.374	.449	.260	74 25, 6-2, 240, 4th	'11 Cin	47	88	9	29	5	15	0	.398	.545	.330
Eligible: 1B, RF	'10 NYY	150	566	91	163	29	89	1	.359	.511	.288	Eligible: 1B	'10 Cin	22	29	2	6	0	3	0	.207	.276	.207
	Forecast:	157	569	86	167	28	106	3	.388	.515	.293	Primed for a breakout	Forecast:	149	552	65	161	16	80	6	.371	.460	.292
	→ Swishe	er shou	uld imp	prove i	n his i	new	centra	l role	Э.				→ Smooth	-swin	iging 11	B nee	ds to :	show	great	er po	ower.		
9. Craig, Allen, StL	'12 StL	119	469	76	144	22	92	2	.354	.522	.307	19. Hart, Corey, Mil	'12 Mil	149	562	91	152	30	83	5	.334	.507	.270
83 28, 6-2, 210, 4th	'11 StL	75	200	33	63	11	40	5	.362	.555	.315	73 31, 6-6, 235, 10th	'11 Mil	130	492	80	140	26	63	7	.356	.510	.285
Eligible: 1B, RF	'10 StL	44	114	12	28	4	18	0	.298	.412	.246	Eligible: 1B, RF	'10 Mil	145	558	91	158	31	102	7	.340	.525	.283
Sleeper	Forecast:	137	527	86	152	27	106	4	.349	.528	.288	Buyer beware	Forecast:	116	496	78	131	26	88	7	.320	.488	.264
	→ Hit for	power	and a	verage	e in sl	ump	free 2	012.					→ Two-tim	e All-	Star sh	nould	miss a	a mor	nth (at	leas	st).		
10. Teixeira, Mark, NYY	'12 NYY	123	451	66	113	24	84	2	.332	.475	.251	20. Loney, James, TB	'12 LAD/Bo	s144	434	37	108	6	41	0	.293	.336	.249
82 32, 6-3, 215, 11th	'11 NYY	156	589	90	146	39	111	4		.494	.248	72 28, 6-3, 220, 8th	'11 LAD	158		56	153	12	65	4		.416	.288
Eligible: 1B	'10 NYY	158	601	113	154	33	108	0	.365	.481	.256	Eligible: 1B	'10 LAD	161	588	67	157	10	88	10	.329	.395	.267
Buyer beware	Forecast:	148	567	82	140	30	104	3	.326	.473	.247	Sleeper	Forecast:	156	528	62	152	14	74	12	.344	.426	.288
	→ Aging ⁻	Teixeir	a hası	n't batt	ed ov	er .2	56 sin	ce 2	009.				→ Doesn't	hit e	nough	HR's I	but is	in a c	contra	ct ye	ear.		
													200011		- ~ 911								



1B First	basemen
----------	---------

Rk. Name, team		Name, team
FV Age, Ht, Wt, Season	G AB R H HR RBI SB OBP SLG AVG	FV Age, Ht, Wt, Season G AB R H HR RBI SB OBP SLG AVG
21. LaRoche, Adam, Wsh		Olt, Mike, Tex '12 Tex 16 33 2 5 0 5 1 .250 .182 .152
72 33, 6-3, 210, 10th		52 24, 6-2, 210, 2nd '11 Minors 73 254 41 67 15 46 0 .381 .500 .264
Eligible: 1B		Eligible: - '10 Minors 69 263 57 77 9 43 6 .390 .464 .293 Super sleeper Forecast: 100 288 36 70 16 51 2 .345 .486 .243
	→ Steady RBI production earned him a new contract.	Super sleeper Forecast: 100 288 36 70 16 51 2 .345 .486 .243 → Power-hitting corner player is without a position.
	·····,	· · · · · · · · · · · · · · · · · · ·
22. Konerko, Paul, CWS	'12 CWS 144 533 66 159 26 75 0 .371 .486 .298 32.1	Wallace, Brett, Hou '12 Hou 66 229 24 58 9 24 0 .323 .424 .253
72 37, 6-2, 220, 17th	'11 CWS 149 543 69 163 31 105 1 .388 .517 .300	51 26, 6-2, 230, 4th '11 Hou 115 336 37 87 5 29 1 .334 .369 .259
Eligible: 1B, DH	'10 CWS 149 548 89 171 39 111 0 .393 .584 .312	Eligible: 1B '10 Hou 51 144 14 32 2 13 0 .296 .319 .222
Buyer beware	Forecast: 140 522 61 150 24 80 0 .353 .475 .287	Super sleeper Forecast: 122 276 38 69 18 54 0 .321 .504 .250
	→ Few are as dependable but age is creeping in.	→ Could share the DH role with Carlos Pena this year.
02 Las C arlas FA		Carp. Mike. Bos '12 Sea 59 164 17 35 5 20 1 .312 .341 .213
23. Lee, Carlos, FA		Carp, Mike, Bos '12 Sea 59 164 17 35 5 20 1 .312 .341 .213 51 26, 6-2, 210, 5th '11 Sea 79 290 27 80 12 46 0 .326 .466 .276
Eligible: 1B		Eligible: 1B, LF '10 Sea 14 37 1 7 0 0 0 .268 .243 .189
Ligible. 15	Forecast: 138 506 59 128 11 79 5 .336 .383 .253	Forecast: 76 289 36 76 12 45 0 .317 .446 .263
	→ Professional hitter is somewhat in decline now.	→ Left-handed, versatile bat is a good fit in Fenway.
24. Belt, Brandon, SF		Green, Taylor, Mil '12 Mil 58 103 8 19 3 14 0 .265 .340 .184
70 24, 6-5, 220, 3rd		51 26, 5-11, 195, 3rd '11 Mil 20 37 2 10 0 1 0 .270 .351 .270
Eligible: 1B Primed for a breakout		Eligible: 1B '10 Minors 113 393 51 102 13 81 0 .336 .438 .260 Super sleeper Forecast: 100 345 31 84 6 43 2 .300 .362 .243
Primed for a breakout	\rightarrow Is this the year Belt puts it together at the dish?	Super sleeper Forecast: 100 345 31 84 6 43 2 .300 .362 .243 → Minor-league star may see early at-bats at first.
25. Lind, Adam, Tor	'12 Tor 93 321 28 82 11 45 0 .314 .414 .255 35.1	Moore, Tyler, Wsh '12 Wsh 75 156 20 41 10 29 3 .327 .513 .263
67 29, 6-2, 210, 8th	'11 Tor 125 499 56 125 26 87 1 .295 .439 .251	48 26, 6-2, 215, 2nd '11 Minors 137 519 70 140 31 90 2 .314 .532 .270
Eligible: 1B, DH		Eligible: LF <u>'10 Minors 129 502 78 135 31 111 0 .321 .552 .269</u>
Buyer beware	Forecast: 145 534 66 135 24 87 0 .291 .444 .253	Forecast: 87 202 25 50 14 44 0 .315 .530 .248
	→ Can Lind rediscover his sweet swing for the Jays?	→ Will get noticed for timely power off the bench.
26. Pacheco, Jordan, Col	'12 Col 132 475 51 147 5 54 7 .341 .421 .309 36.3	Sanchez, Gaby, Pit '12 Mia/Pit 105 299 30 65 7 30 1 .279 .341 .217
66 27, 6-1, 200, 3rd	'11 Col 21 84 5 24 2 14 0 .318 .369 .286 [48 29, 6-1, 235, 6th '11 Fla 159 572 72 152 19 78 3 .352 .427 .266
Eligible: 1B, 3B	'10 Minors 125 468 70 151 6 89 6 .405 .442 .323	Eligible: 1B '10 Fla 151 572 72 156 19 85 5 .341 .448 .273
Sleeper	Forecast: 143 490 60 142 9 66 6 .329 .427 .290	Forecast: 137 319 26 85 6 40 2 .335 .389 .266
	→ Solid right-handed batter may platoon at first.	→ Little upside here due to his platoon role.
27. Jones, Garrett, Pit	'12 Pit 145 475 68 130 27 86 2 .317 .516 .274 37. I	Moreland, Mitch, Tex '12 Tex 114 327 41 90 15 50 1 .321 .468 .275
64 31, 6-4, 230, 6th	'11 Pit 148 423 51 103 16 58 6 .321 .433 .243	47 27, 6-2, 230, 4th '11 Tex 134 464 60 120 16 51 2 .320 .414 .259
Eligible: 1B, RF		Eligible: 1B '10 Tex 47 145 20 37 9 25 3 .364 .469 .255
	Forecast: 146 434 56 114 23 66 5 .325 .498 .263	Buyer beware Forecast: 94 291 27 77 13 44 0 .303 .450 .265
	→ Will start against right-handers and mash.	→ The Rangers like Moreland but he needs to improve.
00.0 1.1.4.5		
28. Smoak, Justin, Sea		Moss, Brandon, Oak '12 Oak 84 265 48 77 21 52 1 .358 .596 .291 12 20 6.0 240 74 24 52 1 .358 .596 .291
61 26, 6-4, 230, 4th Eligible: 1B		47 29, 6-0, 210, 7th '11 Phi 5 6 0 0 0 0.000 .000 .000 Eligible: 1B '10 Pit 17 26 2 4 0 2 0 .185 .192 .154
Primed for a breakout		Ligible: 1B '10 Pit 17 26 2 4 0 2 0 .185 .192 .154 Sleeper Forecast: 90 288 39 67 14 44 0 .298 .434 .233
	→ How many more chances will Smoak receive?	→ Typical A's first baseman making the most of it.
29. DeRosa, Mark, Tor		Freiman, Nate, Hou '12 Minors 137 516 80 154 24 105 0 .370 .502 .298
58 38, 6-1, 215, 16th		47 26, 6-7, 225, 1st '11 Minors 138 548 81 158 22 111 6 .354 .487 .288
Eligible: -		Eligible: - '10 Minors 136 523 83 154 14 84 0 .369 .457 .294
	Forecast: 115 369 71 87 5 33 6 .320 .352 .236 → David Cooper's injury could mean regular ABs here.	Forecast: 90 289 37 68 10 45 2 .285 .394 .235 \rightarrow Rule 5 pick this year may be a platoon player.
30. Cooper, David, Tor	'12 Tor 45 140 16 42 4 11 0 .324 .464 .300 40.1	Helton, Todd, Col '12 Col 69 240 31 57 7 37 1 .343 .400 .238
56 26, 6-0, 200, 3rd	'11 Tor 27 71 9 15 2 12 0 .284 .394 .211 [42 39, 6-2, 220, 17th '11 Col 124 421 59 127 14 69 0 .385 .466 .302
Eligible: 1B		Eligible: 1B <u>'10 Col 118 398 48 102 8 37 0 .362 .367 .256</u>
Super sleeper		Buyer beware Forecast: 56 236 22 50 5 26 0 .295 .326 .212
	→ Cooper has starter tools but needs to get healthy.	→ Retirement looms for the future Hall-of-Famer.

2B	_	
ED	Second	basemen

Rk. Name, team												Rk. Name, team											
FV Age, Ht, Wt, Season		G	AB	R	Н	HR	RBI	SB	OBP	SLG	AVG	FV Age, Ht, Wt, Season		G	AB	R	Н	HR	RBI	SB	OBP	SLG	AVG
1. Cano, Robinson, NYY	'12 NYY	161	627	105	196	33	94	3	.379	.550	.313	11. Scutaro, Marco, SF	'12 Col/SF	156	620	87	190	7	74	9	.348	.405	.306
93 30, 6-0, 210, 9th	'11 NYY	159	623	104	188	28	118	8	.349	.533	.302	74 37, 5-10, 185, 12th	'11 Bos	113	395	59	118	7	54	4	.358	.423	.299
Eligible: 2B	'10 NYY	160	626	103	200	29	109	3	.381	.534	.319	Eligible: 2B, 3B, SS	'10 Bos	150	632	92	174	11	56	5	.333	.388	.275
AL MVP candidate	Forecast:		621	101	199	31	107	5	.385	.549	.320		Forecast:		588	79	172	6	58	10	.333	.389	.293
	→ One of	MLB's	s best	is in a	contra	act ye	ear. N	/atch	out.				→ Playoff	hero v	will help	o set t	he tat	ole in	San I	Franc	cisco.		
0 Kingles law Tau	140 T	457	055	405	400	40	70	04	200	400	050	40 Wester Bistis Mil	240 Mil	457	500	05	425	04	62	40	200	400	
2. Kinsler, lan, Tex	'12 Tex '11 Tex	157 155	655 620	105 121	168 158	19 32	72 77	21 30	.326 .355	.423 .477	.256 .255	12. Weeks, Rickie, Mil	'12 Mil '11 Mil	157 118	588 453	85 77	135 122	21	63 49	16 9	.328 .350	.400 .468	.230 .269
Eligible: 2B	'10 Tex	103	020 391	73	112	32 9	45	30 15	.355	.477	.235	Eligible: 2B	'10 Mil	160	455 651	112	175	20 29	49 83	9 11	.366	.400	.269
	Forecast:		636	95	183	26	97	26	.359	.486	.200	Ligible. 2D	Forecast:		563	79	1/5	23	79	14	.345	.453	.266
	→ Great s									.400	.200		→ Must cu									.433	.200
				,		.,																	
3. Pedroia, Dustin, Bos	'12 Bos	141	563	81	163	15	65	20	.347	.449	.290	13. Murphy, Daniel, NYM	'12 NYM	156	571	62	166	6	65	10	.332	.403	.291
90 29, 5-8, 165, 8th	'11 Bos	159	635	102	195	21	91	26	.387	.474	.307	72 28, 6-2, 205, 5th	'11 NYM	109	391	49	125	6	49	5	.362	.448	.320
Eligible: 2B	'10 Bos	75	302	53	87	12	41	9	.367	.493	.288	Eligible: 2B	'10 Minors	11	45	6	18	2	14	1	.438	.622	.400
	Forecast:	153	606	94	185	20	95	17	.383	.493	.305		Forecast:	152	566	65	166	11	70	14	.339	.429	.293
	→ Expect	well-r	ounde	d stats	s (with	lots	of do	ubles	s).				→ Strong	conta	ct hitter	had 4	40 Do	ubles	alast	year.			
4. Kipnis, Jason, Cle	'12 Cle	152	591	86	152	14	76	31	.335	.379	.257	14. Kendrick, Howard, LAA	'12 LAA	147	550	57	158	8	67	14	.325	.400	.287
84 25, 5-11, 185, 3rd	'11 Cle	36	136	24	37	7	19	5	.333	.507	.272	71 29, 5-10, 205, 8th	'11 LAA	140	537	86	153	18	63	14	.338	.464	.285
Eligible: 2B	'10 Minors		518	96	159	16	74	9	.386	.492	.307	Eligible: 2B	'10 LAA	158	616	67	172	10	75	14	.313	.407	.279
Rising star	Forecast: → With a		595	90 ch Kir	164	20	93	21	.358 r	.442	.276		Forecast: → Solid, u		594	69	165 CODSI	14	68	15	.314	.428	.278
			ne poli	SIIKI		in De	atiu	e sta	ı.				→ 30110, U	nspec	lacula	anu	CONSIS	sternt.					
5. Phillips, Brandon, Cin	'12 Cin	147	580	86	163	18	77	15	.321	.429	.281	15. Altuve, Jose, Hou	'12 Hou	147	576	80	167	7	37	33	.340	.399	.290
83 31, 6-0, 200, 12th	'11 Cin	150	610	94	183	18	82	14	.353	.457	.300	70 22, 5-5, 170, 3rd	'11 Hou	57	221	26	61	2	12	7	.297	.357	.276
Eligible: 2B	'10 Cin	155	626	100	172	18	59	16	.332	.430	.275	Eligible: 2B	'10 Minors	125	509	93	153	15	67	42	.357	.448	.301
	Forecast:	152	600	90	173	22	85	18	.333	.465	.288		Forecast:	144	569	75	160	9	45	23	.335	.392	.281
	→ Clubho	use le	ader c	an do	it all o	on the	e field						→ Houstor	n's be	st hitte	r? He	might	lead	off ag	gain.			
6. Lowrie, Jed, Oak	'12 Hou	97	340	43	83	16	42	2	.331	.438	.244	16. Roberts, Brian, Bal	'12 Bal	17	66	2	12	0	5	1	.233		.182
81 28, 6-0, 190, 6th	'11 Bos	88	309	40	78	6	36	1	.303	.382	.252	67 35, 5-9, 175, 13th	'11 Bal	39	163	18	36	3	19	6	.273	.331	.221
Eligible: SS	'10 Bos	55	171	31	49	9	24	1	.381	.526	.287	Eligible: 2B	'10 Bal	59	230	28	64	4	15	12	.354	.391	.278
	Forecast: → Switch-		611 might	90 nlav a	189	13 the i	78 infield	13	.380	.444	.309	Buyer beware	Forecast: → Age, inj	100 urv ar	431	88 Issible	117 plato	8 on lo	48 om fo		.350	.404	.271
	, c interior			piuj u		uno i							· · · · · · · · · · · · · · · · · · ·	ary a	ia a po	00.010	pierce	0	00				
7. Espinosa, Danny, Wsh	'12 Wsh	160	594	82	147	17	56	20	.315	.402	.247	17. Beckham, Gordon, CWS	'12 CWS	151	525	62	123	16	60	5	.296	.371	.234
79 25, 6-0, 195, 4th	'11 Wsh	158	573	72	135	21	66	17	.323	.414	.236	67 26, 6-0, 190, 5th	'11 CWS	150	499	60	115	10	44	5	.296	.337	.230
Eligible: 2B, SS	'10 Wsh	28	103	16	22	6	15	0	.277	.447	.214	Eligible: 2B	'10 CWS	131	444	58	112	9	49	4	.317	.378	.252
	Forecast:	154	588	101	153	24	88	18	.335	.471	.260	Buyer beware	Forecast:	147	507	66	131	19	66	7	.318	.428	.258
	→ A rotate	or cuff	issue	may h	urt his	s nun	nbers	in 20)13.				→ Plate di	sciplir	ne rema	ains a	big is	sue f	or Be	ckha	m.		
0 Malla N 1 D'	140 5"	400	470		400			_	0.40	100	000	40 Hiter 01 - Di i	140 DL -	00	00.1	40			45		207	100	050
8. Walker, Neil, Pit	'12 Pit	129	472		132		69	7				18. Utley, Chase, Phi	'12 Phi '11 Phi	83	301	48	102			11	.365		.256
78 27, 6-3, 210, 5th	'11 Pit	159	596		163		83	9	.334	.408	.273	67 34, 6-1, 200, 11th	'11 Phi	103	398	54 75		11	44			.425	.259
Eligible: 2B Sleeper	'10 Pit Forecast:	110	426 588			12 16	66 88	2	.349	.462 .446		Eligible: 2B Buyer beware	'10 Phi Forecast:	115	425 407		117 113		63	13 9	.387 .369	.445	.275 .278
oleepei	→ More th									.440	.205	Buyer beware	→ Injuries							5	.303	.404	.270
9. Hill, Aaron, Ari	'12 Ari	156	609	93	184	26	85	14	.360	.522	.302	19. Carroll, Jamey, Min	'12 Min	138	470	65	126	1	40	9	.343	.317	.268
77 31, 5-11, 205, 9th	'11 Tor/Ari	137	520	61	128	8	61	21	.299	.356	.246	66 39, 5-11, 175, 12th	'11 LAD	146	452	52	131	0	17	10	.359	.347	.290
Eligible: 2B	'10 Tor	138	528	70	108	26	68	2	.271	.394	.205	Eligible: 2B, 3B, SS	'10 LAD	133	351	48	102	0	23	12	.379	.339	.291
	Forecast:								.327	.481	.276		Forecast:				148	2			.351	.335	.277
	→ As second	ond ba	aseme	n go, l	he's q	uite c	comple	ete.					→ He play	s a lo	t but do	on't ex	(pect a	a higi	1 OPS	S her	e.		
10 Ackley Durthe Cre	10.0	150	607	0.4	107	10	50	10	004	200	000	20. Infanto Orcer Det	140 MI-10	140	EE 4	60	150	10	50	17	200	440	074
10. Ackley, Dustin, Sea	'12 Sea '11 Sea	153 00	607 333	84 39	137 01		50 36		.294 348			20. Infante, Omar, Det	'12 Mia/Det '11 Fla		554 579		152 160				.300		
76 25, 6-1, 190, 3rd Eligible: 2B	'11 Sea '10 Minors	90 134	333 501		91 134	6 7	36 51	6 10	.348 .368	.417 .407		63 31, 5-11, 195, 12th Eligible: 2B	'11 Fla '10 Atl	148 134	579 471	55 65	160 151	7 8	49 47	4 7	.315 359	.382 .416	
Breakout player	Forecast:		501 569		154					.407		בוושוטוס. בט	Forecast:				151	。 6			.309	.410	
Distantian player	→ Withou									2.9	.201		→ Being ir										.200
				,,,,		- 414							. 201191			0							



2B Second	basemen
-----------	---------

		00	וחח					~	~			Rk. Name, team	AV/C			00	וחס					0		Rk. Name, team
	OBP .330	SB 30		HR 1	п 63	R 30	АВ 244	G A	64		'12 Mia		AVG .220	SLG .384	OBP .348	SB 4	RBI 78	HR 19	н 115	R 86	AB 523	G 154	'12 Atl	21. Uggla, Dan, Atl
	.360	40		5	167	78	565		152		'11 Fla		.220	.453	.340	1	82	36	140	88	600	161	'11 Atl	61 33, 5-11, 205, 8th
		12		0	47	30	180		73		'10 Fla	, , , ,	.287	.508	.369	4	105		169	100	589	159	'10 Fla	Eligible: 2B
		26		0	75	56	269				Forecast		.212	.389		2	66	21			501		Forecast:	
	on.	atoc	ely pla	ill lik	but v	peed	great	nas	cio ha	nifaci	→ Bonifa					?	ecline	a de	ed into	heade	r is he	ear, o	→ An off-y	
82 .321 .:	.282	21	30	1	72	33	299	6	106	n	'12 Min	5 32. Casilla, Alexi, Bal	.225	.365	.313	14	55	16	11/	61	507	142	'12 Tor	22. Johnson, Kelly, TB
	.322	15		2	84	52	323		97		'11 Min	· · ·	.222	.413	.304	16	58	21	121		545	147		61 31, 6-1, 200, 8th
		6	20	1	42	26	152		69		'10 Min	/ / /	.284	.496	.370	13		26			585	154	'10 Ari	Eligible: 2B
		19		5	82	40	307	7	127	ast:	Forecast		.248	.405		14		16		60	452		Forecast:	3.1.1
	ng.	s kir	steals	be a	night	e he i	lay rol	eryo	ı eve	h an	→ With a				id.	avoi	wise,	Other	eak. (not str	on a	wher	→ Get him	
33 .364 .:	.333	5	31	7	107	62	415	0	110	D	'12 LAD	33. Ellis, Mark, LAD	.273	.390	.343	8	26	6	86	45	315	91	'12 SD	23. Forsythe, Logan, SD
	.288	14	41	7	119	55	480				'11 Oak/0		.213	.287	.281	3	12	0	32	12	150	62	'11 SD	59 26, 6-1, 205, 3rd
58 .381	.358	7	49	5	127	45	436	4	124	ık	'10 Oak	3 Eligible: 2B	.253	.337	.377	17	38	3	99	66	392	107	'10 Minors	Eligible: 2B
25 .358	.325	9	27	5	112	43	419	2	112	ast:	Forecast	0	.260	.401	.327	12	44	8	105	57	404	141	Forecast:	Sleeper
:	aker.	uma	n Sch	tera	ow ve	th fel	ime w	are f	shar	ould :	→ Shoul				2013.	ok in	ng loc	a lor	sythe	ve Foi	nt to gi	ds wa	→ The Pa	
70 .304 .:	.270	3	15	1	43	21	181	3	53	;	'12 KC	4 34. Giavotella, Johnny, KC	.294	.463	.365	1	46	6	87	44	296	114	'12 StL	24. Carpenter, Matt, StL
	.273	5	21	2	44	20	178		46		'11 KC		.067	.133	.263	0	0	0	1	0	15	7	'11 StL	58 27, 6-3, 200, 3rd
	.395	13		9	168	92	522				'10 Minor		.309	.471	.418	11	69	13	153	93	495	133	'10 Minors	Eligible: 1B, 3B, RF
53 .412 .:	.353	6	35	7	80	38	289	7	97	ast:	Forecast	2 Super sleeper	.282	.498	.340	2	59	11	90	53	319	141	Forecast:	Super sleeper
э.	ep up.	t ste	must	otella	Giav	ls but	ve too	ensi	offei	has	→ He ha				ere?	t whe	p, but	lineu	n the	olace i	ves a p	deser	→ His bat	
39 .368	.339	1	28	1	75	37	272	7	107		'12 StL	5 35. Schumaker, Skip, LAD	.275	.360	.312	9	17	0	52	22	189	64	'12 KC	25. Getz, Chris, KC
		0	38	2	104	34	367	7	117		'11 StL		.255	.287	.313	21	26	0	97	50	380	118	'11 KC	57 29, 5-11, 185, 6th
28 .338 .:	.328	5	42	5	126	66	476	7	137	_	'10 StL	7 Eligible: 2B, CF	.237	.277	.302	15	18	0	53	23	224	72	'10 KC	Eligible: 2B
45 .368	.345	5	20	0	92	50	329	3	133	ast:	Forecast	5	.265	.344	.323	15	23	1	107	62	404	122	Forecast:	
		etter.	le-se	a tat	lp as	uld he	al sho	rdin	Caro	mer	→ Forme				ise.	nd ba	secor	nare s	nay sł	s but n	l base:	ll stea	→ Getz wi	
32 .410 .:	.332	1	22	2	68	26	229	1	81	d	'12 Col	6 36. LeMahieu, D.J., Col	.256	.315	.320	17	20	2	74	35	289	100	'12 LAA	26. Izturis, Maicer, Tor
62 .283	.262	0	4	0	15	3	60	7	37	С	'11 ChC	6 48 24, 6-4, 205, 3rd	.276	.388	.334	9	38	5	124	51	449	122	'11 LAA	56 32, 5-8, 170, 10th
46 .386 .3	.346	15	73	2	174	63	554	5	135	nors	'10 Minor	0 Eligible: 2B	.250	.363	.321	7	27	3	53	27	212	61	'10 LAA	Eligible: 2B, 3B, SS
92 .347 .	.292	6	39	7	84	35	343				Forecast	6 Super sleeper	.266	.361	.337	17		3	98	54	368		Forecast:	
	d.	con	at se	over	take	could	ielder	c in	nletic	, athl	→ Big, a				le.	obab	ks pro	e loo	d bas	secon	him at	on for	→ A platoo	
96 .360 .3	.296	10	52	12	103	51	439	3	143	/TB	'12 Ari/TE	1 37. Roberts, Ryan, TB	.241	.424	.286	10	26	8	46	28	191	94	'12 NYM	27. Valdespin, Jordany, NYM
41 .427	.341	18	65	19	120	86	482	3	143		'11 Ari	4 47 32, 5-11, 185, 8th	.294	.468	.333	37	60	17	150	69	511	134	'11 Minors	56 25, 6-0, 190, 2nd
		0	9	2	13	8	66		36		'10 Ari		.272	.398	.300	17		6	104		382	93	'10 Minors	Eligible: 2B, LF
04 .338 .	.304			6	86	32	349				Forecast	0	.270	.450	.330		34	9	78	47			Forecast:	
	sky.	y-ris	antas	s is f	oberi	but F	ments	mo	his r	has	→ He ha					ts.	at-bat	him a	earn	nix will	ower n	eed/p	→ Nice sp	
03 .324	.303	6	26	4	85	41	374	3	143	_	'12 StL	5 38. Descalso, Daniel, StL	.295	.375	.342	7	28	2	84	29	285	93	'12 Mia	28. Solano, Donovan, Mia
	.334		28	1	86	35	326		148		'11 StL		.267		.311	2	33	3	88	27	330		'11 Minors	56 25, 5-9, 190, 2nd
24 .324 .:	.324	1	4	0	9	6	34	1	11	_	'10 StL	5 Eligible: 2B, 3B, SS	.255	.333	.283	2	27	4	84	41	330	102	'10 Minors	Eligible: 2B
29 .355	.329	9	25	3	80	32	313	4	134	ast:	Forecast	6	.236	.336	.325	12	41	5	105	52	444	135	Forecast:	Super sleeper
	D.	denc	, Cec	ente	Carp	e from	allenge	l ch	dual	ces d	→ Faces					order	the c	op of	the t	at nea	ls to ba	ne skil	→ Owns the second s	
05 .304	.305	16	20	2	98	54	444	8	118	ık	'12 Oak	4 39. Weeks, Jemile, Oak	.274	.469	.306	7	37	8	76	37	277	73	'12 Col	29. Rutledge, Josh, Col
40 .421 .3	.340	22	36	2	123	50	406	7	97	ık	'11 Oak	8 45 26, 5-9, 160, 3rd	.348	.517	.414	16	71	9	160	91	460	113	'11 Minors	55 23, 6-1, 190, 2nd
47 .405	.347	16	34	3	84	52	309	7	77	nors	'10 Minor	8 Eligible: 2B	.128	.128	.227	1	4	0	5	6	39	11	'10 Minors	Eligible: SS
72 .258 .				0	56	39	283				Forecast	4 Buyer beware	.264	.425	.295				97	48	367		Forecast:	Sleeper
013.	in 201	nch	e bei	on tł	eeks	put V	could	ons	ditio	w ad	→ New a				ice.	atien	ore p	is m	game	m his	ing fro	s miss	→ All that'	
73 .547 .	.373	5	100	30	155	80	499	6	126	nors	'12 Minor	4 40. Gyorko, Jedd, SD	.254	.354	.299	6	44	7	139	73	548	156	'12 ChC	30. Barney, Darwin, ChC
00 .552 .3	.400	12	114	25	192	119	576	0	140	nors	'11 Minor	6 42 24, 5-10, 195, 1st	.276	.353	.313	9	43	2	146	66	529	143	'11 ChC	53 27, 5-10, 185, 4th
72 .444 .3	.372	2	41	7	81	35	268		68	nors	'10 Minor	1 Eligible: -	.241	.291	.294	0	2	0	19	12	79	30	'10 ChC	Eligible: 2B
46 .441	.346		23	6	45	23	179				Forecast	9	.239	.300	.274	3	28	3		50	490		Forecast:	
	g.	ening	n ope	ind a	ls to f	need	idy bu	-rea	ИLВ-I	t is M	→ Bat is							ense	re off	nedioo	ffsets r	ove o	→ Gold Gl	
	.3 .3 .2 in 2 .3 .4 .3 .3	22 16 16 nch 5 12 2 2	36 34 17 ne ber 100 114 41 23	2 3 on th 30 25 7 6	123 84 56 /eeks 155 192 81 45	50 52 39 put W 80 119 35 23	406 309 283 could 499 576 268 179	7 7 8 0ns 6 0 8 5	97 77 88 dditio 126 140 68 55	ik nors ast: w add nors nors nors ast:	'11 Oak '10 Minor Forecast → New a '12 Minor '11 Minor '10 Minor Forecast	8 45 26, 5-9, 160, 3rd 8 Eligible: 2B 8 Buyer beware 4 40. Gyorko, Jedd, SD 6 42 24, 5-10, 195, 1st 1 Eligible: -	.348 .128 .264 .254 .276 .241	.517 .128 .425 .354 .353 .291	.414 .227 .295 nce. .299 .313 .294	16 1 13 hatien 6 9 0	71 54 ore pa 44 43 2 28	9 0 11 is m 7 2 0 3	160 5 97 game 139 146 19 117	91 6 48 m his 73 66 12 50	460 39 367 iing fro 548 529 79 490	113 11 123 5 miss 156 143 30 140	'11 Minors '10 Minors Forecast: → All that' '12 ChC '11 ChC '10 ChC Forecast:	55 23, 6-1, 190, 2nd Eligible: SS Sleeper 30. Barney, Darwin, ChC 53 53 27, 5-10, 185, 4th



3B	Third	basemen
----	-------	---------

Rk. Name, team												Rł	k. Name, team											
FV Age, Ht, Wt, Season		G	AB	R	H	HR	RBI	SB	OBP	SLG	AVG	-	FV Age, Ht, Wt, Season		G	AB	R		HR	RBI	SB	OBP	SLG	
1. Cabrera, Miguel, Det	'12 Det	161	622	109	205	44	139	4	.393	.606	.330		11. Machado, Manny, Bal	'12 Bal	51	191	24	50	7	26	2	.294	.445	.262
99 29, 6-4, 240, 11th	'11 Det	161	572	111	197	30	105	2	.448	.586	.344		75 20, 6-3, 185, 2nd	'11 Minors		382	48	98	11	50	11	.335	.421	.257
Eligible: 3B AL MVP candidate	'10 Det Forecast:	150	548 616	111 107	180 201	38 38	126 121	3 3	.420	.622 .580	.328		Eligible: 3B Rising star	'10 Minors Forecast:		36 560	3 80	11 153	1 26	5 88	0	.359 .307	.472 .489	.306 .273
AL MVP candidate	→ Mr. Trip									.300	.320		Rising star	→ Emergi									.409	.215
2. Longoria, Evan, TB	'12 TB	74	273	39	79	17	55	2	.369	.527	.289	-	12. Headley, Chase, SD	'12 SD	161	604	05	173	31	115	17	.376	.498	.286
94 27, 6-2, 210, 6th	'11 TB	133	483	39 78	118	31	99	2	.309	.327	.209		74 28, 6-2, 200, 7th	12 SD '11 SD	113	381	95 43	110	4	44	17	.370	.490	.289
Eligible: 3B, DH	'10 TB	151	403 574	96	169	22	104	15	.372	.495	.244		Eligible: 3B	'10 SD	161	610	43 77	161	11	58	17	.327	.375	.264
AL MVP candidate	Forecast:		576	102	171	34	117	6	.391	.554	.297			Forecast:		545	79	142	21	89	13	.349	.437	.261
	→ All he r													→ With fre										
3. Zimmerman, Ryan, Wsh	'12 Wsh	145	578	93	163	25	95	5	.346	.478	.282		13. Young, Michael, Phi	'12 Tex	156	611	79	169	8	67	2	.312	.370	.277
93 28, 6-3, 230, 9th	'11 Wsh	101	395	52	114	12	49	3	.355	.443	.289		74 36, 6-1, 200, 14th	'11 Tex	159	631	88	213	11	106	6	.380	.474	.338
Eligible: 3B	'10 Wsh	142	525	85	161	25	85	4	.388	.510	.307		Eligible: 1B, 2B, 3B, DH	'10 Tex	157	656	99	186	21	91	4	.330	.444	.284
NL MVP candidate	Forecast:	150	610	105	188	28	119	6	.374	.523	.308		Buyer beware	Forecast:	145	589	76	172	18	74	10	.342	.448	.292
	→ As goe	s Zimr	nerma	an, so	go the	e Nat	ionals							→ His bat	slowe	ed dowi	n in hi	is fina	l yea	r with	Texa	IS.		
4. Lawrie, Brett, Tor	'12 Tor	125	494	73	135	11	48	13	.324	.405	.273	-	14. Sandoval, Pablo, SF	'12 SF	108	396	59	112	12	63	1	.342	.447	.283
86 23, 6-0, 215, 3rd	'11 Tor	43	150	26	44	9	25	7	.373	.580	.293		74 26, 5-11, 240, 6th	'11 SF	117	426	55	134	23	70	2	.357	.552	.315
Eligible: 3B	'10 Minors	135	554	90	158	8	63	30	.346	.451	.285		Eligible: 3B	'10 SF	152	563	61	151	13	63	3	.323	.409	.268
Primed for a breakout	Forecast:	149	566	95	175	21	86	24	.367	.511	.309			Forecast:	140	525	67	142	20	88	5	.326	.457	.270
	→ Stardor	n is po	ossible	e but p	olate p	atien	ce wil	l be l	key.					→ If he ret	turns	to healt	th, he	'll pos	t big	numb	ers.			
5. Ramirez, Aramis, Mil	'12 Mil	149	570	92	171	27	105	9	.360	.540	.300	1	15. Youkilis, Kevin, NYY	'12 Bos/CV	VS122	2 438	72	103	19	60	0	.336	.409	.235
82 34, 6-1, 205, 16th	'11 ChC	149	565	80	173	26	93	1	.361	.510	.306		70 34, 6-1, 220, 10th	'11 Bos	120	431	68	111	17	80	3	.373	.459	.258
Eligible: 3B	'10 ChC	124	465	61	112	25	83	0	.294	.452	.241		Eligible: 1B, 3B	'10 Bos	102	362	77	111	19	62	4	.411	.564	.307
	Forecast:	144	561	88	162	24	97	6	.336	.499	.289			Forecast:		488	83	128	12	74	1	.365	.402	.262
	→ Escapi	ng Wri	igley F	ield re	ekindle	ed his	s fire.							→ New Ya	ankee	is com	ing of	f a tou	ıgh-lı	uck 20	12 y	ear.		
6. Prado, Martin, Ari	'12 Atl	156	617	81	186	10	70	17	.359	.438	.301	1	16. Polanco, Placido, Mia	'12 Phi	90	303	28	78	2	19	0	.302	.327	.257
82 29, 6-1, 190, 8th	'11 Atl	129	551	66	143	13	57	4	.302	.385	.260		69 37, 5-10, 190, 16th	'11 Phi	122	469	46	130	5	50	3	.335	.339	.277
Eligible: 3B, LF	'10 Atl	140	599	100	184	15	66	5	.350	.459	.307		Eligible: 3B	'10 Phi	132	554	76	165	6	52	5	.339	.386	.298
		Forecast: 159 636 107 188 7 58 15 .358 .401 .296 → Supreme contact hitter is a big addition here.											Buyer beware	Forecast: → Career		568 hitter w	77 ould h	164 nelp a	4 cont	50 ender	7 mor	.331 e.	.363	.289
7. Wright, David, NYM	'12 NYM	156	581	91	178	21	93	15	.391	.492	.306	_	17. Freese, David, StL	'12 StL	144	501	70	147	20	79	3	.372	467	.293
79 30, 6-0, 210, 10th	'11 NYM	102	389	60	99	14	93 61	13	.391	.492 .427	.300		67 29, 6-2, 220, 5th	12 StL '11 StL	97	333	41	99	20 10	79 55	3 1	.372	.407	.293
Eligible: 3B	'10 NYM	157	587	87		29	103	19	.354	.503	.283		Eligible: 3B	'10 StL	70		28	71	4	36	1	.361	.404	.296
NL MVP candidate	Forecast:				157			11		.469				Forecast:				136		84		.353		
	→ Mr. Me						n time							→ Former										
8. Beltre, Adrian, Tex	'12 Tex	156	604	95	194	36	102	1	.359	.561	.321	-	18. Donaldson, Josh, Oak	'12 Oak	75	274	34	66	9	33	4	.289	.398	.241
77 33, 5-11, 220, 16th	'11 Tex	124	487	82	144	32	105	1	.331	.561	.296		66 27, 6-0, 220, 3rd	'11 Minors	115	444	79	116	17	70	13		.439	.261
Eligible: 3B, DH	'10 Bos	154	589	84	189	28	102	2	.365	.553	.321		Eligible: 3B	'10 Oak	14	32	1	5	1	4	0	.206	.281	.156
	Forecast:	134	524	76	146	27	93	0	.320	.494	.279			Forecast:	121	469	62	124	18	77	5	.339	.437	.264
	→ One of	the be	est at t	the ho	t corn	er; he	e can	hit, to	00.					→ Can he	beco	me the	Athle	tics' e	veryo	day thi	ird sa	acker?		
9. Frazier, Todd, Cin	'12 Cin	128	422	55	115	19	67	3	.331	.498	.273		19. Seager, Kyle, Sea	'12 Sea	155	594	62	154	20	86	13	.316	.423	.259
77 27, 6-3, 215, 3rd	'11 Cin	41	112	17	26	6	15	1	.289	.438	.232		66 25, 6-0, 195, 3rd	'11 Sea	53	182	22	47	3	13	3	.312	.379	.258
Eligible: 1B, 3B	'10 Minors		480	71		17	66	14	.333	.448	.258		Eligible: 2B, 3B	'10 Minors		557	126	192	14			.419		.345
Sleeper	Forecast:		540		151		90		.342	.502	.280			Forecast:		563		140				.297	.382	.249
	→ Rolen's	repla	cemer	nt brin	gs lea	ther	and m	iuscle	e.					→ Last ye	ar's b	reakthr	ough	was a	a fluk	e? Ma	ybe	not.		
10. Moustakas, Mike, KC	'12 KC	149	563	69	136	20	73	5	.296	.412		2	20. Callaspo, Alberto, LAA	'12 LAA	138	457		115	10	53	4	.331	.361	.252
76 24, 6-0, 215, 3rd	'11 KC	89	338	26	89	5	30	2	.309	.367	.263		66 29, 5-9, 200, 8th	'11 LAA		475	54	137	6	46	8		.375	.288
Eligible: 3B	'10 Minors		484	94			124		.369	.630	.322		Eligible: 3B	'10 KC/LA			61		10	56		.302		.265
Sleeper	Forecast:		580		162		89		.333	.490	.279			Forecast:		514		143	8	54	6	.343	.372	.278
	→ 'Double	e-M' sh	nould i	improv	/e but	lacks	s plate	pati	ence.					→ Makes	solid	contact	t but la	acks p	owe					



BB Third b	asemen	Player profiles
Rk. Name, team		Rk. Name, team
FV Age, Ht, Wt, Season	G AB R H HR RBI SB OBP SLG AVO	FV Age, Ht, Wt, Season G AB R H HR RBI SB OBP SLG AVC
21. Middlebrooks, Will, Bos	'12 Bos 75 267 34 77 15 54 4 .325 .509 .288	31. Plouffe, Trevor, Min '12 Min 119 422 56 99 24 55 1 .301 .455 .233
65 24, 6-4, 225, 2nd	'11 Minors 116 439 62 125 23 94 10 .328 .506 .28	51 26, 6-2, 205, 4th '11 Min 81 286 47 68 8 31 3 .305 .392 .238
Eligible: 3B	'10 Minors 114 435 69 120 12 70 5 .331 .439 .276	Eligible: 3B, RF '10 Min 22 41 7 6 2 6 0 .143 .317 .144
Primed for a breakout	Forecast: 138 489 58 122 27 79 9 .292 .472 .24	Buyer beware Forecast: 124 399 42 90 16 49 2 .302 .401 .220
	→ Middlebrooks may bust out but must be healthy.	→ Plouffe provides HR's from third but little else.
22. Keppinger, Jeff, CWS	'12 TB 115 385 46 125 9 40 1 .367 .439 .32	32. Johnson, Chris, Atl '12 Hou/Ari 136 488 48 137 15 76 5 .326 .451 .28
65 32, 6-0, 185, 9th	'11 Hou/SF 99 379 39 105 6 35 0 .300 .377 .27	49 28, 6-3, 220, 5th '11 Hou 107 378 32 95 7 42 2 .291 .378 .25'
Eligible: 1B, 2B, 3B, DH	'10 Hou 137 514 62 148 6 59 4 .351 .393 .288	Eligible: 3B '10 Hou 94 341 40 105 11 52 3 .337 .481 .308
Buyer beware	Forecast: 139 555 58 156 12 50 2 .318 .387 .28	Forecast: 110 362 33 96 11 43 3 .302 .417 .263
	→ Solid Keppinger isn't an ideal fit at third base.	→ Moves over from 'Zona to help replace a legend.
23. Chisenhall, Lonnie, Cle	'12 Cle 43 142 16 38 5 16 2 .311 .430 .268	33. Francisco, Juan, Atl '12 Atl 93 192 17 45 9 32 1 .278 .432 .234
61 24, 6-2, 190, 3rd	'11 Cle 66 212 27 54 7 22 1 .284 .415 .255	46 25, 6-2, 245, 5th '11 Cin 31 93 10 24 3 15 1 .289 .452 .256
Eligible: 3B	'10 Minors 117 460 81 128 17 84 3 .351 .450 .278	Eligible: 3B <u>'10 Cin 36 55 3 15 1 7 0 .322 .382 .273</u>
Sleeper	Forecast: 122 444 65 114 17 63 4 .298 .441 .25	Forecast: 117 257 28 67 14 41 3 .319 .498 .26
	→ Chisenhall has talent but needs to step things up.	→ The best he can hope for is a time share.
24. Alvarez, Pedro, Pit	'12 Pit 149 525 64 128 30 85 1 .317 .467 .244	34. Chavez, Eric, Ari '12 NYY 113 278 36 78 16 37 0 .348 .496 .28'
60 26, 6-3, 235, 4th	'11 Pit 74 235 18 45 4 19 1 .272 .289 .19	45 35, 6-1, 215, 16th '11 NYY 58 160 16 42 2 26 0 .320 .356 .263
Eligible: 3B	'10 Pit 95 347 42 89 16 64 0 .326 .461 .256	Eligible: 3B, DH <u>'10 Oak 33 111 10 26 1 10 0 .276 .333 .234</u>
	Forecast: 128 499 52 116 27 69 2 .302 .437 .232	Buyer beware Forecast: 99 265 28 69 9 34 0 .340 .419 .260
	→ Second among NL third basemen in 2012 with 30 HR's.	→ Signed to be a regular but Prado changed that.
25. Cruz, Luis, LAD	'12 LAD 78 283 26 84 6 40 2 .322 .431 .29	35. Sano, Miguel, Min '12 Minors 129 457 75 118 28 100 8 .373 .521 .258
55 29, 6-2, 220, 5th	'11 Minors 67 275 34 75 9 34 2 .301 .433 .273	44 19, 6-3, 195, 1st '11 Minors 66 267 58 78 20 59 5 .352 .637 .292
Eligible: 3B, SS	<u>'10 Mil 7 17 2 4 0 1 0 .235 .353 .238</u>	Eligible: - <u>'10 Minors 41 148 23 43 4 19 2 .338 .466 .29</u>
Super sleeper	Forecast: 116 377 49 100 8 47 1 .299 .403 .26	Rookie to watch Forecast: 75 223 23 47 14 38 1 .241 .489 .211 A Dia Casa is a transmission of the struct limit his limit
	→ Surprising infielder will start at the hot corner.	→ Big Sano is a top power guy but must limit his K's.
26. Aviles, Mike, Cle	'12 Bos 136 512 57 128 13 60 14 .282 .381 .250	36. Wigginton, Ty, StL '12 Phi 125 315 40 74 11 43 1 .314 .375 .235
55 32, 5-10, 205, 6th	'11 KC/Bos 91 286 31 73 7 39 14 .289 .409 .255	43 35, 6-0, 230, 12th '11 Col 130 401 52 97 15 47 8 .315 .416 .242
Eligible: SS	'10 KC 110 424 63 129 8 32 14 .335 .413 .304	Eligible: 1B, 3B <u>'10 Bal 154 581 63 144 22 76 0 .312 .415 .244</u>
Buyer beware	Forecast: 121 402 40 107 7 43 10 .304 .363 .260 → Don't be too tempted; Aviles lacks plate patience.	Forecast: 70 198 23 53 8 29 0 .313 .424 .264 → Has built a career on versatility and power.
27. Dominguez, Matt, Hou	'12 Hou 31 109 14 31 5 16 0 .310 .477 .284	37. Figgins, Chone, Mia '12 Sea 66 166 18 30 2 11 4 .262 .271 .18
53 23, 6-1, 215, 3rd	'11 Fla 17 45 2 11 0 2 0 .292 .333 .244	42 35, 5-8, 180, 12th '11 Sea 81 288 24 54 1 15 11 .241 .243 .186
Eligible: 3B	'10 Minors 138 504 61 127 14 81 0 .333 .411 .252	Eligible: LF <u>'10 Sea 161 602 62 156 1 35 42 .340 .306 .255</u>
Sleeper	Forecast: 102 404 38 100 18 49 1 .285 .438 .244	Forecast: 76 167 28 39 0 12 18 .312 .341 .234
	→ A cornerstone? He'll get every opportunity in 2013.	→ Long shot to catch on as a depth player with speed.
28. Stewart, Ian, ChC	'12 ChC 55 179 16 36 5 17 0 .292 .335 .20'	38. Morel, Brent, CWS '12 CWS 35 113 14 20 0 5 4 .225 .195 .17
53 27, 6-3, 215, 7th	'11 Col 48 122 14 19 0 6 3 .243 .221 .156	40 25, 6-2, 220, 4th '11 CWS 126 413 44 101 10 41 5 .287 .366 .245
Eligible: 3B	'10 Col 121 386 54 99 18 61 5 .338 .443 .256	Eligible: 3B '10 CWS 21 65 9 15 3 7 2 .271 .415 .23
	Forecast: 90 345 39 88 16 47 1 .341 .452 .25	Forecast: 89 167 16 40 6 30 1 .298 .395 .24
	\rightarrow 3B job is his to lose if his wrist is sound.	→ Competing for 3B job after year lost to back woes.
29. Nelson, Chris, Col	'12 Col 111 345 45 104 9 53 2 .352 .458 .30	39. Arenado, Nolan, Col '12 Minors 134 516 55 147 12 56 0 .337 .428 .289
52 27, 5-11, 205, 4th	'11 Col 63 180 20 45 4 16 3 .280 .383 .250	34 21, 6-1, 205, 1st '11 Minors 134 517 82 154 20 122 2 .349 .487 .294
Eligible: 2B, 3B	'10 Col 17 25 7 7 0 0 1 .308 .320 .280	Eligible: - <u>'10 Minors 92 373 45 115 12 65 1 .338 .520 .308</u>
Buyer beware	Forecast: 128 401 53 105 7 47 4 .290 .387 .262 → How long can he fend off top prospect Arenado?	Forecast: 25 75 9 23 1 12 1 .358 .427 .303 → Should be ready soon after some AAA seasoning.
	'12 NYY 122 463 74 126 18 57 13 .353 .430 .272	40. Liddi, Alex, Sea '12 Sea 38 116 8 26 3 10 2 .278 .353 .224
30. Rodriguez, Alex, NYY		
52 37, 6-3, 225, 20th	'11 NYY 99 373 67 103 16 62 4 .362 .461 .276	30 24, 6-4, 230, 3rd '11 Sea 15 40 7 9 3 6 1 .295 .525 .229
•		30 24, 6-4, 230, 3rd '11 Sea 15 40 7 9 3 6 1 .295 .525 .224 Eligible: 3B '10 Minors 134 502 78 141 15 92 5 .353 .476 .286 Forecast: 16 40 3 8 2 8 0 .256 .400 .200

Fantasy Baseball 2013 33 SportsForecaster.com

SS	Shorts	tops												I	Player	pro	ofil	es
Rk. Name,	team												Rk. Name, team					
	Age, Ht, Wt, Season		G	AB	R	н	HR	RBI	SB	OBP	SLG	AVG	FV Age, Ht, Wt, Season	G AB R H	HR RBI SB	OBP	SLG	AVG
1. Ramire	ez, Hanley, LAD	'12 Mia/LAI	D 157	604	79	155	24	92	21	.322	.437	.257	11. Escobar, Alcides, KC	'12 KC 155 605 68 177	5 52 35	.331	.390	.293
87	29, 6-2, 230, 9th	'11 Fla	92	338	55	82	10	45	20	.333	.379	.243	74 26, 6-1, 190, 6th	'11 KC 158 548 69 139	4 46 26	.290	.343	.254
Eligible	e: 3B, SS	'10 Fla	142	543	92	163	21	76	32	.378	.475	.300	Eligible: SS	'10 Mil 145 506 57 119	4 41 10	.288	.326	.235
		Forecast:	158	626	111	186	19	93	22	.355	.457	.297	Super sleeper	Forecast: 156 597 74 172	6 57 42	.323	.404	.288
		→ Han-Ra	am pre	efers to	be at	t short	stop.	LA ob	liges	6.				→ With more walks Escobar might	t lead the AL in	n SB's.		
2. Castro	o, Starlin, ChC	'12 ChC	162	646	78	183	14	78	25	.323	.430	.283	12. Jeter, Derek, NYY	'12 NYY 159 683 99 216	15 58 9	.362	.429	.316
87	23, 6-0, 190, 4th	'11 ChC	158	674	91	207	10	66	22	.341	.432	.307	72 38, 6-3, 195, 19th	'11 NYY 131 546 84 162	6 61 16	.355	.388	.297
Eligible		'10 ChC	125	463		139	3	41		.347	.408	.300	Eligible: SS, DH	'10 NYY 157 663 111 179	10 67 18		.370	.270
Rising	y star	Forecast:		630		193	22		29	.352	.500	.306	Buyer beware	Forecast: 148 616 91 174	14 55 12		.411	.282
		→ Perenn	nal All-	-Star o	nly ge	tting s	strong	er.						→ Age and health are worries but	he's a hits ma	ichine.		
3. Reyes	s, Jose, Tor	'12 Mia	160	642	86	184	11	57	40	.347	.433	.287	13. Ramirez, Alexei, CWS	'12 CWS 158 593 59 157	9 73 20	.287	.364	.265
85	29, 6-1, 195, 11th	'11 NYM	126	537	101	181	7	44	39	.384	.493	.337	71 31, 6-2, 180, 6th	'11 CWS 158 614 81 165	15 70 7	.328	.399	.269
Eligible	e: SS	'10 NYM	133	563	83	159	11		30	.321	.428	.282	Eligible: SS	<u>'10 CWS 156 585 83 165</u>	18 70 13		.431	.282
		Forecast:		602		168		67		.338	.447	.279	Buyer beware	Forecast: 150 557 64 153		.315	.415	.275
		→ Even ir	n a 'do	wn' 20	12 Re	eyes c	ame o	close	to 20	0 hits.				→ The talent is there but he rarely	takes a walk.			
4. Tulowi	itzki, Troy, Col	'12 Col	47	181	33	52	8	27	2	.360	.486	.287	14. Simmons, Andrelton, Atl	'12 Atl 49 166 17 48	3 19 1	.335	.416	.289
85	28, 6-3, 215, 8th	'11 Col	143	537	81	162	30	105	9	.372	.544	.302	69 23, 6-2, 170, 2nd	'11 Minors 131 517 69 161	1 52 26	.351	.408	.311
Eligible	e: SS	'10 Col	122	470	89	148	27	95	11	.381	.568	.315	Eligible: SS	'10 Minors 62 239 36 66	2 26 18		.356	.276
		Forecast:		530		154	25		13	.364	.508	.291	Sleeper	Forecast: 140 528 66 144	7 59 16		.377	.273
		→ Injury v	voes c	could be	e a th	ing of	the p	ast fo	r him	•				→ The new kid at the top must ig	ite this offense	е.		
5. Desm	ond, lan, Wsh	'12 Wsh	130	513	72	150	25	73	21	.335	.511	.292	15. Cozart, Zack, Cin	'12 Cin 138 561 72 138	15 35 4	.288	.399	.246
80	27, 6-2, 205, 5th	'11 Wsh	154	584	65	148	8	49	25	.298	.358	.253	68 27, 6-0, 195, 3rd	'11 Cin 11 37 6 12	2 3 0	.324	.486	.324
Eligible	e: SS	'10 Wsh	154	525		141			17	.308	.392	.269	Eligible: SS	'10 Minors 136 553 91 141	17 67 30		.416	.255
Primeo	d for a breakout	Forecast:		555		155	24		26	.333	.494	.279		Forecast: 150 600 81 157	17 54 12	.308	.423	.262
		→ Power-	hitting	g shorts	tops a	are pu	re go	ld.						→ His power is a bonus in a stack	ed lineup.			
6. Cabrei	ra, Asdrubal, Cle	'12 Cle	143	555	70	150	16	68	9	.338	.423	.270	16. Segura, Jean, Mil	'12 LAA/Mil 45 151 19 39	0 14 7	.315	.325	.258
	27, 6-0, 180, 7th	'11 Cle	151	604	87	165	25		17	.332	.460	.273	64 23, 5-10, 165, 2nd	'11 Minors 52 215 31 63	4 26 18	.341	.447	.293
Eligible	e: SS	'10 Cle	97	381	39	105	3	29	6	.326	.346	.276	Eligible: SS	'10 Minors 130 515 89 161	10 79 50		.464	.313
		Forecast:		601					14	.337	.446	.283	Sleeper	Forecast: 133 447 76 114	0 39 36		.345	.255
		→ Cabrer	a is ac	ove av	/erage	e dut i	s ne r	eally	stella	IF ?				→ Won the Dominican Winter Lea	gue batting tit	le.		
7. Aybar,	, Erick, LAA	'12 LAA	141	517	67	150	8	45	20	.324	.416	.290	17. Tejada, Ruben, NYM	'12 NYM 114 464 53 134	1 25 4	.333	.351	.289
77	29, 5-10, 180, 8th	'11 LAA	143	556	71	155	10	59	30	.322	.421	.279	64 23, 5-11, 185, 4th	'11 NYM 96 328 31 93	0 36 5	.360	.335	.284
Eligible	e: SS	'10 LAA	138	534	69	135	5	29	22	.306	.330	.253	Eligible: SS	'10 NYM 78 216 28 46	1 15 2	.305	.282	.213
Primeo	d for a breakout	Forecast:		543		164		61	27	.343	.460	.302	Buyer beware	Forecast: 150 566 62 170	2 42 13		.378	.300
		→ If he ba	ats sec	cond, h	e may	y go o	ff.							→ Classic throwback shortstop m	ust steal more	bases.		
8. Hardy,	, J.J., Bal	'12 Bal	158	663	85	158	22	68	0	.282	.389	.238	18. Furcal, Rafael, StL	'12 StL 121 477 69 126	5 49 12	.325	.346	.264
76	30, 6-1, 190, 9th	'11 Bal	129	527	76	142	30	80	0	.310	.491	.269	63 35, 5-8, 190, 14th	'11 LAD/StL 87 333 44 77	8 28 9	.298	.348	.231
Eligible	e: SS	'10 Min	101	340	44	91	6	38	1	.320	.394	.268	Eligible: SS	'10 LAD 97 383 66 115	8 43 22	.366	.460	.300
		Forecast:	150	617	79	155	27	78	12	.301	.442	.251	Buyer beware	Forecast: 100 426 65 119	3 43 15	.341	.376	.279
		→ Hardy i	is strea	aky but	t has g	good p	owe	at sh	ortst	op.				→ Veteran hasn't played 150+ ga	nes since 200	9.		
9. Rollins	s, Jimmy, Phi	'12 Phi	156	632	102	158	23	68	30	.316	.427	.250	19. Escobar, Yunel, TB	'12 Tor 145 558 58 141	9 51 5	.300	.344	.253
76	34, 5-8, 180, 14th	'11 Phi	142	567	87	152	16	63	30	.338	.399	.268	63 30, 6-2, 210, 7th	'11 Tor 133 513 77 149	11 48 3	.369	.413	.290
Eligible	e: SS	'10 Phi	88	350	48	85	8	41	17	.320	.374	.243	Eligible: SS	'10 Atl/Tor 135 497 60 127	4 35 6	.337	.318	.256
		Forecast:	144	569	89	146	15	74	19	.321	.395	.257		Forecast: 130 523 68 137	7 46 6	.311	.363	.262
		→ Still am	nong th	he elite	of big	g-leag	ue sh	ortsto	ps.					→ Escobar can play but lacks all-	ound disciplin	е.		
10. Andru	ıs, Elvis, Tex	'12 Tex	158	629	85	180	3	62	21	.349	.378	.286	20. Drew, Stephen, Bos	'12 Ari/Oak 79 287 38 64	7 28 1	.309	.348	.223
	24, 6-0, 200, 5th	'11 Tex	150	587		164	5		37	.347	.361	.279	63 30, 6-0, 190, 8th	'11 Ari 86 321 44 81	5 45 4		.396	.252
Eligible	e: SS	'10 Tex	148	588	88	156	0	35	32	.342	.301	.265	Eligible: SS	'10 Ari 151 565 83 157	15 61 10	.352	.458	.278
		Forecast:	147	585	84	161	4	53	33	.342	.373	.275	Buyer beware	Forecast: 129 470 56 119	17 53 7	.325	.426	.253
		→ A key t	able-s	etter, A	ndrus	s is gra	adual	y imp	rovin	g.				→ Fenway should help but Drew	often underach	nieves.		



S Shorts	tops	1	Player	profiles
k. Name, team		Rk. Name, team		
FV Age, Ht, Wt, Season	G AB R H HR RBI SB OBP SLG AVG	FV Age, Ht, Wt, Season	G AB R H HR RBI SB	OBP SLG AVG
21. Nakajima, Hiroyuki, Oak	'12 Japan 136 499 69 155 13 74 7 .392 .451 .311	31. Nunez, Eduardo, NYY '1	12 NYY 38 89 14 26 1 11 11	.330 .393 .292
61 30, 5-11, 185, 1st	'11 Japan 144 566 82 168 16 100 21 .371 .433 .297			.313 .385 .265
Eligible: -	'10 Japan 130 503 80 158 20 93 15 .404 .511 .314			.321 .360 .280
AL ROY candidate	Forecast: 111 444 51 116 9 56 12 .345 .392 .261 → Japanese veteran is a solid stop-gap measure.		Forecast:110267348022115> Nunez is patiently waiting for Jeter to move on.	.357 .401 .300
22. Crawford, Brandon, SF	'12 SF 143 435 44 108 4 45 1 .304 .349 .248	32. Gonzalez, Marwin, Hou '1	12 Hou 80 205 21 48 2 12 3	.280 .327 .234
60 26, 6-2, 215, 3rd	'11 SF 66 196 22 40 3 21 1 .288 .296 .204			.343 .400 .288
Eligible: SS	'10 Minors 84 309 47 73 7 23 4 .332 .366 .236	Eligible: SS '1	10 Minors 109 390 31 98 4 46 13	.295 .333 .251
Sleeper	Forecast: 151 494 55 126 9 58 3 .312 .407 .255	F	orecast: 121 297 33 79 6 28 9	.317 .401 .266
	→ The Giants love Crawford's glove, most of all.	-	♦ Rule 5 pick last year could play semi-regularly.	
23. Greene, Tyler, Hou	'12 StL/Hou 116 305 34 70 11 30 12 .274 .400 .230	33. Ryan, Brendan, Sea '1		.277 .278 .194
59 29, 6-2, 190, 5th	'11 StL 58 104 22 22 1 11 11 .322 .288 .212			.313 .326 .248
Eligible: 2B, SS	<u>'10 StL 44 104 14 23 2 10 2 .328 .327 .221</u>			.279 .294 .223
Sleeper	Forecast: 113 413 54 106 20 56 11 .310 .467 .257 → Burgeoning talent needs to strike out far less.		Forecast:149391358612215> Brilliant defensive shortstop needs to hit better.	.284 .269 .220
4. Cabrera, Everth, SD	'12 SD 115 398 49 98 2 24 44 .324 .324 .246	34. Andino, Robert, Sea '1	12 Bal 127 384 41 81 7 28 5	.283 .305 .211
59 26, 5-10, 175, 5th	12 SD 115 396 49 96 2 24 44 .324 .324 .246 '11 SD 2 8 1 1 0 0 2 .222 .125 .125			.203 .305 .211
Eligible: SS	'10 SD 76 212 22 44 1 22 10 .279 .278 .208			.333 .459 .295
Sleeper	Forecast: 122 426 54 110 3 28 50 .342 .362 .258			.295 .338 .234
	→ NL stolen-base leader needs to refine his game.	-	 Versatile Andino may see a lot of action at short 	i.
5. Peralta, Jhonny, Det	'12 Det 150 531 58 127 13 63 1 .305 .384 .239	35. Gonzalez, Alex, Mil '1	12 Mil 24 81 8 21 4 15 1	.326 .457 .259
59 30, 6-2, 215, 11th	'11 Det 146 525 68 157 21 86 0 .345 .478 .299	43 36, 6-1, 210, 15th '1	11 Atl 149 564 59 136 15 56 2	.270 .372 .241
Eligible: SS	'10 Cle/Det 148 551 60 137 15 81 1 .311 .392 .249			.294 .447 .250
Buyer beware	Forecast: 140 522 56 119 17 57 0 .279 .377 .228			.305 .466 .265
	→ Once a force, Peralta may be starting to decline.	-	Able vet with power bat can fill in everywhere.	
26. Hechavarria, Adeiny, Mia	'12 Tor 41 126 10 32 2 15 0 .280 .365 .254	36. Rodriguez, Sean, TB '1	12 TB 112 301 36 64 6 32 5	.281 .326 .213
57 23, 5-11, 180, 2nd	'11 Minors 136 572 74 151 8 57 20 .305 .383 .264	,,		.323 .357 .223
Eligible: 3B, SS	'10 Minors 102 414 57 100 4 41 13 .272 .333 .242			.308 .397 .251
	Forecast: 147 506 60 123 3 49 11 .280 .324 .243 → Prized defender came in the mega deal with Toronto.		Forecast: 98 234 26 54 6 23 4 Faces reduced role after Rays trade for Escoba	.265 .359 .231 Ir.
			10.05 110 010 00 00 5 01 5	
27. Profar, Jurickson, Tex 54 20, 6-0, 165, 2nd	'12 Tex 9 17 2 3 1 2 0 .176 .471 .176 '11 Minors 115 430 86 123 12 65 23 .390 .493 .286			.304 .389 .270 .272 .353 .232
54 20, 6-0, 165, 2nd Eligible: -	'11 Minors 115 430 86 123 12 65 23 .390 .493 .286 '10 Minors 63 252 42 63 4 23 8 .323 .373 .250			.272 .353 .232
AL ROY candidate	Forecast: 116 389 42 106 3 36 12 .342 .352 .272			.281 .350 .256
	→ The top prospect for Texas will wait for his turn.	-	 Infield backup will spell Crawford, Sandoval. 	
28. Gregorius, Didi, Ari	'12 Cin 8 20 1 6 0 2 0 .300 .300 .300	38. Barmes, Clint, Pit '1	12 Pit 144 455 34 104 8 45 0	.272 .321 .229
52 23, 6-1, 185, 2nd	'11 Minors 84 336 48 97 7 44 11 .324 .429 .289			.312 .386 .244
Eligible: -	'10 Minors 127 526 69 143 5 41 16 .326 .373 .272	Eligible: SS '1	10 Col 133 387 43 91 8 50 3	.305 .351 .235
Buyer beware	Forecast: 141 425 49 105 3 29 11 .303 .318 .247	Buyer beware F	orecast: 132 359 22 87 3 24 1	.269 .309 .242
	→ D'backs paid a big price to get the defensive wiz.	-	Holds the fort but the Bucs can do better.	
29. Florimon, Pedro, Min	'12 Min 43 137 16 30 1 10 3 .272 .307 .219			.280 .281 .228
52 26, 6-2, 180, 3rd	'11 Bal 4 8 1 1 0 2 0 .222 .250 .125			.325 .362 .304
Eligible: SS	'10 Minors 104 361 49 89 5 45 12 .317 .346 .247 Forecast: 127 423 40 97 2 33 12 .280 .322 .229			.332 .355 .277 .266 .304 .244
	→ Despite his size, Florimon is more glove than bat.		Razor-thin base thief blocked as full-timer.	.200 .304 .244
30 Pennington Cliff Ari	'12 Oak 125 418 50 90 6 28 15 278 311 215	40 Iglesias Jose Ros '1	12 Bos 25 68 5 8 1 2 1	200 191 118
•	'12 Oak 125 418 50 90 6 28 15 .278 .311 .215 '11 Oak 148 515 57 136 8 58 14 .319 .369 .264	• • •		.200 .191 .118 .333 .333 .333
30. Pennington, Cliff, Ari 49 28, 5-10, 193, 6th Eligible: 2B, SS	'12 Oak 125 418 50 90 6 28 15 .278 .311 .215 '11 Oak 148 515 57 136 8 58 14 .319 .369 .264 '10 Oak 156 508 64 127 6 46 29 .319 .368 .250	34 23, 5-11, 185, 3rd '1	11 Bos 10 6 3 2 0 0 0	.200 .191 .118 .333 .333 .333 .339 .379 .295
49 28, 5-10, 193, 6th	'11 Oak 148 515 57 136 8 58 14 .319 .369 .264	34 23, 5-11, 185, 3rd 1 Eligible: SS 11	11 Bos 10 6 3 2 0 0 0 10 Minors 70 261 37 77 0 20 7	.333 .333 .333



OF	Outfield	ders											1					F	Pla	ye	r	pro	ofil	es
Rk. Name, tea	am												Rk. Name, team											
FV Ag	e, Ht, Wt, Season		G	AB	R	Н	HR	RBI	SB	OBP	SLG	AVG	FV Age, Ht, Wt, Season		G	AB	R	Н	HR	RBI	SB	OBP	SLG	AVG
1. Bautista,	Jose, Tor	'12 Tor	92	332	64	80	27	65	5	.358	.527	.241	11. Stanton, Giancarlo, Mia	'12 Mia	123	449	75	130	37	86	6	.361	.608	.290
	2, 6-0, 190, 10th	'11 Tor	149	513		155	43	103	9	.447	.608	.302	86 23, 6-5, 245, 4th	'11 Fla	150	516		135	34	87	5	.356	.537	.262
Eligible: R		'10 Tor	161	569	109	148	54	124	9	.378	.617	.260	Eligible: RF	'10 Fla	100	359	45	93	22	59	5	.326	.507	.259
AL MVP o	candidate	Forecast:		532	112		41	117	7	.403	.600	.293	Rising star	Forecast:		552		152		104	9	.384	.571	.275
		→ Bautist	a is ei	ile, bui	must	stay r	lealu	iy iri z	2013.					→ Future	nk ci	ampio	n is in	e subj	ject o	i trau	e run	iors.		
2. Trout, Mil		'12 LAA	139	559	129	182	30	83	49	.399	.564	.326	12. Jones, Adam, Bal	'12 Bal	162	648	103	186	32		16	.334	.505	.287
	, 6-1, 210, 3rd	'11 LAA	40	123	20	27	5	16	4	.281	.390	.220	85 27, 6-3, 225, 8th	'11 Bal	151	567	68	159	25	83	12	.319	.466	.280
Eligible: L	,	'10 Minors		508		173	10	58	56	.428	.490	.341	Eligible: CF	'10 Bal	149	581	76	165	19	69		.325	.442	.284
AL MVP o	candidate	Forecast:		632		198	24	73		.385	.517	.313	AL MVP candidate	Forecast:		626		174	26		21	.322	.490	.278
		→ Too go	od to s	suffer r	nuch c	of a di	p in r	numbe	ers.					→ Jones i	s a po	wer/sp	eed g	uy bu	t also	piles	up h	its.		
3. Braun, Ry	yan, Mil	'12 Mil	154	598	108	191	41	112	30	.391	.595	.319	13. Kemp, Matt, LAD	'12 LAD	106	403	74	122	23	69	9	.367	.538	.303
95 29	9, 6-1, 200, 7th	'11 Mil	150	563	109	187	33	111	33	.397	.597	.332	85 28, 6-4, 225, 8th	'11 LAD	161	602	115	195	39	126	40	.399	.586	.324
Eligible: L	F	'10 Mil	157	619		188	25		14	.365	.501	.304	Eligible: CF	'10 LAD	162	602	82	150	28	89	19	.310	.450	.249
NL MVP o	candidate	Forecast:	156	601	112	185	35	105	24	.364	.572	.308	NL MVP candidate	Forecast:	152	598	94	185	30	92	23	.371	.532	.309
		→ Persist	ent PE	ED issu	ie mał	kes hi	mas	suspe	nsion	ı risk.				→ If health	ny aga	iin, he'	ll be b	ack to	0 MVF	P form	n for l	_A.		
4. Gonzalez	, Carlos, Col	'12 Col	135	518	89	157	22	85	20	.371	.510	.303	14. Gordon, Alex, KC	'12 KC	161	642	93	189	14	72	10	.368	.455	.294
94 27	′, 6-1, 220, 6th	'11 Col	127	481	92	142	26	92	20	.363	.526	.295	84 29, 6-1, 220, 7th	'11 KC	151	611	101	185	23	87	17	.376	.502	.303
Eligible: L	F	'10 Col	145	587	111	197	34	117	26	.376	.598	.336	Eligible: LF	'10 KC	74	242	34	52	8	20	1	.315	.355	.215
		Forecast:	150	612	106	190	32	109	23	.375	.549	.310	Sleeper	Forecast:	154	633	94	183	27	81	16	.359	.506	.289
		→ One of	the el	ite fan	asy pl	ayers	in ba	aseba	II.					→ Gordon	quiet	ly led t	he ma	jors ir	ו dou	bles i	n 20′	12.		
5. Ellsbury,	Jacoby, Bos	'12 Bos	74	303	43	82	4	26	14	.313	.370	.271	15. Bruce, Jay, Cin	'12 Cin	155	560	89	141	34	99	9	.327	.514	.252
91 29), 6-1, 195, 7th	'11 Bos	158	660	119	212	32	105	39	.376	.552	.321	84 25, 6-3, 225, 6th	'11 Cin	157	585	84	150	32	97	8	.341	.474	.256
Eligible: C	F	'10 Bos	18	78	10	15	0	5	7	.241	.244	.192	Eligible: RF	'10 Cin	148	509	80	143	25	70	5	.353	.493	.281
AL MVP o	candidate	Forecast:	140	601	105	195	25	85	31	.369	.536	.324		Forecast:	150	571	93	151	33	106	13	.345	.524	.264
		→ Pendin	g free	agent	has M	IVP to	ols, v	when	healt	hy.				→ Powerf	ul you	ng slu	gger is	entei	ring h	is prir	ne.			
6. Upton, Ju	ustin, Atl	'12 Ari	150	554	107	155	17	67	18	.355	.430	.280	16. Revere, Ben, Phi	'12 Min	124	511	70	150	0	32	40	.333	.342	.294
90 25	5, 6-2, 205, 7th	'11 Ari	159	592	105	171	31	88	21	.369	.529	.289	83 24, 5-9, 170, 4th	'11 Min	117	450	56	120	0	30	34	.310	.309	.267
Eligible: R	RF	'10 Ari	133	495	73	135	17	69	18	.356	.442	.273	Eligible: CF, RF	'10 Min	13	28	1	5	0	2	0	.233	.179	.179
		Forecast:		603	101		32		13	.365	.529	.295		Forecast:		627	98	195	1	37	66	.347	.400	.311
		→ Braves	say h	e'll rep	lace C	Chippe	er Jor	nes in	3-ho	le.				→ A fresh	spark	at the	top of	an ag	ging li	ineup				
7. Holliday,	Matt, StL	'12 StL	157	599	95	177	27	102	4	.379	.497	.295	17. Jennings, Desmond, TB	'12 TB	132	505	85	124	13	47	31	.314	.388	.246
89 33	8, 6-4, 235, 10th	'11 StL	124	446	83	132	22	75	2	.388	.525	.296	83 26, 6-2, 200, 4th	'11 TB	63	247	44	64	10	25	20	.356	.449	.259
Eligible: L	F	'10 StL	158	596	95	186	28	103	9	.390	.532	.312	Eligible: LF, CF	'10 TB	17	21	5	4	0	2	2	.292	.333	.190
		Forecast:	154	587	90	178	33	111	3	.375	.540	.303	Breakout player	Forecast:		566		154				.340	.442	.272
		→ Career	highs	last ye	ear in l	both v	valks	and v	vhiffs	i.				→ Expect	a brea	akout (espec	ially ir	n runs	s and	steal	s).		
8. Heyward,	Jason, Atl	'12 Atl	158	587	93	158	27	82	21	.335	.479	.269	18. Markakis, Nick, Bal	'12 Bal	104	420	59	125	13	54	1	.363	.471	.298
	8, 6-5, 240, 4th	'11 Atl	128	396	50	90	14	42	9	.319	.389	.205	82 29, 6-1, 190, 8th	'11 Bal	160	641	72	182	15		12	.351	.406	.284
Eligible: R		'10 Atl	142	520		144		72		.393	.456	.277	Eligible: RF	'10 Bal	160	629			12	60		.370	.436	.297
Rising sta		Forecast:			101				27	.357		.289	Buyer beware	Forecast:		518		161		90		.390	.502	
· · ·		→ A 30-30	0 seas	on is p	ossibl	e for t	this n	nega t	alent	t.				→ He's ve	ry goo	od now	but w	ill Ma	rkakis	s ever	be e	elite?		
9. Hamilton	Josh I AA	'12 Tex	148	562	103	160	43	128	7	.354	577	.285	19. Cespedes, Yoenis, Oak	'12 Oak	129	487	70	142	23	82	16	.356	.505	.292
	, 6-4, 240, 7th	'11 Tex	140	487		145	43 25	94	8	.346	.577	.205	82 27, 5-10, 210, 2nd	'11 CUB	354	407 89	118		23 99			.667	.333	.202
Eligible: L		'10 Tex	133	518		186		100	8	.411	.633	.359	Eligible: LF, CF, DH	'10 CUB	342	87	118	22				.617	.345	
Englisio. E	, •.	Forecast:			107					.363			Rising star	Forecast:		533		144					.543	.270
		→ The on							••					→ Cuban										
40 11 0 4		140 D''	455	F00	407	40.4	~	00	00	400		007			4	F00	00	454	00	- /	44	077	47.4	070
	en, Andrew, Pit	'12 Pit	157	593	107			96 80	20	.400	.553	.327	20. Zobrist, Ben, TB	'12 TB	157	560	88	151	20				.471	.270
	6, 5-10, 185, 5th	'11 Pit	158	572		148		89 56		.364	.456	.259	82 31, 6-3, 210, 8th	'11 TB	156	588		158	20			.353	.469	.269
Eligible: C		'10 Pit	154	570 567		163		56 93	33 18	.365 .393	.449	.286	Eligible: 2B, SS, RF	'10 TB Forecast:	151	541 567	77 93	129 156	10 17			.346	.353 .459	.238
NL MVP o	andidate	Forecast:				172					.922	.303										.369	.439	.275
		→ Possib		- cand	iudle l	5 U10	com	лете р	Jacka	aye.				→ A gem:	piays	muitip	ie hos	NUUIS	and V	waiks	a 10ľ	1.		

OF	Outfield	ders											1					F	Pla	iye	r	pro	ofil	es
Rk. Nam	ne team												Rk. Name. team											
	Age, Ht, Wt, Season		G	AB	R	н	HR	RBI	SB	OBP	SLG	AVG	FV Age, Ht, Wt, Season		G	AB	R	н	HR	RBI	SB	OBP	SLG	AVG
21. Jack	kson, Austin, Det	'12 Det	137	543	103	163	16	66	12	.377	.479	.300	31. Aoki, Norichika, Mil	'12 Mil	151	520	81	150	10	50	30	.355	.433	.288
	26, 6-1, 185, 4th	'11 Det	153	591	90	147	10	45	22	.317	.374	.249	77 31, 5-9, 180, 2nd	'11 Japan	144	583	73	170	4	44	8	.358	.360	.292
0	ble: CF	'10 Det	151	618	103	181	4		27	.345	.400	.293	Eligible: CF, RF	'10 Japan	144	583		209	14	63	19	.435	.509	.358
Slee	eper	Forecast: → K's are	150 still a	603 proble	110 m but	180 Jacks	15 son is		24 oving	.362 J.	.459	.299	Sleeper	Forecast: → Quality		533 -setter		144 ed a fi	13 ne M	59 LB de	27 but.	.330	.428	.270
00 15 4	· 0/ D	140 DI 1/1 AD		505	70	450			00	004	000	055		140.00	00	00.4		74	40	40		074	50.4	
	orino, Shane, Bos 32, 5-9, 190, 10th	'12 Phi/LAD '11 Phi	132	595 519	72	152 145	11 17		39 19	.321 .355	.383 .491	.255 .279	32. Quentin, Carlos, SD 77 30, 6-2, 235, 8th	'12 SD '11 CWS	86 118	284 421	44 53	74 107	16 24	46 77	0 1	.374 .340	.504 .499	.261 .254
	ble: LF, CF	'10 Phi	147	587		143			34	.327	.491	.279	Eligible: LF	'10 CWS	131	453		1107	24	87	2		.435	.243
	er beware	Forecast:	148	579		156		67		.329	.470	.269		Forecast:		490			25	97	0	.361	.500	.280
		→ Steals g	guy Vi	ictorino	shou	ld sco	ore m	ore in	2013	3.				→ Veteran	run p	oroduce	er is S	an Di	ego's	best	hittei	r.		
23. Mur	phy, David, Tex	'12 Tex	147	457	65	139	15	61	10	.380	.479	.304	33. Rios, Alex, CWS	'12 CWS	157	605	93	184	25	91	23	.334	.516	.304
	31, 6-4, 205, 8th	'11 Tex	120	404	46	111	11		11	.328	.401	.275	77 32, 6-5, 215, 10th	'11 CWS	145	537	64	122	13	44	11	.265	.348	.227
Eligi	ble: LF, RF	'10 Tex	138	419	54	122	12	65	14	.358	.449	.291	Eligible: RF	'10 CWS	147	567	89	161	21	88	34	.334	.457	.284
Brea	akout player		151	542		156	22		14	.365	.496	.288			147	569		153	20	86	18	.302	.452	.269
		→ Is this the stress of th	ne yea	ar Murp	ohy fir	nally s	ees e	everyd	ay d	uty?				→ Consist	ency	is a wo	rry bu	t he's	a sta	ır if fo	cuse	d.		
24. Ethi	er, Andre, LAD	'12 LAD	149	556	79	158	20	89	2	.351	.460	.284	34. Upton, B.J., Atl	'12 TB	146	573	79	141	28	78	31	.298	.454	.246
-	30, 6-2, 205, 8th	'11 LAD	135	487	67	142	11	62	0	.368	.421	.292	76 28, 6-3, 185, 9th	'11 TB	153	560	82	136	23	81	36	.331	.429	.243
Eligi	ble: RF	'10 LAD	139	517		151	23	82	2	.364	.493	.292	Eligible: CF	'10 TB	154	536		127	18		42	.322	.424	.237
		Forecast: → The sub		554 of trade		160 ors, he		95 much	5 to p	.351 rove.	.513	.289	Buyer beware	Forecast: → Must ha		605 switchi		152 gues		74 he br		.313 act.	.451	.251
	rn, Michael, Cle	'12 Atl	155	624	96	171	9		42	.348	.391	.274	35. Span, Denard, Wsh	'12 Min	128	516	71	146	4	41	17	.342	.395	.283
	_ 30, 5-11, 180, 8th ble: CF	'11 Hou/Atl '10 Hou	158 141	656 535	94 84	193 142	2 2		61 52	.349 .341	.386 .346	.294 .265	76 29, 6-0, 210, 6th Eligible: CF	'11 Min '10 Min	70 153	284 629	37 85	75 166	2 3	16 58	6 26	.328 .331	.359 .348	.264 .264
Liigi	ble. Cl	Forecast:			102		4	50 52		.348	.340	.205	Sleeper	Forecast:		603		166	2	46	31	.339	.340	.204
		→ Bourn is					bewa			ate.				→ Importe		n the T			-start	the c	offens	se.		
26. Brar	ntley, Michael, Cle	'12 Cle	149	552	63	159	6	60	12	.348	.402	.288	36. Pence, Hunter, SF	'12 Phi/SF	160	617	87	156	24	104	5	.319	.425	.253
	25, 6-2, 200, 5th	'11 Cle	114	451	63	120	7	46	13	.318	.384	.266	76 29, 6-4, 220, 7th	'11 Hou/Phi	154	606	84	190	22	97	8	.370	.502	.314
Eligi	ble: CF	'10 Cle	72	297	38	73	3	22	10	.296	.327	.246	Eligible: RF	'10 Hou	156	614	93	173	25	91	18	.325	.461	.282
Slee	eper	Forecast: → If he ave	152 oids p	619 platooni		171 xpect	8 doub		24 od ste	.343 eals.	.405	.276		Forecast: → Home r		599 nay cor		154 vn bu	16 It he p	96 produ	11 ces a	.311 inyway	. 422 /.	.257
																-								
	per, Bryce, Wsh	'12 Wsh	139	533		144			18	.340		.270	37. Stubbs, Drew, Cle	'12 Cin	136	493			14			.277		
-	20, 6-3, 215, 2nd		109	387		115			26	.392	.501	.297	76 28, 6-4, 205, 5th	'11 Cin	158	604			15			.321	.364	.243
0	ble: CF, RF ng star	'10 NCAA Forecast:	66	228 569		101 143			20 22	.526	.987	.443 .251	Eligible: CF Buyer beware	'10 Cin Forecast:	150	514 555		131 139	22 27	83	30 34	.329 .322	.444	.255 .250
rti5ii	ng stai	→ The 'ey							22	.300	.400	.231	buyer beware	→ He has									.433	.230
			4.00		•-	1		4.10							1.0.5	/ * -		415			-			
	ingham, Josh, Min	'12 Min	145 136	519 488		135 120	35 29	110	3	.366 .332	.524 .477	.260 .246	38. Morse, Michael, Sea	'12 Wsh	102 146	406 522	53 73		18 31	62 95	0 2	.321	.470 .550	.291 .303
	34, 6-2, 230, 10th ble: LF, DH	'11 Oak '10 Wsh	130	400 370	69 54	99	29 16	98 56	4 8	.332 .389	.477	.240	75 31, 6-5, 245, 9th Eligible: LF, RF	'11 Wsh '10 Wsh	146 98	522 266	73 36	158 77	31 15	95 41		.360 .352	.550 .519	.303
Liigi	bio. Er, bit	Forecast:		521		131				.345	.470		Ligible. Er, M	Forecast:		508		146		96		.344	.516	
		→ 'Hamme	er' ha	s powe	r but	strugg	les n	naking	con	tact.				→ Acquire	d fror	n Wasł	ningtor	n, he's	s a ke	ey run	proc	lucer.		
29 Cud	dyer, Michael, Col	'12 Col	101	358	53	93	16	58	8	.317	.489	.260	39. Fowler, Dexter, Col	'12 Col	143	454	72	136	13	53	12	.389	.474	.300
	34, 6-2, 220, 13th	'11 Min	139	529		150			11	.346	.459	.284	75 27, 6-4, 190, 6th	'11 Col	125	481	84	128	5			.363	.432	.266
Eligi	ble: 1B, RF	'10 Min	157	609	93	165	14	81	7	.336	.417	.271	Eligible: CF	'10 Col	132	439	73	114	6	36	13	.347	.410	.260
		Forecast:	137	501	83	136	21	86	7	.340	.487	.271		Forecast:		507		138	18		16	.363	.491	.272
		→ Steady	vetera	an prov	/ides	a ton (of lea	dersh	ip.					→ Trade ru	umors	s surfac	ed in	the w	inter	but he	e rem	nains.		
30. Suz i	uki, Ichiro, NYY	'12 Sea/NYY	′ 162	629	77	178	9	55	29	.307	.390	.283	40. Ludwick, Ryan, Cin	'12 Cin	125	422	53	116	26	80	0	.346	.531	.275
	39, 5-11, 170, 13th	'11 Sea	161	677	80	184	5	47	40	.310	.335	.272	75 34, 6-3, 215, 11th	'11 SD/Pit	139	490	56	116	13	75	1	.310	.363	.237
0	ble: LF, RF	'10 Sea	162	680		214	6	43		.359	.394	.315	Eligible: LF	'10 StL/SD		490			17	69	0	.325	.418	.251
Buy	er beware	Forecast:		611		168			25	.306	.408	.275		Forecast:		487		128	29	88	1	.333	.517	.263
		→ Once a	IOCK f	ror 200	nits,	cniro	ıs an	aging	vet.					→ Always	a can	ididate	to pro	auce	ชU-1(JU RE	SI'S.			



OF	Outfield	ders																F	> a	iye	r	pro	ofil	es
Rk. Name,	team												Rk. Name. team											
	Age, Ht, Wt, Season		G	AB	R	н	HR	RBI	SB	OBP	SLG	AVG	FV Age, Ht, Wt, Season		G	AB	R	н	HR	RBI	SB	OBP	SLG	AVG
	, Juan, Mia	'12 Phi	130	394	59	121	1	25	37	.351	.371	.307	51. Rasmus, Colby, Tor	'12 Tor	151	565	75	126	23	75	4	.289	.400	.223
75	35, 5-11, 175, 14th	'11 CWS	158	639	80	178	2	50	27	.329	.327	.279	70 26, 6-2, 200, 5th	'11 StL/Tor	129	471	75	106	14	53	5	.298	.391	.225
Eligible				651		179	1			.341	.316	.275	Eligible: CF	'10 StL	144	464	85	128	23	66	12	.361	.498	.276
Buyer	beware	Forecast: → Aging gra				177 ns lik	0 e mao		42	.337	.335	.286		Forecast: → Has tal		543 ut was	71 dreadi	146 ful pos	20 st-All-	82 Star b	7 oreak	.336 	.435	.269
	n, Carlos, StL			547		147	32			.346	.495	.269	52. Granderson, Curtis, NYY	'12 NYY	160	596	102	138	43	106	10	.319	.492	.232
<u>74</u> Eligible	35, 6-1, 215, 16th	'11 NYM/SF '10 NYM		520 220	78 21	156 56	22 7	84 27		.385 .341	.525 .427	.300 .255	69 32, 6-1, 195, 10th Eligible: CF	'11 NYY '10 NYY	156 136	583 466	136 76	153 115	41 24	119 67	25 12	.364 .324	.552 .468	.262 .247
0	beware	Forecast: "			70		25	89		.340	.464	.233		Forecast:		400	80	121	24		11	.351	.400	.247
Duyer	Dewale	→ Cards ho							-		.404	.211		→ Had 43										
			1		00-												, ,						,	
43. de Aza	a, Alejandro, CWS	'12 CWS	131	524	81	147	9	50	26	.349	.410	.281	53. Cruz, Nelson, Tex	'12 Tex	159	585	86	152	24	90	8	.319	.460	.260
74	28, 6-0, 190, 6th	'11 CWS	54	152	29	50	4	23	12	.400	.520	.329	69 32, 6-2, 240, 9th	'11 Tex	124	475	64	125	29	87	9	.312	.509	.263
Eligible	e: CF	'10 CWS	19	30	7	9	0	2	2	.323	.400	.300	Eligible: RF	'10 Tex	108	399	60	127	22		17	.374	.576	.318
		Forecast: → He's a so					11 caugh			. 362 h.	.447	.297		Forecast: → With Ha		536 n gone	77 e, Texa	138 is nee	22 d a h	74 ealthy	5 / Cru	. 316 z.	.442	.257
	, Jayson, Wsh	'12 Wsh		300	42	90	5	31		.387	.440	.300	54. Carter, Chris, Hou	'12 Oak	67	218	38	52	16	39	0	.350	.514	.239
	33, 6-5, 225, 11th			561			20			.330	.389	.232	69 26, 6-4, 245, 4th	'11 Oak	15	44	2	6	0	0		.174	.136	.136
Eligible							27			.388	.532	.296	Eligible: 1B	'10 Oak	24 96	70 406	8	13	3 26	7 88	1	.256	.329	.186
Buyer	beware	Forecast: → X-Games			74 netim		18 ads to			.355	.439	.276	Primed for a breakout	Forecast: → Former	•••		67 wer hi	109 tter is			1 ust o	.371 out.	.530	.268
				070	10		4.0	47	_							505		400	0.5					
	s, Jonny, Bos	'12 Oak		279	46		18	47		.377	.491	.262	55. Viciedo, Dayan, CWS	'12 CWS	147	505	64	129	25	78	0	.300	.444	.255
	32, 6-1, 225, 11th e: LF, DH	'11 Cin/Wsh ' '10 Cin		311 511	41 77	65 136	14 18	43 86		.325 .327	.389 .431	.209 .266	69 24, 5-11, 240, 4th Eligible: LF	'11 CWS '10 CWS	29 38	102 104	11 17	26 32	1 5	6 13	1 1	.327 .321	.314 .519	.255 .308
LIGIDIE	5. LI , DI I	Forecast: "	-	-	87			89	-	.379	.468	.200	Buyer beware	Forecast:		549	70	141	28	85	0	.321	.454	.300
		→ Expect a												→ Viciedo										
	ck, Josh, Oak 26, 6-2, 180, 5th	'12 Oak ' '11 Bos		611	85 41		32 7		11 1	.305 .327	.463 .457	.242 .280	56. Joyce, Matt, TB	'12 TB '11 TB	124 141	399 462	55	96 128	17	59 75	4 13	.341	.429	.241
Eligible		'10 Bos	87 : 29	254 62	41 5	71 12	1	28 5	1	.327	.457	.200 .194	Eligible: LF, RF	'10 TB	77	462 216	69 30	52	19 10	75 40	2	.347 .360	.478 .477	.277 .241
Ligibio	5.14			594	-		25	81		.328	.458	.268				458	64	118	20	73	8	.339	.463	.258
		→ Will be h	ard-pro	ressed	to ma			2012						→ Can he	finally	y beco	me a s	star? 1	The to	ools a	re the	ere.		
47 Crisp	Coco, Oak	'12 Oak	120	455	68	118	11	46	39	.325	.418	.259	57. Gardner, Brett, NYY	'12 NYY	16	31	7	10	0	3	2	.417	.387	.323
	33, 5-10, 185, 12th			531	69		8	54		.314	.379	.264	68 29, 5-10, 185, 6th	'11 NYY	159	510	87	132	7			.345	.369	.259
	e: LF, CF	'10 Oak		290	51	81	8	38			.438	.279	Eligible: LF	'10 NYY	150	477	97	132	5			.383	.379	.277
-		Forecast:	129	503	75	136	9	48	42	.334	.396	.270	Sleeper	Forecast:	143	478	80	124	5	39	45	.337	.366	.259
		→ Table-set	tting O	OF may	be g	etting	bette	er with	age	Э.				→ If health	hy, Ga	ardner	should	l steal	plen	ty of b	ases	S.		
48. Jay, Jo	on, StL	'12 StL	117	443	70	135	4	40	19	.373	.400	.305	58. Duda, Lucas, NYM	'12 NYM	121	401	43	96	15	57	1	.329	.389	.239
	28, 5-11, 200, 4th			455			10	37		.344	.424	.297	67 27, 6-4, 255, 4th	'11 NYM	100	301	38	88	10	50	1	.370	.482	.292
Eligible		'10 StL	105	287	47	86	4	27		.359	.422	.300	Eligible: LF, RF	'10 NYM	29	84	11	17	4	13	0	.261	.417	.202
Primed	d for a breakout	Forecast:	139	469	79	138	12	53	26	.355	.465	.294	-	Forecast:	139	455	56	120	26	84	1	.359	.508	.264
		→ Hit .224 o	on the	road, l	but .3	84 at	Busc	ch Sta	dium	n.				→ With So	cott Ha	airston	gone,	a cor	mer C)F job	is hi	s.		
49. Mavbir	n, Cameron, SD	'12 SD	147	507	67	123	8	45	26	.306	.349	.243	59. Kubel, Jason, Ari	'12 Ari	141	506	75	128	30	90	1	.327	.506	.253
	25, 6-3, 210, 7th			516		136	9			.323	.393	.264	66 30, 6-0, 220, 9th	'11 Min	99	366	37	100	12	58	1	.332	.434	.273
Eligible		'10 Fla	82	291	46	68	8	28	9	.302	.361	.234	Eligible: LF	'10 Min	143	518	68	129	21	92	0	.323	.427	.249
		Forecast:	144	523	79	137	11	56	37	.314	.403	.262		Forecast:	136	489	66	128	24	79	2	.335	.503	.262
		→ Athletic c	center-	-fielder	need	ls to p	out it f	togeth	er.					→ The left	ty bat	tends	to run	hot ar	nd co	ld.				
50. Choo.	Shin-Soo, Cin	'12 Cle	155	598	88	169	16	67	21	.373	.441	.283	60. Ross, Cody, Ari	'12 Bos	130	476	70	127	22	81	2	.326	.481	.267
	30, 5-11, 205, 9th	'11 Cle			37	81	8			.344	.390	.259	66 32, 5-10, 195, 10th	'11 SF	121	405	54	97	14	52		.325	.405	.240
Eligible	e: RF	'10 Cle	144	550	81	165	22	90	22	.401	.484	.300	Eligible: LF, RF	'10 Fla/SF	153	525	71	141	14	65	9	.322	.413	.269
		Forecast:			85		14		16	.331	.396	.245		Forecast:		502	64	129	20	73	6	.328	.446	.257
		→ Brings sp	beed a	and pov	ver to	the l	eado	ff role.						→ With Up	pton g	jone, h	e's an	impo	rtant	additio	on.			



0	Outfiel	ders											1					F	Pla	ye	r	pro	ofil	es
Rk.	Name, team												Rk. Name, team											
	FV Age, Ht, Wt, Season		G	AB	R	Н	HR	RBI	SB	OBP	SLG	AVG	FV Age, Ht, Wt, Season		G	AB	R	Н	HR	RBI	SB	OBP	SLG	AVG
61.	Cain, Lorenzo, KC	'12 KC	61	222	27	59	7		10	.316	.419	.266	71. Hunter, Torii, Det		40	534	81	167	16	92	9	.365	.451	.313
	66 26, 6-2, 200, 4th	'11 KC	6	22	4	6	0	1	0	.304	.318	.273	61 37, 6-2, 225, 17th		56	580	80		23	82	5	.336	.429	.262
	Eligible: CF	'10 Mil	43	147	17	45	1	13	7	.348	.415	.306	Eligible: RF		52	573	76	161	23	90	9	.354	.464	.281
	Sleeper	Forecast: → He sho		467 ad off b		120 eds a	16 lot m		19 atien	.312 ce.	.437	.257	Buyer beware	Forecast: 1 → Still a goo		516 layer b	64 ut he i		14 ng an	66 d K-p	5 rone	.285	.380	.248
62.	Francoeur, Jeff, KC	'12 KC	148	561		132	16	49	4	.287	.378	.235	72. Parra, Gerardo, Ari		33	385	58	105	7	36	15	.335	.392	.273
	65 29, 6-4, 210, 9th	'11 KC	153	601		171	20		22	.329	.476	.285	61 25, 5-11, 200, 5th		41	445	55	130	8	46	15	.357	.427	.292
	Eligible: RF	'10 NYM/ Forecast		454 623		113 153	13 15	65 61	8 8	.300	.383	.249 .246	Eligible: LF, CF, RF Super sleeper	'10 Ari 1 Forecast: 1	33	364 401	31 61	95 115	3 9	30 47	1	.308	.371	.261
		→ Will gi						• •			.3/9	.240	Super Sieeper	→ Versatile					-			.330	.420	.207
		140 D 4	454	574	5 4	450	40	74		000	444		70. 0	140 ND/04	70	40.4	0.1				-	007		
63.	Young, Delmon, Phi 65 27, 6-3, 240, 8th	'12 Det '11 Min/De	151	574 473		153	18 12	74 64	0 1	.296 .302	.411 .393	.267 .268	73. Bay, Jason, Sea	'12 NYM '11 NYM 1	70 23	194 444	21 59	32 109	8 12	20 57	5 11	.237 .329	.299 .374	.165
	Eligible: LF, DH	'10 Min	153	473 570		127 170	21	04 112	5	.302	.393 .493	.200 .298	61 34, 6-2, 210, 11th Eligible: LF	'10 NYM	23 95	444 348	59 48	90	6	57 47	10	.329 .347	.374	.245 .259
	Buyer beware	Forecast		547		140	22	69	0	.286	.439	.256	Sleeper		27	467			14	63	6	.326	.392	.251
		→ The ho							•					→ Does he										
64	Soriano, Alfonso, ChC	'12 ChC	151	561	68	147	32	108	6	.322	.499	.262	74. Eaton, Adam, Ari	'12 Ari	22	85	19	22	2	5	2	.382	.412	.259
04.	65 37, 6-1, 195, 15th	'11 ChC	137	475		147	26	88	2	.289	.499	.202	60 24. 5-8. 185. 2nd	'11 Minors 1		456	85	145	10	67	2 34	.302	.463	.318
	Eligible: LF	'10 ChC	147	496		128	20	79	5	.203	.496	.258	Eligible: CF		68	226	48	87	7	37	20	.500	.405	.385
	Buyer beware	Forecast		539		134	25	84	3	.298		.249	NL ROY	Forecast: 1		422		115	3		24	.335	.353	.273
		→ Don't e	expect	a repe	at of h	is ste	llar '1	2 num	hbers	S.				→ Table-set	ter s	hould	oe Aria	zona's	s mai	n cata	alyst.			
65.	Crawford, Carl, LAD	'12 Bos	31	117	23	33	3	19	5	.306	.479	.282	75. Dirks, Andy, Det	'12 Det	88	314	56	101	8	35	1	.370	.487	.322
	65 31, 6-2, 215, 12th	'11 Bos	130	506	65	129	11		18	.289	.405	.255	60 27, 6-0, 195, 3rd	'11 Det	78	219	34	55	7	28	5	.296	.406	.251
	Eligible: LF	'10 TB	154	600	110	184	19	90	47	.356	.495	.307	Eligible: LF, RF	'10 Minors 1	20	476	78	141	15	63	22	.352	.466	.296
	Buyer beware	Forecast	: 122	475	70	129	7	53	24	.311	.402	.272	Super sleeper	Forecast: 1	08	338	63	94	13	44	3	.337	.497	.278
		→ Is he r	eady to	o be a i	factor	again	after	his sp	oiral?	?				→ Dirks mus	st ste	ep up t	o avoi	id a pl	atoor	n situa	ation			
66.	Cabrera, Melky, Tor	'12 SF	113	459	84	159	11	60	13	.390	.516	.346	76. Gutierrez, Franklin, Sea	'12 Sea	40	150	18	39	4	17	3	.309	.420	.260
	65 28, 6-0, 200, 9th	'11 KC	155	658	102	201	18	87	20	.339	.470	.305	59 30, 6-2, 190, 9th	'11 Sea	92	322	26	72	1	19	13	.261	.273	.224
	Eligible: LF	'10 Atl	147	458	50	117	4	42	7	.317	.354	.255	Eligible: CF	'10 Sea 1	52	568	61	139	12	64	25	.303	.363	.245
	Buyer beware	Forecast		445		121	13		10	.322	.436	.272	Buyer beware	Forecast: 1		388	58	100	15		10	.309	.443	.258
		→ Expec	t a pos	t-PED	scand	al dro	p-off	in pro	duct	ion.				→ Injuries h	ave	wreake	ed hav	/oc wi	th Gu	itierre	ez' ca	ireer.		
67.	Colvin, Tyler, Col	'12 Col	136	420	62	122	18	72	7	.327	.531	.290	77. Snider, Travis, Pit	'12 Tor/Pit	60	164	23	41	4	17	2	.319	.378	.250
	63 27, 6-3, 210, 5th	'11 ChC	80	206	17	31	6	20	0	.204	.306	.150	59 25, 6-0, 235, 6th	'11 Tor	49	187	23	42	3	30	9	.269	.348	.225
	Eligible: 1B, CF, RF	'10 ChC	135	358	60	91	20	56	6	.316	.500	.254	Eligible: LF, RF	'10 Tor	82	298	36	76	14	32	6	.304	.463	.255
	Sleeper	Forecast		421		116			11	.316	.463	.276		Forecast: 1		355	47		18	62		.345	.518	.273
		→ Still do	besn't h	nave ar	n every	yday g	gig; w	ill he e	ever	?				→ Will agair	1 stru	uggle t	o find	regula	ar pla	ying t	time.			
68.	Pagan, Angel, SF	'12 SF	154	605	95	174	8	56	29	.338	.440	.288	78. DeJesus, David, ChC	'12 ChC 1	48	506	76	133	9	50	7	.350	.403	.263
	63 31, 6-2, 200, 8th	'11 NYM	123	478	68	125	7	56	32	.322	.372	.262	58 33, 5-11, 190, 11th	'11 Oak 1	31	442	60	106	10	46	4	.323	.376	.240
	Eligible: CF	'10 NYM	151	579	80	168	11	69	37	.340	.425	.290	Eligible: CF, RF	'10 KC	91	352	46	112	5	37	3	.384	.443	.318
		Forecast	: 130	505	73	131	6	44	22	.307	.376	.259		Forecast: 1	38	462	63	115	5	38	5	.321	.335	.249
		→ Vetera	in cent	er-field	er is a	n acc	ompli	shed	defe	nder.				→ A pro's pr	o, b	ut prod	uctior	n is me	odest	t.				
69.	Gomez, Carlos, Mil	'12 Mil	137	415	72	108	19	51	37	.305	.463	.260	79. Ibanez, Raul, Sea	'12 NYY 1	30	384	50	92	19	62	3	.308	.453	.240
	63 27, 6-4, 210, 7th	'11 Mil	94	231	37	52	8	24	16	.276	.403	.225	58 40, 6-2, 220, 18th	'11 Phi 1	44	535	65	131	20	84	2	.289	.419	.245
	Eligible: CF	'10 Mil	97	291	38	72	5	24	18	.298	.357	.247	Eligible: LF, DH	'10 Phi 1	55	561	75		16	83	4	.349	.444	.275
	Buyer beware	Forecast: → The nu				106 short				.273 ere.	.395	.245	Buyer beware	Forecast: 1 → Veteran I		399 bat reti	45 urns to	97 5 Seat		54 add	1 punc	.294 :h.	.419	.243
															Ĩ				-					
70.	Reimold, Nolan, Bal	'12 Bal	16	67	10	21	5	10	1	.333	.627	.313	80. Schierholtz, Nate, ChC	'12 SF/Phi	114	241	20	62	6	21	3	.321	.407	.257
	61 29, 6-4, 205, 5th	'11 Bal	87	267	40	66	13	45	7	.328	.453	.247	57 29, 6-1, 205, 7th	'11 SF	115	335	42	93	9	41	7	.326	.430	.278
	Eligible: LF	'10 Bal	39	116	9	24	3	14	0	.282	.328	.207	Eligible: RF		37	227	34	55	3	17		.311	.366	.242
	Buyer beware	Forecast		349			18	61	5	.371	.524	.295		Forecast:		342	46	92	15		11	.322	.482	.269
		→ Power	hitter	Reimol	d face	es a lo	w-oro	der pla	atoor	1.				→ Pencil hir	n in [.]	for a p	atoon	ı role i	n righ	nt.				



OF	Outfield	ders															F	laye	ər	pro	ofil	es
Rk. Na	ame, team												Rk. Name, team									
F	V Age, Ht, Wt, Season		G	AB	R	Н	HR	RBI	SB	OBP	SLG	AVG	FV Age, Ht, Wt, Season	G	AB	R	н	HR RBI	SB	OBP	SLG	AVG
81. Ma	arte, Starling, Pit	'12 Pit	47	167	18	43	5	17	12	.300	.437	.257	91. Blanco, Gregor, SF	'12 SF 141	393	56	96	5 34	26	.333	.344	.244
5	7 24, 6-2, 185, 2nd	'11 Minors	129	536	91	178	12	50	24	.370	.500	.332	53 29, 5-11, 185, 5th	'11 Minors 74	199	41	40	3 14	24	.350	.327	.201
Elię	gible: LF	'10 Minors		248	47	79	2	38	26	.387	.460	.319	Eligible: LF, CF, RF		237	31	67	1 14	11	.360	.367	.283
		Forecast: → Lack of		431 discipl	38 ine is	113 the bi	13 gges	48 t cond	19 cern.	.290	.429	.262		Forecast: 138 → Selective lefty	377 bat sh	49 ould p	96 latoo	4 27 n in left fi	23 eld.	.360	.374	.255
82. Ha	iirston, Scott, ChC	'12 NYM	134	377	52	99	20	57	8	.299	.504	.263	92. Saunders, Michael, Sea	'12 Sea 139	507	71	125	19 57	21	.306	.432	.247
	6 32, 6-0, 205, 10th	'11 NYM	79	132	20	31	7	24	1	.303	.470	.235	53 26, 6-4, 215, 5th	'11 Sea 58	161	16	24	2 8	6	.207		.149
Eliç	gible: LF, RF	'10 SD	104	295	34	62		36	6	.295	.346	.210	Eligible: LF, CF	'10 Sea 100	289	29		10 33		.295	.367	.211
		Forecast:	139	379	60	91	13	53	6	.284	.417	.240			302	44		13 45		.336	.487	.262
		→ 20-horr	ier po	wer co	uld lar	na nim	1 a di	gger r	ole.					→ Athletic outfiel	der ma	y be s	TUCK	in a num	bers (game.		
83. We	ells, Vernon, LAA	'12 LAA	77	243	36	56	11	29	3	.279	.403	.230	93. McLouth, Nate, Bal	'12 Pit/Bal 89	266	39	64	7 20	12	.314	.380	.241
	6 34, 6-1, 230, 15th	'11 LAA	131	505	60	110	25	66	9	.248	.412	.218	52 31, 5-11, 180, 9th	'11 Atl 81	267	35	61	4 16	4	.344	.333	.228
Eliç	gible: LF	'10 Tor	157	590	79	161	31	88	6	.331	.515	.273	Eligible: LF	'10 Atl 85	242	30	46	6 24	7	.298	.322	.190
Bu	iyer beware	Forecast:	119	337	43	86	15	46	8	.310	.448	.255	Sleeper	Forecast: 113	327	49	79	10 39	17	.332	.394	.242
		→ An outf	ielder	with so	ometh	ing to	prov	e.						→ Now in a contr	act yea	ar he r	nay t	urn back	the c	lock.		
84. Ni e	euwenhuis, Kirk, NYM	'12 NYM	91	282	40	71	7	28	4	.315	.376	.252	94. Baxter, Mike, NYM	'12 NYM 89	179	26	47	3 17	5	.365	.413	.263
	6 25, 6-3, 215, 2nd	'11 Minors	53	188	33	56	6	14	5	.403	.505	.298	52 28, 6-0, 195, 4th	'11 NYM 22	34	6	8	1 4	0	.350	.441	.235
Elig	gible: LF, CF, RF	'10 Minors	124	514	91	141	18	77	13	.327	.475	.274	Eligible: LF, RF	'10 SD 9	8	0	1	0 1	0	.111	.125	.125
		Forecast:	119	387	57	102	12	41	10	.352	.432	.264		Forecast: 127	311	40	79	8 38	9	.364	.434	.254
		→ Can an	d will	play ar	nywhe	re in t	he ou	utfield						→ Appears destir	ned for	a time	e sha	re or OF	plato	on.		
85. Ma	ayberry, John, Phi	'12 Phi	149	441	53	108	14	46	1	.301	.395	.245	95. Cowgill, Collin, NYM	'12 Oak 38	104	10	28	1 9	3	.336	.317	.269
	6 29, 6-6, 225, 5th	'11 Phi	104	267	37	73	15	49	8	.341	.513	.273	52 26, 5-9, 185, 3rd	'11 Ari 36	92	8	22	1 9	4	.300	.304	.239
Eliç	gible: 1B, LF, CF	'10 Phi	11	12	4	4	2	6	0	.385	.833	.333	Eligible: LF, CF	'10 Minors 131	502	89	143	16 83	25	.360	.464	.285
		Forecast:	133	401	47	104	17	53	4	.322	.449	.259		Forecast: 95	302	45	85	6 23	15	.348	.424	.281
		→ Anothe	r year	r of plat	oonin	g unle	ess Bi	rown i	is de	alt.				→ He's done it al	l in the	minoi	rs; no	w iťs sho	owtim	e.		
86. Ma	artin, Leonys, Tex	'12 Tex	24	46	6	8	0	6	3	.235	.370	.174	96. Tabata, Jose, Pit	'12 Pit 103	333	43	81	3 16	8	.315	.348	.243
5	i6 25, 6-2, 190, 3rd	'11 Tex	8	8	2	3	0	0	0	.375	.500	.375	51 24, 5-11, 215, 4th	'11 Pit 91	334	53	89	4 21	16	.349	.362	.266
Elię	gible: -	'10 Cuba		st	ats no	t availa	able						Eligible: LF, RF	'10 Pit 102	405		121	4 35	19	.346	.400	.299
Sle	eeper	Forecast: → Cuban			50 ould fo	85 rm a	8 plato	45 on wit		.299	.409	.246	Super sleeper	Forecast: 98 → Must establish	312 consis	45 stency	79 to st	2 19 ck in 'Th	23 e Sho	.309 	.362	.253
			00000				piato								contoit	,,			0 0.11			
87. Ve	nable, Will, SD	'12 SD	148	417	62	110	9	45	24	.335	.429	.264	97. Denorfia, Chris, SD	'12 SD 130	348	56	102	8 36	13	.345	.451	.293
5	5 30, 6-2, 200, 6th	'11 SD	121	370	49	91	9		26	.310	.395	.246	51 32, 6-0, 195, 8th	'11 SD 111	307	38	85	5 19	11	.337	.381	.277
	gible: CF, RF	'10 SD	131	392	60		13	51		.324	.408	.245	Eligible: LF, RF		284	41	77	9 36		.335	.433	.271
Sle	eeper	Forecast:				102	7			.312	.381	.249			327	46	87	6 23		.304	.388	.266
		→ Speeds	ster di	isplays	tools I	but he	's inc	consis	tent.					→ Should once a	igain pl	atoon	with	Venable	in rig	ht.		
88. Pa	rmelee, Chris, Min	'12 Min	64	192	18	44	5	20	0	.290	.380	.229	98. Mastroianni, Darin, Min	'12 Min 77	163	22	41	3 17	21	.328	.350	.252
5	5 25, 6-1, 230, 3rd	'11 Min	21	76	8	27	4	14	0	.443	.592	.355	51 27, 5-11, 190, 3rd	'11 Tor 1	2	0	0	0 0	0	.000	.000	.000
Eliç	gible: 1B, RF	'10 Minors	133	491	60	140	8	61	3	.356	.401	.285	Eligible: LF, RF	'10 Minors 132	525	101	158	4 46	46	.390	.398	.301
Su	iper sleeper	Forecast:	100	387	43	105	12	48	0	.325	.452	.271		Forecast: 106	323	39	76	2 26	29	.312	.328	.235
		→ Sweet-	swing	jing Pai	rmelee	e need	ds a r	egula	r role	9.				→ Mastroianni wi	ill steal	some	bags	s in limite	d AB'	'S.		
89. Ge	entry, Craig, Tex	'12 Tex	122	240	31	73	1	26	13	.367	.392	.304	99. Jackson, Brett, ChC	'12 ChC 44	120	14	21	4 9	0	.303	.342	.175
5	3 29, 6-2, 190, 5th	'11 Tex	64	133	26	36	1	13	18	.347	.346	.271	50 24, 6-2, 210, 2nd	'11 Minors 115	431	84	118	20 58	21	.379	.490	.274
Elię	gible: CF	'10 Tex	20	33	4	7	0	3	1	.229	.212	.212	Eligible: CF	'10 Minors 128	491	103	146	12 66	30	.395	.491	.297
		Forecast:	136	296	45	86	3	32	20	.342	.409	.291			345	39				.319	.403	.243
		→ Solid ba	ackup	should	d see i	more	at-ba	ts this	sea	son.				→ Can he curb h	is penc	chant f	or the	e strikeou	ut?			
90. Ru	ıggiano, Justin, Mia	'12 Mia	91	288	38	90	13	36	14	.374	.535	.313	100. Martinez, J.D., Hou	'12 Hou 113	395	34	95	11 55	0	.311	.375	.241
	3 30, 6-2, 205, 5th	'11 TB	46	105	11	26	4	13	1	.273	.400	.248	50 25, 6-3, 220, 3rd		208	29	57	6 35		.319	.423	.274
	gible: LF, CF, RF	'10 Minors	117	457	77	131	15	70	24	.357	.453	.287	Eligible: LF	'10 Minors 138	537	107	183	18 89	5	.407	.531	.341
Bu	iyer beware	Forecast:	119	339	43	88	10	47	12	.331	.428	.260	Sleeper	Forecast: 99	313	28	82	14 51	1	.325	.463	.262
		→ Crushe	d it in	June b	out gra	dually	/ coo	led of	f.					→ Houston need:	s the re	eal J.C). Ma	rtinez to s	surfac	ce.		



OF	Outfield	ders											T		Player	pro	ofil	es
Rk. Name	e, team												Rk. Name, team					
FV	Age, Ht, Wt, Season		G	AB	R	Н	HR	RBI	SB	OBP	SLG	AVG	FV Age, Ht, Wt, Season	G AB R	H HR RBI S	B OBP	SLG	AVG
101. Cons	stanza, Jose, Atl	'12 Atl	37	76	8	19	0	4	5	.321	.276	.250	111. Fuld, Sam, TB	'12 TB 44 98 14	25 0 5	7.318	.327	.255
49	29, 5-9, 150, 3rd	'11 Atl	42	109	21	33	2	10	7	.339	.385	.303	46 31, 5-10, 175, 6th	'11 TB 105 308 41	74 3 27 2		.360	.240
Eligibl	le: LF	'10 Minors		404	69	129	1		34	.373	.394	.319	Eligible: RF	'10 ChC 19 28 3		0 .226	.179	.143
		Forecast: → A good		289 ce for s	36 teals	76 but he	2 e won	22 't play	26 / mud	.317 ch.	.336	.263		Forecast: 89 276 29 → Speedy Fuld is likely the R	68 2 20 1 Rays' fourth outfiel		.333	.246
102 Davis	s, Rajai, Tor	'12 Tor	142	447	64	115	8	43	46	.309	.378	.257	112. Torres, Andres, SF	'12 NYM 132 374 47	86 3 35 1	3.327	.337	.230
	32, 5-9, 195, 8th	'11 Tor	95	320	44	76	1	43 29	40 34	.273	.350	.238	46 35, 5-10, 195, 9th	'11 SF 112 348 50	77 4 19 1		.330	.221
	le: LF, RF	'10 Oak	143	525	66	149	5	52		.320	.377	.284	Eligible: CF		136 16 63 2		.479	.268
		Forecast:	103	210	33	54	3	26	23	.300	.400	.257		Forecast: 126 299 33	73 1 20 1	8.329	.328	.244
		→ Steals	threat	t may n	eed a	nothe	r cha	nge o	f sce	nery.				→ Torres returns, but he won	't play every day i	n '13.		
103. Ruf, I	Darin, Phi	'12 Phi	12	33	4	11	3	10	0	.351	.727	.333	113. Hamilton, Billy, Cin	'12 Minors 132 512 112	159 2 45 15	5 .410	.420	.311
48	26, 6-3, 220, 2nd	'11 Minors	133	484	72	149	17	82	0	.388	.506	.308	46 22, 6-1, 160, 1st	'11 Minors 135 550 99	153 3 50 10	3 .340	.360	.278
Eligibl	ıle: -	'10 Minors		483	70	140	9	67	5	.363	.451	.290	Eligible: -	'10 Minors 67 275 59	88 2 24 4		.458	.320
		Forecast: → Good b		222 t Ruf ha	34 as no	61 positi	16 on to	52 call h	0 is ov	.397 /n.	.581	.275	Rookie to watch	Forecast: 50 155 33 → The fastest man in baseba	41 2 16 1 All should tear up A		.452	.265
	son, Reed, Atl	'12 ChC/A		269	30	78	3	20	2	.337	.398	.290	114. Maxwell, Justin, Hou	'12 Hou 124 315 46		9.304	.460	.229
] 36, 5-10, 180, 11th le: LF, CF, RF	'11 ChC '10 LAD	111 102	246 202	33 24	76 53	5 2	28 15	2 2	.348 .291	.467 .366	.309 .262	45 29, 6-5, 220, 5th Eligible: LF, CF, RF	'11 Minors 48 177 36 '10 Wsh 67 104 16		1 .358 5 .305	.588 .288	.260 .144
Liigioi	Me. LI, OI, IXI	Forecast:			37	83	6	31	13	.231	.300	.202	Ligible. Li, Gi, Ki	Forecast: 116 296 31		2.289	.200	.236
		→ Vetera					-	•••	10	1014		.2.10		→ Athletic outfielder lacks co			1400	.200
105. Bouri	jos, Peter, LAA	'12 LAA	101	168	27	37	3	19	3	.291	.315	.220	115. Garcia, Avisail, Det	'12 Det 23 47 7	15 0 3	0.373	.319	.319
	26, 6-1, 185, 4th	'11 LAA	147	502	72	136	12	43	22	.327	.438	.271	45 21, 6-4, 240, 2nd		129 11 56 1		.389	.264
Eligibl	le: CF	'10 LAA	51	181	19	37	6	15	10	.237	.381	.204	Eligible: RF	'10 Minors 125 494 58	139 4 63 2	0.313	.356	.281
		Forecast:	128	263	43	65	6	27	14	.308	.395	.247	Super sleeper	Forecast: 88 219 33	56 8 29	8 .285	.429	.256
		→ Speeds	ster ne	eeds to	hit be	etter to	o play	/ more	Э.					→ Big Garcia can hit but his p	ower has yet to a	rrive.		
106. Marti	inez, Fernando, Hou	'12 Hou	41	118	12	28	6	14	0	.300	.466	.237	116. Nava, Daniel, Bos	'12 Bos 88 267 38	65 6 33	3.352	.390	.243
] 24, 6-1, 210, 5th	'11 NYM	11	22	3	5	1	2	0	.261	.455	.227	44 30, 5-10, 200, 3rd			0.372	.406	.268
Eligibl		'10 NYM	7	18	1	3	0	2	0	.273	.167	.167	Eligible: LF	'10 Bos 60 161 23		1 .351	.360	.242
Super	er sleeper	Forecast: → This co		322 e his la:	37 st cha	79 Ince fo	13 or sig	45 nificar	1 nt AB	.283 Is.	.429	.245		Forecast: 89 189 25 → Switch-hitter should provid		2 .320 rners.	.434	.280
107 Valiak	h Christian Mis	'12 Minors	107	401	76	120	10	40	20	402	E16	200	117 Wells Cooper Sec	'12 Sea 93 285 42	65 10 26	2 202	.396	
	h, Christian, Mia	'11 Minors		401		132 144	12		20 32	.402	.516 .484	.329 .312	117. Wells, Casper, Sea 42 28, 6-2, 220, 4th	'12 Sea 93 285 42 '11 Det/Sea 95 215 30		3 .302 3 .317		.228 .237
Eligibl		'10 Minors		47	5	17	0	5	1	.400	.468	.362	Eligible: LF, RF	'10 Det 36 93 14		0.364	.538	.323
· ·	tie to watch	Forecast:			30	80	6	27	7		.413	.268	3 1 1	Forecast: 87 224 25		1.301	.415	.232
		→ Sweet-	-swing	ging pro	spect	tore i	it up i	n A ba	all.					→ Extremely streaky outfield	er should be a bac	ckup.		
108. Boes	ch, Brennan, Det	'12 Det	132	470	52	113	12	54	6	.286	.372	.240	118. Young, Eric, Col	'12 Col 98 174 36	55 4 15 1	4 .377	.448	.316
47] 27, 6-4, 235, 4th	'11 Det	115	428	75	121	16	54	5	.341	.458	.283	42 27, 5-10, 180, 5th	'11 Col 77 198 34	49 0 10 2	7.342	.298	.247
Eligibl	le: RF	'10 Det	133	464	49	119	14	67	7	.320	.416	.256	Eligible: CF	'10 Col 51 172 26	42 0 8 1	7.312	.285	.244
		Forecast:			33			34	4	.310	.423	.266		Forecast: 85 167 28		7.320	.359	.287
		→ Once-p	oromis	sing slu	gger l	ouried	l on d	epth o	chart					→ Versatility and speed make	Young an asset.			
109. Gose	e, Anthony, Tor	'12 Tor	56	166	25	37	1	11	15	.303	.319	.223	119. Hicks, Aaron, Min	'12 Minors 129 472 100	135 13 61 3	2.384	.460	.286
	22, 6-1, 190, 2nd	'11 Minors		509	87	129	16	59	70	.349	.415	.253	40 23, 6-2, 185, 1st		107 5 38 1		.368	.242
	le: LF, CF, RF	'10 Minors		512 255	88 43	134 63	7		45	.332	.393	.262	Eligible: -		118 8 49 2 55 3 28 2		.428	.279
Super	er sleeper	Forecast: → Speeds					2 but ke		26 n eye			.247	Buyer beware	Forecast: 83 269 14 → Should eventually star in N			.323	.204
110	m Domenia DLi	10 DL:	50	407	04	4.4	~	00	0	240	200	025	120 Taylorga Occar 64	10 Minore 104 477 00	152 02 04 4	0 200	EZO	204
	/n, Domonic, Phi 25, 6-5, 205, 4th	'12 Phi '11 Phi	56 56	187 184	21 28	44 45	5 5	26 19	0	.316 .333	.396 .391	.235 .245	120. Taveras, Oscar, StL 38 20, 6-2, 180, 1st			0.380 1.444	.572 .584	.321 .386
] 25, 6-5, 205, 4th le: LF, RF	'10 Phi	35	104 62	20 8	45 13	5 2	19	3 2		.355	.245	Eligible: -	'10 Minors 60 241 40		9.342	.504 .485	.300
	er beware	Forecast:			28	74	7	31	2	.308	.333	.246		Forecast: 27 88 12		4 .372	.405	.330
	-	→ Runnin					-	•••						→ Can't-miss kid could arrive				



	-		
D		Designated	hitters
		Besignated	

Г

Die Name taam												Die Name trans											
Rk. Name, team		G	AB	R	н	HR	RBI	SB	OBP	SLG	AVG	Rk. Name, team		G	AB	R	ц	HR	RBI	SB	OBP	SLG	AVG
1. Butler, Billy, KC	'12 KC	161	614	72		29	107	2	.373	.510	.313	11. Doumit, Ryan, Min	'12 Min	134	484	56	133	18	75	0	.320	.461	.275
87 26, 6-1, 240, 7th	'11 KC	159	597	74	174	19	95	2	.361	.461	.291	68 31, 6-1, 220, 9th	'11 Pit	77	218	17	66	8	30	0	.353	.477	.303
Eligible: 1B, DH	'10 KC	158	595	77	189	15	78	0	.388	.469	.318	Eligible: C, LF, DH	'10 Pit	124	406	42	102	13	45	1	.331	.406	.251
AL MVP candidate	Forecast:		602	84	191	26	111	4	.382	.518	.317	3 , , ,	Forecast:	137	500	63	135	23	81	0	.315	.466	.270
	→ One of	few w	/ho mig	jht ma	inage	30 H	R's &	200	hits.				→ He is us	sually	catche	r-eligi	ible ar	nd ha	is a go	od b	at.		
2. Encarnacion, Edwin, Tor	'12 Tor	151	542	93	152	42	110	13	.384	.557	.280	12. Reynolds, Mark, Cle	'12 Bal	135	457	65	101	23	69	1	.335	.429	.221
80 30, 6-2, 230, 9th	'11 Tor	134	481	70	131	17	55	8	.334	.453	.272	67 29, 6-2, 220, 7th	'11 Bal	155	534	84	118	37	86	6	.323	.483	.221
Eligible: 1B, DH	'10 Tor	96	332	47	81	21	51	1	.305	.482	.244	Eligible: 1B, 3B	'10 Ari	145	499	79	99	32	85	7	.320	.433	.198
	Forecast:	145	536	86	146	29	92	6	.353	.487	.272		Forecast:	146	503	73	118	29	76	3	.337	.473	.235
	→ 2012's	bust-c	out was	s impr	essive	e but	will he	e rep	eat?				→ As usua	al exp	ect HR	's, wa	lks ar	nd a l	ow av	erag	е.		
3. Martinez, Victor, Det	'12 -											13. Pena, Carlos, Hou	'12 TB	160	497	72	98	19	61	2	.330	.354	.197
74 34, 6-2, 210, 11th	'11 Det	145	540	76	178	12	103	1	.380	.470	.330	59 34, 6-2, 225, 13th	'11 ChC	153	493	72	111	28	80	2	.357	.462	.225
Eligible: -	'10 Bos	127	493	64	149	20	79	1	.351	.493	.302	Eligible: 1B	'10 TB	144	484	64	95	28	84	5	.325	.407	.196
Buyer beware	Forecast:	127	515	70	146	16	90	0	.334	.437	.283	Buyer beware	Forecast:	149	478	56	100	22	66	2	.321	.393	.209
	→ If his kr	nee is	sound	Marti	nez sł	nould	boun	ce b	ack.				→ Supplie	s pov	ver but	his av	erage	e is u	sually	woe	ful.		
4. Dunn, Adam, CWS	'12 CWS	151	539	87	110	41	96	2	.333	.468	.204	14. Young, Chris B., Oak	'12 Ari	101	325	36	75	14	41	8	.311	.434	.231
73 33, 6-6, 285, 13th	'11 CWS	122	415	36	66	11	42	0	.292	.277	.159	59 29, 6-2, 190, 8th	'11 Ari	156	567	89	134	20	71	22	.331	.420	.236
Eligible: 1B, DH	'10 Wsh	158	558	85	145	38	103	0	.356	.536	.260	Eligible: CF	'10 Ari	156	584	94	150	27	91	28	.341	.452	.257
	Forecast:	148	530	80	127	37	92	1	.360	.491	.240	Buyer beware	Forecast:		317	45	82	15		13	.347	.508	.259
	→ Classic	Dunn	1 in 201	2: 41	home	e runs	s, just	110	hits.				→ Former	D'ba	cks CF	will n	ow sh	are ti	ime in	Oak	land.		
5. Scott, Luke, TB	'12 TB	96	314	35	72	14	55	5	.285	.439	.229	15. Smith, Seth, Oak	'12 Oak	125	383	55	92	14	52	2	.333	.420	.240
72 34, 6-0, 205, 9th	'11 Bal	64	209	24	46	9	22	1	.301	.402	.220	57 30, 6-3, 210, 7th	'11 Col	147	476	67	135	15	59	10	.347	.483	.284
Eligible: DH	'10 Bal	131	447	70	127	27	72	2	.368	.535	.284	Eligible: LF, DH	'10 Col	133	358	55	88	17	52	2	.314	.469	.246
Sleeper	Forecast:	128	505	64	130	26	89	7	.311	.499	.257		Forecast:	129	366	51	97	16	57	3	.344	.467	.265
	→ Scott w	vill war	nt to sh	iow la	st yea	r was	s no a	fluk	e.				→ He'll sit	agair	nst a lot	of lef	fties b	ut co	ntribut	tes.			
6. Morales, Kendrys, Sea	'12 LAA	134	484	61	132	22	73	0	.320	.467	.273	16. Myers, Wil, TB	'12 Minors	134	522	98	164	37	109	6	.387	.600	.314
72 29, 6-1, 225, 7th	'11 Ana-DL											52 22, 6-3, 205, 1st	'11 Minors	99	354	50	90	8	49	9	.353	.393	.254
Eligible: 1B, DH	'10 LAA	51	193	29	56	11	39	0	.346	.487	.290	Eligible: -	'10 Minors		447	70	141	14	83	12	.429	.506	.315
	Forecast:		506		143		91		.334	.516	.283	AL ROY candidate	Forecast:	75		38	65	12	40	5	.364	.490	.265
	→ Former	Ange	l may t	oe Sea	attle's	best	powe	er sol	urce.				→ A future	e star,	he app	ears	to be	block	ed (to	r nov	v).		
7. Ortiz, David, Bos	'12 Bos	90	324	65	103	23	60	0	.415	.611	.318	17. Canzler, Russ, Bal	'12 Cle	26	93	9	25	3	11	0	.299	.398	.269
71 37, 6-4, 250, 17th	'11 Bos	146	525	84	162	29	96	1	.398	.554	.309	44 26, 6-2, 220, 3rd	'11 TB	3	3	0	1	0	1	0	.400	.333	.333
Eligible: DH	'10 Bos	145	518		140		102	0	.370	.529	.270	Eligible: -	'10 Minors		355	68	102	21	66		.372		.287
Buyer beware	Forecast:				118		81		.389	.513	.289		Forecast:				75	9	33		.309	.411	.278
	→ How m	uch lo	nger ca	an 'Bi	д Рар	í be a	a top	prod	ucer?				→ Underra	ated b	atter n	eeds a	a legit	imate	e chan	ice.			
8. Trumbo, Mark, LAA	'12 LAA	144	544	66	146	32	95	4	.317	.491	.268	18. Betemit, Wilson, Bal	'12 Bal	102	341	41	89	12	40	0	.322	.422	.261
71 27, 6-4, 225, 4th	'11 LAA	149	539		137		87	9		.477		43 31, 6-2, 220, 11th	'11 KC/Det		323	40	92	8	46		.343		
Eligible: 1B, LF, RF, DH	'10 LAA	8	15	2	1	0	2	0	.125	.067	.067	Eligible: 1B, 3B	'10 KC	84	276	36	82	13	43	0	.378	.511	.297
Breakout player	Forecast:	137	537	70	139	30	91	3	.307	.486	.259		Forecast:	116	313	26	78	9	32	1	.299	.393	.249
	→ Benefit	s from	aweso	ome ta	alent a	aroun	ld him	I.					→ Betemit	t is go	od but	some	how a	alway	s plate	oons			
9. Hafner, Travis, NYY	'12 Cle	66	219	23	50	12	34	0	.346	.438	.228	19. Cust, Jack, TB	'12 Minors	114	387	70	94	20	72	5	.400	.442	.243
70 35, 6-3, 240, 12th	'11 Cle	94	325	41	91	13	57	0	.361	.449	.280	42 34, 6-1, 245, 11th	'11 Sea	67	225	19	48	3	23	0	.344	.329	.213
Eligible: DH	'10 Cle	118	396	46	110	13	50	2	.374	.449	.278	Eligible: -	'10 Oak	112	349	50	95	13	52	2	.395	.438	.272
Buyer beware	Forecast:		435		120		82		.385	.510	.276		Forecast:			22		11	30		.369	.475	.237
	→ The Br	onx he	elps Ha	afner b	out du	rabilit	ty is a	n iss	ue.				→ Could b	be par	tial ans	wer to	o Ray	s' pov	wer de	eficit.			
10. Berkman, Lance, Tex	'12 StL	32	81	12	21	2	7	2	.381	.444	.259	20. Rivera, Juan, NYY	'12 LAD	109	312	30	76	9	47	1	.286	.375	.244
69 37, 6-1, 220, 15th	'11 StL	145	488	90	147	31	94	2	.412	.547	.301	38 34, 6-2, 220, 13th	'11 Tor/LAD	0 132	466	46	120	11	74	5	.319	.382	.258
Eligible: 1B	'10 Hou/N	YY122	404		100		58	3	.368	.413	.248	Eligible: 1B, LF	'10 LAA		416	53		15	52	2	.312	.409	.252
	Forecast:				121		83		.373	.419	.255		Forecast:		115	13	31	4			.317	.426	.270
	→ Veterar	n swito	ch-hitte	r can	help b	out or	nly if h	ealth	ıy.				→ If he ge	ts reg	jular at-	bats l	Rivera	a sho	uld pr	oduc	e.		



SP		
GP	Starting	pitchers

Rk. Name, team					_							Rk. Name, team					_						
FV Age, Ht, Wt, Season		W	L	ERA		GS	IP	H	BB		WHIP	FV Age, Ht, Wt, Season		W		ERA		GS	IP	H	BB		WHIP
1. Verlander, Justin, Det	'12 Det	17	8	2.64	33	33	238.1	192	60	239	1.06	11. Cain, Matt, SF	'12 SF	16	5	2.79		32	219.1			193	1.04
99 30, 6-5, 225, 9th	'11 Det	24	5				251	174	57	250	0.92	90 28, 6-3, 230, 9th	'11 SF		11	2.88		33	221.2			179	1.08
AL Cy Young candidate	'10 Det Forecast:	18 20	9 9	3.37 2.71		33 34	224.1 229	190 201	71 65	219 231	1.16 1.16		10 SF Forecast:	13	11 10	3.14 3.22				181 209		177 202	1.08
	→ The gar									231	1.10		→ Has esta								90	202	1.22
2. Hernandez, Felix, Sea	'12 Sea	13	9		33			209	56	223	1.14	12. Scherzer, Max, Det	'12 Det	16					187.2			231	1.27
97 26, 6-3, 230, 9th	'11 Sea	14		3.47		33	233.2		67	222	1.22	88 28, 6-3, 220, 6th	'11 Det	15	9	4.43		33		207		174	1.35
AL Cy Young	'10 Sea		12	2.27			249.2		70	232	1.06		'10 Det		11	3.50			195.2		70	184	1.25
	Forecast:		10	2.71			229	216		227	1.16		Forecast:	18		3.43			181	157	53	214	1.16
	→ Armed	with a	new	/ deal,	ne is	the f	ace of S	Seattle					→ Free-ag	ent-t	o-be	nearly	led i	n pos	t-All-Sta	ir K'S.			
3. Strasburg, Stephen, Wsh	'12 Wsh	15	6	3.16	28	28	159.1	136	48	197	1.15	13. Wainwright, Adam, StL	'12 StL	14	13	3.94	32	32	198.2	196	52	184	1.25
97 24, 6-4, 220, 4th	'11 Wsh	1	1	1.50	5	5	24	15	2	24	0.71	88 31, 6-7, 230, 8th	'11 StL		C	Did Not	Play	- Injur	ed				
NL Cy Young	'10 Wsh	5	3	2.91	12	12	68	56	17	92	1.07		'10 StL	20	11	2.42	33	33	230.1	186	56	213	1.05
	Forecast:	20	6	2.45	30	30	202	184	57	237	1.19		Forecast:	18	10	3.42	33	33	213	211	49	198	1.22
	→ No shut	tdown	this	seaso	n; he	's in i	t to win	it.					→ Came a	ll the	way	back	from	elbov	recons /	tructio	n.		
4. Price, David, TB	'12 TB	20	5	2 56	31	31	211	173	59	205	1.10	14. Gallardo, Yovani, Mil	'12 Mil	16	9	3.66	33	33	204	185	81	204	1.30
96 27, 6-6, 220, 6th	'11 TB		13	3.49			224.1	192	63	203	1.10	88 27, 6-2, 210, 7th	'11 Mil		10	3.52		33	204	193		204	1.22
AL Cy Young candidate	'10 TB	19	6		32		208.2		79	188	1.19	27, 0 2, 210, 741	'10 Mil	14	7				185	178		200	1.37
	Forecast:	21	8		34			204	67	220	1.22		Forecast:			3.21		34		202			1.37
	→ Reignin	g AL	Cy Y	oung v	vinne	r was	9-1 po	st-All-	Star.				→ Has set	tled i	n nic	ely as	Milw	aukee	e's staff a	ace.			
				0.50			007.0	470					140.01			0.40				170		405	
5. Kershaw, Clayton, LAD	'12 LAD	14	9	2.53		33	227.2		63	229	1.02	15. Latos, Mat, Cin	'12 Cin	14	4	3.48		33	209.1			185	1.16
96 25, 6-3, 220, 6th	'11 LAD '10 LAD	21	5 10	2.28		33	233.1		54	248	0.98	87 25, 6-6, 235, 5th	'11 SD		14	3.47				168		185	1.18
NL Cy Young candidate	Forecast:	13 17		2.91 2.66		32	204.1 223		81 56	212 221	1.18 1.07		'10 SD Forecast:		10 10	2.92 3.28			184.2 217	150 202	50 70	189 194	1.08 1.25
	→ Top left									221	1.07		→ Perfect								10	134	1.20
6. Darvish, Yu, Tex	'12 Tex	16	9	3.90		29	191.1		89	221	1.28	16. Bumgarner, Madison, SF	'12 SF		11	3.37		32	208.1		49	191	1.11
94 26, 6-5, 215, 2nd	'11 Japan	18	6	1.44	28	28	232	156	36	276	0.83	87 23, 6-5, 235, 5th	'11 SF		13	3.21		33	204.2		46	191	1.21
AL Cy Young candidate	'10 Japan Forecast:	12	8 10	1.78 3.08		25		158 177	47	222 229	1.01 1.28		'10 SF Forecast:	7	-	3.00 3.09			111 204	-	26 43	86 196	1.31 1.15
	→ Japane									229	1.20		→ Talented								43	190	1.15
7. Shields, James, KC	'12 TB	15	10	3.52	33	33	227.2	208	58	223	1.17	17. Gonzalez, Gio, Wsh	'12 Wsh	21	8	2.89	32	32	199.1	149	76	207	1.13
92 31, 6-4, 215, 8th	'11 TB			2.82			249.1		65	225	1.04	87 27, 6-0, 200, 6th	'11 Oak			3.12				175		197	1.32
AL Cy Young candidate	'10 TB		15	5.18			203.1		51		1.46	Buyer beware	'10 Oak	15					200.2			171	1.31
	Forecast:							229		221	1.27		Forecast:							187		201	1.31
	→ MLB's p	JOSI-P	11-56		ader	enter	S nis wa	ак уеа	di.				→ Would-b	e Cy	rou	ng cor	iteria	erisi	under a	PED	1000.		
8. Greinke, Zack, LAD	'12 Mil/LAA	15	5	3.48	34	34	212.1	200	54	200	1.20	18. Kennedy, lan, Ari	'12 Ari	15	12	4.02	33	33	208.1	216	55	187	1.30
92 29, 6-2, 200, 10th	'11 Mil	16	6	3.83	28	28	171.2	161	45	201	1.20	86 28, 6-0, 190, 7th	'11 Ari	21	4	2.88	33	33	222	186	55	198	1.09
	'10 KC	10	14	4.17	33	33	220	219	55	181	1.25		'10 Ari	9	10	3.80	32	32	194	163	70	168	1.20
	Forecast:	16	9	3.26	33	33	218	219	56	219	1.26		Forecast:	16	10	3.41	31	31	211	212	53	193	1.26
	→ Move to	o Cha	vez F	Ravine	shou	ıld be	in his f	avor.					→ Workhoi	rse w	as a	bsolut	ely si	olen	from the	Yank	ees.		
9. Hamels, Cole, Phi	'12 Phi	17	6	3.05	31	31	215.1	190	52	216	1.12	19. Johnson, Josh, Tor	'12 Mia	8	14	3.81	31	31	191.1	180	65	165	1.28
92 29, 6-3, 200, 8th	'11 Phi	14	9		32			169	44	194	0.99	85 29, 6-7, 250, 9th	'11 Fla	3	1	1.64		9	60.1	39	20	56	0.98
NL Cy Young candidate	'10 Phi	12	11	3.06			208.2	185	61	211	1.18	Buyer beware	'10 Fla	11	6	2.30	28		183.2	155		186	1.11
	Forecast:	18	11	3.25	33	33	219	217	57	214	1.25		Forecast:	9	13	3.45	31	31	211	180	65	200	1.16
	→ Career	highs	last	year ir	n wins	s and	K's.						→ Pending	free	age	nt dom	ninate	ed dov	wn the s	tretch			
10 Lincocum Tim SE	10 PF	10	15	E 10	22	22	100	100	00	100	1 /7	20 Queto Johnny Cin	'12 Cin	10	0	0 70	22	22	047	<u>20</u> ⊑	10	170	1 17
10. Lincecum, Tim, SF	'12 SF '11 SF			5.18 2.74				183 176			1.47 1.21	20. Cueto, Johnny, Cin	'12 Cin '11 Cin	19 9		2.78			217 156	205 123		170 104	1.17
91 28, 5-11, 175, 7th NL Cy Young candidate	'10 SF			2.74 3.43			217				1.21	85 27, 5-10, 215, 6th NL Cy Young candidate	'10 Cin	9 12		2.31 3.64			185.2				1.09
HE by roung candidate	Forecast:	16		3.43 3.21				208			1.32	ne by roung candidate	Forecast:							210		183	
	→ Should										1.52		→ A Cy Yo									.00	
	. 0110010			u			ourn	- angin	-					~				il	J 1090				



SP		
GP	Starting	pitchers

Rk. Name, team		14/			0	00	ID					Rk. Name, team				504	0	00	ID			00	
21. Halladay, Roy, Phi	'12 Phi	W 11	L 8	ERA 4.49	G 25	GS 25	IP 156.1	н 155	BB 36	SO 132	WHIP 1.22	FV Age, Ht, Wt, Season 31. Parker, Jarrod, Oak	'12 Oak	W 13	L 8	ERA 3.47	29	GS 29	IP 181.1	н 166	BB 63	SO 140	WHIP 1.26
84 35, 6-6, 230, 16th	'11 Phi	19	6	2.35	32	32	233.2		35	220	1.04	80 24, 6-1, 195, 3rd	12 Oak '11 Ari	0	0	0.00	25	25	5.2	4	1	140	0.88
Buyer beware	'10 Phi	21		2.44		33	250.2			219	1.04	Breakout player	'10 Ari	-	-			ot Plav	y - Injure				
•	Forecast:	12	13	3.87	32	32	214	218	59	198	1.29		Forecast:	17	10	3.21				190	70	167	1.29
	→ Hit hard	in the	e sec	cond h	alf, ra	aising	a red fl	ag.					→ At 24, he	e ma	y be	ready	to le	ad the	e Oaklar	nd staf	f.		
22. Norris, Bud, Hou	'12 Hou	7	13	4.65	29	29	168.1	165	66	165	1.37	32. Lester, Jon, Bos	'12 Bos	9	14	4.82	33	33	205.1	216	68	166	1.38
83 28, 6-0, 220, 5th	'11 Hou	6	11	3.77	31	31	186	177	70	176	1.33	80 29, 6-4, 240, 8th	'11 Bos	15	9	3.47	31	31	191.2	166	75	182	1.26
Primed for a breakout	'10 Hou	9	10	4.92	27	27	153.2	151	77	158	1.48		'10 Bos	19	9	3.25	32	32	208	167	83	225	1.20
	Forecast: → At 27, he	10		3.44				223		204	1.42		Forecast: → Faded d		13	3.65		32 s in a	212		69	177	1.36
	→ At 27, He	: 5110		le reac	Jy to I	leau	line stan).				→ Faueu u	OWIT	uie :	stretch	buti	5 11 a	contrac	t year.			
23. Moore, Matt, TB	'12 TB	11		3.81		31	177.1	158	81	175	1.35	33. Dickey, R.A., Tor	'12 NYM	20	6	2.73		33	233.2		54		1.05
83 23, 6-2, 205, 3rd	'11 TB	1	-	2.89	3	1	9.1 144.2	9 109	3	15	1.29	79 38, 6-2, 215, 11th	'11 NYM		13	3.28			208.2		54	134	1.23
Breakout player	'10 Minors Forecast:	6 15	11 11	3.36 3.45		26 32	144.2 193	109	61 89	208 200	1.18 1.40	Buyer beware	'10 NYM Forecast:	11 11	9 13	2.84 4.52			174.1 197	165 208	42 43	104 189	1.19 1.27
	→ Quietly d								00	200	1.40		→ Despite									100	1.27
24. Lee, Cliff, Phi	'12 Phi	6	9	3.16	30	30	211	207	28	207	1.11	34. Zimmermann, Jordan, Wsh	'12 Wsh	12	8	2.94	32	32	195.2	186	43	153	1.17
82 34, 6-3, 205, 12th	12 Phi '11 Phi	0 17	9 8	2.40	30 32	30 32	232.2		20 42	207	1.03	79 26, 6-2, 220, 5th	12 WSn 11 Wsh	8	0 11	2.94 3.18		32 26	195.2	100 154	43 31	155	1.17
	'10 Sea/Tex		9	3.18		28	212.1	195	18		1.00	Primed for a breakout	'10 Wsh	1	2	4.94			31	31	10	27	1.32
	Forecast:	9	12	3.54	28	28	201	206	33	192	1.19		Forecast:	15	10	3.20	31	31	197	190	49	168	1.21
	→ How unlu	ucky	was	Lee in	ı '12 ((15 no	o decisi	ons)?					→ With Zim	nmer	man	n, 12-1	15 wi	ns sh	ould be	a give	n.		
25. Niese, Jonathon, NYM	'12 NYM	13	9	3.40	30	30	190.1	174	49	155	1.17	35. Medlen, Kris, Atl	'12 Atl	10	1	1.57	50	12	138	103	23	120	0.91
81 26, 6-4, 215, 6th	'11 NYM	11	11	4.40	27	26	157.1	178	44	138	1.41	79 27, 5-10, 190, 5th	'11 Atl	0	0	0.00	2	0	2.1	1	0	2	0.43
Primed for a breakout	'10 NYM	9	10	4.20	30	30	173.2	192	62	148	1.46	Rising star	'10 Atl	6	2	3.68	31	14	107.2	108	21	83	1.20
	Forecast:	15	10	3.10	31	31	203	189	55	174	1.20		Forecast:	12	9			28	188	160	43	169	1.08
	→ Worked :	six or	r moi	re innii	ngs ir	n all b	out four	starts.					→ Insanely	goo	d nu	mbers	surv	ived r	nove to	rotatio	n.		
26. Bailey, Homer, Cin	'12 Cin	13	10	3.68	33	33	208	206	52	168	1.24	36. Hughes, Phil, NYY	'12 NYY	16	13	4.23	32	32	191.1	196	46	165	1.26
81 26, 6-3, 225, 7th	'11 Cin	9	7	4.43				136		106	1.28	79 26, 6-5, 240, 7th	'11 NYY	5	5	5.79			74.2	84	27	47	1.49
Primed for a breakout	'10 Cin Forecast:	4	3 12	4.46 3.56		19 31	109	109 210	40 55	100 179	1.37 1.29		'10 NYY Forecast:	18 14	8 12	4.19 4.39			176.1 203	162 216	58 59	146 179	1.25 1.35
	→ He finally					•••			55	1/9	1.29		→ It's not a									179	1.55
27. Holland, Derek, Tex	'12 Tex	12	7	4.67	20	27	175.1	162	52	145	1.22	37. Fister, Doug, Det	'12 Det	10	10	3.45	26	26	161.2	156	37	137	1.19
80 26, 6-2, 195, 5th	'11 Tex	12	5	3.95			198	201	67			78 29, 6-8, 210, 5th	'11 Sea/Det						216.1				1.06
20,0 2, 100,001	'10 Tex	3	4				57.1	55	24	54	1.38	Sleeper	'10 Sea		14	4.11			171	187	32	93	1.28
	Forecast:	15	10	3.56	30	30	200	196	64	179	1.30		Forecast:	14	10	3.39	30	30	207	203	54	163	1.24
	→ Quality le	efty h	nas p	lenty o	of big-	-gam	e exper	ience.					→ Fister wa	as st	rong	down	the s	tretch	n for Det	roit.			
28. Volquez, Edinson, SD	'12 SD	11	11	4.14	32	32	182.2	160	105	174	1.45	38. Lynn, Lance, StL	'12 StL	18	7	3.78	35	29	176	168	64	180	1.32
80 29, 6-0, 225, 9th	'11 Cin	5	7	5.71	20	20	108.2	106	65	104	1.57	78 25, 6-5, 250, 3rd	'11 StL	1	1	3.12	18	2	34.2	25	11	40	1.04
	'10 Cin	4	3	4.31			62.2		35	67	1.50	Breakout player	'10 Minors			4.77		29	164	164	62	141	1.38
	Forecast: → Now more			3.62 /er. he			204 the Pa		98 staff.	185	1.42		Forecast: → 18-game			3.64 aded o			193 tretch in	199 2012		178	1.41
		e uic	anev	/ei, iie	muə	lieac			stan.				- → 10-game	5 1011		aueu (10001	uie 3		2012.	•		
29. Wilson, C.J., LAA	'12 LAA	13	10	3.83	34	34	202.1	181	91	173	1.34	39. Chen, Wei-Yin, Bal	'12 Bal	12	11	4.02	32	32	192.2	186	57	154	1.26
80 32, 6-1, 210, 9th	'11 Tex	16	7	2.94			223.1			206	1.19	78 27, 6-0, 195, 2nd	'11 Japan			2.68			164.2		31	94	1.03
	'10 Tex	15	8	3.35			204			170	1.25	Breakout player	'10 Japan			2.87			188	166	49	153	1.14
	Forecast: → The Ange			3.68 eavily				187 orse.	86	176	1.31		Forecast: → Last sea			3.78 uietly p			200 lid debut		63	171	1.31
30. Weaver, Jered, LAA	'12 LAA	20	5	2.81			188.2		45		1.02	40. Hellickson, Jeremy, TB	'12 TB			3.10				163		124	1.25
80 30, 6-7, 210, 8th	'11 LAA '10 LAA	18 13	8 12	2.41			235.2			198 233	1.01	78 25, 6-1, 190, 4th	'11 TB '10 TB		10	2.95			189 36 1	146 32	72 8		1.15
	'10 LAA Forecast:			3.01 2.99			224.1 211	187 196		233 154	1.07 1.16	Buyer beware	'10 TB Forecast:		<u> </u>	3.47 2.88			36.1 203	32 191	8 70	33 159	1.10 1.29
	→ The 20-g								-+3	104	1.10		→ A great of									100	1.20
													0			5.9%				5			



SP		
	Starting	pitchers

Rk. Name, team		Rk. Name, team
FV Age, Ht, Wt, Season	W L ERA G GS IP H BB SO WHIF	FV Age, Ht, Wt, Season W L ERA G GS IP H BB SO WHIP
41. Iwakuma, Hisashi, Sea	'12 Sea 9 5 3.16 30 16 125.1 117 43 101 1.28	51. Masterson, Justin, Cle '12 Cle 11 15 4.93 34 34 206.1 212 88 159 1.45
78 31, 6-3, 190, 2nd	'11 Japan 6 7 2.42 17 17 119 106 19 90 1.05	75 28, 6-6, 250, 6th '11 Cle 12 10 3.21 34 33 216 211 65 158 1.28
Sleeper	'10 Japan 10 9 2.82 28 201 184 36 153 1.09 Forecast: 13 9 3.38 28 28 197 203 87 179 1.47	Buyer beware '10 Cle 6 13 4.70 34 29 180 197 73 140 1.50 Forecast: 15 10 4.43 33 33 203 210 84 164 1.45
	Forecast: 13 9 3.38 28 28 197 203 87 179 1.47 → Japanese hurler must show he isn't a one-year wonder.	Forecast: 15 10 4.43 33 33 203 210 84 164 1.45 → His '12 late-season swoon is a definite red flag.
42. Myers, Brett, Cle	'12 Hou/CWS 3 8 3.31 70 0 65.1 65 15 41 1.22	52. Santana, Johan, NYM '12 NYM 6 9 4.85 21 21 117 117 39 111 1.33
78 32, 6-4, 240, 12th	'11 Hou 7 14 4.46 34 33 216 226 57 160 1.31	75 34, 6-0, 210, 13th '11 Minors 0 0 1.80 2 2 5 5 0 5 1.00
Buyer beware	'10 Hou 14 8 3.14 33 33 223.2 212 66 180 1.24	Buyer beware '10 NYM 11 9 2.98 29 29 199 179 55 144 1.18
	Forecast: 9 13 4.09 30 30 211 219 63 178 1.34	Forecast: 13 11 3.50 28 28 180 183 51 168 1.30
	→ Now a starter again, he'll get K's but few wins.	→ Broke down in August with multiple health issues.
43. Samardzija, Jeff, ChC	'12 ChC 9 13 3.81 28 28 174.2 157 56 180 1.22	53. Cahill, Trevor, Ari '12 Ari 13 12 3.78 32 32 200 184 74 156 1.29
78 28, 6-5, 225, 6th	'11 ChC 8 4 2.97 75 0 88 64 50 87 1.30	75 25, 6-4, 220, 5th '11 Oak 12 14 4.16 34 34 207.2 214 82 147 1.43
Primed for a breakout	<u>'10 ChC 2 2 8.38 7 3 19.1 21 20 9 2.12</u>	10 Oak 18 8 2.97 30 30 196.2 155 63 118 1.11
	Forecast: 7 14 4.37 30 30 202 211 69 191 1.39 → The de facto staff ace has high K potential.	Forecast: 14 11 3.62 31 31 204 207 79 158 1.40 → Has averaged over 200 innings the last three years.
44. Sanchez, Anibal, Det	'12 Mia/Det 9 13 3.86 31 31 195.2 200 48 167 1.27	54. McAllister, Zach, Cle '12 Cle 6 8 4.24 22 22 125.1 133 38 110 1.36
78 29, 5-11, 205, 8th	'11 Fla 8 9 3.67 32 32 196.1 187 64 202 1.28	75 25, 6-6, 240, 3rd '11 Cle 0 1 6.11 4 4 17.2 26 7 14 1.87
	'10 Fla 13 12 3.55 32 32 195 192 70 157 1.34	Sleeper '10 Minors 9 12 5.29 27 27 149.2 185 45 99 1.54
	Forecast: 11 12 3.97 30 30 204 213 54 174 1.31	Forecast: 7 8 3.86 29 29 182 176 51 176 1.25
	→ After his big payday a drop-off may be inevitable.	→ The underrated McAllister may eat a lot of innings.
45. Santana, Ervin, KC	'12 LAA 9 13 5.16 30 30 178 165 61 133 1.27	55. Burnett, A.J., Pit '12 Pit 16 10 3.51 31 31 202.1 189 62 180 1.24
77 30, 6-2, 185, 9th	'11 LAA 11 12 3.38 33 33 228.2 207 72 178 1.22 '10 LAA 17 10 3.92 33 33 222.2 221 73 169 1.32	75 36, 6-4, 230, 15th '11 NYY 11 11 5.15 33 32 190.1 190 83 173 1.43 '10 NYY 10 15 5.26 33 33 186.2 204 78 145 1.51
	Forecast: 14 10 3.88 32 32 209 205 89 166 1.41	Forecast: 12 9 3.49 27 27 178 169 55 167 1.26
	→ He should improve but gives up far too many HR's.	→ Staff leader in wins, starts, innings and K's.
46. Nolasco, Ricky, Mia	'12 Mia 12 13 4.48 31 31 191 214 47 125 1.37	56. Harvey, Matt, NYM '12 NYM 3 5 2.73 10 10 59.1 42 26 70 1.15
77 30, 6-2, 215, 8th	'11 Fla 10 12 4.67 33 33 206 244 44 148 1.40	75 24, 6-4, 225, 2nd '11 Minors 13 5 3.32 26 26 135.2 125 47 156 1.27
	'10 Fla 14 9 4.51 26 26 157.2 169 33 147 1.28 Forecast: 15 15 4.12 34 34 227 234 56 149 1.28	Rising star '10 NCAA 8 3 3.09 14 14 96 80 35 102 1.20 Forecast: 9 6 3.02 27 27 161 151 47 178 1.23
	Forecast: 15 15 4.12 34 34 227 234 56 149 1.28 → Not really an ace, but he is here by default.	Forecast: 9 6 3.02 27 27 161 151 47 178 1.23 \rightarrow Has all the makings of an elite power pitcher.
47. Haren, Dan, Wsh	'12 LAA 12 13 4.33 30 30 176.2 190 38 142 1.29	57. Hanson, Tommy, LAA '12 Atl 13 10 4.48 31 31 174.2 183 71 161 1.45
76 32, 6-5, 215, 11th	'11 LAA 16 10 3.17 35 34 238.1 211 33 192 1.02	74 26, 6-6, 220, 5th '11 Atl 11 7 3.60 22 22 130 106 46 142 1.17
	'10 Ari/LAA 12 12 3.91 35 35 235 245 54 216 1.27	Sleeper '10 Atl 10 11 3.33 34 34 202.2 182 56 173 1.17
	Forecast: 14 9 3.67 28 28 184 186 42 166 1.24	Forecast: 13 8 3.76 29 29 177 176 78 172 1.44
	→ Solid veteran should provide experience and depth.	→ Can a switch to the AL turn Hanson around?
48. Beckett, Josh, LAD	'12 Bos/LAD 7 14 4.65 28 28 170.1 174 52 132 1.33	58. Minor, Mike, Atl '12 Atl 11 10 4.12 30 30 179.1 151 56 145 1.15
76 32, 6-5, 225, 13th	'11 Bos 13 7 2.89 30 30 193 146 52 175 1.03	T4 25, 6-4, 205, 4th '11 Atl 5 3 4.14 15 15 82.2 93 30 77 1.49
	'10 Bos 6 6 5.78 21 21 127.2 151 45 116 1.54	Sleeper '10 Atl 3 2 5.98 9 8 40.2 53 11 43 1.57
	Forecast: 13 10 3.79 30 30 190 188 65 169 1.33	Forecast: 12 8 3.51 29 29 182 161 61 159 1.22
	→ Can the former World Series MVP get it back?	→ Posted a 4-0 mark & 0.87 ERA in dazzling September.
49. Jackson, Edwin, ChC	'12 Wsh 10 11 4.03 31 31 189.2 173 58 168 1.22	59. Worley, Vance, Min '12 Phi 6 9 4.20 23 23 133 154 47 107 1.51
76 29, 6-3, 210, 11th	'11 CWS/StL 12 9 3.79 32 31 199.2 225 62 148 1.44	74 25, 6-2, 230, 4th '11 Phi 11 3 3.01 25 21 131.2 116 46 119 1.23 Buyer beware '10 Phi 1 1 1.38 5 2 13 8 4 12 0.92
	'10 Ari/CWS 10 12 4.47 32 32 209.1 214 78 181 1.39 Forecast: 10 13 4.36 30 30 196 190 67 177 1.31	Buyer beware '10 Phi 1 1 1.38 5 2 13 8 4 12 0.92 Forecast: 11 14 3.87 33 33 207 213 74 159 1.39
	\rightarrow A lock for 30 starts, 200 innings and 10 Wins.	→ Worley's new team should help but don't overrate.
50. Kuroda, Hiroki, NYY	'12 NYY 16 11 3.32 33 33 219.2 205 51 167 1.17	60. Sale, Chris, CWS '12 CWS 17 8 3.05 30 29 192 167 51 192 1.14
75 38, 6-1, 205, 6th	'11 LAD 13 16 3.07 32 32 202 196 49 161 1.21	74 24, 6-6, 180, 4th '11 CWS 2 2 2.79 58 0 71 52 27 79 1.11
	'10 LAD 11 13 3.39 31 31 196.1 180 48 159 1.16	Rising star '10 CWS 2 1 1.93 21 0 23.1 15 10 32 1.07
	Forecast: 12 13 3.53 32 32 209 210 55 154 1.27	Forecast: 16 9 3.38 30 30 173 167 51 156 1.26
	→ Kuroda should rack up K's but his age is a concern.	→ On the rise, but showed signs of late-'12 fatigue.

Rk. Name, team					0	00	ID			00		Rk. Name, team		14/		504	0	00	ID			00	
FV Age, Ht, Wt, Season 61. Rodriguez, Wandy, Pit	'12 Hou/Pit	W 12	12	ERA 3.76		GS 33	IP 205.2	н 205	BB 56	SO 139	WHIP 1.27	FV Age, Ht, Wt, Season 71. Jimenez, Ubaldo, Cle	'12 Cle	W	L 17	ERA 5.40		GS 31	IP 176.2	100	BB 95	SO 143	WHIP 1.61
74 34, 5-10, 195, 9th	'11 Hou		11	3.49	30	30	191	182	69	166	1.31	71 29, 6-5, 210, 8th	'11 Col/Cle	9 10	13	4.68		32	188.1	186	55 78	143	1.40
Sleeper	'10 Hou		12	3.60		32	195	183	68	178	1.29	Buyer beware	'10 Col	19	8	2.88		33	221.2	164	92	214	1.15
	Forecast:		11	3.64		32	210	213	60	148	1.30		Forecast:		15			27	177	166	83	165	1.41
	→ Eats inn	ings,	thou	ugh be	ware	his fa	alling K	rate.					→ Few star	ters	were	e wors	e dov	vn the	stretch	in 201	12.		
62. Liriano, Francisco, Pit	'12 Min/CW	S 6	12	5.34	34	28	156.2	143	87	167	1.47	72. Blanton, Joe, LAA	'12 Phi/LAD	10	13	4.71	31	30	191	207	34	166	1.26
73 29, 6-2, 215, 8th	'11 Min		10	5.09		24	134.1		75	112	1.49	71 32, 6-3, 235, 10th	'11 Phi	1	2		11	8	41.1	52	9	35	1.48
Buyer beware	'10 Min	14	10	3.62	31	31	191.2	184	58	201	1.26	, , ,	'10 Phi	9	6	4.82	29	28	175.2	206	43	134	1.42
	Forecast:	9	12	4.60	29	29	180	166	83	177	1.38		Forecast:	8	7	4.13	25	25	181	197	30	154	1.25
	→ His ERA	\ has	soar	red sin	ce th	e star	t of 201	1.					→ Could be	e the	top	No. 5	starte	er in th	e AL.				
63. Miley, Wade, Ari	'12 Ari	16	11	3.33	32	29	194.2	193	37	144	1.18	73. Hammel, Jason, Bal	'12 Bal	8	6	3.43	20	20	118	104	42	113	1.24
73 26, 6-0, 220, 3rd	'11 Ari	4	2	4.50	8	7	40	48	18	25	1.65	70 30, 6-6, 225, 8th	'11 Col	7	13	4.76	32	27	170.1	175	68	94	1.43
	'10 Minors		7				153	141	65	113	1.35		'10 Col	10	9			30		201	47	141	1.40
	Forecast:		10	3.59		30	198	196	43	138	1.21		Forecast:	10		3.58		26		164	66	156	1.35
	→ Won 16	gam	es in	his fir	st full	seas	on in 20	012.					→ Hammel	can	be g	good b	ut stil	l has	much to	prove).		
64. Morrow, Brandon, Tor	'12 Tor	10	7	2.96	21	21	124.2	98	41	108	1.11	74. Floyd, Gavin, CWS	'12 CWS	12	11	4.29	29	29	168	166	63	144	1.36
73 28, 6-3, 200, 7th	'11 Tor	11	11	4.72		30	179.1	162	69	203	1.29	70 30, 6-6, 235, 10th	'11 CWS	12	13	4.37	31	30	193.2	180	45	151	1.16
	'10 Tor	10	7	4.49		26	146.1	136	66	178	1.38		'10 CWS		13			31	187.1	199	58	151	1.37
	Forecast:	11		3.13			164 	145	78	170	1.36		Forecast:	10	9					192	73	150	1.42
	→ Morrow	gets	over	100Kec	DUt	can b	e aomir	iant.					→ Overlook	ed a	at tirr	ies, Fi	ογα ιε	s a so	lid starte	я г.			
65. Peavy, Jake, CWS	'12 CWS	11	12	3.37	32	32	219	191	49	194	1.10	75. Estrada, Marco, Mil	'12 Mil	5	7	3.64	29	23	138.1	129	29	143	1.14
73 31, 6-1, 195, 12th	'11 CWS	7	7	4.92	19	18	111.2	117	24	95	1.26	70 29, 5-11, 200, 6th	'11 Mil	4	8	4.08	43	7	92.2	83	29	88	1.21
Buyer beware	'10 CWS	7		4.63	17	17	107	98	34	93	1.23		'10 Mil	0	0	9.53	7	1	11.1	14	6	13	1.77
	Forecast:		13				182		43	154	1.16		Forecast:		11					161	43	159	1.24
	→ Still very	/ goo	d bu	t durat	oility i	s a bi	g issue	here.					→ First 30-s	start	sea	son ma	ау ра	int a t	better pio	:ture.			
66. Buchholz, Clay, Bos	'12 Bos	11	8	4.56	29	29	189.1	187	64	129	1.33	76. Chapman, Aroldis, Cin	'12 Cin	5	5	1.51	68	0	71.2	35	23	122	0.81
72 28, 6-3, 190, 7th	'11 Bos	6	3	3.48	14	14	82.2	76	31	60	1.29	70 25, 6-4, 200, 4th	'11 Cin	4	1	3.60		0	50	24	41	71	1.30
	'10 Bos	17				28	173.2	142	67	120	1.20	Rising star	'10 Cin	2		2.03		0	13.1	9	5	19	1.05
	Forecast: → A quality		12 ter, t					203 tist.	71	139	1.30		Forecast: → Brings lig	8 ghts-	4 ∙out :		22 om bi		143 to rotati		49	161	1.16
67. Garza, Matt, ChC	'12 ChC	5	7			18	103.2	90	32	96	1.18	77. Chacin, Jhoulys, Col	'12 Col	3	5				69	80	32		1.62
72 29, 6-4, 215, 8th Buyer beware	'11 ChC '10 TB		10 10		33		198 204.2	186 193	63 63	197 150	1.26 1.25	70 25, 6-3, 225, 5th Primed for a breakout	'11 Col '10 Col	۱۱ ۹	14 11	3.62 3.28				168 114	87 61	150 138	1.31 1.27
Bayor Sonaro	Forecast:			4.20				169			1.30			10		3.56			177				1.31
	→ Must pro						behind	him.					→ Must ste	p up	and	l becor	ne th	e unq) .		
68. Sabathia, CC, NYY	'12 NYY	15	6	3 38	28	28	200	184	44	197	1.14	78. Anderson, Brett, Oak	'12 Oak	4	2	2.57	6	6	35	29	7	25	1.03
72 32, 6-7, 290, 13th	'11 NYY	19	8		33		237.1			230	1.23	69 25, 6-4, 235, 5th	'11 Oak	3	6				83.1	86	25	61	
Buyer beware	'10 NYY	21	7	3.18	34	34	237.2	209	74	197	1.19		'10 Oak	7	6	2.80	19	19	112.1	112	22	75	1.19
	Forecast:	14	8	3.78	27	27	174	178	43	154	1.27		Forecast:	12	8	3.45	27	27	167	167	40	144	1.24
	→ Age, we	ar-ar	nd-te	ar and	an o	lder li	neup ar	re wor	ries.				→ Now that	t he's	s he	althy, t	he A's	s will r	ely on h	im.			
69. Maholm, Paul, Atl	'12 ChC/Atl	13	11	3.67	32	31	189	178	53	140	1.22	79. Miller, Shelby, StL	'12 StL	1	0	1.32	6	1	13.2	9	4	16	0.95
72 30, 6-2, 220, 9th	'11 Pit	6	14	3.66	26	26	162.1	160	50	97	1.29	69 22, 6-3, 195, 2nd	'11 Minors	11	6	2.77	25	25	139.2	112	53	170	1.18
Buyer beware	'10 Pit	9	15	5.10	32	32	185.1	228	62	102	1.56	NL ROY candidate	'10 Minors	7	5	3.62	24	24	104.1	97	33	140	1.25
	Forecast:							190			1.28		Forecast:			3.80			166			160	1.39
	→ Reliable	lefty	pos	ted a c	aree	r-best	t wins to	otal in :	2012				→ ROY cor	ntenc	der if	f he cra	acks f	the sta	arting ro	tation.			
70. Tillman, Chris, Bal	'12 Bal	9	3	2.93	15	15	86	66	24	66	1.05	80. Harrison, Matt, Tex	'12 Tex	18	11	3.29	32	32	213.1	210	59	133	1.26
71 24, 6-5, 210, 5th	'11 Bal	3	5				62	77	25	46	1.65	68 27, 6-4, 240, 6th	'11 Tex	14	9				185.2			126	1.28
Breakout player	'10 Bal	2					53.2	51	31	31	1.53		'10 Tex	3	2	4.71	37	6	78.1	80	39	46	1.52
	Forecast:			3.31				177		139	1.23					3.53			199		55	124	1.32
	→ He does	sn't ov	verp	ower b	ut Til	lman	is one t	o wato	:h.				→ Quality le	eft-h	ande	er prov	ides i	nning	s and w	ins.			



SP		
JP	Starting	pitchers

Rk. Name, team						~~	15					Rk. Name, team					~	~~	15			~~~	
FV Age, Ht, Wt, Season	'12 Mil	2	1	ERA 2.48	G 6	GS 5	1P 29	н 24	BB 11	23	WHIP 1.21	FV Age, Ht, Wt, Season	'12 Mil	W 3	 1	ERA 3.92		GS 7	IP 39	н 36	BB 14	so 41	WHIP 1.28
81. Peralta, Wily, Mil 68 23, 6-2, 240, 2nd	'11 Minors	2 11		2.40 3.17			29 150.2	24 127	59	23 157	1.21	91. Rogers, Mark, Mil 65 27, 6-2, 225, 3rd	'11 Minors	0	5	9.34		13	44.1	56	42	41	2.21
Primed for a breakout	'10 Minors	8	6	3.79				145	64	104	1.42	NL ROY candidate	'10 Mil	0	0	1.80	4	2	10	2	3	11	0.50
	Forecast:	13	-	3.74		28		171	90	153	1.57		Forecast:			3.38				144			1.34
	→ Strong o	debut	last	year h	as tea	m bra	ss exc	ited.					→ His seve	n sta	arts la	ast yea	ar put	him i	n the mi	ix.			
82. Turner, Jacob, Mia	'12 Det/Mia	2	5	4.42	10	10	55	50	16	36	1.20	92. Cashner, Andrew, SD	'12 SD	3	4	4.27	33	5	46.1	42	19	52	1.32
68 21, 6-5, 210, 3rd	'11 Det	0	1	8.53	3	3	12.2	17	4	8	1.66	64 26, 6-6, 200, 4th	'11 ChC	0	- 0	1.69	7	1	10.2	3	4	8	0.66
Sleeper	'10 Minors	6	5	3.28			115.1	106	23	102	1.12	Buyer beware	'10 ChC	2	6	4.80		0	54.1	55	30	50	1.56
	Forecast:	9	7		28			173	58	143	1.31		Forecast:	9	5	3.56	20	20		126			1.26
	→ High ho	pes f	or th	e Tiger	s' forn	ner top	o prosp	oect.					→ Talented	right	t-har	nder wi	ill get	a late	e start to	o '13.			
83. Correia, Kevin, Min	'12 Pit	12	11	4.21	32	28	171	176	46	89	1.30	93. Danks, John, CWS	'12 CWS	3	4	5.70	9	9	53.2	57	23	30	1.49
68 32, 6-3, 200, 11th	'11 Pit		11	4.79		26		175	40 39	77	1.30	64 27, 6-1, 215, 7th	12 CWS		12	4.33	27	27	170.1	182	23 46	135	1.49
<u> </u>	'10 SD		10	5.40		26		152	64	115	1.49	Buyer beware	'10 CWS	15		3.72			213	189	70	162	1.22
	Forecast:		11	5.01		31		229	70	137	1.47		Forecast:	8	8	4.60				152			1.20
	→ Correia	has h	nis m	noment	s but i	sn't a	fantas	y asse	ət.				→ Coming	off sł	noulo	ler sur	gery,	Dank	s is very	y risky	/.		
84. Milone, Tommy, Oak	'12 Oak	12	10	3.74	31	31	190	207	36	137	1.28	94. Davis, Wade, KC	'12 TB	3	0	2.43	54	0	70.1	48	29	87	1.09
68 26, 6-0, 205, 3rd	12 Oak '11 Wsh	13		3.74 3.81	5	5	26	207	30 4	157	1.20	94. Davis, wade, KC 64 27, 6-5, 225, 5th	'11 TB		0 10	2.43 4.45		29	184	40 190		07 105	1.38
20 , 00, 200, 010	'10 Minors	12		2.85		27		161	23	155	1.16	Sleeper	'10 TB			4.07		29		165		113	1.35
	Forecast:			4.08		30		210	43		1.30		Forecast:			4.31				197			1.42
	→ Makes t	the m	ost c	of his w	eapor	ns and	is a tr	ue ga	mer.				→ A fresh s	tart v	will h	elp bu	t he'll	be w	ins-limit	ed.			
85. Santiago, Hector, CWS	'12 CWS	4	1	3.33	42	4	70.1	54	40	79	1.34	95. Lohse, Kyle, FA	'12 StL	16	3	2.86	33	33	211	192	38	143	1.09
68 25, 6-0, 210, 3rd	'11 CWS	0	-	0.00	2	0	5.1	1	1	2	0.38	64 34, 6-2, 210, 13th	'11 StL	14	8	3.39		30	188.1				1.17
Sleeper	'10 Minors	4		4.15		1	60.2	63	19	61	1.35		'10 StL	4	8	6.55			92	129	35	54	1.78
	Forecast:	7	9	3.09	25	25	166	163	83	156	1.48		Forecast:	10	14	4.76	30	30	189	223	44	126	1.41
	→ Screwba	aller i	is no	w a sta	arter. ⊢	le's on	ne to w	atch.					→ Veteran	turne	ed th	ings ar	ound	with	the Caro	dinals			
86. Vargas, Jason, LAA	'12 Sea	14	11	3.85	33	33 2	217.1	201	55	141	1.18	96. McDonald, James, Pit	'12 Pit	12	8	4.21	30	29	171	147	69	151	1.26
67 30, 6-0, 215, 8th	'11 Sea		13	4.25		32	201	205	59	131	1.31	64 28, 6-4, 205, 6th	'11 Pit	9	9	4.21	31			176	78	142	1.49
	'10 Sea	9	12	3.78	31	31 1	192.2	187	54	116	1.25	Buyer beware	'10 LAD/Pit	4	6	4.02	15	12	71.2	70	29	68	1.38
	Forecast:			4.25		30	197	210	51	130	1.32		Forecast:		13	4.69				165		145	1.42
	→ Will leav	ving S	Safeo	co Field	d hurt	him?							→ Terrible :	seco	nd h	alf rais	es qu	iestio	ns this s	pring.			
87. Richard, Clayton, SD	'12 SD	14	14	3.99	33	33 2	218.2	228	42	107	1.23	97. Wheeler, Zack, NYM	'12 Minors	12	8	3.26	25	25	149	115	59	148	1.17
66 29, 6-5, 245, 6th	'11 SD	5	9	3.88	18	18	99.2	104	38	53	1.42	64 22, 6-4, 185, 1st	'11 Minors	9	7	3.52	22	22	115	100	52	129	1.32
	'10 SD	14	9		33		201.2		78		1.41	NL ROY candidate	'10 Minors	3	3	3.99			58.2	47	38	70	1.45
	Forecast:							217		112	1.30		Forecast:			3.30			142			140	1.30
	→ Left-han	ided :	starte	er mak	es the	most	of his	ability					→ Deserve	said	ong i	ook in	camp	d tor a	rotation	1 spot			
88. Ogando, Alexi, Tex	'12 Tex	2	0	3.27	58	1	66	49	17	66	1.00	98. Buehrle, Mark, Tor	'12 Mia	13	13	3.74	31	31	202.1	197	40	125	1.17
66 29, 6-4, 195, 4th	'11 Tex	13	8	3.51	31	29	169	149	43	126	1.14	64 34, 6-2, 245, 14th	'11 CWS	13	9	3.59	31	31	205.1		45	109	1.30
Sleeper	'10 Tex			1.30		0	41.2	31	16		1.13		'10 CWS			4.28			210.1		49	99	1.40
	Forecast:		10		22		154		39	148	1.24		Forecast:	10		4.75			197			119	1.38
	→ Versatile	e Oga	ando	will try	starti	ng this	seas	on.					→ Isn't a po	ower	pitci	ier but	neip	s in E	RA and	WHIF			
89. Guthrie, Jeremy, KC	'12 Col/KC	8	12	4.76	33	29 1	181.2	206	50		1.41	99. Romero, Ricky, Tor	'12 Tor	9	14	5.77	32	32	181	198	105	124	1.67
66 33, 6-1, 205, 10th	'11 Bal		17		34			213			1.34	64 28, 6-0, 220, 5th	'11 Tor	15		2.92			225				1.14
Buyer beware	'10 Bal		14		32		209.1				1.16	Sleeper	'10 Tor	14		3.73			210			174	
	Forecast: → Soft-tos:			5.21 irie is a						133	1.36		Forecast: → His lesse			4.16 d new				181 wonde		136	1.51
		Ŭ																Ŭ	-				
90. Arroyo, Bronson, Cin	'12 Cin	12	10	3.74	32	32	202	209	35	129	1.21	100. McCarthy, Brandon, Ari	'12 Oak	8	6	3.24	18	18	111	115	24	73	1.25
65 36, 6-4, 195, 14th	'11 Cin	9	12	5.07	32	32	199	227	45	108	1.37	63 29, 6-7, 200, 8th	'11 Oak	9	9	3.32	25	25	170.2	168	25	123	1.13
Buyer beware	'10 Cin			3.88			215.2				1.15		'10 Minors	4		3.36			56.1	51	11		1.10
	Forecast:			4.88				213	43	133	1.35		Forecast:			3.51			159			121	1.22
	→ High-kic	cking	right	-hande	er gets	by on	guile.						→ Scary sk	ull in	jury	appea	rs to	be be	hind hin	n now			



SP		
	Starting	pitchers

Rk. Name, team					0	~~	10			~~		Rk. Name, team						~~~	15			~~	
101. Pomeranz, Drew, Col	'12 Col	W 2	 9	ERA 4.93	G 22	GS 22	IP 96.2	н 97	BB 46	SO 83	WHIP	FV Age, Ht, Wt, Season	'12 KC	W	16	ERA		GS	IP 185.1	н 202	BB 61		WHIP
63 24, 6-5, 240, 3rd	'11 Col	2	9 1	4.93 5.40	4	4	90.2 18.1	97 19	40 5	o3 13	1.48 1.31	111. Hochevar, Luke, KC 61 29, 6-5, 220, 7th	12 KC '11 KC	8 11	16 11	5.73 4.68	32 31	32 31	105.1	202 192	62	144 128	1.42 1.28
Sleeper	'10 NCAA	9	2	2.23	16	16	100.2	71	49	139	1.19	Buyer beware	'10 KC	6	6	4.81	18	17	103	110	37	76	1.43
oleoper	Forecast:	-	10	3.89	28	28	155	145	54	133	1.28	Duyer beware	Forecast:		11			26	168	190	49	123	1.42
	→ Talented								3.				→ Is he get										
102. Marcum, Shaun, NYM	'12 Mil	7	4	3.70	21	21	124	116	41	109	1.27	112. Narveson, Chris, Mil	'12 Mil	1	1	7.00	2	2	9	10	4	5	1.56
63 31, 6-0, 195, 8th	'11 Mil	13	7	3.54	33	33	200.2		57	158	1.16	60 31, 6-3, 205, 6th	'11 Mil	11	8	4.45		28	161.2	160	65	126	1.39
	'10 Tor	13	8	3.64	31	31	195.1	181	43	165	1.15		'10 Mil	12	9	4.99			167.2	172	59	137	1.38
	Forecast:	8	11			27	159	160		133	1.43		Forecast:	11	10	3.69		26		162	60	117	1.42
	→ Free age	ent p	ickup	o adds	deptł	n and	l experie	ence.					→ On the c	ome	back	k trail fi	om s	should	der surge	ery.			
103. Lyles, Jordan, Hou	'12 Hou	5	12	5.09	25	25	141.1	159	42	99	1.42	113. Detwiler, Ross, Wsh	'12 Wsh	10	8	3.40	33	27	164.1	149	52	105	1.22
62 22, 6-4, 215, 3rd	'11 Hou	2	8	5.36	20	15	94	107	26	67	1.41	60 27, 6-5, 190, 6th	'11 Wsh	4	5	3.00	15	10	66	63	20	41	1.26
Sleeper	'10 Minors	7	12	3.57	27	26	158.2	181	46	137	1.43	Sleeper	'10 Wsh	1	3	4.25	8	5	29.2	34	14	17	1.62
	Forecast:	7	9	4.45	26	26	164	170	49	129	1.34		Forecast:	9	6	3.66	25	25	155	161	56	117	1.40
	→ Has stru	iggle	d in t	the big	s but	may	put it to	gethei	r.				→ Lanky le	fty is	a lo	ck for	the V	Vashii	ngton ro	tation.			
104. Niemann, Jeff, TB	'12 TB	2	3	3.08	8	8	38	30	12	34	1.11	114. Gonzalez, Miguel, Bal	'12 Bal	9	4	3.25	18	15	105.1	92	35	77	1.21
62 30, 6-9, 285, 6th	'11 TB	11	7	4.06	23	23	135.1	131	37	105	1.24	60 28, 6-1, 170, 2nd	'11 Minors	0	7	5.40	18	9	56.2	62	23	54	1.50
Buyer beware	'10 TB	12	8	4.39	30	29	174.1	159	61	131	1.26	Sleeper	'10 Minors	6	4	4.54		16	73.1	82	18	47	1.36
	Forecast: → Big Nien	7 nann			23 stuff b		148 an he sta	143 ay hea	87 althy?	140	1.55		Forecast: → While no		10 mina	3.85 Int Gor			159 quality :	170 starter	69	113	1.50
105. Humber, Philip, Hou	'12 CWS	5	5	6.44	26	16	102	113	44	85	1.54	115. Garcia, Jaime, StL	'12 StL	7	7	3.92		20	121.2	136	30	98	1.36
62 30, 6-3, 210, 8th	'11 CWS	9	9	3.75	28	26	163	151	41	116	1.18	60 26, 6-2, 215, 5th	'11 StL	13	7			32	194.2	207	50	156	1.32
	'10 KC	2	1	4.15	8	1	21.2	22	7	16	1.34		'10 StL	13	8	2.70			163.1	151	64	132	1.32
	Forecast: → Proved I		12 o-hit		30 ist ye	30 ar. H	179 e'll help	191 here.	68	124	1.45		Forecast: → Can be f	10 fragil	6 e bu	3.56 t excel		25 when	149 healthy.	155	41	113	1.32
106. Gee, Dillon, NYM	'12 NYM	6	7	4.10	17	17	109.2	108	29	97	1.25	116. Vogelsong, Ryan, SF	'12 SF	14	9	3.37	31	31	189.2	171	62	158	1.23
61 26, 6-1, 205, 4th	'11 NYM	13	6	4.10		27	160.2	150	71	114	1.23	59 35, 6-4, 215, 9th	'11 SF	14	3 7				179.2		61	139	1.25
Buyer beware	'10 NYM		2	2.18	5	5	33	25	15	17	1.21	Buyer beware	'10 Minors	3		4.81		14	95.1	107		110	1.77
	Forecast:	7		4.29	25	25	153	160	40	129	1.31		Forecast:	6	10	4.14		24	163	188	51	122	1.47
	→ Was on	a rol	l last	year u	intil hi	is blo	od clot	scare.					→ Probably	y Sar	n Fra	incisco							
107. Saunders, Joe, Sea	'12 Ari/Bal	9	13	4.07	28	28	174.2	195	39	112	1.34	117. Fernandez, Jose D., Mia	'12 Minors	14	1	1.75	25	25	134	89	35	158	0.93
61 31, 6-3, 210, 9th	'11 Ari	12	13	3.69	33	33	212	210	67	108	1.31	59 20, 6-3, 215, 1st	'11 Minors	0	1	10.39	2	2	4.1	5	4	7	2.08
	'10 LAA/Ari	9	17	4.47	33	33	203.1	232	64	114	1.46	NL ROY candidate	'11 HS	13	1	1.35	16	16	93	51	21	134	0.77
	Forecast:			4.43				212	45	116	1.37		Forecast:			3.52				128	38	125	1.25
	→ Lefty ver	t repl	aces	s Jasor	n Varg	jas ir	the rot	ation.					→ Elite pro:	spec	t ble	w 'em	awa	y in A	ball.				
108. Villanueva, Carlos, ChC	'12 Tor	7	7	4.16	38	16	125.1	113	46	122	1.27	118. Phelps, David, NYY	'12 NYY	4	4	3.34	33	11	99.2	81	38	96	1.19
61 29, 6-2, 235, 8th	'11 Tor	6	4	4.04	33	13	107	103	32	68	1.26	59 26, 6-2, 200, 2nd	'11 Minors	7	7	2.99	20	20	114.1	119	27	95	1.28
	'10 Mil	2	0	4.61	50	0	52.2	48	22	67	1.33	Super sleeper	'10 Minors	10	2	2.50	26	25	158.2	139	36	141	1.10
	Forecast:		10					143	61	134	1.36		Forecast:			3.23				126		121	1.30
	→ Ex-Jay,	Brew	/er ad	dds qu	ality c	depth	to rotat	ion.					→ Phelps b	oring	san	ice mi	k of c	contro	l and K	ability.			
109. Alvarez, Henderson, Mia	'12 Tor	9	14		31		187.1		54	79	1.44	119. De la Rosa, Jorge, Col	'12 Col	0	2	9.28	3	3	10.2	17	2	6	1.78
61 22, 6-1, 210, 3rd	'11 Tor	1		3.53	10		63.2	64	8	40	1.13	59 31, 6-1, 220, 10th	'11 Col	5	2	3.51		10	59	48	22	52	1.19
	'10 Minors		7				112.1		27	78	1.46		'10 Col	8		4.22			121.2			113	1.32
	Forecast: → Will reap			4.41 efits of				219	62	109	1.42		Forecast: → Surgery	9 is be		4.03 I him s				119 lose.	63	123	1.36
110. Harrell, Lucas, Hou 61 27, 6-2, 210, 4th	'12 Hou '11 CWS/Ho		11 2	3.76 4.50	32 9	32 2	193.2 18	185 23	78 8	140 15	1.36 1.72	120. Griffin, A.J., Oak 58 25, 6-5, 230, 2nd	'12 Oak '11 Minors	7 11	1 7	3.06 3.47		15 27	82.1 160.2	74 145	19 32	64 156	1.13 1.10
<u>UI</u> 21, 0-2, 210, 401	11 CWS/HC	50 U 1			9 8	2	24	23 34	8 17	15	2.13	JU 20, 0-0, 200, 200	'10 Minors	1					26.1	145 15	32 7	33	0.84
	Forecast:			4.00				201			1.56		Forecast:	6					20.1 150				1.25
	→ Unheral												→ Came fro										
	. c.morun				, 11								. camo in				, .,	1					



SP		
GP	Starting	pitchers

Rk. Name, team									Rk. Name, team											
FV Age, Ht, Wt, Season	W			IP	Н	BB		WHIP	FV Age, Ht, Wt, Season		W	L	ERA		GS	IP	Н	BB		WHIP
121. Dempster, Ryan, Bos	'12 ChC/Tex 12			173		52	153	1.20	131. Porcello, Rick, Det	'12 Det		12	4.59		31	176.1	226	44	107	1.53
58 35, 6-2, 215, 16th		14 4.80		202.1	211	82	191	1.45	56 24, 6-5, 200, 5th	'11 Det	14	9	4.75				210	46	104	1.41
Buyer beware	'10 ChC 15	12 3.85 10 3.98		215.1 147	198 155	86 52	208 111	1.32 1.41		'10 Det	10 9	12 8	4.92 3.60	27 24		162.2 155	188 167	38 39	84 95	1.39 1.33
	Forecast: 11 → He'll get K's						TH	1.41		Forecast: → No pitch								28	90	1.55
	, in gener												- J+							
122. LeBlanc, Wade, Mia	'12 Mia 2	5 3.67	25 9	68.2	71	19	43	1.31	132. Hudson, Tim, Atl	'12 Atl	16	7	3.62	28	28	179	168	48	102	1.21
58 28, 6-2, 215, 6th	'11 SD 5	6 4.63	14 14	79.2	84	28	51	1.41	56 37, 6-1, 175, 15th	'11 Atl	16	10	3.22	33	33	215	189	56	158	1.14
	'10 SD 8	12 4.25	26 25	146	157	51	110	1.42	Buyer beware	'10 Atl	17	9	2.83	34	34	228.2	189	74	139	1.15
	Forecast: 5			144	150	42	119	1.33		Forecast:		15	4.55			166	183	54	96	1.43
	→ Makes the n	lost of his t	oorderline	stuff.						→ The perf	ect v	eter	an anc	hor fo	or the	young i	rotatio	n.		
123. Marquis, Jason, SD	'12 Min/SD 8	11 5.22	22 22	127.2	146	42	91	1.47	133. Wood, Travis, ChC	'12 ChC	6	13	4.27	26	26	156	133	54	119	1.20
58 34, 6-1, 220, 14th	'11 Wsh/Ari 8			132		43	76	1.49	55 26, 5-11, 175, 4th	'11 Cin	6	6	4.84	22		106	118	40	76	1.49
Buyer beware	'10 Wsh 2	9 6.60	13 13	58.2	76	24	31	1.70		'10 Cin	5	4	3.51	17	17	102.2	85	26	86	1.08
	Forecast: 7	14 5.33	26 26	179	213	67	116	1.56		Forecast:	7	5	3.40	21	21	135	129	41	103	1.26
	→ Veteran inni	ngs eater d	oesn't hav	/e much	left.					→ Slightly-	built	lefty	pitcheo	d wel	l in Se	eptembe	ər.			
124 Smulu Drow Dat	'12 Det 4	3 300	22 40	00.4	0.5	22	04	1.07		101 00	F	4	2 4 4	0	0	10 0	26	10	24	1 1 2
124. Smyly, Drew, Det 58 23, 6-3, 190, 2nd	'12 Det 4 '11 Minors 11			99.1 126	93 103	33 36	94 130	1.27 1.10	134. Lilly, Ted, LAD	'12 LAD '11 LAD	5 12	1 14	3.14 3.97	8 33	8 33	48.2 192.2	36 172	19 51	31 158	1.13 1.16
_30 23, 0-3, 190, 200	'10 NCAA 9			120	85	36	130 114	1.10	Buyer beware	'10 ChC/LA		14	3.62		30	192.2	165	51 44	156	1.08
	Forecast: 10			140		57	115	1.47	Dayer beware	Forecast:	6	5	3.29	20	20	134	135	46	108	1.35
	→ Overall Smy									→ Age, sho										
	140.5					- 4	407						0.54		07	470				
125. Doubront, Felix, Bos 57 25, 6-2, 165, 4th	'12 Bos 11 '11 Bos 0	10 4.86 0 6.10		161 10.1	162 12	71 8	167 6	1.45 1.94	135. Diamond, Scott, Min 55 26, 6-3, 220, 3rd	'12 Min '11 Min	12 1		3.54 5.08	27 7		173 39	184 51	31 17	90 19	1.24 1.74
Sleeper	'10 Bos 2			25	27	0 10	23	1.94	Sleeper	'10 Minors	8	7				158.2	166	54	123	1.74
Sieepei		11 5.13		144	167	65		1.40	Sieepei	Forecast:	10	8	3.78		23	150.2	154	27	86	1.39
	→ Doubront ha				hings (→ May be										
100 Bandarman Jaramy Saa	·12 -	Did Nat	Dlav						126 Dettitte Andri NVV	210 NIXX	F	4	0.07	10	10	75 1	65	21	69	1 1 4
126. Bonderman, Jeremy, Sea	12 - '11 -	Did Not Did Not							136. Pettitte, Andy, NYY 55 40, 6-5, 225, 18th	'12 NYY '11 -	5		2.87 Did Not		IZ	75.1	00	21	09	1.14
Super sleeper		10 5.53		171	187	60	112	1.44	Buyer beware	'10 NYY	11		3.28		21	129	123	41	101	1.27
			22 22		162		108	1.35		Forecast:			4.84				167			1.48
	→ Former Tige	r is attempt	ting a com	eback in	n 2013.					→ He's a g	reat	one	but hov	w mu	ch do	es he h	ave le	eft?		
127. Colon, Bartolo, Oak	'12 Oak 10	9 3.43	24 24	152.1	161	23	01	1.21	137. Lackey, John, Bos	'12 Bos			Did Not	Play -	Iniur					
57 39, 5-11, 265, 16th			29 26		172				55 34, 6-6, 245, 11th	'11 Bos	12		6.41		,	160	203	56	108	1.62
Buyer beware	·10 -	Did Not							Buyer beware	'10 Bos			4.40			215		72	156	1.42
	Forecast: 7	6 4.65	22 22	147	155	34	108	1.29		Forecast:	9	7	4.15	22	22	154	170	59	97	1.49
	→ Veteran will	start the ye	ar on the	suspend	led list.					→ Coming	off T	omm	iy John	surg	gery a	t 34, he	's a ris	sk.		
128. Kluber, Corey, Cle	'12 Cle 2	5 5.14	12 12	63	76	18	54	1.49	138. Westbrook, Jake, StL	'12 StL	12	11	3.97	28	28	174.2	101	50	106	1.39
56 26, 6-4, 215, 3rd		0 8.31		63 4.1	6	3	54 5	2.08	54 35, 6-3, 210, 13th	12 SIL '11 StL	13		3.97 4.66			174.2			106	1.59
20, 01, 210, 010	'10 Minors 9		29 28	160		56	165	1.41	<u> </u>	'10 Cle/StL			4.22			202.2		68	128	1.34
	Forecast: 7				143	31	117			Forecast:			4.47			163		45		1.44
	→ Kluber has a	a good arm	but needs	s to lowe	r his E	RA.				→ Durable	vet i	s usi	ually ar	ound	I the 1	10-win m	nark.			
120 Ouintana lago CWC	110 CIMC 6	6 2 76	05 00	126.1	140	40	01	1.25	120 Found: Nother Min	10 LAD/Mie		12	4 20		20	110.1	122	47	70	1 5 1
129. Quintana, Jose, CWS 56 24, 6-0, 215, 2nd	'12 CWS 6 '11 Minors 10			136.1 102		42 28	81 88	1.35 1.12	139. Eovaldi, Nathan, Mia	'12 LAD/Mia '11 LAD	1 4	13	4.30 3.63		22 6	119.1 34.2	28	47 20	78 23	1.51 1.38
<u> </u>		2 2.91		38.2		20 18	00 44	1.12	23, 0-2, 213, 310	'10 Minors	4		3.63 4.30			54.∠ 98.1		20 37		1.30
	Forecast: 10				163	52		1.37		Forecast:			4.68				174			1.57
	→ Can pitch bu									→ Innings										
	140.05				100							4.5	0 - 1			10	16-		16-	
130. Zito, Barry, SF			32 32				114		140. Fiers, Michael, Mil	'12 Mil			3.74			127.2				1.26
56 34, 6-2, 205, 14th	'11 SF 3			53.2		24	32 150	1.40	54 27, 6-3, 195, 3rd	'11 Mil '10 Minoro	0	0	0.00	2	0	2 125	2	3	120	2.50
Buyer beware		14 4.15 14 4.91	34 33 30 30		184 202	84 73	150 103	1.34		'10 Minors Forecast:	5	9 11	3.53 5.05			125 123	106 139	32 42	130 120	1.10 1.47
	→ Rediscovere						103	1.30		→ Second									120	1.47
	- 10013007816	a ora giory	010 20	- 203130						2 0000HU	Juny						55436			



SP		
	Starting	pitchers

Rk. Name, team	W I FDA O OO ID ''		Rk. Name, team		
FV Age, Ht, Wt, Season 141. Lannan, John, Phi		BB SO WHIP 14 17 1.44	FV Age, Ht, Wt, Season 151. Gibson, Kyle, Min	W L ERA G GS IP H BB SO WH '12 Minors 0 2 4.13 13 11 28.1 26 6 33 1.	.13
53 28, 6-4, 235, 7th		76 106 1.46	50 25, 6-6, 210, 1st		.43
		49 71 1.56	Primed for a breakout		.15
	Forecast: 8 8 3.63 23 23 139 145	54 94 1.43		Forecast: 6 6 4.42 17 17 110 108 24 93 1.	.20
	\rightarrow Phased out by Washington, now poised for reven	ge.		\rightarrow Gibson has a lot of talent but may be a bit raw.	
142. Baker, Scott, ChC	'12 Minors 0 0 54.55 1 1 0.1 2	0 0 6.06	152. Francis, Jeff, Col	'12 Col 6 7 5.58 24 24 113 145 22 76 1.	.48
53 31, 6-4, 215, 8th		32 123 1.17	49 32, 6-5, 220, 9th		.44
Sleeper		43 148 1.34	<u></u> 01, 0 0, 220, 001		.36
	Forecast: 6 7 3.39 20 20 122 119	37 101 1.28		Forecast: 7 8 4.81 22 22 129 132 28 82 1.	.24
	\rightarrow Cubs roll the dice on his rebuilt elbow.			\rightarrow Veteran Rockie should be in the No. 5 starter mix.	
143. Pelfrey, Mike, Min	'12 NYM 0 0 2.29 3 3 19.2 24	4 13 1.42	153. Cobb, Alex, TB	'12 TB 11 9 4.03 23 23 136.1 130 40 106 1.	.25
52 29, 6-7, 250, 8th		65 105 1.47	49 25, 6-2, 195, 3rd		.23
Buyer beware		68 113 1.38	Sleeper		.30
	Forecast: 6 7 4.81 20 20 144 163	43 96 1.43		Forecast: 6 9 4.09 30 17 121 143 46 94 1.	.56
	→ Motivated righty is coming off Tommy John surger	y.		\rightarrow Cobb wasn't great in 2012 but he should improve.	
144. Kendrick, Kyle, Phi	'12 Phi 11 12 3.90 37 25 159.1 154	49 116 1.27	154. Odorizzi, Jake, TB	'12 KC 0 1 4.91 2 2 7.1 8 4 4 1.	.64
52 28, 6-3, 210, 7th		30 59 1.22	49 23, 6-2, 185, 2nd		.21
		49 84 1.37	Super sleeper		.15
	Forecast: 7 15 4.25 25 25 146 177	44 97 1.51		Forecast: 6 3 3.35 15 15 110 112 68 95 1.	.64
	→ Effective swingman had brilliant second half.			→ Faces major competition for starts but is a talent.	
145. Nova, Ivan, NYY	'12 NYY 12 8 5.02 28 28 170.1 194	56 153 1.47	155. Morales, Franklin, Bos	'12 Bos 3 4 3.77 37 9 76.1 64 30 76 1.	.23
52 26, 6-4, 225, 4th		57 98 1.33	48 27, 6-0, 210, 7th		.27
Buyer beware	'10 NYY 1 2 4.50 10 7 42 44	17 26 1.45	Sleeper	'10 Col 0 4 6.28 35 0 28.2 28 24 27 1.	.81
	Forecast: 7 7 5.30 20 20 124 150	50 109 1.61		Forecast: 5 8 3.97 23 15 111 115 65 96 1.	.62
	→ Has promise but was dreadful post-All-Star break			→ Has definite sleeper appeal if used as a starter.	
146. Corbin, Patrick, Ari	'12 Ari 6 8 4.54 22 17 107 117	25 86 1.33	156. Nicasio, Juan, Col	'12 Col 2 3 5.28 11 11 58 72 22 54 1.	.62
51 23, 6-2, 185, 2nd	'11 Minors 9 8 4.21 26 26 160.1 172	40 142 1.32	45 26, 6-3, 230, 3rd	'11 Col 4 4 4.14 13 13 71.2 73 18 58 1.	.27
Sleeper		37 136 1.13	Super sleeper		.22
	Forecast: 7 6 3.78 25 17 119 123 → Versatile left-hander has rotation competition.	32 95 1.30		Forecast: 6 6 4.77 17 17 100 113 46 88 1. → Talented, but he hasn't been able to stay healthy.	.59
				· · · · ·	
147. Hultzen, Danny, Sea	'12 Minors 9 7 3.05 25 25 124 87	75 136 1.31	157. Young, Chris, FA	'12 NYM 4 9 4.15 20 20 115 119 36 80 1.	.35
51 23, 6-3, 200, 1st		23 165 0.84	45 33, 6-10, 260, 10th		.96
AL ROY candidate		24 123 0.93			.05
	Forecast: 4 4.59 12 12 96 88 → Swing-and-miss lefty must show big-league control	73 123 1.68		Forecast: 6 3 3.74 16 16 101 106 32 77 1. → Mammoth righty must get healthy to be a factor.	.37
		JI.			
148. Beavan, Blake, Sea	'12 Sea 11 11 4.43 26 26 152.1 168	24 67 1.26	158. Teheran, Julio, Atl	'12 Atl 0 0 5.68 2 1 6.1 5 1 5 0.	.95
51 24, 6-7, 240, 3rd	'11 Sea 5 6 4.27 15 15 97 106	15 42 1.25	45 22, 6-2, 175, 3rd	'11 Atl 1 1 5.03 5 3 19.2 21 8 10 1.	.47
		21 101 1.16	Rookie to watch		.04
		31 75 1.28		Forecast: 4 4 3.60 15 12 90 86 38 87 1.	.38
	→ Tall righty must show more to stay in the rotation.			→ Atlanta's No. 1 prospect appears to be ready.	
149. Lewis, Colby, Tex	'12 Tex 6 6 3.43 16 16 105 99	14 93 1.08	159. Bauer, Trevor, Cle	'12 Ari 1 2 6.06 4 4 16.1 14 13 17 1.	.65
50 33, 6-4, 230, 9th	'11 Tex 14 10 4.40 32 32 200.1 187	56 169 1.21	44 22, 6-1, 185, 2nd	'11 Minors 1 2 5.96 7 7 25.2 27 12 43 1.	.52
Buyer beware		65 196 1.19	Primed for a breakout	'11 NCAA 13 2 1.25 16 16 136.2 73 36 203 0.	.80
	Forecast: 4 7 4.13 15 15 120 126 \rightarrow Veteran righty should be ready to pitch by June.	28 95 1.28		Forecast: 2 2 4.13 14 14 85 86 46 92 1. → Has ace stuff but struggled a lot in the NL in '12.	.55
150. Kelly, Casey, SD	'12 SD 2 3 6.21 6 6 29 39	10 26 1.69	160. Ryu, Hyun-Jin, LAD	'12 Korea 9 9 2.66 27 27 182.2 153 46 210 1.	.09
50 23, 6-3, 195, 2nd	'11 Minors 11 6 3.98 27 27 142.1 153	46 105 1.40	43 26, 6-2, 215, 1st	'11 Korea 11 7 3.36 24 18 126 101 38 128 1.	.10
NL ROY candidate		35 81 1.61	Rookie to watch		.01
		46 98 1.48		Forecast: 3 6 4.44 14 14 77 69 26 88 1.	.23
	→ The Pads need Kelly to make a quick transition.			→ Can the ballyhooed Korean make an instant impact?	



SP		
JP	Starting	pitchers

Rk. Name, team												Rk. Name, team											
FV Age, Ht, Wt, Season		W	L	ERA	G	GS	IP	Н	BB	SO	WHIP	FV Age, Ht, Wt, Season		W	L	ERA	G	GS	IP	Н	BB	SO	WHIP
161. Straily, Dan, Oak	'12 Oak	2	1	3.89	7	7	39.1	36	16	32	1.32	171. Billingsley, Chad, LAD	'12 LAD	10	9	3.55	25	25	149.2	148	45	128	1.29
43 24, 6-2, 215, 2nd	'11 Minors	11	9	3.87	28	26	160.2	160	40	154	1.24	41 28, 6-1, 240, 8th	'11 LAD	11	11	4.21	32	32	188	189	84	152	1.45
Rookie to watch	'10 Minors	10	7	4.32		28	148	138	61	149	1.34	Buyer beware	'10 LAD		11	3.57		31	191.2	176	69	171	1.28
	Forecast:	4	5	3.56			86	79	32	77	1.29		Forecast:	5	6	4.13		16	85	90	38	71	1.51
	→ Oakland	d has	high	hopes	s for t	he 24	-year-o	ld righ	ity.				→ May hav	e to	pitch	throu	gh pa	ain thr	oughout	2013			
162. Chen, Bruce, KC	'12 KC	11	14	5.07	34	34	191.2	215	47	140	1.37	172. Arrieta, Jake, Bal	'12 Bal	3	9	6.20	24	18	114.2	100	35	109	1.37
43 35, 6-2, 210, 15th	'11 KC	12	8	3.77		25	151.2	152	50	97	1.30	40 27, 6-4, 225, 4th	'11 Bal	10	8	5.05		22	114.2	115	59	93	1.46
43 33, 0-2, 210, 1301	'10 KC	12	7	4.17		23	140.1	136	57	98	1.30	40 27, 0-4, 223, 401	'10 Bal	6	6	4.66		18	100.1	106	48	52	1.40
	Forecast:	6	3	5.00		5	90	101	33	76	1.49		Forecast:	4	3	4.00		6	66	60	21	72	1.33
	→ Keep Cl										1.45		→ Was goo								21	12	1.20
													5.5		r	, -							
163. Archer, Chris, TB	'12 TB	1	3	4.60	6	4	29.1	23	13	36	1.23	173. Beachy, Brandon, Atl	'12 Atl	5	5	2.00	13	13	81	49	29	68	0.96
43 24, 6-3, 200, 2nd	'11 Minors	9	7	4.09	27	27	147.1	147	86	130	1.58	39 26, 6-3, 215, 4th	'11 Atl	7	3	3.68	25	25	141.2	125	46	169	1.21
Rookie to watch	'10 Minors	15	3	2.34		27	142.1	102	65	149	1.17		'10 Atl	0	2	3.00		3	15	16	7	15	1.53
	Forecast:	5		2.95		5	61	51	27	76	1.28		Forecast:	4	1	3.21		13	70	50	20	61	1.00
	→ Has ace	e qual	lities	and is	in the	e star	ting mix	ζ.					→ Tommy 、	John	surg	gery re	hab j	orocee	eding on	sche	dule.		
164. Jurrjens, Jair, Bal	'12 Atl	3	4	6.89	11	10	48.1	72	18	19	1.86	174. Kelly, Joe, StL	'12 StL	5	7	3.53	24	16	107	112	36	75	1.38
42 27, 6-1, 200, 7th	'11 Atl	13	6	2.96	23	23	152	142	44	90	1.22	39 24, 6-1, 185, 2nd	'11 Minors	11	6	3.68	23	22	132	126	59	113	1.40
	'10 Atl	7	6	4.64	20	20	116.1	120	42	86	1.39		'10 Minors	6	8	4.62	26	18	103.1	103	45	92	1.43
	Forecast:	4	4	5.33	21	18	120	138	35	62	1.44		Forecast:	3	3	4.21	33	10	92	99	37	63	1.48
	→ He can	help l	Baltir	nore o	only if	he's	healthy	again					→ Versatile	Kell	y is a	a hand	ly pite	cher to	o have a	around	Ι.		
165. Luebke, Cory, SD	'12 SD	3	1	2.61	5	5	31	28	8	23	1.16	175. Feldman, Scott, ChC	'12 Tex	6	11	5.09	29	21	123.2	139	32	96	1.38
42 28, 6-4, 205, 4th	'11 SD		10	3.29		17	139.2	105	44	154	1.07	39 30, 6-6, 230, 9th	'11 Tex	2	1	3.94		2	32	25	10	22	1.09
Buyer beware	'10 SD	1	1	4.08	4	3	17.2	17	6	18	1.30	00,00,200,001	'10 Tex	7		5.48		22	141.1	181	45	75	1.60
,	Forecast:	4	2	2.96			79	69	26	71	1.20		Forecast:	4	7	4.72		5	82	97	21	67	1.44
	→ Talented	d but	fragil	e lefty	is a l	oig ke	ey to su	ccess.					→ Could be	e in t	he ro	otation	if Ga	ırza fa	lters.				
100 11 1 1 1 1	1401.45	40	40	0.04	0.4	04	470.0	407	05	404	4.40		140.0	0	0	0.00	0		4.0				4.00
166. Harang, Aaron, LAD	'12 LAD '11 SD	10 14	10 7	3.61 3.64	31 28	31 28	179.2 170.2		85 58	131 124	1.40 1.37	176. Bundy, Dylan, Bal 39 20. 6-1. 195. 2nd	'12 Bal '11 HS	0 11	0 0	0.00 0.30	2		1.2 71	1 20	4	0 158	1.20 0.34
42 54, 0-7, 200, 1201	'10 Cin	6	7	5.32		20	111.2	139	38	82	1.57	Rookie to watch	'10 HS		0				ailable	20	4	150	0.34
	Forecast:		2			7	81	80	45	70			Forecast:	5	2	2.54			71	70	25	59	1.34
	→ Good ve				e for tl	ne co	ntendin	g Dod	gers.				→ The top	pros	pect	may b	e in t	he mi	nors ea	rly on.			
	140.44			4.07	40	47	00.0		40	70			140.0.1			F 07	40		00.4	0.4	00	0	4.54
167. Delgado, Randall, Ari	'12 Atl	4	9		18		92.2		42		1.41	177. Britton, Zach, Bal	'12 Bal	5	3	5.07			60.1		32		1.54
42 23, 6-3, 200, 3rd Super sleeper	'11 Atl '10 Minors		1 12	2.83 3.30		28	35 161	29 125	14 52	18 162	1.23 1.10	Super sleeper	'11 Bal '10 Minors	10	7	4.61 2.70			154.1 153.1	139	62 51	97 124	1.45 1.24
ouper siceper	Forecast:			2.88				59			1.24		Forecast:			4.04			78	75			1.44
	→ Acquire												→ Britton h									•.	
						0																	
168. Happ, J.A., Tor	'12 Hou/Tor	10	11	4.79	28	24	144.2	147	56	144	1.40	178. Oliver, Andrew, Pit	'12 Minors	5	9	4.88	28	19	118	103	88	112	1.62
41 30, 6-6, 195, 7th	'11 Hou	6	15	5.35	28	28	156.1	157	83	134	1.54	38 25, 6-3, 210, 3rd	'11 Det	0	1	6.52	2	2	9.2	11	8	5	1.96
	'10 Phi/Hou	6	4	3.40	16	16	87.1	73	47	70	1.37		'10 Det	0	4	7.36	5	5	22	26	13	18	1.77
	Forecast:		5	3.33		6	73	79	33	83	1.53		Forecast:	2					61	52	41	74	1.52
	→ Lefty is	unde	rrate	d and	shoul	d get	a few s	tarts.					→ 0-5 reco	rd in	a fe	w brief	fstint	s with	the Tig	ers.			
169. De Vries, Cole, Min	'12 Min	5	5	4.11	17	16	87.2	88	18	58	1.21	179. Capuano, Chris, LAD	'12 LAD	12	12	3.72	33	33	198.1	188	54	162	1.22
41 28, 6-2, 180, 2nd	'11 Minors	4	2	3.40		2	90	91	23	75		38 34, 6-3, 215, 9th	'11 NYM			4.55			186	198	53	168	1.35
	'10 Minors	1	8	5.79		5	91.2		39	87	1.66		'10 Mil	4	4				66		21	54	1.30
	Forecast:	4	7	4.60	18	13	94	96	26	66	1.30		Forecast:	5	3	3.86	26	8	70	74	29	61	1.47
	→ In the st	tarting	g rota	ation m	nix bu	t don	't target	him.					→ Another	vete	ran s	starter	who	may r	ot start	in 201	3.		
170 Eriodrich Christian Cal	12.0-1	E	0	6 17	16	16	04.0	100	20	74	1 56	190 Hudson Dariel Ari	210 A-:	2	0	7 25	0	0	AE 4	60	10	27	1.62
170. Friedrich, Christian, Col 41 25, 6-4, 215, 2nd	'12 Col '11 Minors		8 10	6.17 5.00			84.2 133.1		30 43	74 103	1.56 1.49	180. Hudson, Daniel, Ari 37 26, 6-3, 225, 5th	'12 Ari '11 Ari			7.35 3.49		9 33	45.1 222		12 50	37 169	1.63 1.20
Super sleeper	'10 Minors	3	6				87.1		43 35	78	1.49	Buyer beware	'10 CWS/Ari			3.49 2.45			95.1	68	50 27	84	1.20
ouper siceper	Forecast:											Dayor boware											1.18
	FORECAST	4	5	4.97	13	13	/6	83	26	78	1.43		Forecast:	4	2	2.59	10	10	66	60	18	- 34	1.10
	→ Must be			4.97 er in o			76 ablish h	83 imself	26	78	1.43		Forecast: → May mal			2.59 bact af			66 John su	60 Irgery.	18	54	1.10

Rk. Name, team					_							Rk. Name, team					_						
FV Age, Ht, Wt, Season	140.0	W		ERA		GS	IP 50	H	BB	SO	WHIP	FV Age, Ht, Wt, Season	140 51	W		ERA		GS	IP	H	BB		WHIP
181. Ramirez, Erasmo, Sea 37 22, 5-11, 205, 2nd	'12 Sea '11 Minors	1 10	3 8	3.36 4.83		8 26	59 152.2	47 178	12 32	48 116	1.00 1.38	191. Locke, Jeff, Pit	'12 Pit '11 Pit	1 0	3 3	5.50 6.48	8 4	6 4	34.1 16.2	36 21	11 10	34 5	1.37 1.86
31 22, 3 -11, 203, 210	'10 Minors		4	2.97		20	151.2	142	21	117	1.07	JI 23, 0-1, 173, 510	'10 Minors	12	5	3.56	27	27	144	139	26	139	1.15
	Forecast:	4				7	66	74	20	59	1.42		Forecast:	2					53	59	20	46	1.55
	→ Versatil					-							→ Another										
182. Cloyd, Tyler, Phi	'12 Phi		2	4.91	6	6	33	33	7	30	1.21	192. Martinez, Carlos E., StL	'12 Minors	6	5	2.93	22	21	104.1	91	32	92	1.18
37 25, 6-3, 190, 2nd	'11 Minors	9	4	2.77		22	146	132	22	138	1.05	30 21, 6-0, 165, 1st	'11 Minors	6	5	3.93		18	84.2	76	44	98	1.42
Super sleeper	'10 Minors	5	4	5.17		5	78.1	90	17	73	1.37		·10 -	Ŭ	Ŭ				ailable	10		00	1.12
	Forecast:	3	3	4.77	11	11	66	71	16	62	1.32		Forecast:	2	1	3.19	6	6	48	52	23	41	1.56
	→ Minor-le	eague	e phe	nom c	ould l	be a	spring s	urprise	e.				→ Top pitcl	ning	pros	pect ne	eds	some	time at	AAA.			
183. Mejia, Jenrry, NYM	'12 NYM	1	2	5.63	5	3	16	20	9	8	1.81	193. Maine, John, Mia	'12 Minors	8	5	4.97	16	15	79.2	76	31	66	1.34
37 23, 6-0, 205, 3rd	'11 Minors	1	2	2.86	5	5	28.1	16	14	21	1.06	30 31, 6-4, 200, 8th	'11 Minors	1	3	7.43	11	11	46	58	37	35	2.07
	'10 NYM	0	4	4.62	33	3	39	46	20	22	1.69		'10 NYM	1	3	6.13	9	9	39.2	47	25	39	1.81
	Forecast:	4	1	4.09	44	4	66	72	28	47	1.52		Forecast:	2	3	3.49	8	8	49	59	21	40	1.63
	→ Strong	winter	r lea	gue re	sults	put hi	im in the	e mix.					→ If the Ma	arlins	nee	d innin	gs, N	laine	may he	lp.			
184. Skaggs, Tyler, Ari	'12 Ari	1	3	5.83	6	6	29.1	30	13	21	1.47	194. Hendriks, Liam, Min	'12 Min	1	8	5.59	16	16	85.1	106	26	50	1.55
36 21, 6-3, 195, 2nd	'11 Minors	9	6	2.96	27	27	158.1	126	49	198	1.11	30 24, 6-1, 205, 3rd	'11 Min	0	2	6.17	4	4	23.1	29	6	16	1.50
Rookie to watch	'10 Minors	9	5	3.30		18	98.1	91	25	102	1.18	Super sleeper	'10 Minors	8	4		19	18	108.2	79	12	105	0.84
	Forecast: → Quality	2 strike		4.06 efty ne			71 pass so	79 me ar	40 ms.	65	1.68		Forecast: → The Aus	2 sie h		5.86 een su	12 perb		66 A. Can	89 he ste	18 p up?	37	1.62
185. White, Alex, Hou	'12 Col		9		23			114	51	64		195. Keuchel, Dallas, Hou	'12 Hou	3		5.27			85.1	93	39	38	1.55
36 24, 6-3, 215, 3rd	'11 Cle/Col			7.01		10	51.1	62	25	37	1.69	29 25, 6-3, 200, 2nd	'11 Minors	10	8	4.12			163.2	168	39	91	1.26
Super sleeper	'10 Minors Forecast:	10 6		2.45 4.80		25	150.2 75	123 83	46 37	117 55	1.12 1.60		'10 Minors Forecast:	7		3.77 5.16			174.1 68	188 80	36 26	133 29	1.28 1.56
	→ Acquire								57	55	1.00		→ Soft-tos								20	23	1.00
186. Ross, Tyson, SD	'12 Oak	2	11	6.50	18	13	73.1	96	37	46	1.81	196. Chatwood, Tyler, Col	'12 Col	5	6	5.43	19	12	64.2	74	33	41	1.65
36 25, 6-6, 230, 4th	'11 Oak	3	3	2.75		6	36	33	13	24	1.28	29 23, 6-0, 185, 3rd	'11 LAA	6		4.75	27	25	142	166	71	74	1.67
	'10 Oak	1	4	5.49	26	2	39.1	39	20	32	1.50	Super sleeper	'10 Minors	13	9	2.84	27	26	155.1	152	63	109	1.38
	Forecast: → Former	5 Oakla			27 nav b		75 ut in Sa	83 n Died	32	51	1.53		Forecast: → Has pret	2					55 ot be au	64 ite rea	32 Idv	39	1.75
				igntyi	nay c				go.					uy ge		poide	butn		or oc qu		iay.		
187. McPherson, Kyle, Pit	'12 Pit	0	2	2.73	10	3	26.1	24	7	21	1.18	197. Garcia, Freddy, SD	'12 NYY	7	6	5.20	30	17	107.1	112	35	89	1.37
34 25, 6-4, 215, 2nd	'11 Minors		6	2.96				137	27	142	1.02	29 36, 6-4, 255, 15th	'11 NYY	12	8	3.62		25	146.2		45	96	1.34
	'10 Minors	9	9	3.48		21	121.2	98	31	131	1.06	Buyer beware	'10 CWS	12	6	4.64	28	28	157	171	45	89	1.38
	Forecast:		4					70	26	50	1.55		Forecast:	1		5.83			54 much la	66	18	39	1.56
	→ Rookie	neidi	up w	enane	riate	seas	son call-	up.					→ Veteran	ngnu	-nan	der do	esnt	nave	muchie	HL.			
188. Leake, Mike, Cin	'12 Cin	8	9	4.58	30	30	179	201	41	116	1.35	198. Walker, Taijuan, Sea	'12 Minors	7	10	4.69	25	25	126.2	124	50	118	1.37
34 25, 6-0, 180, 4th	'11 Cin	12	9	3.86	29	26	167.2	159	38	118	1.17	29 20, 6-4, 210, 1st	'11 Minors	6	5	2.89	18	18	96.2	69	39	113	1.12
	'10 Cin	8				22	138.1		49	91	1.50	Rookie to watch	'10 Minors	1	1		4		7	2	3	9	0.71
	Forecast:	3				4	66	66	17	42	1.26		Forecast:	2		3.08	5		38	32	14	33	1.21
	→ Rotation	n insu	iranc	e and	long	man	for now.						→ Top pitcl	ning	pros	pect sh	nould	debu	t in late	2013.			
189. Noesi, Hector, Sea	'12 Sea		12	5.82			106.2		39	68	1.37	199. Wada, Tsuyoshi, Bal	'12 Minors	0		20.22	1	1	2.2	6	4	1	3.75
32 26, 6-3, 200, 3rd	'11 NYY	2		4.47		2	56.1	63	22	45	1.51	29 32, 5-11, 180, 1st	'11 Japan	16	5	1.15		26	184.2	145	40	168	1.00
	'10 Minors				28 12		160.1 59	148 70	28 23	153		Buyer beware	'10 Japan	17		3.14		26 7	169.1 40	145 44	55 20	169	1.18
	Forecast: → Former		4 tee p						23	40	1.58		Forecast: → Japanes			4.50 ay only					20	30	1.60
100 Marten OL 11 51	140 D''		^	105	~	~	F0 1	00		07			140 T	^		0.40	^	-	40.0	00	00	07	
190. Morton, Charlie, Pit 31 29, 6-5, 230, 6th	'12 Pit '11 Pit		6 10	4.65		9 20	50.1 171.2	62 186	11 77	25 110	1.45 1.53	200. Feliz, Neftali, Tex 28 24, 6-3, 215, 5th	'12 Tex '11 Tex	3	1 3		8 64	7 0	42.2 62.1	28 42	23 30	37 54	1.20
<u>31</u> 29, 0-3, 230, 000	'11 Pit '10 Pit		10 12	3.83 7.57	29 17	29 17		186	77 26	110 59	1.53	28 24, 6-3, 215, 5th Buyer beware	'11 Tex '10 Tex	2 4	3 3	2.74 2.73	64 70	0	62.1 69.1	42 43	30 18	54 71	1.16 0.88
	Forecast:		3		11		79.2 61	72	20	39 39		Bayer Deware	Forecast:	4			6	6	37	43 34	24		1.57
	→ Underw												→ Former										
	→ Underw	/ent To	omm	ıy Johr	n surg	jery i	n June,	2012.					→ Former	close	er sh	ould sta	art or	nce he	e's healt	hy.			



Fk. Name, team Rk. Name, team Rk. Name, team FV Age, Ht, Wt, Season W L Sv ERA G IP H BB SO WHIP 1. Kimbrel, Craig, Atl '12 Atl 3 1 42 1.01 63 62.2 27 14 116 0.65 99 24, 5-11, 205, 4th '11 Atl 4 3 46 2.10 79 77 48 32 127 1.04 '10 Atl 4 0 1 0.44 21 20.2 9 16 40 1.21 Forecast: 2 1 40 2.25 65 64 38 26 109 1.00 → His 2012 numbers among most dominant in history.	н вв 41 28 44 20 43 17	SO 72 59	
1. Kimbrel, Craig, Atl '12 Atl 3 1 42 1.01 63 62.2 27 14 16 0.65 99 24, 5-11, 205, 4th '11 Atl 4 3 46 2.10 79 77 48 32 127 1.04 '12 Oak '12 Oak 3 2 24 2.53 74.2 '10 Atl 4 0 1 0.44 21 20.2 9 16 0.12 11. Balfour, Grant, Oak '12 Oak 3 2 24 2.53 75 74.2 '10 Atl 4 0 1 0.44 21 20.2 9 16 0.12 10.0 '11 Oak 5 2 2 2.47 62 62 62 65 64 38 26 109 1.00 10.0 '10 Oak 2 1 0 2.28 57 55.1 Forecast: 2 1 40 2.25 65 64 38 26 109 1.00 100 2.5 2 2.5 2.5 55.1<	41 28 44 20 43 17	72	2 0.92
99 24, 5-11, 205, 4th '11 Atl 4 3 46 2.10 79 77 48 32 127 1.04 '10 Atl 4 0 1 0.44 21 20.2 9 16 40 1.21 Forecast: 2 1 40 2.25 65 64 38 26 109 1.00	44 20 43 17		
'10 Ati 4 0 1 0.44 21 20.2 9 16 40 1.21 Forecast: 2 1 40 2.25 65 64 38 26 109 1.00 '10 TB 2 1 0 2.28 57 55.1 Forecast: 2 1 40 2.25 65 64 38 26 109 1.00	43 17	59	1 0 2
Forecast: 2 1 40 2.25 65 64 38 26 109 1.00		FC	
	50 32	56 70	
		10	1.22
2. Papelbon, Jonathan, Phi '12 Phi 5 6 38 2.44 70 70 56 18 92 1.06 12. Reed, Addison, CWS '12 CWS 3 2 29 4.75 62 55	57 18	54	
98 32, 6-4, 225, 9th '11 Bos 4 1 31 2.94 63 64.1 50 10 87 0.93 81 24, 6-4, 220, 3rd '11 CWS 0 0 0 3.68 6 7.1	10 1	12	
'10 Bos 5 7 37 3.90 65 67 57 28 76 1.27 Forecast: 4 2 41 2.75 73 72 59 23 97 1.14 '10 Minors 1 0 1 1.80 13 30 Forecast: 4 2 41 2.75 73 72 59 23 97 1.14 Forecast: 2 4 25 3.93 66 71	17 6 69 30	44 80	
Forecast: 4 2 41 2.75 73 72 59 23 97 1.14 Forecast: 2 4 25 3.93 66 71 → Set personal records for innings and strikeouts. → Reed is a talent but must prove he can adju → Reed is a talent but must prove he can adju		00) 1.39
3. Broxton, Jonathan, Cin '12 KC/Cin 4 5 27 2.48 60 58 56 17 45 1.26 13. Parnell, Bobby, NYM '12 NYM 5 4 7 2.49 74 68.2 97 28.6-4, 300.9th '11 LAD 1 2 7 5.68 14 12.2 15 9 10 1.89 81 28.6-4, 200. 6th '11 NYM 4 6 3.64 60 59.1	65 20	61	
	60 27 41 8	64 33	
'10 LAD 5 6 22 4.04 64 62.1 64 28 73 1.48 Sleeper '10 NYM 0 1 0 2.83 41 35 Forecast: 5 1 42 2.86 66 66 47 23 87 1.06 Forecast: 3 3 26 3.27 69 66	61 25		
→ K's came down but he is learning how to pitch.		14	1.50
4. Axford, John, Mil '12 Mil 5 8 35 4.67 75 69.1 61 39 93 1.44 14. Rivera, Mariano, NYY '12 NYY 1 1 5 2.16 9 8.1	6 2	8	0.96
4. Axiola, Joint, with 12 with 5 8 35 4.07 75 09.1 01 39 95 1.44 14. Rivera, wanano, with 12 with 1 1 5 2.10 9 0.1 95 30, 6-5, 210, 5th '11 Mil 2 2 46 1.95 74 73.2 59 25 86 1.14 81 43, 6-2, 195, 19th '11 NYY 1 2 44 1.91 64 61.1	47 8	60	
'10 Mil 8 2 24 2.48 50 58 42 27 76 1.19 Buyer beware '10 NYY 3 3 33 1.80 61 60	39 11	45	
Forecast: 3 4 38 3.18 66 65 57 26 102 1.28	60 16		1.19
→ Nine blown saves in '12 but no one is panicking. → The Hall of Fame awaits but can he stay he	althy?		
5. Betancourt, Rafael, Col '12 Col 1 4 31 2.81 60 57.2 53 12 57 1.13 15. Rondon, Bruce, Det '12 Minors 2 1 29 1.53 52 53	32 26	66	5 1.09
85 37, 6-2, 220, 11th '11 Col 2 0 8 2.89 68 62.1 46 8 73 0.87 80 22, 6-3, 265, 1st '11 Minors 2 2 19 2.03 41 40	22 34	61	
'10 Col 5 1 1 3.61 72 62.1 52 8 89 0.96 ALROY '10 Minors 0 0 17 0.83 28 32.1	13 16	33	
Forecast: 3 2 34 2.96 67 67 66 19 65 1.27 Forecast: 2 3 25 2.62 56 55	38 33	80	
→ The only sure thing among Colorado's shaky staff. → At 100+ MPH, Rondon is likely Detroit's new	/ closer.		
6. Perkins, Glen, Min '12 Min 3 1 16 2.56 70 70.1 57 16 78 1.04 16. Janssen, Casey, Tor '12 Tor 1 1 22 2.54 62 63.2	44 11	67	0.86
84 30, 6-0, 205, 8th '11 Min 4 4 2 2.48 65 61.2 55 21 65 1.23 80 31, 6-3, 225, 7th '11 Tor 6 0 2 2.26 55 55.2	47 14	53	1.10
<u>10 Min 1 1 0 5.82 13 21.2 29 5 14 1.57</u> Buyer beware <u>10 Tor 5 2 0 3.67 56 68.2</u>	74 21	63	1.38
Forecast: 4 2 28 2.42 68 67 56 22 76 1.16 Forecast: 4 2 24 2.79 72 71	56 20	65	5 1.07
→ Not a classic closer but Perkins gets the job done. → The de facto closer but don't overrate Jans	en.		
7. Soriano, Rafael, Wsh '12 NYY 2 1 42 2.26 69 67.2 55 24 69 1.17 17. Rodney, Fernando, TB '12 TB 2 2 48 0.60 76 74.2	43 15	76	6 0.78
84 33, 6-1, 230, 12th '11 NYY 2 3 2 4.12 42 39.1 33 18 36 1.30 80 36, 5-11, 220, 11th '11 LAA 3 5 3 4.50 39 32	26 28	26	5 1.69
<u>10 TB 3 2 45 1.73 64 62.1 36 14 57 0.80</u> Buyer beware <u>10 LAA 4 3 14 4.24 72 68</u>	70 35	53	
Forecast: 3 3 33 3.46 66 65 63 29 70 1.42 Forecast: 2 6 31 3.41 70 66	59 30	59	1.35
→ May save 40 games if he sticks as closer all year. → History suggests '12 was a fluke, but he wa	s great.		
8. Holland, Greg, KC '12 KC 7 4 16 2.96 67 67 58 34 91 1.37 18. Jansen, Kenley, LAD '12 LAD 5 3 25 2.35 65 65	33 22	99	
84 27, 5-10, 195, 4th '11 KC 5 1 4 1.80 46 60 37 19 74 0.93 79 25, 6-5, 260, 4th '11 LAD 2 1 5 2.85 51 53.2	30 26	96	
Primed for a breakout '10 KC 0 1 0 6.75 15 18.2 23 8 23 1.66 Buyer beware '10 LAD 1 0 4 0.67 25 27	12 15	41	
Forecast: 3 2 27 3.31 70 68 63 40 87 1.51 Forecast: 4 1 11 2.51 60 61 > Deminent Hellend will set a full set and the		106	5 1.03
→ Dominant Holland will get a full season as closer. → Heart issue may prevent him from huge tot	115.		
9. Motte, Jason, StL '12 StL 4 5 42 2.75 67 72 49 17 86 0.92 19. Romo, Sergio, SF '12 SF 4 2 14 1.79 69 55.1	37 10	63	
83 30, 6-0, 200, 6th '11 StL 5 2 9 2.25 78 68 49 16 63 0.96 79 30, 5-10, 185, 6th '11 SF 3 1 1.50 65 48	29 5	70	
'10 StL 4 2 2.24 56 52.1 41 18 54 1.13 Breakout player '10 SF 5 3 0 2.18 68 62	46 14	70	
Forecast: 1 4 30 3.44 70 68 60 28 74 1.29 Forecast: 2 5 26 2.91 67 65 → An abundant source of saves and strikeouts. → San Francisco's new closer, with Brian Wils → San Francisco's new closer, with Brian Wils	53 23 on gone.	64	1.17
10. Grilli, Jason, Pit '12 Pit 1 6 2 2.91 64 58.2 45 22 90 1.14 20. Hernandez, David, Ari '12 Ari 2 3 4 2.50 72 68.1	48 22	98	
	49 30	77	
82 36, 6-4, 225, 11th '11 Pit 2 1 2.48 28 32.2 24 15 37 1.19 78 27, 6-2, 230, 5th '11 Ari 5 3 11 3.38 74 69.1	/ /0	72	2 1.44
Sleeper '10 Cle Did Not Play - Injured Primed for a breakout '10 Bal 8 2 4.31 41 79.1	72 42	~ /	4.40
	51 27	94	1.10



RP **Relief** pitchers

Buyer beware	'10 Bal	1	1	1	3.42	26 70	26.1 69	32 63	5 24	22	1.41 1.26		'10 Minors	3	7	28	3.70 3.44	49	58.1 68	40 60	32 36	78	1.23 1.41
27. Johnson, Jim, Bal	'12 Bal '11 Bal	2	1 5	51 9	2.49 2.67	71 69	68.2 91	55 80	15 21	41 58	1.02 1.11	37. Ramos, A.J., Mia 72 26, 5-10, 210, 2nd	'12 Mia '11 Minors	0	0	0 25	3.86 1.78	11 49	9.1 50.2	8 37	4 19		1.29 1.11
Sleeper	in Minors in Minors Forecast: → Can stri	7 4	8 0	0 0	5.09 3.84	28 45	145 103	144 94	78 48	128	1.53 1.38	Sleeper	in op in op ino in op in op ino in op in op in op in op in op in op in op in op in op in op ino	1 3	1 1	0 6	1.71 2.82	33 63	31.2 67	18 39	17 32	41	1.11 1.06
26. Johnson, Steve, Bal	→ Veteran '12 Bal '11 Minors	righty 4 7	y cou 0 8	uld ge 0 0	2.11 4.20	12 27	e save 38.1 145.2	23 141	es. 18 62	46 122	1.07	36. Frieri, Ernesto, LAA	→ Is this the '12 SD/LAA '11 SD	e yea 5 1	ar He	ernar 23 0	2.32 2.71	67 59	es him 66 63	in sa 35 51	ves? 30 34	98 76	0.98
77 32, 6-6, 240, 8th Sleeper	'11 Pit '10 Fla Forecast:	2 3 2	4 3 7	1 0 24	3.80 3.75 3.46	79 48 67	71 48 65	54 32 63	34 29 34	79 54	1.24 1.27 1.49	74 36, 6-5, 250, 11th Buyer beware	'11 Ari '10 CWS Forecast:	2 7 2	2 5 7	45 3 23	2.17 2.83 4.57	60 60 58	58 54 61	41 41 56	12 15 20	61 65	0.91 1.04 1.25
25. Veras, Jose, Hou	→ He has	his up	os ar	nd do	wns bu 3.63	ut gets	s the job	61	e. 40	79	1.51	35. Putz, J.J., Ari	→ Late bloc	omer		com 32	e a lon	ig way	to a clo 54.1	oser r 45	ole. 11	65	1.03
24. Valverde, Jose, FA	'12 Det '11 Det '10 Det Forecast:	3 2 2 2	4 4 4 0	35 49 26 28	3.78 2.24 3.00 3.10	71 75 60 60	69 72.1 63 58	59 52 41 53	27 34 32 20	48 69 63 54	1.25 1.19 1.16 1.26	34. Wilhelmsen, Tom, Sea	'12 Sea '11 Sea '10 Minors Forecast:	4 2 7 0	3 0 1 4	29 0 0 20	2.50 3.31 2.19 3.32	73 25 15 66	79.1 32.2 74 65	59 25 51 63	29 13 19 34	87 30 73 71	1.11 1.16 0.95 1.49
	Forecast: → He may		1 e sor		2.35 ames a	69 nd is	69 a sourc	59 e for l	27 nolds.	82	1.25		Forecast: → Big come	2 ebac	4 k ye	22 ar foi	3.97 Natha	65 in in B	59 ig D las	62 t yea	20 r.	66	1.39
23. Pestano, Vinnie, Cle 77 28, 6-0, 200, 4th Sleeper	'12 Cle '11 Cle '10 Cle	3 1 0	3 2 0	2 2 1	2.57 2.32 3.60	70 67 5	70 62 5	53 41 4	24 24 5	76 84 8	1.10 1.05 1.80	33. Nathan, Joe, Tex 75 38, 6-4, 225, 13th Buyer beware	'12 Tex '11 Min '10 Min	3 2	5 1	37 14 0id No	2.80 4.84 ot Play -	66 48 Iniure	64.1 44.2	55 38	13 14	78 43	1.06 1.16
Buyer beware	<u>'10 Phi</u> Forecast: → Good w		2 1 lealth			55 53 get a	53 52 late sta	42 44 t.	13 24	64 59	1.04 1.31		'10 Cle Forecast: → Perez is	2 1 a so	4		1.71 4.28 but ca	63 64 n be a	63 61 tad err	40 70 atic.	28 21	61 58	1.08 1.49
22. Madson, Ryan, LAA	'12 Cin '11 Phi	4	2	32	t Play - 2.37	62	60.2	54	16		1.15	32. Perez, Chris, Cle 75 27, 6-4, 230, 6th	'12 Cle '11 Cle	0 4	4	39 36	3.59 3.32	61 64	57.2 59.2	49 46	16 26	59 39	1.13
	'10 ChC Forecast: → Will be o			38 22 e pric	2.55 3.25 e is rig	77 63 ht.	77.2 61	40 43	52 50	138 81	1.18 1.52		'10 Pit Forecast: ➔ Hanraha	4 1 n is g		6 25 I but	3.62 3.51 gives u	72 60 up far t	69.2 59 oo mar	58 49 iy wa	26 42 Iks.	100 62	1.21 1.54
FV Age, Ht, Wt, Season 21. Marmol, Carlos, ChC 78 30, 6-2, 215, 8th	'12 ChC '11 ChC	W 3 2	L 3 6	Sv 20 34	ERA 3.42 4.01	G 61 75	IP 55.1 74	н 40 54	BB 45 48	72 99	WHIP 1.54 1.38	FV Age, Ht, Wt, Season 31. Hanrahan, Joel, Bos 75 31, 6-4, 255, 7th	'12 Pit '11 Pit	W 5 1	L 2 4	Sv 36 40	ERA 2.72 1.83	G 63 70	IP 59.2 68.2	н 40 56	BB 36 16	67 61	WHIP 1.27 1.05



RP **Relief** pitchers

41. Santos, Sergio, Tor 71 29, 6-3, 240, 4th	'12 Tor '11 CWS	0 4	1 5	2 30	9.00 3.55	6 63	5 63.1	6 41	4 29	4 92	2.00 1.11	51. Belisario, Ronald, LAD 68 30, 6-3, 245, 4th	'12 LAD '11 LAD	8	1 Г	1 Jid No	2.54 ot Play -	68 Restri	71 icted Lis	47 t	29	69	1.07
Buyer beware	'10 CWS	4	2	1	2.96	56	51.2	53	29 26	92 56	1.53	Sleeper	11 LAD	3	1	10 NG 2		59	55.1	52	19	38	1.28
Duyer beware	Forecast:	3			3.57	56	53	59	36	50	1.79	oleepei	Forecast:	4	3	3	3.04	73	76	65	37	77	1.34
	→ Shoulder												→ Underrat	ted s									
42. Layne, Tom, SD	'12 SD	2	0	2	3.24	26	16.2	9	3	25	0.72	52. Robertson, David, NYY	'12 NYY	2	7	2	2.67	65	60.2	52	19	81	1.17
71 28, 6-3, 185, 2nd	'11 Minors	12	7	0	5.75	35	139.1	164	63	70	1.63	68 27, 5-11, 195, 6th	'11 NYY	4	0	1	1.08	70	66.2	40	35	100	1.12
Sleeper	'10 Minors	12	7		3.74	26	149.1	146	57	91	1.36		'10 NYY	4	5	1	3.82	64	61.1	59	33	71	1.50
	Forecast: → Young le	5 fty is	1 part		3.14 very go	75 ood F	63 Padres I	49 bullpe	24 n.	72	1.16		Forecast: → Rivera bl	3 locks	4 s him	6 as o	2.95 closer b	66 out he'	64 Il get ho	60 olds.	35	79	1.48
43. Capps, Carter, Sea	'12 Sea	0	0	0	3.96	18	25	25	11	28	1.44	53. Collins, Tim, KC	'12 KC	5	4	0	3.36	72	69.2	55	34	93	1.28
70 22, 6-5, 220, 2nd	'11 Minors	1	1		6.00	4	18	19	10	21	1.61	68 23, 5-7, 165, 3rd	'11 KC	4	4	0	3.63	68	67	52	48	60	1.49
Sleeper	'10 NCAA	14	1	2	1.75	20	118	882	18	129	7.63	Super sleeper	'10 Minors	3	1	15	2.02	56	71.1	40	27	108	0.94
	Forecast:	3	4	10	3.14	58	63	60	29	77	1.41		Forecast:	2	4	2	3.80	75	71	63	42	88	1.48
	→ Future N	l's clo	oser?	For	now, h	ie'll b	e a seti	up ma	n.				→ Collins h	as c	loser	stuf	f but w	ill set ı	up agaii	n.			
44. Doolittle, Sean, Oak	'12 Oak	2		1	3.04	44	47.1	40	11	60	1.08	54. Garcia, Christian, Wsh	'12 Wsh	0	0	0	2.13	13	12.2	8	2	15	0.79
70 26, 6-3, 210, 2nd	'11 Minors '10 Minors	0	0		9.00 Blov	1 Iniura	1	0	1	2	1.00	67 27, 6-5, 215, 2nd	'11 Minors '10 Minors	3 1	1 0	1 0	2.66 0.00	11 1	20.1 5.2	17 2	3 1	30 3	0.98
Sleeper	Forecast:	1			Play - 2.83	76	u 70	60	21	85	1.16		Forecast:	5	3	1	3.58	41	83	2 80	38	76	1.42
	→ Lefty cou												→ The Nats										
45. Rosenthal, Trevor, StL	'12 StL	0	2	0	2.78	19	22.2	14	7	25	0.93	55. Walden, Jordan, Atl	'12 LAA	3	2	1	3.46	45	39	35	18	48	1.36
69 22, 6-2, 190, 2nd	'11 Minors	7	7	0	4.11	22	120.1	111	39	133	1.25	67 25, 6-5, 235, 4th	'11 LAA	5	5	32	2.98	62	60.1	49	26	67	1.24
	'10 Minors	3	0	1	2.25	10	32	23	7	30	0.94		'10 LAA	0	1	1	2.35	16	15.1	13	7	23	1.30
	Forecast: → Overpow	4 /ering	2 g stufi		2.96 he nee	66 eds to	70 build :	66 stamin	46 ia.	83	1.60		Forecast: → Hard thro	4 ower	1 had	2 sho		66 ouble	66 with the	58 Halo	26 os.	79	1.27
46. Storen, Drew, Wsh	'12 Wsh	3	1	4	2.37	37	30.1	22	8	24	0.99	56. Bailey, Andrew, Bos	'12 Bos	1	1	6	7.04	19	15.1	21	8	14	1.89
69 25, 6-2, 190, 4th	'11 Wsh	6	3		2.75	73	75.1	57	20	74	1.02	67 28, 6-3, 240, 5th	'11 Oak	0	4	24	3.24	42	41.2	34	12	41	1.10
	'10 Wsh	4	4	5	3.58	54	55.1	48	22	52	1.27	Buyer beware	'10 Oak	1	3	25	1.47	47	49	34	13	42	0.96
	Forecast: → Won't ha	5 ive to			3.43 shoul	68 d exc	63 el in th	50 e 8th.	28	61	1.24		Forecast: → After retu	2 urnin	1 g fro	10 m in	4.43 jury in	57 12, he	67 e was av	57 wful.	24	60	1.21
47. Street, Huston, SD	'12 SD	2	1	23	1.85	40	39	17	11	47	0.72	57. Edgin, Josh, NYM	'12 NYM	1	2	0	4.56	34	25.2	19	10	30	1.13
69 29, 6-0, 190, 9th	'11 Col	1			3.86	62	58.1	62	9	55	1.22	67 26, 6-1, 225, 2nd	'11 Minors	3				49	66	44	23	76	1.02
Buyer beware	'10 Col	4			3.61	44	47.1	39	11	45	1.06		'10 Minors	0	1	3		20	34.2	31	12	46	1.24
	Forecast:	1	4	20	2.40	49	45	22	23	49	1.00		Forecast:	2	4	7	3.55	70	66	63	28	72	1.38
	→ Health is	alwa	ays a	risk l	but he	's a s	olid clo	ser.					→ Situation	ial le	fty h	ad a	n effect	tive ro	okie sea	ason.			
48. Lindblom, Josh, Tex	'12 LAD/Phi	3	5	1	3.55	74	71	61	35	70	1.35	58. Clippard, Tyler, Wsh	'12 Wsh	2	6	32	3.72	74	72.2	55	29	84	1.16
69 25, 6-4, 240, 3rd	'11 LAD	1	0		2.73	27	29.2	21	10	28	1.04	67 28, 6-3, 200, 7th	'11 Wsh	3	0	0	1.83	72	88.1	48	26	104	0.84
Sleeper	'10 Minors	3	2		6.54 2.74	40	95 69	143 66	32 33	84	1.84 1.43		'10 Wsh Forecast:	11 5	8 3	1	3.07 3.26	78	91 69	69 64	41 34	112 76	1.21
	Forecast: → Hard three									10	1.43		→ Septemb									10	1.42
49. Rodriguez, Francisco, FA	'12 Mil	2	7	3	4.38	78	72	65	31	72	1.33	59. Matusz, Brian, Bal	'12 Bal	6	10	0	4.87	34	98	112	41	81	1.56
69 31, 6-0, 195, 12th	'11 NYM/Mil	6	2	23	2.64	73	71.2	67	26	79	1.30	67 26, 6-4, 200, 5th	'11 Bal	1	9	0	10.69	12	49.2	81	24	38	2.11
	'10 NYM	4	2		2.20	53	57.1	45	21	67			'10 Bal		12		4.30		175.2		63	143	1.34
	Forecast: ➔ 'K-Rod' h				3.57 still ow		63 very go	58 bod ar		66	1.46		Forecast: → The form	3 ner si	1 tarte		1.86 ould pos		58 mprove	51 d ER/	20 A.	76	1.22
50. Melancon, Mark, Pit	'12 Bos	0	2	1	6.20	41	45	45	12	41	1.27	60. Burton, Jared, Min	'12 Min	3	2	5	2.18	64	62	41	16	55	0.92
68 28, 6-2, 215, 5th	12 Bos '11 Hou	8			0.20 2.78	41 71	45 74.1	45 65	26	4 I 66	1.27	60. Burton, Jared, Min 67 31, 6-5, 225, 7th	'11 Cin	3 0	2	5 0	2.10 3.86	64 6	4.2	41	3	55 3	1.93
0, 0 2, 210, 001	'10 NYY/Hou		0		4.22	22	21.1	19	8	22	1.27	Sleeper	'10 Cin	0			0.00	4	3.1	0	0	1	0.00
	Forecast:	3	5	6	2.79	69	71	64	27	73	1.28		Forecast:	2	5	8	2.96	70	70	64	23	61	1.24

RP **Relief** pitchers

Re. Nor., and D. L., jot. (M. Deter D. Deter D. Dept. Method, 24, 105, (M. D. D. J., jot. (M. D. D. J., jot. (M. J. J., jot. (M. J. J. J., jot. (M. J.																								
 Barbar Depart Light St. Constrained St. Constrain	Rk. Name, team		w		Sv	FRΔ	G	IP	н	RR	50	W/HIP	Rk. Name, team		w	1	Sv	FRΔ	G	IP	н	RR	50	WHIP
I or J as 5, 41, 53, add Super eleveret Tobes 6 1 0 1 0 1 0 1 0 0 1 0 <td< th=""><th></th><th>'12 Det</th><th></th><th></th><th></th><th></th><th></th><th></th><th></th><th></th><th></th><th></th><th></th><th>'12 StL</th><th></th><th></th><th></th><th></th><th></th><th></th><th></th><th></th><th></th><th></th></td<>		'12 Det												'12 StL										
Freeset: 2 2 3 5 6 4 7<																3								
+ His chicor is outsy now and he and be overgouering. + EBA plannetic franks to belier corrunat. 67 Date, Zein S, Zein Y, Zein	Super sleeper	'10 Minors	2	4	3	4.98	25	34.1	32	19	32	1.49		'10 StL	2	3	0	3.61	61	67.1	60	27	52	1.29
Control Viscor 1		Forecast:	4	2	4	2.33	55	58	49	32	76	1.40		Forecast:	2	3	5	2.69	69	67	63	27	65	1.34
ES Disk 1 1 2 27 8 7 5 4 7 120 Super stepper To Do Ro (Pyre) Do Ro (Pyre) <t< th=""><th></th><th>→ His elbo</th><th>w is o</th><th>okay</th><th>now</th><th>and he</th><th>e can</th><th>be ove</th><th>rpowe</th><th>ering.</th><th></th><th></th><th></th><th>→ ERA plui</th><th>mme</th><th>ted t</th><th>hanl</th><th>ks to be</th><th>etter co</th><th>omman</th><th>d.</th><th></th><th></th><th></th></t<>		→ His elbo	w is o	okay	now	and he	e can	be ove	rpowe	ering.				→ ERA plui	mme	ted t	hanl	ks to be	etter co	omman	d.			
Super stepper Super st	62. Delabar, Steve, Tor	'12 Sea/Tor	· 4	3	0	3.82	61	66	46	26	92	1.09	72. Uehara, Koji, Bos	'12 Tex	0	0	1	1.75	37	36	20	3	43	0.64
Foresatt 3 2 3.5 7 64 42 80 1.39 63. Color, Phil, Det (EG) 12. Det 2 3 1 4.00 6 6 7 1 6 6 7 1 6 7 7 3 7 6.01 7 1 1 6 7 7 1 7 6 3 7 1 7 6 3 7 1 7 6 3 7 1	66 29, 6-5, 220, 3rd	'11 Sea	1	1	0	2.57	6	7	5	4	7	1.29	65 37, 6-1, 190, 5th	'11 Bal/Tex	2	3	0	2.35	65	65	38	9	85	0.72
 	Super sleeper	<u>'10 -</u>		D	Did No	ot Play							Super sleeper	'10 Bal	1	2	13	2.86	43	44	37	5	55	0.95
63. Colue, Phil, Det 12 Det 2 3 1 4.0 66 66 71 16 51 16 51 16 51 16 51 16 51 16 51 16 51 16 51 16 11 16 51 16 11 16 51 16 11 16 16 11 16 16 11 16 16 16 11 16 16 17 16 17 16 17 17 17 16 17 17 17 17 17 17 17 17 17 16 17 16 17 16 17 16 17 16 17 17 16 16 17 <											80	1.39										13	67	0.90
Image: Solution: Solution: Solution: NC: 110 tet 3 9 1 4.47 4.8 2.8 1 2.8 4.402 3.2 3.0 9 1.3 Buyer bowner 100 ter: 7 5 2.37 7.4 4.2 6.2 5.1 1.4 4.8 4.8 2.316 7.1 6.1 6.2 7.5 2.37 7.4 4.4 7.0 1.1 6.0 5.2 7.4 1.4 7.7 7.5 2.37 7.1 6.0 7.5		→ Simply of	overp	owe	ring a	at times	s, Del	abar mi	ght cl	ose.				→ In a cont	ract	year	, Uel	hara is	a 201	3 sleep	er.			
Bayer bases 10Dec 7 5 2 37 74 44 26 53 34 74 44 26 53 14 44 54 10 34 74 44 26 53 57 14 14 25 74 44 26 53 14	63. Coke, Phil, Det	'12 Det	2	3	1	4.00	66	54	71	18	51	1.65	73. Brothers, Rex, Col	'12 Col	8	2	0	3.86	75	67.2	63	37	83	1.48
Forecast: 4: 10 3.48 74 62 65 23 7 1.42 64. Marshall, Sean, Cin 12 Ch 5 9 2.51 73 5.6 74 1.6 7 1.6 2.2 7 1.43 64. Marshall, Sean, Cin 12 Ch 5 9 2.51 73 5.6 17 1.6 1.7 1.6 2.2 2.2 2.2 2.2 2.2 2.2 2.2 2.2 2.2 2.2 2.2 2.2 2.2 1.6 1.2 2.2 1.6 1.2 2.2 1.6 1.2 2.2 1.6 1.2 2.2 1.6 1.2 2.2 1.6 1.2 2.2 1.6 1.2 2.2 1.2 1.3 1.4 1.4 1.2 1.2 1.4 1.4 1.2 1.4 1.2 1.4 1.2 1.4 1.2 1.2 1.2 1.2 1.2 1.2 1.2 1.2 1.2 1.2	66 30, 6-1, 210, 6th	'11 Det	3	9	1	4.47	48	108.2	118	40	69	1.45	65 25, 6-0, 210, 3rd	'11 Col	1	2	1	2.88	48	40.2	33	20	59	1.30
+ Despite his playoff step-age, don't oversate Colus. + Hard thrower can become a great situational lefty. 64. Metrikall, Sean, Din (10, Cr, 220, eft) 12 Cin 5 5 9 2.51 7.5	Buyer beware	'10 Det												'10 Minors					-					1.18
64. Marshall, Sean, Cin 											57	1.42											74	1.43
EE 30, 67, 220, 8m 11 ChC 6 5 2.28 57, 26 67, 75 10		→ Despite	his p	layo	ff ste	p-up, d	on't c	verrate	Coke).				→ Hard three	ower	can	bec	ome a g	great s	situatior	nal lef	ty.		
10 ChC 7 1 25 0 742 58 25 90 111 4 1 2 1 25 1 25 9 127 77 29 96 127 50 Rodrigues, Fernando, Out 112 1 2 10 53 77 29 96 127 66 Rodrigues, Fernando, Out 112 114 2 10 53 77 10 83 72 13 83 77 29 96 127 66 Bodrigues, Fernando, Out 112 114 12 10 10 53 5 23 13 23 70 128 73 14 14 14 14 14 14 14 14 14 14 14 14 14 14 14 12 14 <t< td=""><td>64. Marshall, Sean, Cin</td><td>'12 Cin</td><td>5</td><td>5</td><td>9</td><td>2.51</td><td>73</td><td>61</td><td>55</td><td>16</td><td>74</td><td>1.16</td><td>74. Allen, Cody, Cle</td><td>'12 Cle</td><td>0</td><td>1</td><td>0</td><td>3.72</td><td>27</td><td>29</td><td>29</td><td>15</td><td>27</td><td>1.52</td></t<>	64. Marshall, Sean, Cin	'12 Cin	5	5	9	2.51	73	61	55	16	74	1.16	74. Allen, Cody, Cle	'12 Cle	0	1	0	3.72	27	29	29	15	27	1.52
Forecast: 1 2 21 20 65 8 23 7 1 125 65. Rodriguez, Fernando, Que,	66 30, 6-7, 220, 8th	'11 ChC	6	6	5	2.26	78	75.2		17	79	1.10	65 24, 6-1, 210, 2nd	'11 Minors	5	1	0	1.65	23	54.2	35	14	75	0.90
→ An excellent source of strikeouts and holds. → Has a live arm and is worth keeping an eye on. 65. Rodriguez, Fernando, Oak 12 Hou 2 10 0 5.57 71 70 68 34 78 145 65. Rodriguez, Fernando, Oak 11 Hou 2 3 0 3.66 67 75 77 70 1.6 84 78 1.6 11 Hou 2.3 0 3.66 69 73 32 70 1.53 66. Seria, Joskim, Ter 100 Kor Play - playard 11 Kor 5 5.6 4.03 60 17 60 12 4.3 1.78 66 2.0 1.2 3.4 3 3.4 8.2 54 2.6 1.53 1.53 1.53 1.53 1.53 1.53 1.53 1.53 1.53 1.53 1.53 1.53 1.53 1.53 1.53 1.53 1.53 1.53 1.55 1.53 1.55 1.53 1.55 1.53 1.55 1.53 1.55 1.55 1.55 1.55 1.55 1.55 1.55 1.55 1.55 <td< td=""><td></td><td></td><td></td><td>-</td><td></td><td></td><td></td><td></td><td></td><td></td><td></td><td></td><td>AL ROY candidate</td><td></td><td></td><td></td><td></td><td></td><td></td><td></td><td></td><td></td><td></td><td></td></td<>				-									AL ROY candidate											
65. Rodriguez, Fernando, Oak '12 Hou 2 10 0 5.37 71 70.1 68 34 78 14.5 (65. 28, 63, 235, 41h 111 Hou 2 3 3.66 7 5.2 7 71 72 71 71 72 71 72 71 72 71 72 71 72 71 72 71 72 72 72 71 72 73 73 74 73 143 74 74 74 74 74 74 74										23	74	1.25										45	73	1.56
66 28, 6-3, 235, 4h ''1 Hou 2 3 9 4 6 0 522 31 97.1 134 42 84 184 180 ''1 Cin 10 ko Pay-injured		→ An exce	lient	sour	ce oi	SUIKE	outs a	na noia	5.					→ nas a liv	e an	n an	u is	WORTH K	eepini	g an ey	e on.			
E6 28, 6-3, 235, 4h 11 Hou 2 3 0 3.6 4.7 6.21 5.12 30 5.7 1.55 100 Minors 4 6 0 5.92 31 97.1 134 42 84 1.61 66. Soria, Joakim, Tex 112 kc Did Not Play- Injured Ti Can 4 0 3.22 53 64 56 27 3.53 66. Soria, Joakim, Tex 112 kc Did Not Play- Injured Ti Can 4 4 0 23.25 53 64 56 27 3.53 4.3 14 1.40 66. Soria, Joakim, Tex 112 kc Did Not Play- Injured Ti Can 4 4 0 23.65 56 4.27 5.51 15.3 Biyer beware 12 kc Di Not 5 5.2 5.2 51 1.05 Ti Can 4 4 0 2.76 76 62 2.6 1.16 61 1.52 1.53 1.65 1.53 1.65 1.65 1.65 1.65 1.65 1.65 <t< td=""><td>65. Rodriguez, Fernando, Oak</td><td>'12 Hou</td><td>2</td><td>10</td><td>0</td><td>5.37</td><td>71</td><td>70.1</td><td>68</td><td>34</td><td>78</td><td>1.45</td><td>75. Arredondo, Jose, Cin</td><td>'12 Cin</td><td>6</td><td>2</td><td>1</td><td>2.95</td><td>66</td><td>61</td><td>50</td><td>34</td><td>62</td><td>1.38</td></t<>	65. Rodriguez, Fernando, Oak	'12 Hou	2	10	0	5.37	71	70.1	68	34	78	1.45	75. Arredondo, Jose, Cin	'12 Cin	6	2	1	2.95	66	61	50	34	62	1.38
Forecast: 3 5 6 4.70 68 69 73 32 70 1.52 \rightarrow May not play a prominent role but his arm is good. Forecast: 3 4 3 3.09 65 64 45 4 27 3 1.53 \rightarrow May not play a prominent role but his arm is good. 66. Soria, Joakim, Tex 12 KC Til KC Soria, Joakim, Tex 12 KC Did Not Play - Injured 11 KC Soria, Joakim, Tex 12 KC Did Not Play - Injured 11 KC Soria, Joakim, Tex 12 KC Did Not Play - Injured 11 KC Soria, Joakim, Tex 12 KC Did Not Play - Injured 11 KC Soria, Joakim, Tex 12 KC Did Not Play - Injured 11 KC Soria, Joakim, Tex 12 KC Did Not Play - Injured 11 KC A 4 4 3 3.09 65 64 42 73 1.53 4 4 4 4 0 276 67 62 26 51 1.63 13 Moleca Soria, Joakim, Tex 11 KC Core, Aaron, KC 65. Jones, Nate, CWS 11 SF 7 6 25 2.84 73 63.1 55 22 55 1.42 10 SF 7 2 2 195 55 26 51.40 2.65 1.40 2.65 51.40 2.65		'11 Hou	2	3	0	3.96	47	52.1	51	30	57	1.55	65 29, 6-0, 190, 5th	'11 Cin	4	4	0	3.23	53	53	43	31	48	1.40
→ May not play a prominent role but his arm is good. → LeCure and Ondrusek will challenge for setup duty. 66. Soria, Joakim, Tex '12 KC Did Not Playinjured -		'10 Minors	4	6	0	5.92	31	97.1	134	42	84	1.81		'10 Cin		D	id No	ot Play -	Injure	d				
66. Soria, Joakim, Tex 12 KC Did Not Play - Injured 11 KC 5 5 24 6.5 11 Core, Aaron, KC 12 KC 3 1 2.4 5 5 1 6 5 5 1 6 5 5 3 6 6 1 1											70	1.52											73	1.53
Image: bit ware bases 11 KC 5 28 4.03 60 60.1 60 1.05		→ May not	play	a pr	omin	ent role	e but	his arm	is go	od.				→ LeCure a	and (Ondr	usek	will ch	alleng	je for se	etup d	uty.		
Buyer baware 10 KC 1 2 43 1.78 66 65.2 53 16 71 1.05 Forceast: 2 0 1.7 2.87 54 47 43 25 44 1.45 67. Casilla, Santiago, SF 12.8F 7 6 2.5 2.4 1.6 5.7 2.9 16.3.1 181 65 1.43 1.51 10.56 32, 6-0, 220, 10h 11.5F 2 2 6.1 1.4 9 1.0 0 5.73 2.9 16.3.1 1.81 65 1.27 10.56 32, 6-0, 220, 10h 11.5F 2 2 1.7 3.36 72 2 1.55 1.27 6.3 1.27 1.195, 5h 11.95, 5h 1.27, 7b 63 53 3.3 75 1.37 9 26.1 1.92, 7b 2.1 1.85 1.81 65 1.92, 7b 1.35 70 63 53 3.3 75 <td>66. Soria, Joakim, Tex</td> <td>'12 KC</td> <td></td> <td>D</td> <td>Did No</td> <td>ot Play -</td> <td>Injure</td> <td>ed</td> <td></td> <td></td> <td></td> <td></td> <td>76. Crow, Aaron, KC</td> <td>'12 KC</td> <td>3</td> <td>1</td> <td>2</td> <td>3.48</td> <td>73</td> <td>64.2</td> <td>54</td> <td>22</td> <td>65</td> <td>1.18</td>	66. Soria, Joakim, Tex	'12 KC		D	Did No	ot Play -	Injure	ed					76. Crow, Aaron, KC	'12 KC	3	1	2	3.48	73	64.2	54	22	65	1.18
Forecast: 2 0 17 2.87 54 47 43 25 44 1.45 Former Royals closer should help if 100 per cent. 112 SF 7 6 25 2.8 73 6.31 55 22 55 1.22 66 32, 60, 220, 10h 11 SF 2 2 6 1.4 9 51 33 25 45 1.12 10 SF 7 2 2 1.95 52 5.51 40 26 56 1.19 68. Jones, Nate, CWS 112 CWS 8 0 0 2.39 65 71.2 67 32 65 1.39 68. Jones, Nate, CWS 12 CWS 8 0 0 2.39 65 71.2 67 32 65 1.38 10 Minors 11 10 a 0 0.0 2.31 65 72 75 1.37 64 1.37 70 1.33 70 63 63 33 73 73 73 72 75 1.38 77 <td>66 28, 6-3, 200, 6th</td> <td>'11 KC</td> <td>5</td> <td>5</td> <td>28</td> <td>4.03</td> <td>60</td> <td>60.1</td> <td>60</td> <td>17</td> <td>60</td> <td>1.28</td> <td>64 26, 6-3, 190, 3rd</td> <td>'11 KC</td> <td>4</td> <td>4</td> <td>0</td> <td>2.76</td> <td>57</td> <td>62</td> <td>55</td> <td>31</td> <td>65</td> <td>1.39</td>	66 28, 6-3, 200, 6th	'11 KC	5	5	28	4.03	60	60.1	60	17	60	1.28	64 26, 6-3, 190, 3rd	'11 KC	4	4	0	2.76	57	62	55	31	65	1.39
→ Former Royals closer should help if 100 per cent. → Converts a lot of holds but struggles with saves. 67. Casilia, Santiago, SF	Buyer beware																							
666 32, 6.0, 220, 10th '11 SF 2 2 6 1.2 33 25 45 1.12 Sleeper '10 SF 7 2 2 1.95 52 5.5.1 40 26 56 1.19 G66 32, 6.0, 220, 10th '11 SF 7 2 2 1.95 52 5.5.1 40 26 56 1.19 Forecast: 4 1 7 3.36 72 67 60 27 57 1.30 66. Jones, Nate, CWS '12 CWS 8 0 0 2.39 65 1.2 67 32 65 1.33 655 27, 6.5, 185, 2nd '12 CWS 8 0 0 2.37 42 61 1.6 6 2 1.4 2.0 71 7.1 1.4 2.7 8 0.9 9 2.6 1.33 7 1.33 7 2.48 1.11 1.11 1.11 1.11 1.11 1.11 1.11 1.11 1.11 1.11 1.11 1.11 <											44	1.45											73	1.43
666 32, 6.0, 220, 10th '11 SF 2 2 6 1.2 33 25 45 1.12 Sleeper '10 SF 7 2 2 1.95 52 5.5.1 40 26 56 1.19 G66 32, 6.0, 220, 10th '11 SF 7 2 2 1.95 52 5.5.1 40 26 56 1.19 Forecast: 4 1 7 3.36 72 67 60 27 57 1.30 66. Jones, Nate, CWS '12 CWS 8 0 0 2.39 65 1.2 67 32 65 1.33 655 27, 6.5, 185, 2nd '12 CWS 8 0 0 2.37 42 61 1.6 6 2 1.4 2.0 71 7.1 1.4 2.7 8 0.9 9 2.6 1.33 7 1.33 7 2.48 1.11 1.11 1.11 1.11 1.11 1.11 1.11 1.11 1.11 1.11 1.11 1.11 <																								
Sleeper '10 SF 7 2 2 1.95 5.2 5.1 40 26 6 1.19 Forecast: 4 1 7 3.36 72 67 60 27 57 1.30 + Quality setup man is also capable of closing. '10 Phi 2 0 0 4.34 2.5 18.2 19 9 2.6 1.50 68. Jones, Nate, CWS '12 CWS 8 0 0 2.39 65 71.2 67 3.2 65 1.38 655 2.7, 6.5, 185, 2nd '11 Minors 2 3 1 2.85 77 6 1.38 7 2.48 11.4 7 2.48 7 2.48 1.17 1.35 Forecast: 2 3 3 4 3.4 2.4 2.7 1.37 7 2.48 1.17 1.35 Forecast: 2 3.30 68 67 66 2.5 7.2 1.37 69 Coleman, Louis, KC '12 KC 0 0 3.71 42 51 41	-	'12 SF	7	6	25	2.84	73	63.1	55	22	55	1.22	77. Bastardo, Antonio, Phi	'12 Phi	2	5	1	4.33	65	52	40	26	81	1.27
Forecast: 4 1 7 3.36 72 67 60 27 57 1.30 • Quality setup man is also capable of closing. '12 CWS 8 0 2.39 65 71.2 67 60 27 57 1.30 68. Jones, Nate, CWS '12 CWS 8 0 0 2.39 65 71.2 67 32 65 1.33 65 27, 6-5, 185, 2nd '11 Minors 2 3 1 2.86 66 64 27 76 1.38 · Jones can be lights out but will he ever close? '12 KC 0 0 3.71 4.2 2.1 176 6.66 1.33 · Jones can be lights out but will he ever close? '12 KC 0 0 3.71 4.2 2.1 4.2 6.66 1.33 · Jones can be lights out but will he ever close? '12 KC 0 0 3.71 4.2 2.6 1.37 · Sourd 14 games for Oakland last year, but imploded. '12 KC 0 0 3.71 4.2 6.6 9.1 1.22 · Soured			2	2									64 27, 5-11, 195, 5th		6									
→ Quality setup man is also capable of closing. → Scintillating K rate but command can be a problem. 68. Jones, Nate, CWS '12 CWS 8 0 0 2.39 65 71.2 67 32 65 1.38 65 27, 6-5, 185, 2nd '12 CWS 8 0 0 2.31 2.82 152.1 176 56 109 1.52 Forecast: 4 3 1 2.86 66 64 27 7 6 1.38 65 26, 6-4, 205, 3rd '12 KC 0 0 3.71 42 51 41 26 65 1.33 65 26, 6-4, 205, 3rd '12 KC 0 0 3.71 42 51 41 26 65 1.33 65 26, 6-4, 205, 3rd '12 KC 0 0 3.71 42 51 41 26 65 1.33 70. Watson, Tony, Pit '12 KC 1 42 52 53 82 1.51 70. Watson, Tony, Pit '12 Pit 5 2 0 3.86 65	Sleeper			2											2	-								
68. Jones, Nate, CWS '12 CWS 8 0 0 2.3 12 3.2 65 7.1 67 3.2 65 1.38 65 27, 6-5, 185, 2nd '12 CWS 8 0 0 2.3 12 3.2 1.2 3.2 1.2 3.2 65 1.38 7 2.48 665 27, 6-5, 185, 2nd '11 Minors 2 3 1.2 3.6 66 66 64 2.7 76 1.38 7 2.48 69. Coleman, Louis, KC '12 KC 0 0 3.71 42 51 41 26 65 1.33 7 2.48 59.2 44 26 64 1.37 7 2.48 59.2 44 26 64 1.17 7 3.3 4.30 2.2 66 58.2 61 2.8 69 1.52 65 26, 6-4, 205, 3rd '14 C 1 2.87 48 59.2 44 26 1.33 9 3.21 66 69 53 9 57 54 28										21	51	1.50											15	1.57
65 27, 6-5, 185, 2nd '11 Minors 2 3 12 3.2 4.2 6.3 5.8 27 67 1.34 '10 Minors 11 6 0 4.08 28 152.1 176 56 109 1.52 Forecast: 4 3 1 2.86 66 64 27 76 1.38 - Jones can be lights out but will he ever close? '12 KC 0 0 3.71 42 51 41 26 65 1.31 65 26, 6-4, 205, 3rd '12 KC 0 0 3.71 42 51 41 26 65 1.31 65 26, 6-4, 205, 3rd '12 KC 0 0 3.71 42 51 41 26 65 1.31 '10 Minors 7 3 7 2.15 42 92 42 1.34 66 1.34 '10 Minors 7 3 7 2.15 42 92 1.34 66 1.34 66 1.34 66 69 65 39<		, duality	Jorap	- mai				0.000													p. 0.0.			
10 Minors 11 6 0 4.08 28 152.1 176 56 109 1.52 Forecast: 4 3 1 2.86 66 66 64 27 76 1.38 • Jones can be lights out but will he ever close? '12 KC 0 0 3.71 42 51 41 26 65 1.31 65 26, 6-4, 205, 3rd '12 KC 0 0 3.71 42 51 41 26 65 1.31 65 26, 6-4, 205, 3rd '11 KC 1 4 1 2.87 48 59.2 44 26 64 1.17 '10 Minors 7 3 7 2.15 42 92 62 25 1.31 64 28, 6-3, 195, 4th '12 Atl 5 4 0 3.22 66 58.8 53 43 96 1.09 1.20 1.09 1.20 1.09 1.20 1.09 1.20 1.09 1.20 1.20 1.20 1.20 1.20 1.20 1.20 1.20	68. Jones, Nate, CWS	'12 CWS	8	0	0	2.39	65	71.2	67	32	65	1.38	78. Cook, Ryan, Oak	'12 Oak	6	2	14	2.09	71	73.1	42	27	80	0.94
Forecast: 4 3 1 2.86 66 66 64 27 76 1.38 \rightarrow Jones can be lights out but will he ever close? '12 KC 0 0 0 3.71 42 51 41 26 65 1.31 69. Coleman, Louis, KC '12 KC 0 0 0 3.71 42 51 41 26 65 1.31 65 26, 6-4, 205, 3rd '12 KC 0 0 3.71 42 51 41 26 65 1.31 10 Minors 7 3 7 2.15 42 92 62 25 103 0.95 Forecast: 3 2 0 3.91 66 69 65 39 82 1.51 \rightarrow Just one of several great young KC bullpen arms. '12 Pit 5 2 0 3.38 68 53.1 37 23 53 1.13 65 27, 6-4, 220, 3rd '12 Pit 5 2 0 3.95 43 41 34 20 37	65 27, 6-5, 185, 2nd			3								1.34	64 25, 6-2, 215, 3rd			1							7	2.48
$ + \text{ Jones can be lights out but will he ever close?} + \text{ Saved 14 games for Oakland last year, but imploded.} $ $ 69. \text{ Coleman, Louis, KC} = \frac{12 \text{ KC} & 0 & 0 & 0 & 3.71 & 42 & 51 & 41 & 26 & 65 & 1.31 \\ \hline 0.5 & 26, 6.4, 205, 3rd = \frac{112 \text{ KC} & 1 & 4 & 1 & 2.87 & 48 & 59.2 & 44 & 26 & 64 & 1.17 \\ \hline 10 \text{ Minors } 7 & 3 & 7 & 2.15 & 42 & 92 & 62 & 25 & 103 & 0.95 \\ \hline \text{Forecast: } 3 & 2 & 0 & 3.91 & 66 & 69 & 65 & 39 & 82 & 1.51 \\ \Rightarrow \text{ Just one of several great young KC bullpen arms.} + \text{Just one of several great young KC bullpen arms.} + \text{Reduced workload paid off in second half.} $ $ 70. \text{ Watson, Tony, Pit} = \frac{12 \text{ Pit} & 5 & 2 & 0 & 3.38 & 68 & 53.1 & 37 & 23 & 53 & 1.13 \\ \hline 10 \text{ Minors } 6 & 4 & 2 & 2.67 & 34 & 111.1 & 82 & 24 & 105 & 0.95 \\ \hline \text{Forecast: } 3 & 3 & 4 & 3.48 & 74 & 62 & 47 & 29 & 69 & 1.23 \\ \hline 10 \text{ Minors } 6 & 4 & 2 & 2.67 & 34 & 111.1 & 82 & 24 & 105 & 0.95 \\ \hline \text{Forecast: } 3 & 3 & 4 & 3.48 & 74 & 62 & 47 & 29 & 69 & 1.23 \\ \hline \text{Forecast: } 3 & 3 & 4 & 3.48 & 74 & 62 & 47 & 29 & 69 & 1.23 \\ \hline \text{Forecast: } 3 & 3 & 4 & 3.48 & 74 & 62 & 47 & 29 & 69 & 1.23 \\ \hline \text{Forecast: } 3 & 3 & 4 & 3.48 & 74 & 62 & 47 & 29 & 69 & 1.23 \\ \hline \text{Forecast: } 3 & 3 & 4 & 3.48 & 74 & 62 & 47 & 29 & 69 & 1.23 \\ \hline \text{Forecast: } 3 & 3 & 4 & 3.48 & 74 & 62 & 47 & 29 & 69 & 1.23 \\ \hline \text{Forecast: } 3 & 3 & 4 & 3.48 & 74 & 62 & 47 & 29 & 69 & 1.23 \\ \hline \text{Forecast: } 3 & 3 & 4 & 3.48 & 74 & 62 & 47 & 29 & 69 & 1.23 \\ \hline \text{Forecast: } 3 & 3 & 4 & 3.48 & 74 & 62 & 47 & 29 & 69 & 1.23 \\ \hline \text{Forecast: } 3 & 3 & 4 & 3.48 & 74 & 62 & 47 & 29 & 69 & 1.23 \\ \hline \text{Forecast: } 2 & 4 & 1 & 3.32 & 70 & 76 & 72 & 36 & 69 & 1.42 \\ \hline \text{Forecast: } 2 & 4 & 1 & 3.32 & 70 & 76 & 72 & 36 & 69 & 1.42 \\ \hline \text{Forecast: } 2 & 4 & 1 & 3.32 & 70 & 76 & 72 & 36 & 69 & 1.42 \\ \hline \text{Forecast: } 2 & 4 & 1 & 3.32 & 70 & 76 & 72 & 36 & 69 & 1.42 \\ \hline \text{Forecast: } 2 & 4 & 1 & 1.3.2 & 70 & 76 & 72 & 36 & 69 & 1.42 \\ \hline \text{Forecast: } 3 & 3 & 4 & 3.48 & 74 & 62 & 47 & 29 & 69 & 1.23 \\ \hline \text{Forecast: } 3 & 3 & 4 & 3.48 & 74 & 62 & 47 & 29 & 69 & 1$													Sleeper											
69. Coleman, Louis, KC '12 KC 0 0 3.71 42 51 41 26 65 1.31 65 26, 6-4, 205, 3rd '12 KC 1 4 1 2.87 48 59.2 44 26 64 1.17 '10 Minors 7 3 7 2.15 42 92 62 25 103 0.95 Forecast: 3 2 0 3.31 66 69 65 39 82 1.51 - Just one of several great young KC bullpen arms. '12 Pit 5 2 0 3.38 68 53.1 37 23 53 1.13 (65) 27, 6.4, 220, 3rd '12 Pit 5 2 0 3.38 68 53.1 37 23 53 1.13 (65) 27, 6.4, 220, 3rd '12 Pit 5 2 0 3.38 68 53.1 37 23 53 1.13 (65) 27, 6.4, 220, 3rd '11 Pit 2 2 0 3.95 43 41										27	/6	1.38											72	1.36
65 26, 6-4, 205, 3rd '11 KC 1 4 1 2.87 48 59.2 44 26 64 1.17 '10 Minors 7 3 7 2.15 42 92 62 25 103 0.95 Forecast: 3 2 0 3.91 66 69 65 39 82 1.51 Just one of several great young KC bullpen arms. '12 Pit 5 2 0 3.95 43 41 34 20 37 1.32 65 27, 6-4, 220, 3rd '12 Pit 5 2 0 3.95 43 41 34 20 37 1.32 70. Watson, Tony, Pit '12 Pit 5 2 0 3.95 43 41 34 20 37 1.32 '10 Minors 6 4 2 2.67 34 111.1 82 24 105 0.95 '65 27, 6-4, 220, 3rd '11 Pit 2 2 2.67 34 111.1 82 24 105 9.95				; iigri	115 00	it Dut w			56:						4 yai	1165		Janiailu	i last y	eai, bu	timpi	oueu.		
'10 Minors 7 3 7 2.15 42 92 62 25 103 0.95 Forecast: 3 2 0 3.91 66 69 65 39 82 1.51 70. Watson, Tony, Pit '12 Pit 5 2 0 3.38 68 53.1 37 23 53 1.13 65 27, 6-4, 220, 3rd '12 Pit 5 2 0 3.38 68 53.1 37 23 53 1.13 655 27, 6-4, 220, 3rd '12 Pit 5 2 0 3.38 68 53.1 37 23 53 1.13 (65 27, 6-4, 220, 3rd '12 Pit 5 2 0 3.95 43 41 34 20 37 1.32 '10 Minors 6 4 2 2.67 34 111.1 82 24 105 9.95 13.23 10 10.28 45 72 65 30 62 1.32 '10 Minors 6 4 2	69. Coleman, Louis, KC	'12 KC	0	0	0	3.71	42	51	41	26	65	1.31	79. Venters, Jonny, Atl	'12 Atl	5	4	0	3.22	66	58.2	61	28	69	1.52
Forecast: 3 2 0 3.91 66 69 65 39 82 1.51 → Just one of several great young KC bullpen arms. '12 Pit 5 2 0 3.38 68 53.1 37 23 53 1.13 65 27, 6-4, 220, 3rd '12 Pit 5 2 0 3.95 43 41 34 20 37 1.32 '10 Minors 6 4 2 2.67 34 111.1 82 24 105 0.95 '10 Minors 6 4 2 2.67 34 111.1 82 24 105 0.95 '10 Minors 6 4 2 2.67 34 111.1 82 24 105 0.95 '10 Minors 6 4 2 2.67 34 111.1 82 24 105 0.95 '10 Minors 6 4 2 2.67 34 112 9 9 1.23 '10 Minors 6 4 2 2.67 3	65 26, 6-4, 205, 3rd	'11 KC	1	4	1	2.87	48	59.2	44	26	64	1.17	64 28, 6-3, 195, 4th	'11 Atl	6	2	5	1.84	85	88	53	43	96	1.09
→ Just one of several great young KC bullpen arms. → Reduced workload paid off in second half. 70. Watson, Tony, Pit '12 Pit 5 2 0 3.38 68 53.1 37 23 53 1.13 65 27, 6-4, 220, 3rd '11 Pit 2 2 0 3.95 43 41 34 20 37 1.32 '10 Minors 6 4 2 2.67 34 111.1 82 24 105 0.95 '10 Minors 6 4 2 2.67 34 111.1 82 24 105 0.95 '10 Minors 6 4 2 2.67 34 111.1 82 24 105 0.95 '10 Minors 6 4 2 2.67 34 111.1 82 24 105 0.95 '10 Minors 6 4 2 2.67 34 112 9 9 1.23 '10 ChC 7 9 1 4.09 29 136.1 136 68 119 1.50 <td></td> <td>'10 Minors</td> <td></td> <td></td> <td></td> <td></td> <td>42</td> <td></td> <td></td> <td></td> <td>103</td> <td>0.95</td> <td></td> <td>'10 Atl</td> <td>4</td> <td>4</td> <td>1</td> <td>1.95</td> <td>79</td> <td>83</td> <td></td> <td>39</td> <td></td> <td></td>		'10 Minors					42				103	0.95		'10 Atl	4	4	1	1.95	79	83		39		
70. Watson, Tony, Pit '12 Pit 5 2 0 3.38 68 53.1 37 23 53 1.13 65 27, 6-4, 220, 3rd '11 Pit 2 2 0 3.38 68 53.1 37 23 53 1.13 655 27, 6-4, 220, 3rd '11 Pit 2 2 0 3.95 43 41 34 20 37 1.32 '10 Minors 6 4 2 2.67 34 111.1 82 24 105 0.95 Forecast: 3 3 4 3.48 74 62 47 29 69 1.23											82	1.51									54	28	70	1.44
65 27, 6-4, 220, 3rd '11 Pit 2 2 0 3.95 4.3 4.1 34 20 37 1.32 '10 Minors 6 4 2 2.67 34 11.1 82 24 105 0.95 Forecast: 3 3 4 3.48 74 62 47 29 69 1.23		→ Just one	e of s	evera	al gre	eat you	ng K(C bullpe	en arm	IS.				→ Reduced	l wor	kloa	d pa	id off in	Seco	nd half.				
65 27, 6-4, 220, 3rd '11 Pit 2 2 0 3.95 4.3 4.1 34 20 37 1.32 '10 Minors 6 4 2 2.67 34 11.1 82 24 105 0.95 Forecast: 3 3 4 3.48 74 62 47 29 69 1.23	70. Watson, Tony, Pit	'12 Pit	5	2	0	3.38	68	53.1	37	23	53	1.13	80. Gorzelanny, Tom, Mil	'12 Wsh	4	2	1	2.88	45	72	65	30	62	1.32
Forecast: 3 3 4 3.48 74 62 47 29 69 1.23		'11 Pit	2	2	0	3.95	43	41	34	20	37	1.32	64 30, 6-2, 205, 9th	'11 Wsh	4	6	0	4.03	30	105	102	33	95	1.29
														-										
→ Progressing steadily toward a bigger role. → Versatile veteran gives Brew Crew some options.									47	29	69	1.23											69	1.42
		→ Progres	sing	stead	dily to	oward a	a bigg	er role.						→ Versatile	vete	eran	give	s Brew	Crew	some c	ption	S.		



Rk. Name, team												Rk. Name, team											
FV Age, Ht, Wt, Season		W	L	Sv	ERA	G	IP	Н	BB	SO	WHIP	FV Age, Ht, Wt, Season		w	L	Sv	ERA	G	IP	Н	BB	SO	WHIF
81. Gonzalez, Michael, Mil	'12 Wsh	0	0	0	3.03	47	35.2	31	16	39	1.32	91. Hefner, Jeremy, NYM	'12 NYM	4	7	0	5.09	26	93.2	110	18	62	1.3
64 34, 6-2, 215, 11th	'11 Bal/Tex	2	2	1	4.39	56	53.1	51	21	51	1.35	62 27, 6-4, 215, 2nd	'11 Minors	9	7	0	4.98	28	157.1	178	61	120	1.5
	'10 Bal	1	3	1	4.01	29	24.2	18	14	31	1.30		'10 Minors	11	8	0	2.95	28	167.2	156	51	115	1.2
	Forecast:	3	3	4	2.59	66	59	56	27	65	1.41			5	3	2			67	65	15	56	1.1
	→ Specialis	st hel	d left	ties t	to .179	BA, 1	I HR in	2012.					→ Versatile H	lefr	ner r	nust	find h	is big-	league i	niche.			
82. Stammen, Craig, Wsh	'12 Wsh	6	1	1	2.34	59	88.1	70	36	87	1.20	92. Cedeno, Xavier, Hou	'12 Hou	0	1	1	3.77	44	31	30	14	36	1.42
63 29, 6-4, 225, 5th	'11 Wsh	1	1	0	0.87	7	10.1	3	4	12	0.68	62 26, 6-1, 205, 3rd	'11 Hou	0	0	0	27.00	3	1.2	7	0	0	4.1
	'10 Wsh	4	4	0	5.13	35	128	151	41	85	1.50		'10 -			[Did Not	Play					
	Forecast:	2	4	0	3.09	66	70	67	27	72	1.34		Forecast:	2	5	5	3.26	74	58	65	29	63	1.6
	→ Failed ea	x-star	rter n	IOW (excels	as a i	middle r	nan.					→ Good situa	atio	nal I	efty	may s	ee his	role exp	band.			
83. Logan, Boone, NYY	'12 NYY	7	2	1	3.74	80	55.1	48	28	68	1.37	93. Thornton, Matt, CWS	'12 CWS	4	10	3	3.46	74	65	63	17	53	1.2
63 28, 6-5, 215, 8th	'11 NYY	5	2	0	3.46	64	41.2	43	13	46	1.34	62 36, 6-6, 235, 10th	'11 CWS	2	5	3			59.2	60	21	63	1.2
2 0, 0 0, 210, 001	'10 NYY	2	0	0	2.93	51	40	34	20	38	1.35			5	4	8			60.2	41	20	81	1.0
	Forecast:	4	3	2	3.77	73	62	59	37	70				3	5	3			61	56	20	59	1.2
	→ Logan sl												→ Didn't pan										
84. Crain. Jesse. CWS	'12 CWS	2	3	0	2.44	51	48	29	23	60	1.08	94. Resop, Chris, Oak	'12 Pit	1	4	1	3.91	61	73.2	81	24	46	1.4
63 31, 6-1, 215, 10th	12 CWS	2	3	1	2.44	67	40 65.1	29 50	23 31	70	1.00	62 30, 6-3, 225, 8th	12 Fit	5	4	1	4.39		69.2	73	24 30	40 79	1.4
Sleeper	'10 Min	0 1	3 1	1	2.02 3.04	71	68	50 53	27	62	1.24	<u> </u>		5 0	4	0			09.2 21	73 15	30 13	79 26	1.4
olecpei	Forecast:	4	1	2	2.73	60	56	45	33	68	1.39			3	2	4			67	67	27	53	1.4
	→ Can don												→ Veteran wa										
85. Rauch, Jon, Mia	'12 NYM	3	7	4	3.59	73	57.2	45	12	42	0.99	95. Frasor, Jason, Tex	'12 Tor	1	1	0	4.12	50	43.2	42	22	53	1.4
63 34, 6-11, 290, 11th	'11 Tor	5	4	11	4.85	53	52	43 56	14	36	1.35	62 35, 5-9, 180, 10th		3	3	0	3.60		43.2	42 58	26	57	1.4
<u> </u>	'10 Min	3		21	3.12	59	57.2	61	14	46	1.30	<u>02</u> 33, 3-3, 100, 1001		3	4	4			63.2	61	20	65	1.3
	Forecast:	2		6	3.55	69	66	60	24	55				3	4	- 0			66	60	36	67	1.4
	→ Towering												→ Can pitch										
86. Strop, Pedro, Bal	'12 Bal	5	2	3	2.44	70	66.1	52	37	58	1.34	96. McHugh, Collin, NYM	'12 NYM	0	4	0	7.59	8	21.1	27	8	17	1.64
63 27, 6-0, 215, 5th	'11 Tex/Bal	2	1	0	2.05	23	22	15	10	21	1.14	62 25, 6-2, 195, 2nd		9	4	3			129	125	46	139	1.3
<u> </u>	'10 Tex	0	0		10.13	15	10.2	17	11	11	2.62	,,,		7	8	1				139	38	129	1.3
	Forecast:	2	3	5	2.91	68	65	62	45	61	1.65		Forecast:	2	4	0	3.79	32	76	84	43	68	1.6
	→ Strop ha	as tale	ent bi	ut di	d blow	seve	n saves	in 20	12.				→ Has upside	e bi	ut m	ay b	e cau	ght in f	the num	bers g	jame.		
87. Russell, James, ChC	'12 ChC	7	1	2	3.25	77	69.1	67	23	55	1.30	97. Cosart, Jarred, Hou	'12 Minors	6	7	0	3.30	21	114.2	109	51	92	1.4
63 27, 6-4, 200, 4th	'11 ChC	1	6	0	4.12	64	67.2	76	14	43	1.33	62 22, 6-3, 180, 1st			10	0			144.1	131	56	101	1.3
	'10 ChC	1	1	0	4.96	57	49	55	11	42	1.35	AL ROY candidate		7	3	0			71.1	60	16	77	1.0
	Forecast:	4	3	5	2.90	65	62	64	24	54			Forecast:	4	4	2			60	66	34	66	1.6
	→ Equally	effect	tive a	igair	nst lefti	es an	d rightie	es.					→ Do the Ast	ros	wa	nt hi	m to s	tart or	close in	MLB	?		
88. Belisle, Matt, Col	'12 Col	3	8	3	3.71	80	80	91	18	69	1.36	98. Howell, J.P., LAD	'12 TB	1	0	0	3.04	55	50.1	39	22	42	1.2
62 32, 6-4, 225, 10th	'11 Col	10	4	0	3.25	74	72	77	14	58	1.26	62 29, 6-0, 190, 8th	'11 TB	2	3	1				30	18	26	1.57
	'10 Col	7		1	2.93	76	92	84	16	91			'10 TB				ot Play						
	Forecast:		3				71				1.32			3	1		3.09		64	54	29	57	1.3
	→ The Roo	ckies i	rely ł	neav	ily on l	him to	bridge	the ga	ap.				→ Former Ra	ay s	hou	ld ei	njoy pi				vine.		
89. Benoit, Joaquin, Det	'12 Det	5	3	2	3.68	73	71	59	22	84	1.14	99. Familia, Jeurys, NYM	'12 NYM	0	0	0	5.84	8	12.1	10	9	10	1.5
62 35, 6-3, 220, 12th	'11 Det	4	3	2		66	61	47	17	63	1.05	62 23, 6-4, 230, 2nd	'11 Minors	5	5	0			124		43	132	1.2
Buyer beware	'10 TB	1	2	1	1.34	63	60.1	30	11	75	0.68	20, 0 1, 200, 210		6	9	0			124	117	43 74	137	1.5
· · · · · · · · · · · · · · · · · · ·	Forecast:		6		4.16	65	67	74	27		1.51			1	2		3.66		59	56	36		1.5
	→ Benoit's												→ Impressive										
90. Henderson, Jim, Mil	'12 Mil	1	3	3	3.52	36	30.2	26	13	45	1.27	100. Duensing, Brian, Min	'12 Min	4	12	0	5.12	55	109	126	27	69	1.4
62 30, 6-5, 190, 2nd	'11 Minors	7		5	4.28	42	50.2 61	46	31	43 69	1.27	61 30, 6-0, 205, 5th		4 9		0			161.2		52	115	1.4
<u>v</u> 50,00,130,210	'10 Minors	4			4.20 5.46	42	61	40 49	35	60	1.20	00,00,200,0		9 10			2.62		130.2		35	78	1.2
	Forecast:	3	5	2	3.38	65	64	66	33		1.55			5		0			81	86	19		1.3
	→ Late blo									••			→ Has some										
	2010 510							- 12 -													J.		



: as a 3 3 3 3 3 3 3 3 3 3 3 3 3 3 3 3 3 3 3	2 3 0 3 ry ef 2 0 0 2 d Ko 3 9 4	1 2 0 2 ffficie 1 0 4 2 conto 0	0 3 0 1 ent, i 0 0 0 4	2.06 4.44 10.13 2.86 s Fien 2.47 3.00 <u>3.60</u> 2.95	35 23 2 66 a late 44 7 24	IP 44 63 19 61 many b 35 26.1 2.2 66 e bloom 43.2 6	49 51 15 66 pats. 25 29 4 66 er?	BB 29 31 17 39 9 8 0 20	SO 47 68 27 66 32 27 0 57	1.77 1.30 1.68 1.72 0.97 1.41 1.50	Fk. Name, team FV Age, Ht, Wt, Season 111. Lyon, Brandon, NYM 60 33, 6-1, 200, 11th 112. Chamberlain, Joba, NYY 60 27, 6-2, 250, 7th	'12 Hou/Tor '11 Hou '10 Hou Forecast: → After a bu '12 NYY '11 NYY	W 4 3 6 1 ounc 1 2	e-ba	<u>Sv</u> 1 4 20 10 ack y 0 0		G 67 15 79 57 on ma 22 27	IP 61 13.1 78 52 y play a 20.2 28.2	н 56 27 68 64 а big r 26 23	BB 20 5 31 20 ole. 6 7	SO 63 6 54 46 22 22 24	WHIP 1.25 2.40 1.27 1.62 1.55 1.05
: as a 3 3 3 3 3 3 3 3 3 3 3 3 3 3 3 3 3 3 3	0 5 2 1 2 3 0 3 7 7 9 4	3 6 0 2 Doser 1 2 0 2 fficie 1 0 4 2 conto	1 0 3 and 0 3 0 1 ent, i 0 0 0 0 4	4.91 3.43 1.89 3.39 didn't 2.06 4.44 10.13 2.86 5 Fien 2.47 3.00 3.60 2.95	60 72 25 72 miss 35 23 2 66 a late 44 7 24	44 63 19 61 many b 35 26.1 2.2 66 bloom 43.2	49 51 15 66 pats. 25 29 4 66 er?	29 31 17 39 9 8 0	47 68 27 66 32 27 0	1.77 1.30 1.68 1.72 0.97 1.41 1.50	111. Lyon, Brandon, NYM 60 33, 6-1, 200, 11th 112. Chamberlain, Joba, NYY	'11 Hou '10 Hou Forecast: → After a ba '12 NYY '11 NYY	4 3 6 1 ounc	2 3 6 3 xe-ba	1 4 20 10 ack y	3.10 11.48 <u>3.12</u> 5.54 year, Lyo 4.35	67 15 79 57 on ma	61 13.1 78 52 y play a 20.2	56 27 68 64 a big r 26	20 5 31 20 role.	63 6 54 46 22	1.25 2.40 1.27 1.62
: as a 3 ; y ver 3 ; aldee 3 ;	5 2 1 2 3 0 3 7 9 4	6 0 2 0 0 2 ffficie 1 0 2 ffficie 0 4 2 0 0 2 0 0 0	0 0 3 and 0 3 0 1 ent, i 0 0 0 0 0 4	3.43 1.89 3.39 didn't 2.06 4.44 10.13 2.86 5 Fien 2.47 3.00 3.60 2.95	72 25 72 miss 35 23 2 66 a late 44 7 24	63 19 61 many b 35 26.1 2.2 66 e bloom 43.2	51 15 66 pats. 25 29 4 66 er?	31 17 39 9 8 0	68 27 66 32 27 0	1.30 1.68 1.72 0.97 1.41 1.50	60 33, 6-1, 200, 11th	'11 Hou '10 Hou Forecast: → After a ba '12 NYY '11 NYY	3 6 1 ounc	3 6 3 xe-ba	4 20 10 ack y	11.48 <u>3.12</u> 5.54 year, Lyo 4.35	15 79 57 on ma	13.1 78 52 ny play a 20.2	27 68 64 a big r 26	5 31 20 role.	6 54 46 22	2.40 1.27 1.62 1.55
: as a ; y ver 3 : alder 5 :	2 1 2 3 0 3 7 7 2 0 0 2 0 0 2 0 0 2 0 0 2 0 0 2 4	0 2 Doser 1 2 0 2 ffficie 1 0 2 ffficie 1 0 4 2 conto 0 0	0 3 and 0 3 0 1 ent, i 0 0 0 0 4	1.89 3.39 didn't 2.06 4.44 10.13 2.86 5 Fien 2.47 3.00 3.60 2.95	25 72 miss 35 23 2 66 a late 44 7 24	19 61 many b 35 26.1 2.2 66 e bloom 43.2	15 66 pats. 25 29 4 66 er?	17 39 9 8 0	27 66 32 27 0	1.68 1.72 0.97 1.41 1.50	112. Chamberlain, Joba, NYY	'10 Hou Forecast: → After a bo '12 NYY '11 NYY	6 1 ounc	6 3 xe-ba	20 10 ack y	3.12 5.54 /ear, Lyo 4.35	79 57 on ma	78 52 ly play a 20.2	68 64 a big r 26	31 20 role.	54 46 22	1.27 1.62 1.55
: as a as a ; ; y ver ; alder ; ;	1 2 3 0 3 7 y ef 2 0 0 2 d Ko 3 9 4	2 Doser 1 2 0 2 ffficie 1 0 4 2 Conto 0	3 and 0 3 0 1 ent, i 0 0 0 0 4	3.39 didn't 2.06 4.44 10.13 2.86 s Fien 2.47 3.00 3.60 2.95	72 miss 35 23 2 66 a late 44 7 24	61 many b 35 26.1 2.2 66 e bloom 43.2	66 pats. 25 29 4 66 er?	39 9 8 0	66 32 27 0	1.72 0.97 1.41 1.50		Forecast: → After a be '12 NYY '11 NYY	1 ounc 1	3 xe-ba	10 ack y 0	5.54 vear, Lyo 4.35	57 on ma 22	52 ay play a 20.2	64 a big r 26	20 role. 6	46 22	1.62 1.55
as a 3 ; y ver 3 3 3 3 3 3 3 3 3 3 3 3 3	a clo 2 3 0 3 7 y ef 2 0 2 0 2 d Ko 3 9 4	1 2 0 2 ffficie 1 0 4 2 conto 0	and 0 3 0 1 ent, i 0 0 0 0 4	didn't 2.06 4.44 10.13 2.86 s Fien 2.47 3.00 3.60 2.95	miss 35 23 2 66 a late 44 7 24	many k 35 26.1 2.2 66 e bloom 43.2	25 29 4 66 er?	9 8 0	32 27 0	0.97 1.41 1.50		→ After a be '12 NYY '11 NYY	ounc	e-ba	ack y	4.35	on ma	20.2	a big r 26	ole.	22	1.55
3 ; y ver 3 ; alder 5 ;	3 0 3 ry ef 2 0 0 2 d Ko 3 9 4	2 0 2 fficie 1 0 4 2 conto	3 0 1 ent, i 0 0 0 0 4	4.44 10.13 2.86 s Fien 2.47 3.00 <u>3.60</u> 2.95	23 2 66 a late 44 7 24	26.1 2.2 66 e bloom 43.2	29 4 66 er?	8 0	27 0	1.41 1.50		'11 NYY										
3 ; y ver 3 ; alder 5 ;	3 0 3 ry ef 2 0 0 2 d Ko 3 9 4	2 0 2 fficie 1 0 4 2 conto	3 0 1 ent, i 0 0 0 0 4	4.44 10.13 2.86 s Fien 2.47 3.00 <u>3.60</u> 2.95	23 2 66 a late 44 7 24	26.1 2.2 66 e bloom 43.2	29 4 66 er?	8 0	27 0	1.41 1.50		'11 NYY										
; y ver s aldee s s	0 3 ry ef 2 0 0 2 d Ko 0 3 9 4	0 2 ffficie 1 0 4 2 conto	0 1 ent, i 0 0 0 4	10.13 2.86 s Fien 2.47 3.00 3.60 2.95	2 66 a late 44 7 24	2.2 66 e bloom 43.2	4 66 er?	0	0	1.50	 , 		-	· ·	Ŭ	2.00		20.2			/4	
y ver	2 0 2 d Ko 3 9 4	fficie 1 0 4 2 0 0	1 ent, i 0 0 0 4	2.86 s Fien 2.47 3.00 3.60 2.95	66 a late 44 7 24	66 e bloom 43.2	66 er?	20	57		Buyer beware	'10 NYY	3	4	3	4.40	73	71.2	71	22	77	1.30
alder	2 0 2 d Ko 0 3 9 4	1 0 4 2 Conto	0 0 0 4	2.47 3.00 3.60 2.95	44 7 24	43.2				1.30		Forecast:	2	5	3		55	55	52	17	57	1.25
alde	0 0 2 d Ko 0 3 9 4	0 4 2 conto	0 0 4	3.00 3.60 2.95	7 24		24					→ Still has a	a gre	eat a	rm b	ut is to	o risky	for fan	tasy.			
alde	0 2 d Ko 0 3 9 4	4 2 conto	0 4	3.60 2.95	24	6	- 34	12	44	1.05	113. Lindstrom, Matt, CWS	'12 Bal/Ari	1	0	0	2.68	46	47	45	14	40	1.26
alde	2 d Ko 0 3 9 4	2 Conto	4	2.95			4	3	6	1.17	60 33, 6-3, 220, 7th	'11 Col	2	2	2	3.00	63	54	52	14	36	1.22
alde	d Ko 0 3 9 4	onto				45	42	15	38	1.27		'10 Hou	2	5	23	4.39	58	53.1	68	20	43	1.65
5 5	0 3 9 4	0	os st	ruck o	61	61	56	20	52	1.25		Forecast:	2	5	0	3.36	67	67	67	20	59	1.30
6 6	3 9 4				ut ove	r one p	er inni	ng.				→ Another	powe	er ar	m fo	r the Pa	ale Ho	se bullp	oen.			
3	9 4		0	1.80	5	5	2	2	6	0.80	114. Rodriguez, Henry, Wsh	'12 Wsh	1	3	9	5.83	35	29.1	19	22	31	1.40
:	4	4	3	3.35	35	78	72	33	64	1.35	60 26, 6-1, 225, 5th	'11 Wsh	3	3	2	3.56	59	65.2	54	45	70	1.51
		4	0	3.03	27	133.2		38	124	1.21		'10 Oak	1	0	0	4.55	29	27.2	25	13	33	1.37
		3 moti		2.65 ofter so	52 olid ye	51 ar at A		25	60	1.25		Forecast: → Hard thro		2 blev			59 old las	54 t year.	47	39	66	1.59
	2		2	3.98	63	40.2		24	38	1.50	115. Aceves, Alfredo, Bos	'12 Bos		10	25	5.36	69	84	80	31	75	1.32
	1	3	3	3.13	46	69	63	23	69	1.25	60 30, 6-3, 220, 6th	'11 Bos	10	2	2		55	114	84	42	80	1.11
-	4 2	3	0 4	2.95 3.44	39 76	79.1 55	88 53	27 28	68 59	1.45 1.47	Buyer beware	'10 NYY Forecast:	3	0 10	1	3.00 4.87	10 45	12 61	10 53	4 21	2 60	1.17 1.21
						p holds			29	1.47		→ The whe								21	00	1.21
	0	1	2	3.68	18	14.2	10	9	14	1.30	116. Smith, Joe, Cle	'12 Cle	7	4	0	2.96	72	67	53	25	53	1.16
	2	5	7	2.68	43	53.2		25	78	1.29	59 29, 6-2, 205, 7th	'11 Cle	3	3	0	2.01	71	67	52	21	45	1.09
	3		1	5.68	27	122		80	115	1.71	20, 0 2, 200, 141	'10 Cle	2	2	0		53	40	30	24	32	1.35
	4	3	3	3.40	55	53	46	39	60	1.60		Forecast:	3	2	1	3.18	74	65	56	24	48	1.23
ian (giar	nt ca	in be	e 'effec	tively	wild'.						→ Smith sh	ould	garı	ner a	lot of h	nolds a	and app	earar	nces.		
	6	5	2	4.61	70	68.1	78	20	55	1.43	117. Peralta, Joel, TB	'12 TB	2	6	2	3.63	76	67	49	17	84	0.99
	4	7	1	3.50	72	72	65	16	61	1.13	59 37, 5-11, 205, 9th	'11 TB	3	4	6	2.93	71	67.2	44	18	61	0.92
	3	5	0	2.78	53	58.1	54	15	46	1.18		'10 Wsh	1	0	0	2.02	39	49	30	9	49	0.80
	2		0	4.50		76		25	61	1.43		Forecast:	0				65	62	65	25	64	1.45
n rig	ht-h	hano	der s	should	add s	olid de	pth.					→ In fantas	y lea	igue	s wit	h holds	, Pera	llta has	value			
	1	4	0	5.45	12	38	47	15	25	1.63	118. Lopez, Wilton, Col	'12 Hou	6	3	10	2.17	64	66.1	61	8	54	1.04
6	8	6	0	4.33	27			56	120	1.51	59 29, 6-0, 205, 5th	'11 Hou	2	6	0	2.79	73	71	72	18	56	1.27
	5	8	0	5.96	24		117	50	101	1.68		'10 Hou	5	2	1		68	67	66	5	50	1.06
		5	1	3.55		66		20	49	1.20		Forecast:	4	3	3			53	56	17	49	1.38
rosp	ect	t has	s tale	ent but	need	s more	result	S.				→ Acquired	fron	n Ho	usto	n, he'll	set up	o for Bet	tanco	urt.		
	1		1					23			119. Aardsma, David, NYY	'12 NYY	0	0			1	1	1	1	1	2.00
	6	3	0	3.03	69			24	57	1.11	59 31, 6-3, 205, 8th	'11 Minors	0	1			5	4	8	4	5	3.00
	2	2	1		70				69	1.38	Buyer beware		0	6			53	49.2	33	25	49	1.17
									55	1.35											54	1.35
:			_												-		-					
: y situ																						1.26
: y situ											58 33, 6-4, 230, 12th											1.15
: y situ	1																					1.60 1.58
: y situ								10	40	1.20											55	1.00
_	situ	6 2 3 situati 1 5 1 2	6 3 2 2 3 4 situational 1 2 5 5 1 7 2 1	6 3 0 2 2 1 3 4 4 situational lefty 1 2 2 5 5 4 1 7 3 2 1 5	6 3 0 3.03 2 2 1 4.14 3 4 4 3.12 situational lefty came 3 3 3 1 2 2 2.38 5 5 4 3.81 1 7 3 2.14 2 1 5 2.95	6 3 0 3.03 69 2 2 1 4.14 70 3 4 4 3.12 70 situational lefty came ver 70 1 2 2 2.38 70 5 5 4 3.81 69 1 7 3 2.14 73 2 1 5 2.95 73	6 3 0 3.03 69 62.1 2 2 1 4.14 70 63 3 4 4 3.12 70 52 situational lefty came ver rom C 1 2 2 2.38 70 56.2 5 5 4 3.81 69 56.2 1 7 3 2.14 73 63 2 1 5 2.95 73 55	6 3 0 3.03 69 62.1 45 2 2 1 4.14 70 63 48 3 4 4 3.12 70 52 43 situational lefty came over from Clevela 1 2 2 2.38 70 56.2 58 5 5 4 3.81 69 56.2 54 1 7 3 2.14 73 63 52	6 3 0 3.03 69 62.1 45 24 2 2 1 4.14 70 63 48 39 3 4 4 3.12 70 52 43 27 situational lefty came over from Cleveland. 70 56.2 58 12 5 5 4 3.81 69 56.2 54 21 1 7 3 2.14 73 63 52 20 2 1 5 2.95 73 55 51 18	6 3 0 3.03 69 62.1 45 24 57 2 2 1 4.14 70 63 48 39 69 3 4 4 3.12 70 52 43 27 55 situational lefty came over from Cleveland. 1 2 2 2.38 70 56.2 58 12 57 5 5 4 3.81 69 56.2 54 21 33 1 7 3 2.14 73 63 52 20 62 2 1 5 2.95 73 55 51 18 48	6 3 0 3.03 69 62.1 45 24 57 1.11 2 2 1 4.14 70 63 48 39 69 1.38 3 4 4 3.12 70 52 43 27 55 1.35 situational lefty came over from Cleveland. 1 2 2 2.38 70 56.2 58 12 57 1.24 5 5 4 3.81 69 56.2 54 21 33 1.32 1 7 3 2.14 73 63 52 20 62 1.14 2 1 5 2.95 73 55 51 18 48 1.25	6 3 0 3.03 69 62.1 45 24 57 1.11 2 2 1 4.14 70 63 48 39 69 1.38 3 4 4 3.12 70 52 43 27 55 1.35 situational lefty came over from Cleveland. 1 2 2 2.38 70 56.2 58 12 57 1.24 5 5 4 3.81 69 56.2 54 21 33 1.32 1 7 3 2.14 73 63 52 20 62 1.14 2 1 5 2.95 73 55 51 18 48 1.25	6 3 0 3.03 69 62.1 45 24 57 1.11 2 2 1 4.14 70 63 48 39 69 1.38 3 4 4 3.12 70 52 43 27 55 1.35 situational lefty came over from Cleveland. - 10 Sea -	6 3 0 3.03 69 62.1 45 24 57 1.11 2 2 1 4.14 70 63 48 39 69 1.38 3 4 4 3.12 70 52 43 27 55 1.35 situational lefty came over from Cleveland.	6 3 0 3.03 69 62.1 45 24 57 1.11 2 2 1 4.14 70 63 48 39 69 1.38 3 4 4 3.12 70 52 43 27 55 1.35 situational lefty came over from Cleveland.	6 3 0 3.03 69 62.1 45 24 57 1.11 2 2 1 4.14 70 63 48 39 69 1.38 3 4 4 3.12 70 52 43 27 55 1.35 Situational lefty came over from Cleveland. 1 2 2 2.38 70 56.2 58 12 57 1.24 5 5 4 3.81 69 56.2 54 21 33 1.32 1 7 3 2.14 73 63 52 20 62 1.14 2 1 5 2.95 73 55 51 18 48 1.25	6 3 0 3.03 69 62.1 45 24 57 1.11 2 2 1 4.14 70 63 48 39 69 1.38 3 4 4 3.12 70 52 43 27 55 1.35 situational lefty came over from Cleveland.	6 3 0 3.03 69 62.1 45 24 57 1.11 2 2 1 4.14 70 63 48 39 69 1.38 3 4 4 3.12 70 52 43 27 55 1.35 situational lefty care over from Cleveland. -	6 3 0 3.03 69 62.1 45 24 57 1.11 2 2 1 4.14 70 63 48 39 69 1.38 3 4 4 3.12 70 52 43 27 55 1.35 situational lefty came over from Cleveland. - - 57 1.24 1 2 2 2.38 70 56.2 58 12 57 1.24 5 5 4 3.81 69 56.2 54 21 33 1.32 1 7 3 2.14 73 63 52 20 62 1.14 2 1 5 2.95 73 55 51 18 48 1.25	6 3 0 3.03 69 62.1 45 24 57 1.11 2 2 1 4.14 70 63 48 39 69 1.38 3 4 4 3.12 70 52 43 27 55 1.35 situational lefty came over from Cleveland.	6 3 0 3.03 69 62.1 45 24 57 1.11 2 2 1 4.14 70 63 48 39 69 1.38 3 4 4 3.12 70 52 43 27 55 1.35 situational lefty care over from Cleveland. 5 1.35 5 1.36 1 2 2 2.38 70 56.2 58 12 57 1.24 5 5 4 3.81 69 56.2 54 21 33 1.32 1 7 3 2.14 73 63 52 20 62 1.14 2 1 5 2.95 73 55 51 18 48 1.25 1 7 3 2.14 73 63 52 20 62 1.14 2 1 5 2.95 73 55 51 18 48 1.25 50 50 55 5 </td <td>6 3 0 3.03 69 62.1 45 24 57 1.11 2 2 1 4.14 70 63 48 39 69 1.38 3 4 4 3.12 70 52 43 27 55 1.35 situational lefty came over from Cleveland. 55 1.35 5 1.4 1 3.29 53 52 39 31 54 1 2 2 2.38 70 56.2 58 12 57 1.24 5 5 4 3.81 69 56.2 54 21 33 1.32 1 7 3 2.14 73 63 52 20 62 1.14 2 1 5 2.95 73 55 51 18 48 1.25</td>	6 3 0 3.03 69 62.1 45 24 57 1.11 2 2 1 4.14 70 63 48 39 69 1.38 3 4 4 3.12 70 52 43 27 55 1.35 situational lefty came over from Cleveland. 55 1.35 5 1.4 1 3.29 53 52 39 31 54 1 2 2 2.38 70 56.2 58 12 57 1.24 5 5 4 3.81 69 56.2 54 21 33 1.32 1 7 3 2.14 73 63 52 20 62 1.14 2 1 5 2.95 73 55 51 18 48 1.25



Fantasy Draft-day Worksheet

Team name:

League:

Round / Rank Player, Team, Position INFIELD / 1. 1 1. 1. / 2. 1. 1. 1. 1. / 3. 2. 2. 2. 2. 2. / 4.	PITCHERS Starters 1. 2. 3. 4. 5. Relievers 1. (CL)	
/ 2. 1. 1. 1. 1. 1. / 3. 2. 2. 2. 2. 2. / 4. / 5. / 6. 	1. 2. 3. 4. 5. Relievers	
/ 3. / 4. / 5. / 6.	3. 4. 5. Relievers	
/ 4. / 5. / 6.	4. 5. Relievers	
/ 5. / 6.	5. Relievers	
/ 6.	Relievers	
	Relievers	
	Relievers	
OUTLIED	Relievers	
/ 8 LF CF RF DH/Utility	1 (CL)	
1. 1. 1. 2. 2. 2.	2.	
/ 10. 2. 2. 2	3.	
/ 11.	4.	
/ 12.		
	SP	RP
/ 16.		
<u> </u>		
/ 18.		
/ 19.		
/ 20		
/ 21.		
/ 22.		
/ 23.		
/ 25.		
Reserves		
Keserves		
<u> </u>		
<u> </u>		

Date:



Rk Name, team	FV	Notes	Eligible
1. Cabrera, Miguel, Det	99	AL MVP candidate	3B
2. Bautista, Jose, Tor	97	AL MVP candidate	RF
3. Trout, Mike, LAA	97	AL MVP candidate	LF, CF
4. Pujols, Albert, LAA	96	AL MVP	1B, DH
5. Braun, Ryan, Mil	95	NL MVP candidate	LF
6. Gonzalez, Carlos, Col	94		LF
7. Longoria, Evan, TB	94	AL MVP candidate	3B, DH
8. Fielder, Prince, Det	94	AL MVP candidate	1B
9. Zimmerman, Ryan, Wsh	93	NL MVP candidate	3B
10. Cano, Robinson, NYY	93	AL MVP candidate	2B
11. Ellsbury, Jacoby, Bos	91	AL MVP candidate	CF
12. Kinsler, Ian, Tex	91		2B
13. Upton, Justin, Atl	90		RF
14. Pedroia, Dustin, Bos	90		2B
15. Mauer, Joe, Min	89		C, 1B, DH
16. Votto, Joey, Cin	89	NL MVP	1B
17. Holliday, Matt, StL	89		LF
18. Heyward, Jason, Atl	87	Rising star	RF
19. Santana, Carlos, Cle	87	Breakout player	C, 1B, DH
20. Ramirez, Hanley, LAD	87		3B, SS
21. Butler, Billy, KC	87	AL MVP candidate	1B, DH
22. Hamilton, Josh, LAA	87		LF, CF
23. McCutchen, Andrew, Pit	87	NL MVP candidate	CF
24. Castro, Starlin, ChC	87	Rising star	SS
25. Hosmer, Eric, KC	86	Breakout player	1B
26. Stanton, Giancarlo, Mia	86	Rising star	RF
27. Gonzalez, Adrian, LAD	86		1B, RF
28. Lawrie, Brett, Tor	86	Primed for a breakout	3B
29. Rizzo, Anthony, ChC	86	Breakout player	1B
30. Posey, Buster, SF	85	Broanout playor	C, 1B
31. Reyes, Jose, Tor	85		SS
32. Jones, Adam, Bal	85	AL MVP candidate	CF
33. Tulowitzki, Troy, Col	85		SS
34. Freeman, Freddie, Atl	85	Rising star	1B
35. Kemp, Matt, LAD	85	NL MVP candidate	CF
36. Gordon, Alex, KC	84	Sleeper	LF
37. Swisher, Nick, Cle	84	Oleepei	1B, RF
38. Kipnis, Jason, Cle	84	Rising star	2B
39. Bruce, Jay, Cin	84	Nong star	RF
40. Revere, Ben, Phi	83		CF, RF
41. Jennings, Desmond, TB	83	Breakout player	LF, CF
42. Phillips, Brandon, Cin	83	Dieakout playei	2B
	83	Sleeper	1B, RF
43. Craig, Allen, StL 44. Markakis, Nick, Bal	82	Buyer beware	RF
	82		
45. Teixeira, Mark, NYY	82	Buyer beware	
46. Cespedes, Yoenis, Oak	82	Rising star	LF, CF, DH
47. Zobrist, Ben, TB			2B, SS, RF
48. Ramirez, Aramis, Mil	82		3B
49. Prado, Martin, Ari	82	Classer	3B, LF
50. Jackson, Austin, Det	81	Sleeper	CF

Rk Name, team	FV	Notes	Eligible
51. Victorino, Shane, Bos	81	Buyer beware	LF, CF
52. Goldschmidt, Paul, Ari	81	Breakout player	1B
53. Lowrie, Jed, Oak	81		SS
54. Wieters, Matt, Bal	80	Breakout player	С
55. Desmond, lan, Wsh	80	Primed for a breakout	SS
56. Murphy, David, Tex	80	Breakout player	LF, RF
57. Ethier, Andre, LAD	80		RF
58. Encarnacion, Edwin, Tor	80		1B, DH
59. Espinosa, Danny, Wsh	79		2B, SS
60. Wright, David, NYM	79	NL MVP candidate	3B
61. Cabrera, Asdrubal, Cle	79		SS
62. Bourn, Michael, Cle	79		CF
63. Brantley, Michael, Cle	78	Sleeper	CF
64. Walker, Neil, Pit	78	Sleeper	2B
65. Harper, Bryce, Wsh	78	Rising star	CF, RF
66. Willingham, Josh, Min	78		LF, DH
67. Cuddyer, Michael, Col	78		1B, RF
68. Suzuki, Ichiro, NYY	77	Buyer beware	LF, RF
69. Aoki, Norichika, Mil	77	Sleeper	CF, RF
70. Quentin, Carlos, SD	77		LF
71. Aybar, Erick, LAA	77	Primed for a breakout	SS
72. Rios, Alex, CWS	77		RF
73. Beltre, Adrian, Tex	77		3B, DH
74. Frazier, Todd, Cin	77	Sleeper	1B, 3B
75. Hill, Aaron, Ari	77		2B
76. Ackley, Dustin, Sea	76	Breakout player	2B
77. Hardy, J.J., Bal	76		SS
78. Davis, Ike, NYM	76		1B
79. Napoli, Mike, Bos	76	Buyer beware	C, 1B
80. Rollins, Jimmy, Phi	76		SS
81. Moustakas, Mike, KC	76	Sleeper	3B
82. Span, Denard, Wsh	76	Sleeper	CF
83. Upton, B.J., Atl	76	Buyer beware	CF
84. Pence, Hunter, SF	76		RF
85. Stubbs, Drew, Cle	76	Buyer beware	CF
86. Morneau, Justin, Min	75	Buyer beware	1B, DH
87. Morse, Michael, Sea	75		LF, RF
88. Morrison, Logan, Mia	75		1B, LF
89. Andrus, Elvis, Tex	75		SS
90. Fowler, Dexter, Col	75		CF
91. Machado, Manny, Bal	75	Rising star	3B
92. Ludwick, Ryan, Cin	75		LF
93. Howard, Ryan, Phi	75	Buyer beware	1B
94. Pierre, Juan, Mia	75	Buyer beware	LF
95. Escobar, Alcides, KC	74	Super sleeper	SS
96. Headley, Chase, SD	74		3B
97. Young, Michael, Phi	74	Buyer beware	1B, 2B, 3B, DH
98. Sandoval, Pablo, SF	74		3B
99. Beltran, Carlos, StL	74	Buyer beware	RF
100. Martinez, Victor, Det	74	Buyer beware	-

Rk Name, team	FV	Notes	Eligible
101. Rosario, Wilin, Col	74	Rising star	С
102. de Aza, Alejandro, CWS	74		CF
103. Scutaro, Marco, SF	74		2B, 3B, SS
104. Davis, Chris, Bal	74	Buyer beware	1B, RF, DH
105. Alonso, Yonder, SD	74	Primed for a breakout	1B
106. Montero, Miguel, Ari	73	Breakout player	C
107. Hart, Corey, Mil	73	Buyer beware	1B, RF
108. Dunn, Adam, CWS	73		1B, DH
109. Werth, Jayson, Wsh	73	Buyer beware	RF
110. Gomes, Jonny, Bos	73		LF, DH
111. Weeks, Rickie, Mil	72		2B
112. Crisp, Coco, Oak	72		LF, CF
113. Reddick, Josh, Oak	72		RF
114. Jeter, Derek, NYY	72	Buyer beware	SS, DH
115. Scott, Luke, TB	72	Sleeper	DH
116. Morales, Kendrys, Sea	72		1B, DH
117. Loney, James, TB	72	Sleeper	, 1B
118. LaRoche, Adam, Wsh	72		1B
119. Murphy, Daniel, NYM	72		2B
120. Konerko, Paul, CWS	72	Buyer beware	1B, DH
121. Jay, Jon, StL	71	Primed for a breakout	CF
122. Ramirez, Alexei, CWS	71	Buyer beware	SS
123. Ortiz, David, Bos	71	Buyer beware	DH
124. Trumbo, Mark, LAA	71	Breakout player	1B, LF, RF, DH
125. Kendrick, Howard, LAA	71	Bioditodi pidyor	2B
126. Montero, Jesus, Sea	71	Buyer beware	C, DH
127. Youkilis, Kevin, NYY	70	Bujor bonaro	1B, 3B
128. Altuve, Jose, Hou	70		2B
129. Maybin, Cameron, SD	70		CF
130. Hafner, Travis, NYY	70	Buyer beware	DH
131. Lee, Carlos, FA	70	Bujor bonaro	1B
132. Choo, Shin-Soo, Cin	70		RF
133. Rasmus, Colby, Tor	70		CF
134. Belt, Brandon, SF	70	Primed for a breakout	1B
135. Granderson, Curtis, NYY	69		CF
136. Molina, Yadier, StL	69		C
137. Berkman, Lance, Tex	69		1B
	69	Puwar bowara	3B
138. Polanco, Placido, Mia	69	Buyer beware	RF
139. Cruz, Nelson, Tex	69	Drimod for a breakout	
140. Carter, Chris, Hou		Primed for a breakout	
141. Viciedo, Dayan, CWS	69 69	Buyer beware	LF
142. Simmons, Andrelton, Atl		Sleeper	SS
143. Cozart, Zack, Cin	68	Sloopor	SS
144. Gardner, Brett, NYY	68	Sleeper	LF
145. Joyce, Matt, TB	68	Dising stor	LF, RF
146. Perez, Salvador, KC	68	Rising star	C
147. Doumit, Ryan, Min	68		C, LF, DH
148. Roberts, Brian, Bal	67	Buyer beware	2B
149. Beckham, Gordon, CWS	67	Buyer beware	2B
150. Freese, David, StL	67		3B



Rk Name, team	FV	Notes	Eligible
151. Duda, Lucas, NYM	67		LF, RF
152. Reynolds, Mark, Cle	67		1B, 3B
153. Lind, Adam, Tor	67	Buyer beware	1B, DH
154. Utley, Chase, Phi	67	Buyer beware	2B
155. McCann, Brian, Atl	67		С
156. Donaldson, Josh, Oak	66		3B
157. Pierzynski, A.J., Tex	66		С
158. Seager, Kyle, Sea	66		2B, 3B
159. Kubel, Jason, Ari	66		, <u></u>
160. Ross, Cody, Ari	66		LF, RF
161. Pacheco, Jordan, Col	66	Sleeper	1B, 3B
162. Cain, Lorenzo, KC	66	Sleeper	
163. Callaspo, Alberto, LAA	66	Olcopol	3B
164. Carroll, Jamey, Min	66		2B, 3B, SS
165. Francoeur, Jeff, KC	65		2 <u>D, 3D, 33</u> RF
	65	Puwar bowara	
166. Young, Delmon, Phi	65	Buyer beware	<u>LF, DH</u> LF
167. Soriano, Alfonso, ChC		Buyer beware	
168. Middlebrooks, Will, Bos	65	Primed for a breakout	3B
169. Crawford, Carl, LAD	65	Buyer beware	
170. Keppinger, Jeff, CWS	65	Buyer beware	1B, 2B, 3B, DH
171. Cabrera, Melky, Tor	65	Buyer beware	<u>LF</u>
172. Jones, Garrett, Pit	64		1B, RF
173. Lucroy, Jonathan, Mil	64	Primed for a breakout	<u>C</u>
174. Avila, Alex, Det	64	Buyer beware	C
175. Segura, Jean, Mil	64	Sleeper	SS
176. Tejada, Ruben, NYM	64	Buyer beware	SS
177. Infante, Omar, Det	63		<u>2B</u>
178. Furcal, Rafael, StL	63	Buyer beware	SS
179. Colvin, Tyler, Col	63	Sleeper	1B, CF, RF
180. Pagan, Angel, SF	63		CF
181. Escobar, Yunel, TB	63		SS
182. Gomez, Carlos, Mil	63	Buyer beware	CF
183. Drew, Stephen, Bos	63	Buyer beware	SS
184. lannetta, Chris, LAA	62		C
185. Martin, Russell, Pit	62	Buyer beware	С
186. Arencibia, J.P., Tor	62	Sleeper	С
187. Ellis, A.J., LAD	61		C
188. Reimold, Nolan, Bal	61	Buyer beware	LF
189. Hunter, Torii, Det	61	Buyer beware	RF
190. Uggla, Dan, Atl	61		2B
191. Chisenhall, Lonnie, Cle	61	Sleeper	3B
192. Smoak, Justin, Sea	61	Primed for a breakout	1B
193. Bay, Jason, Sea	61	Sleeper	LF
194. Parra, Gerardo, Ari	61	Super sleeper	LF, CF, RF
195. Johnson, Kelly, TB	61		2B
196. Nakajima, Hiroyuki, Oak	61	AL ROY candidate	-
197. Crawford, Brandon, SF	60	Sleeper	SS
198. Alvarez, Pedro, Pit	60	5.00p0i	3B
199. Dirks, Andy, Det	60	Super sleeper	LF, RF
200. Eaton, Adam, Ari	60	NL ROY	CF
200. Laton, Audin, An	00	NL KUT	UF

Rk Name, team	FV	Notes	Eligible
201. Greene, Tyler, Hou	59	Sleeper	2B, SS
202. Cabrera, Everth, SD	59	Sleeper	SS
203. Gutierrez, Franklin, Sea	59	Buyer beware	CF
204. Snider, Travis, Pit	59		LF, RF
205. Forsythe, Logan, SD	59	Sleeper	2B
206. Castro, Jason, Hou	59	Primed for a breakout	C
207. Pena, Carlos, Hou	59	Buyer beware	1B
208. Peralta, Jhonny, Det	59	Buyer beware	SS
209. Young, Chris B., Oak	59	Buyer beware	CF
210. DeJesus, David, ChC	58		CF, RF
211. Ibanez, Raul, Sea	58	Buyer beware	LF, DH
212. Carpenter, Matt, StL	58	Super sleeper	1B, 3B, RF
213. DeRosa, Mark, Tor	58		-
214. Smith, Seth, Oak	57		LF, DH
215. Hechavarria, Adeiny, Mia	57		3B, SS
216. Schierholtz, Nate, ChC	57		RF
217. Getz, Chris, KC	57		2B
218. Marte, Starling, Pit	57		LF
219. Ruiz, Carlos, Phi	57		<u>C</u>
220. Wells, Vernon, LAA	56	Buyer beware	LF
221. Hairston, Scott, ChC	56		LF, RF
222. Brantly, Rob, Mia	56	Sleeper	C
223. Izturis, Maicer, Tor	56		2B, 3B, SS
224. Valdespin, Jordany, NYM	56		2B, LF
225. Nieuwenhuis, Kirk, NYM	56		LF, CF, RF
226. Cooper, David, Tor	56	Super sleeper	1B
227. Mayberry, John, Phi	56		1B, LF, CF
228. Solano, Donovan, Mia	56	Super sleeper	2B
229. Martin, Leonys, Tex	56	Sleeper	-
230. Cruz, Luis, LAD	55	Super sleeper	3B, SS
231. Grandal, Yasmani, SD	55	Buyer beware	С
232. Venable, Will, SD	55	Sleeper	CF, RF
233. Aviles, Mike, Cle	55	Buyer beware	SS
234. Ramos, Wilson, Wsh	55		C
235. Rutledge, Josh, Col	55	Sleeper	SS
236. Parmelee, Chris, Min	55	Super sleeper	1B, RF
237. Profar, Jurickson, Tex	54	AL ROY candidate	-
238. Dominguez, Matt, Hou	53	Sleeper	3B
239. Ruggiano, Justin, Mia	53	Buyer beware	LF, CF, RF
240. Gentry, Craig, Tex	53		CF
241. Barney, Darwin, ChC	53		2B
242. Blanco, Gregor, SF	53		LF, CF, RF
243. Bonifacio, Emilio, Tor	53		2B, CF
244. Stewart, Ian, ChC	53		3B
245. Saunders, Michael, Sea	53		LF, CF
246. Baxter, Mike, NYM	52		LF, RF
247. McLouth, Nate, Bal	52	Sleeper	LF
248. Gregorius, Didi, Ari	52	Buyer beware	-
249. Casilla, Alexi, Bal	52		2B
250. Nelson, Chris, Col	52	Buyer beware	2B, 3B

Rk Name, team	FV	Notes	Eligible
251. Flowers, Tyler, CWS	52	Sleeper	C
252. Olt, Mike, Tex	52	Super sleeper	
253. Cowgill, Collin, NYM	52		LF, CF
254. Ellis, Mark, LAD	52		28
255. Rodriguez, Alex, NYY	52	Buyer beware	3B, DH
256. Florimon, Pedro, Min	52		SS
257. Myers, Wil, TB	52	AL ROY candidate	
258. Norris, Derek, Oak	52	Super sleeper	(
259. Plouffe, Trevor, Min	51	Buyer beware	3B, RF
260. Tabata, Jose, Pit	51	Super sleeper	LF, RF
261. Denorfia, Chris, SD	51		LF, RF
262. Wallace, Brett, Hou	51	Super sleeper	16
263. Carp, Mike, Bos	51		1B, LF
264. Giavotella, Johnny, KC	51	Super sleeper	28
265. Mastroianni, Darin, Min	51		LF, RF
266. Green, Taylor, Mil	51	Super sleeper	16
267. Martinez, J.D., Hou	50	Sleeper	LF
268. Jackson, Brett, ChC	50		CF
269. Schumaker, Skip, LAD	50		2B, CF
270. Kottaras, George, KC	50		(
271. Johnson, Chris, Atl	49		38
272. Constanza, Jose, Atl	49		LF
273. Pennington, Cliff, Ari	49		2B, SS
274. Nunez, Eduardo, NYY	48		<u>55</u>
275. LeMahieu, D.J., Col	48	Super sleeper	28
276. Saltalamacchia, Jarrod, Bos	48	- 3001 0100000	(
277. Moore, Tyler, Wsh	48		LF
278. Davis, Rajai, Tor	48		LF, RF
279. Johnson, Reed, Atl	40		LF, CF, RF
280. Sanchez, Gaby, Pit	48		11
281. Ruf, Darin, Phi	48		1
282. Bourjos, Peter, LAA	40		CF
283. Martinez, Fernando, Hou	40	Super sleeper	LF
284. Yelich, Christian, Mia	40	Rookie to watch	LI
285. Ross, David, Bos	40		(
	47		RF
286. Boesch, Brennan, Det 287. Gose, Anthony, Tor	47	Super clooper	
287. Gose, Antriony, Tor 288. Brown, Domonic, Phi	47	Super sleeper	LF, CF, RF LF, RF
		Buyer beware	
289. Gonzalez, Marwin, Hou	47	Puwer howers	SS
290. Moreland, Mitch, Tex	47	Buyer beware	1E
291. Moss, Brandon, Oak	47	Sleeper	18
292. Freiman, Nate, Hou	47		00.00
293. Roberts, Ryan, TB	47		2B, 3E
294. Jaso, John, Oak	47	Buyer beware	C, DH
295. Fuld, Sam, TB	46		RF
296. Ryan, Brendan, Sea	46		SS
297. Descalso, Daniel, StL	46		2B, 3B, SS
298. Torres, Andres, SF	46		CF
299. Hamilton, Billy, Cin	46	Rookie to watch	
300. Francisco, Juan, Atl	46		3E



Rk Name, team	FV	Notes
1. Verlander, Justin, Det	99	AL Cy Young candidate
2. Hernandez, Felix, Sea	97	AL Cy Young
3. Strasburg, Stephen, Wsh	97	NL Cy Young
4. Price, David, TB	96	AL Cy Young candidate
5. Kershaw, Clayton, LAD	96	NL Cy Young candidate
6. Darvish, Yu, Tex	94	AL Cy Young candidate
7. Shields, James, KC	92	AL Cy Young candidate
8. Greinke, Zack, LAD	92	The of Toung our addition
9. Hamels, Cole, Phi	92	NL Cy Young candidate
10. Lincecum, Tim, SF	91	NL Cy Young candidate
11. Cain, Matt, SF	90	He by roung candidate
12. Scherzer, Max, Det	88	
13. Wainwright, Adam, StL	88	
14. Gallardo, Yovani, Mil	88	
15. Latos, Mat, Cin	87	
16. Bumgarner, Madison, SF	87	
17. Gonzalez, Gio, Wsh	87	Buyer beware
18. Kennedy, Ian, Ari	86	Dayor bonare
19. Johnson, Josh, Tor	85	Buyer beware
20. Cueto, Johnny, Cin	85	NL Cy Young candidate
21. Halladay, Roy, Phi	84	Buyer beware
22. Norris, Bud, Hou	83	Primed for a breakout
23. Moore, Matt, TB	83	Breakout player
24. Lee, Cliff, Phi	82	Dieakout player
25. Niese, Jonathon, NYM	81	Primed for a breakout
26. Bailey, Homer, Cin	81	Primed for a breakout
•••••••••••••••••••••••••••••••••••••••	80	
27. Holland, Derek, Tex	80	
28. Volquez, Edinson, SD 29. Wilson, C.J., LAA	80	
	80	
30. Weaver, Jered, LAA	80	Draelout alever
31. Parker, Jarrod, Oak		Breakout player
32. Lester, Jon, Bos	80	Duver heures
33. Dickey, R.A., Tor	79	Buyer beware
34. Zimmermann, Jordan, Wsh	79	Primed for a breakout
35. Medlen, Kris, Atl	79	Rising star
36. Hughes, Phil, NYY	79	01
37. Fister, Doug, Det	78	Sleeper
38. Lynn, Lance, StL	78	Breakout player
39. Chen, Wei-Yin, Bal	78	Breakout player
40. Hellickson, Jeremy, TB	78	Buyer beware
41. Iwakuma, Hisashi, Sea	78	Sleeper
42. Myers, Brett, Cle	78	Buyer beware
43. Samardzija, Jeff, ChC	78	Primed for a breakout
44. Sanchez, Anibal, Det	78	
45. Santana, Ervin, KC	77	
46. Nolasco, Ricky, Mia	77	
47. Haren, Dan, Wsh	76	
48. Beckett, Josh, LAD	76	
49. Jackson, Edwin, ChC	76	
50. Kuroda, Hiroki, NYY	75	

Rk Name, team	FV	Notes
51. Masterson, Justin, Cle	75	Buyer beware
52. Santana, Johan, NYM	75	Buyer beware
53. Cahill, Trevor, Ari	75	
54. McAllister, Zach, Cle	75	Sleeper
55. Burnett, A.J., Pit	75	
56. Harvey, Matt, NYM	75	Rising star
57. Hanson, Tommy, LAA	74	Sleeper
58. Minor, Mike, Atl	74	Sleeper
59. Worley, Vance, Min	74	Buyer beware
60. Sale, Chris, CWS	74	Rising star
61. Rodriguez, Wandy, Pit	74	Sleeper
62. Liriano, Francisco, Pit	73	Buyer beware
63. Miley, Wade, Ari	73	
64. Morrow, Brandon, Tor	73	
65. Peavy, Jake, CWS	73	Buyer beware
66. Buchholz, Clay, Bos	72	
67. Garza, Matt, ChC	72	Buyer beware
68. Sabathia, CC, NYY	72	Buyer beware
69. Maholm, Paul, Atl	72	Buyer beware
70. Tillman, Chris, Bal	71	Breakout player
71. Jimenez, Ubaldo, Cle	71	Buyer beware
72. Blanton, Joe, LAA	71	
73. Hammel, Jason, Bal	70	
74. Floyd, Gavin, CWS	70	
75. Estrada, Marco, Mil	70	
76. Chapman, Aroldis, Cin	70	Rising star
77. Chacin, Jhoulys, Col	70	Primed for a breakout
78. Anderson, Brett, Oak	69	
79. Miller, Shelby, StL	69	NL ROY candidate
80. Harrison, Matt, Tex	68	
81. Peralta, Wily, Mil	68	Primed for a breakout
82. Turner, Jacob, Mia	68	Sleeper
83. Correia, Kevin, Min	68	
84. Milone, Tommy, Oak	68	
85. Santiago, Hector, CWS	68	Sleeper
86. Vargas, Jason, LAA	67	
87. Richard, Clayton, SD	66	
88. Ogando, Alexi, Tex	66	Sleeper
89. Guthrie, Jeremy, KC	66	Buyer beware
90. Arroyo, Bronson, Cin	65	Buyer beware
91. Rogers, Mark, Mil	65	NL ROY candidate
92. Cashner, Andrew, SD	64	Buyer beware
93. Danks, John, CWS	64	Buyer beware
94. Davis, Wade, KC	64	Sleeper
95. Lohse, Kyle, FA	64	
96. McDonald, James, Pit	64	Buyer beware
97. Wheeler, Zack, NYM	64	NL ROY candidate
98. Buehrle, Mark, Tor	64	
99. Romero, Ricky, Tor	64	Sleeper
100. McCarthy, Brandon, Ari	63	

Rk Name, team	FV	Notes
101. Pomeranz, Drew, Col	63	Sleeper
102. Marcum, Shaun, NYM	63	
103. Lyles, Jordan, Hou	62	Sleeper
104. Niemann, Jeff, TB	62	Buyer beware
105. Humber, Philip, Hou	62	
106. Gee, Dillon, NYM	61	Buyer beware
107. Saunders, Joe, Sea	61	
108. Villanueva, Carlos, ChC	61	
109. Alvarez, Henderson, Mia	61	
110. Harrell, Lucas, Hou	61	
111. Hochevar, Luke, KC	61	Buyer beware
112. Narveson, Chris, Mil	60	*
113. Detwiler, Ross, Wsh	60	Sleeper
114. Gonzalez, Miguel, Bal	60	Sleeper
115. Garcia, Jaime, StL	60	
116. Vogelsong, Ryan, SF	59	Buyer beware
117. Fernandez, Jose D., Mia	59	NL ROY candidate
118. Phelps, David, NYY	59	Super sleeper
119. De la Rosa, Jorge, Col	59	cape: electer
120. Griffin, A.J., Oak	58	
121. Dempster, Ryan, Bos	58	Buyer beware
122. LeBlanc, Wade, Mia	58	
123. Marquis, Jason, SD	58	Buyer beware
124. Smyly, Drew, Det	58	Duyer Deware
125. Doubront, Felix, Bos	57	Sleeper
126. Bonderman, Jeremy, Sea	57	Super sleeper
127. Colon, Bartolo, Oak	57	Buyer beware
		Duyei Dewale
128. Kluber, Corey, Cle	56 56	
129. Quintana, Jose, CWS	56	Puwer howers
130. Zito, Barry, SF		Buyer beware
131. Porcello, Rick, Det	56	D
132. Hudson, Tim, Atl	56	Buyer beware
133. Wood, Travis, ChC	55	During harrison
134. Lilly, Ted, LAD	55	Buyer beware
135. Diamond, Scott, Min	55	Sleeper
136. Pettitte, Andy, NYY	55	Buyer beware
137. Lackey, John, Bos	55	Buyer beware
138. Westbrook, Jake, StL	54	
139. Eovaldi, Nathan, Mia	54	
140. Fiers, Michael, Mil	54	
141. Lannan, John, Phi	53	
142. Baker, Scott, ChC	53	Sleeper
143. Pelfrey, Mike, Min	52	Buyer beware
144. Kendrick, Kyle, Phi	52	
145. Nova, Ivan, NYY	52	Buyer beware
146. Corbin, Patrick, Ari	51	Sleeper
147. Hultzen, Danny, Sea	51	AL ROY candidate
148. Beavan, Blake, Sea	51	
149. Lewis, Colby, Tex	50	Buyer beware
150. Kelly, Casey, SD	50	NL ROY candidate





MLB Top 200 starting pitchers (151-200) by Forecaster Fantasy Value

Tip	Sheets
-----	--------

Rk Name, team	FV	Notes
151. Gibson, Kyle, Min	50	Primed for a breakout
152. Francis, Jeff, Col	49	
153. Cobb, Alex, TB	49	Sleeper
154. Odorizzi, Jake, TB	49	Super sleeper
155. Morales, Franklin, Bos	48	Sleeper
156. Nicasio, Juan, Col	45	Super sleeper
157. Young, Chris, FA	45	
158. Teheran, Julio, Atl	45	Rookie to watch
159. Bauer, Trevor, Cle	44	Primed for a breakout
160. Ryu, Hyun-Jin, LAD	43	Rookie to watch
161. Straily, Dan, Oak	43	Rookie to watch
162. Chen, Bruce, KC	43	
163. Archer, Chris, TB	43	Rookie to watch
164. Jurrjens, Jair, Bal	42	
165. Luebke, Cory, SD	42	Buyer beware
166. Harang, Aaron, LAD	42	
167. Delgado, Randall, Ari	42	Super sleeper

Rk Name, team	FV	Notes
168. Happ, J.A., Tor	41	
169. De Vries, Cole, Min	41	
170. Friedrich, Christian, Col	41	Super sleeper
171. Billingsley, Chad, LAD	41	Buyer beware
172. Arrieta, Jake, Bal	40	
173. Beachy, Brandon, Atl	39	
174. Kelly, Joe, StL	39	
175. Feldman, Scott, ChC	39	
176. Bundy, Dylan, Bal	39	Rookie to watch
177. Britton, Zach, Bal	38	Super sleeper
178. Oliver, Andrew, Pit	38	
179. Capuano, Chris, LAD	38	
180. Hudson, Daniel, Ari	37	Buyer beware
181. Ramirez, Erasmo, Sea	37	
182. Cloyd, Tyler, Phi	37	Super sleeper
183. Mejia, Jenrry, NYM	37	
184. Skaggs, Tyler, Ari	36	Rookie to watch

Rk Name, team	FV	Notes
185. White, Alex, Hou	36	Super sleeper
186. Ross, Tyson, SD	36	
187. McPherson, Kyle, Pit	34	
188. Leake, Mike, Cin	34	
189. Noesi, Hector, Sea	32	
190. Morton, Charlie, Pit	31	
191. Locke, Jeff, Pit	31	
192. Martinez, Carlos E., StL	30	
193. Maine, John, Mia	30	
194. Hendriks, Liam, Min	30	Super sleeper
195. Keuchel, Dallas, Hou	29	
196. Chatwood, Tyler, Col	29	Super sleeper
197. Garcia, Freddy, SD	29	Buyer beware
198. Walker, Taijuan, Sea	29	Rookie to watch
199. Wada, Tsuyoshi, Bal	29	Buyer beware
200. Feliz, Neftali, Tex	28	Buyer beware



Rk Name, team	FV	Notes
1. Kimbrel, Craig, Atl	99	
2. Papelbon, Jonathan, Phi	98	
3. Broxton, Jonathan, Cin	97	
4. Axford, John, Mil	95	
5. Betancourt, Rafael, Col	85	
6. Perkins, Glen, Min	84	
7. Soriano, Rafael, Wsh	84	
8. Holland, Greg, KC	84	Primed for a breakout
9. Motte, Jason, StL	83	
10. Grilli, Jason, Pit	82	Sleeper
11. Balfour, Grant, Oak	82	
12. Reed, Addison, CWS	81	
13. Parnell, Bobby, NYM	81	Sleeper
14. Rivera, Mariano, NYY	81	Buyer beware
15. Rondon, Bruce, Det	80	AL ROY
16. Janssen, Casey, Tor	80	Buyer beware
17. Rodney, Fernando, TB	80	Buyer beware
18. Jansen, Kenley, LAD	79	Buyer beware
19. Romo, Sergio, SF	79	Breakout player
20. Hernandez, David, Ari	78	Primed for a breakout
21. Marmol, Carlos, ChC	78	
22. Madson, Ryan, LAA	78	Buyer beware
23. Pestano, Vinnie, Cle	77	Sleeper
24. Valverde, Jose, FA	77	
25. Veras, Jose, Hou	77	Sleeper
26. Johnson, Steve, Bal	77	Sleeper
27. Johnson, Jim, Bal	77	Buyer beware
28. Gregerson, Luke, SD	76	Primed for a breakout
29. League, Brandon, LAD	76	Buyer beware
30. Cishek, Steve, Mia	75	
31. Hanrahan, Joel, Bos	75	
32. Perez, Chris, Cle	75	
33. Nathan, Joe, Tex	75	Buyer beware
34. Wilhelmsen, Tom, Sea	74	
35. Putz, J.J., Ari	74	Buyer beware
36. Frieri, Ernesto, LAA	73	Sleeper
37. Ramos, A.J., Mia	72	
38. McGee, Jake, TB	72	Primed for a breakout
39. Fujikawa, Kyuji, ChC	72	NL ROY candidate
40. Herrera, Kelvin, KC	71	Super sleeper

Top 120 relief pitchers by Forecaster Fantasy Value

MLB

Rk Name, team	FV	Notes
41. Santos, Sergio, Tor	71	Buyer beware
42. Layne, Tom, SD	71	Sleeper
43. Capps, Carter, Sea	70	Sleeper
44. Doolittle, Sean, Oak	70	Sleeper
45. Rosenthal, Trevor, StL	69	
46. Storen, Drew, Wsh	69	
47. Street, Huston, SD	69	Buyer beware
48. Lindblom, Josh, Tex	69	Sleeper
49. Rodriguez, Francisco, FA	69	
50. Melancon, Mark, Pit	68	
51. Belisario, Ronald, LAD	68	Sleeper
52. Robertson, David, NYY	68	
53. Collins, Tim, KC	68	Super sleeper
54. Garcia, Christian, Wsh	67	
55. Walden, Jordan, Atl	67	
56. Bailey, Andrew, Bos	67	Buyer beware
57. Edgin, Josh, NYM	67	
58. Clippard, Tyler, Wsh	67	
59. Matusz, Brian, Bal	67	
60. Burton, Jared, Min	67	Sleeper
61. Alburquerque, Al, Det	67	Super sleeper
62. Delabar, Steve, Tor	66	Super sleeper
63. Coke, Phil, Det	66	Buyer beware
64. Marshall, Sean, Cin	66	
65. Rodriguez, Fernando, Oak	66	
66. Soria, Joakim, Tex	66	Buyer beware
67. Casilla, Santiago, SF	66	Sleeper
68. Jones, Nate, CWS	65	
69. Coleman, Louis, KC	65	
70. Watson, Tony, Pit	65	
71. Boggs, Mitchell, StL	65	
72. Uehara, Koji, Bos	65	Super sleeper
73. Brothers, Rex, Col	65	
74. Allen, Cody, Cle	65	AL ROY candidate
75. Arredondo, Jose, Cin	65	
76. Crow, Aaron, KC	64	
77. Bastardo, Antonio, Phi	64	
78. Cook, Ryan, Oak	64	Sleeper
79. Venters, Jonny, Atl	64	
80. Gorzelanny, Tom, Mil	64	

Rk Name, team	FV	Notes
81. Gonzalez, Michael, Mil	64	
82. Stammen, Craig, Wsh	63	
83. Logan, Boone, NYY	63	
84. Crain, Jesse, CWS	63	Sleeper
85. Rauch, Jon, Mia	63	
86. Strop, Pedro, Bal	63	
87. Russell, James, ChC	63	
88. Belisle, Matt, Col	62	
89. Benoit, Joaquin, Det	62	Buyer beware
90. Henderson, Jim, Mil	62	
91. Hefner, Jeremy, NYM	62	
92. Cedeno, Xavier, Hou	62	
93. Thornton, Matt, CWS	62	
94. Resop, Chris, Oak	62	
95. Frasor, Jason, Tex	62	
96. McHugh, Collin, NYM	62	
97. Cosart, Jarred, Hou	62	AL ROY candidate
98. Howell, J.P., LAD	62	
99. Familia, Jeurys, NYM	62	
100. Duensing, Brian, Min	61	
101. Dunn, Mike, Mia	61	
102. Fien, Casey, Min	61	
103. Kontos, George, SF	61	Super sleeper
104. Morris, Bryan, Pit	61	
105. Luetge, Lucas, Sea	61	
106. Aumont, Phillippe, Phi	61	
107. Loe, Kameron, Sea	61	
108. Perez, Martin, Tex	61	Sleeper
109. Sipp, Tony, Ari	60	Super sleeper
110. Burnett, Sean, LAA	60	
111. Lyon, Brandon, NYM	60	
112. Chamberlain, Joba, NYY	60	Buyer beware
113. Lindstrom, Matt, CWS	60	
114. Rodriguez, Henry, Wsh	60	
115. Aceves, Alfredo, Bos	60	Buyer beware
116. Smith, Joe, Cle	59	
117. Peralta, Joel, TB	59	
118. Lopez, Wilton, Col	59	
119. Aardsma, David, NYY	59	Buyer beware
120. Affeldt, Jeremy, SF	58	

Tip Sheets



Rk Name, team	FV	Notes	Eligible
15. Mauer, Joe, Min	89		C, 1B, DH
19. Santana, Carlos, Cle	87	Breakout player	C, 1B, DH
30. Posey, Buster, SF	85		C, 1B
55. Wieters, Matt, Bal	80	Breakout player	С
102. Rosario, Wilin, Col	74	Rising star	С
107. Montero, Miguel, Ari	73	Breakout player	C
127. Montero, Jesus, Sea	71	Buyer beware	C, DH
136. Molina, Yadier, StL	69		C
146. Perez, Salvador, KC	68	Rising star	С
155. McCann, Brian, Atl	67		С
157. Pierzynski, A.J., Tex	66		С
173. Lucroy, Jonathan, Mil	64	Primed for a breakout	C
174. Avila, Alex, Det	64	Buyer beware	С
184. lannetta, Chris, LAA	62		C
185. Martin, Russell, Pit	62	Buyer beware	C
186. Arencibia, J.P., Tor	62	Sleeper	С
187. Ellis, A.J., LAD	61		С
206. Castro, Jason, Hou	59	Primed for a breakout	С
219. Ruiz, Carlos, Phi	57		С
222. Brantly, Rob, Mia	56	Sleeper	С
231. Grandal, Yasmani, SD	55	Buyer beware	С
234. Ramos, Wilson, Wsh	55		С
251. Flowers, Tyler, CWS	52	Sleeper	С
258. Norris, Derek, Oak	52	Super sleeper	С
270. Kottaras, George, KC	50		С
276. Saltalamacchia, Jarrod, Bos	48		С
285. Ross, David, Bos	47		С
294. Jaso, John, Oak	47	Buyer beware	C, DH
303. Lobaton, Jose, TB	45	Super sleeper	С
304. Castillo, Welington, ChC	45		С
305. Mesoraco, Devin, Cin	45		С
308. Hanigan, Ryan, Cin	45		С
311. Laird, Gerald, Atl	44		С
312. Kratz, Erik, Phi	44	Super sleeper	C
318. Soto, Geovany, Tex	43		C
319. Suzuki, Kurt, Wsh	43		С
320. Navarro, Dioner, ChC	43		С
322. Zunino, Mike, Sea	42	Rookie to watch	-
324. Buck, John, NYM	42		C
331. Stewart, Chris, NYY	41		С

First basemen

Rk Name, team	FV	Notes	Eligible
5. Pujols, Albert, LAA	96	AL MVP	1B, DH
9. Fielder, Prince, Det	94	AL MVP candidate	1B
16. Votto, Joey, Cin	89	NL MVP	1B
25. Hosmer, Eric, KC	86	Breakout player	1B
27. Gonzalez, Adrian, LAD	86		1B, RF
29. Rizzo, Anthony, ChC	86	Breakout player	1B

Rk Name, team	FV	Natas	Flinible
34. Freeman, Freddie, Atl	85	Notes Rising star	Eligible 1B
37. Swisher, Nick, Cle	84	Rising star	1B, RF
43. Craig, Allen, StL	83	Sleeper	1B, RF
45. Teixeira, Mark, NYY	82	Buyer beware	1B, 10
53. Goldschmidt, Paul, Ari	81	Breakout player	1B
79. Davis, Ike, NYM	76	Dioditodi piajoi	1B
80. Napoli, Mike, Bos	76	Buyer beware	C, 1B
87. Morneau, Justin, Min	75	Buyer beware	1B, DH
89. Morrison, Logan, Mia	75		1B, LF
94. Howard, Ryan, Phi	75	Buyer beware	1B
105. Davis, Chris, Bal	74	Buyer beware	1B, RF, DH
106. Alonso, Yonder, SD	74	Primed for a breakout	1B
108. Hart, Corey, Mil	73	Buyer beware	1B, RF
118. Loney, James, TB	72	Sleeper	1B
119. LaRoche, Adam, Wsh	72		1B
121. Konerko, Paul, CWS	72	Buyer beware	1B, DH
132. Lee, Carlos, FA	70		1B
135. Belt, Brandon, SF	70	Primed for a breakout	1B
153. Lind, Adam, Tor	67	Buyer beware	1B, DH
161. Pacheco, Jordan, Col	66	Sleeper	1B, 3B
172. Jones, Garrett, Pit	64		1B, RF
192. Smoak, Justin, Sea	61	Primed for a breakout	1B
213. DeRosa, Mark, Tor	58		-
226. Cooper, David, Tor	56	Super sleeper	1B
252. Olt, Mike, Tex	52	Super sleeper	-
262. Wallace, Brett, Hou	51	Super sleeper	1B
263. Carp, Mike, Bos	51		1B, LF
266. Green, Taylor, Mil	51	Super sleeper	1B
277. Moore, Tyler, Wsh	48		LF
280. Sanchez, Gaby, Pit	48		1B
290. Moreland, Mitch, Tex	47	Buyer beware	1B
291. Moss, Brandon, Oak	47	Sleeper	1B
292. Freiman, Nate, Hou	47		-
323. Helton, Todd, Col	42	Buyer beware	<u>1B</u>
Second basemen			
Rk Name, team	FV	Notes	Eligible
11. Cano, Robinson, NYY	93	AL MVP candidate	2B
13. Kinsler, Ian, Tex	91		2B
14. Pedroia, Dustin, Bos	90		2B
38. Kipnis, Jason, Cle	84	Rising star	2B
42. Phillips, Brandon, Cin	83		2B
54. Lowrie, Jed, Oak	81		SS
60. Espinosa, Danny, Wsh	79		2B, SS
65. Walker, Neil, Pit	78	Sleeper	2B
76. Hill, Aaron, Ari	77		2B
77. Ackley, Dustin, Sea	76	Breakout player	2B
104. Scutaro, Marco, SF	74		2B, 3B, SS
112. Weeks, Rickie, Mil	72		2B
120. Murphy, Daniel, NYM	72		2B

Rk Name, team	FV	Notes	Eligible
126. Kendrick, Howard, LAA	71		2E
129. Altuve, Jose, Hou	70		2E
148. Roberts, Brian, Bal	67	Buyer beware	2E
149. Beckham, Gordon, CWS	67	Buyer beware	2E
154. Utley, Chase, Phi	67	Buyer beware	2E
164. Carroll, Jamey, Min	66		2B, 3B, SS
177. Infante, Omar, Det	63		2E
190. Uggla, Dan, Atl	61		2E
195. Johnson, Kelly, TB	61		2E
205. Forsythe, Logan, SD	59	Sleeper	2E
212. Carpenter, Matt, StL	58	Super sleeper	1B, 3B, RF
217. Getz, Chris, KC	57		2E
223. Izturis, Maicer, Tor	56		2B, 3B, SS
224. Valdespin, Jordany, NYM	56		2B, LF
228. Solano, Donovan, Mia	56	Super sleeper	2E
235. Rutledge, Josh, Col	55	Sleeper	SS
241. Barney, Darwin, ChC	53	K	2E
243. Bonifacio, Emilio, Tor	53		2B, CF
249. Casilla, Alexi, Bal	52		28, 21
254. Ellis, Mark, LAD	52		28
264. Giavotella, Johnny, KC	51	Super sleeper	28
269. Schumaker, Skip, LAD	50		2B, CF
275. LeMahieu, D.J., Col	48	Super sleeper	28, 01
293. Roberts, Ryan, TB	47		2B, 3E
297. Descalso, Daniel, StL	46		2B, 3B, SS
306. Weeks, Jemile, Oak	40	Buyer beware	20, 30, 30
325. Gyorko, Jedd, SD	43	Duyei Dewale	ZL
Third basemen	51/	Natas	Flinible
Rk Name, team	FV	Notes	Eligible
2. Cabrera, Miguel, Det	99	AL MVP candidate	3E
8. Longoria, Evan, TB	94	AL MVP candidate	3B, DH
10. Zimmerman, Ryan, Wsh	93	NL MVP candidate	38
28. Lawrie, Brett, Tor	86	Primed for a breakout	38
48. Ramirez, Aramis, Mil	82		3E
49. Prado, Martin, Ari	82		3B, LF
61. Wright, David, NYM	79	NL MVP candidate	3E
74. Beltre, Adrian, Tex	77		3B, DH
75. Frazier, Todd, Cin	77	Sleeper	1B, 3E
82. Moustakas, Mike, KC	76	Sleeper	3E
92. Machado, Manny, Bal	75	Rising star	3E
97. Headley, Chase, SD	74		3E
98. Young, Michael, Phi	74	Buyer beware	1B, 2B, 3B, DH
99. Sandoval, Pablo, SF	74		3E
128. Youkilis, Kevin, NYY	70		1B, 3E
138. Polanco, Placido, Mia	69	Buyer beware	3E
150. Freese, David, StL	67		3E
156. Donaldson, Josh, Oak	66		3E
158. Seager, Kyle, Sea	66		2B, 3E
163. Callaspo, Alberto, LAA	66		3E



MLB			
	Forecaster Fantasy	Values by	nocition
	FULECOSTEL LULION	values by	position

Rk	Name, team	FV	Notes	Eligible
168.	Middlebrooks, Will, Bos	65	Primed for a breakout	3B
170.	. Keppinger, Jeff, CWS	65	Buyer beware	1B, 2B, 3B, DH
191.	Chisenhall, Lonnie, Cle	61	Sleeper	3B
198.	Alvarez, Pedro, Pit	60		3B
230.	Cruz, Luis, LAD	55	Super sleeper	3B, SS
233.	Aviles, Mike, Cle	55	Buyer beware	SS
238.	Dominguez, Matt, Hou	53	Sleeper	3B
244.	. Stewart, Ian, ChC	53		3B
250.	. Nelson, Chris, Col	52	Buyer beware	2B, 3B
255.	. Rodriguez, Alex, NYY	52	Buyer beware	3B, DH
259.	Plouffe, Trevor, Min	51	Buyer beware	3B, RF
271.	Johnson, Chris, Atl	49		3B
300.	. Francisco, Juan, Atl	46		3B
302.	. Chavez, Eric, Ari	45	Buyer beware	3B, DH
313.	. Sano, Miguel, Min	44	Rookie to watch	-
314.	Wigginton, Ty, StL	43		1B, 3B
	Figgins, Chone, Mia	42		LF
334.	Morel, Brent, CWS	40		3B
••••••	Arenado, Nolan, Col	34		-
	Liddi, Alex, Sea	30		3B
	ortstops			
	Name, team	FV	Notes	Eligible
••••••	. Ramirez, Hanley, LAD	87	10163	3B, SS
••••••	Castro, Starlin, ChC	87	Rising star	<u>SS</u>
••••••	Reyes, Jose, Tor	85	r tonig otal	SS
	. Tulowitzki, Troy, Col	85		SS
••••••	. Desmond, Ian, Wsh	80	Primed for a breakout	SS
•••••••	Cabrera, Asdrubal, Cle	79		SS
••••••	Aybar, Erick, LAA	77	Primed for a breakout	SS
••••••	Hardy, J.J., Bal	76	I IIIIed for a breakout	SS
••••••	Rollins, Jimmy, Phi	76		SS
	Andrus, Elvis, Tex	75		SS
••••••	Escobar, Alcides, KC	74	Super sleeper	SS
••••••	Jeter, Derek, NYY	72	Buyer beware	SS, DH
••••••	Ramirez, Alexei, CWS	71	Buyer beware	SS, DH
	Simmons, Andrelton, Atl	69	Sleeper	SS
••••••	. Cozart, Zack, Cin	68	Sieepei	SS
••••••	. Segura, Jean, Mil	64	Sleeper	SS
••••••		64	Buyer beware	SS
	. Tejada, Ruben, NYM . Furcal, Rafael, StL	63		SS
••••••			Buyer beware	
••••••	Escobar, Yunel, TB	63	Duverbauera	SS
••••••	Drew, Stephen, Bos	63	Buyer beware	SS
••••••	Nakajima, Hiroyuki, Oak	61	AL ROY candidate	-
••••••	Crawford, Brandon, SF	60 50	Sleeper	SS 2D CC
••••••	Greene, Tyler, Hou	59	Sleeper	2B, SS
	Cabrera, Everth, SD	59	Sleeper	SS
•••••••	Peralta, Jhonny, Det	59	Buyer beware	SS
••••••	Hechavarria, Adeiny, Mia	57		3B, SS
237.	Profar, Jurickson, Tex	54	AL ROY candidate	-

Rk Name, team	FV	Notes	Eligible
248. Gregorius, Didi, Ari	52	Buyer beware	-
256. Florimon, Pedro, Min	52		SS
273. Pennington, Cliff, Ari	49		2B, SS
274. Nunez, Eduardo, NYY	48		SS
289. Gonzalez, Marwin, Hou	47		SS
296. Ryan, Brendan, Sea	46		SS
316. Andino, Robert, Sea	43		2B, 3B
317. Gonzalez, Alex, Mil	43		SS
321. Rodriguez, Sean, TB	42		2B, 3B, SS
327. Arias, Joaquin, SF	42		3B, SS
333. Barmes, Clint, Pit	41	Buyer beware	SS
342. Gordon, Dee, LAD	37		SS
345. Iglesias, Jose, Bos	34		SS
Outfielders			
Rk Name, team	FV	Notes	Eligible
2. Bautista, Jose, Tor	97	AL MVP candidate	RF
3. Trout, Mike, LAA	97	AL MVP candidate	LF, CF
5. Braun, Ryan, Mil	95	NL MVP candidate	LF
6. Gonzalez, Carlos, Col	94		LF
11. Ellsbury, Jacoby, Bos	91	AL MVP candidate	CF
13. Upton, Justin, Atl	90		RF
17. Holliday, Matt, StL	89		LF
18. Heyward, Jason, Atl	87	Rising star	RF
22. Hamilton, Josh, LAA	87		LF, CF
23. McCutchen, Andrew, Pit	87	NL MVP candidate	CF
26. Stanton, Giancarlo, Mia	86	Rising star	RF
32. Jones, Adam, Bal	85	AL MVP candidate	CF
35. Kemp, Matt, LAD	85	NL MVP candidate	CF
36. Gordon, Alex, KC	84	Sleeper	LF
39. Bruce, Jay, Cin	84		RF
40. Revere, Ben, Phi	83		CF, RF
41. Jennings, Desmond, TB	83	Breakout player	LF, CF
44. Markakis, Nick, Bal	82	Buyer beware	RF
46. Cespedes, Yoenis, Oak	82	Rising star	LF, CF, DH
47. Zobrist, Ben, TB	82		2B, SS, RF
50. Jackson, Austin, Det	81	Sleeper	CF
51. Victorino, Shane, Bos	81	Buyer beware	LF, CF
56. Murphy, David, Tex	80	Breakout player	LF, RF
57. Ethier, Andre, LAD	80		RF
62. Bourn, Michael, Cle	79		CF
63. Brantley, Michael, Cle	78	Sleeper	CF
65. Harper, Bryce, Wsh	78	Rising star	CF, RF
66. Willingham, Josh, Min	78		LF, DH
67. Cuddyer, Michael, Col	78		1B, RF
68. Suzuki, Ichiro, NYY	77	Buyer beware	LF, RF
69. Aoki, Norichika, Mil		Sleeper	CF, RF
70. Quentin, Carlos, SD	77		LF
72. Rios, Alex, CWS	77	0	RF
82. Span, Denard, Wsh	76	Sleeper	CF

Rk Name, team	FV	Notes	Eligibl
83. Upton, B.J., Atl	76	Buyer beware	C
84. Pence, Hunter, SF	76		R
85. Stubbs, Drew, Cle	76	Buyer beware	C
87. Morse, Michael, Sea	75		LF, R
90. Fowler, Dexter, Col	75		С
92. Ludwick, Ryan, Cin	75		L
94. Pierre, Juan, Mia	75	Buyer beware	L
99. Beltran, Carlos, StL	74	Buyer beware	R
102. de Aza, Alejandro, CWS	74		С
109. Werth, Jayson, Wsh	73	Buyer beware	RI
110. Gomes, Jonny, Bos	73		LF, DI
112. Crisp, Coco, Oak	72		LF, CI
113. Reddick, Josh, Oak	72		RI
121. Jay, Jon, StL	71	Primed for a breakout	CI
129. Maybin, Cameron, SD	70		CI
132. Choo, Shin-Soo, Cin	70		RI
133. Rasmus, Colby, Tor	70		CI
135. Granderson, Curtis, NYY	69		CI
139. Cruz, Nelson, Tex	69		RI
140. Carter, Chris, Hou	69	Primed for a breakout	11
141. Viciedo, Dayan, CWS	69	Buyer beware	LI
144. Gardner, Brett, NYY	68	Sleeper	LI
145. Joyce, Matt, TB	68	k	LF, RI
151. Duda, Lucas, NYM	67		LF, RI
159. Kubel, Jason, Ari	66		LI
160. Ross, Cody, Ari	66		LF, RI
162. Cain, Lorenzo, KC	66	Sleeper	CI
165. Francoeur, Jeff, KC	65		RI
166. Young, Delmon, Phi	65	Buyer beware	LF, Dł
167. Soriano, Alfonso, ChC	65	Buyer beware	Ĺ
169. Crawford, Carl, LAD	65	Buyer beware	LI
171. Cabrera, Melky, Tor	65	Buyer beware	LI
179. Colvin, Tyler, Col	63	Sleeper	1B, CF, RI
180. Pagan, Angel, SF	63		CI
182. Gomez, Carlos, Mil	63	Buyer beware	CI
188. Reimold, Nolan, Bal	61	Buyer beware	LI
189. Hunter, Torii, Det	61	Buyer beware	RI
193. Bay, Jason, Sea	61	Sleeper	LI
194. Parra, Gerardo, Ari	61	Super sleeper	LF, CF, RI
199. Dirks, Andy, Det	60	Super sleeper	LF, RI
200. Eaton, Adam, Ari	60	NL ROY	
200. Eaton, Adam, An 203. Gutierrez, Franklin, Sea	59		CI
	59	Buyer beware	
204. Snider, Travis, Pit			LF, RI
210. DeJesus, David, ChC	58	Puwer howers	CF, RI
211. Ibanez, Raul, Sea	58	Buyer beware	LF, Dł
216. Schierholtz, Nate, ChC	57		R
218. Marte, Starling, Pit	57	Dunnahanna	L
220. Wells, Vernon, LAA	56	Buyer beware	LI
221. Hairston, Scott, ChC	56		LF, RI
225. Nieuwenhuis, Kirk, NYM	56		LF, CF, RI



Fantasy Baseball 2013 66 SportsForecaster.com

Rk Name, team	FV	Notes	Eligible
227. Mayberry, John, Phi	56		1B, LF, CF
229. Martin, Leonys, Tex	56	Sleeper	-
232. Venable, Will, SD	55	Sleeper	CF, RF
236. Parmelee, Chris, Min	55	Super sleeper	1B, RF
239. Ruggiano, Justin, Mia	53	Buyer beware	LF, CF, RF
240. Gentry, Craig, Tex	53		CF
242. Blanco, Gregor, SF	53		LF, CF, RF
245. Saunders, Michael, Sea	53		LF, CF
246. Baxter, Mike, NYM	52		LF, RF
247. McLouth, Nate, Bal	52	Sleeper	LF
253. Cowgill, Collin, NYM	52		LF, CF
260. Tabata, Jose, Pit	51	Super sleeper	LF, RF
261. Denorfia, Chris, SD	51		LF, RF
265. Mastroianni, Darin, Min	51		LF, RF
267. Martinez, J.D., Hou	50	Sleeper	LF
268. Jackson, Brett, ChC	50		CF
272. Constanza, Jose, Atl	49		LF
278. Davis, Rajai, Tor	48		LF, RF
279. Johnson, Reed, Atl	48		LF, CF, RF
281. Ruf, Darin, Phi	48		-

Rk Name, team	FV	Notes	Eligible
282. Bourjos, Peter, LAA	48		CF
283. Martinez, Fernando, Hou	48	Super sleeper	LF
284. Yelich, Christian, Mia	48	Rookie to watch	-
286. Boesch, Brennan, Det	47		RF
287. Gose, Anthony, Tor	47	Super sleeper	LF, CF, RF
288. Brown, Domonic, Phi	47	Buyer beware	LF, RF
295. Fuld, Sam, TB	46		RF
298. Torres, Andres, SF	46		CF
299. Hamilton, Billy, Cin	46	Rookie to watch	-
301. Maxwell, Justin, Hou	45		LF, CF, RF
307. Garcia, Avisail, Det	45	Super sleeper	RF
309. Nava, Daniel, Bos	44		LF
328. Wells, Casper, Sea	42		LF, RF
329. Young, Eric, Col	42		CF
337. Hicks, Aaron, Min	40	Buyer beware	-
341. Taveras, Oscar, StL	38		-
Designated hitters	5		
Rk Name, team	FV	Notes	Eligible
21. Butler, Billy, KC	87	AL MVP candidate	1B, DH
59. Encarnacion, Edwin, Tor	80		1B, DH

Rk Name, team	FV	Notes	Eligible
101. Martinez, Victor, Det	74	Buyer beware	-
109. Dunn, Adam, CWS	73		1B, DH
116. Scott, Luke, TB	72	Sleeper	DH
117. Morales, Kendrys, Sea	72		1B, DH
124. Ortiz, David, Bos	71	Buyer beware	DH
125. Trumbo, Mark, LAA	71	Breakout player	1B, LF, RF, DH
131. Hafner, Travis, NYY	70	Buyer beware	DH
137. Berkman, Lance, Tex	69		1B
147. Doumit, Ryan, Min	68		C, LF, DH
152. Reynolds, Mark, Cle	67		1B, 3B
207. Pena, Carlos, Hou	59	Buyer beware	1B
209. Young, Chris B., Oak	59	Buyer beware	CF
214. Smith, Seth, Oak	57		LF, DH
257. Myers, Wil, TB	52	AL ROY candidate	-
310. Canzler, Russ, Bal	44		-
315. Betemit, Wilson, Bal	43		1B, 3B
326. Cust, Jack, TB	42		-
340. Rivera, Juan, NYY	38		1B, LF



Fantasy Baseball 2013 67 SportsForecaster.com

Rk Name, team	FV	Notes	Eligible
1. Cabrera, Miguel, Det	99	AL MVP candidate	3B
2. Bautista, Jose, Tor	97	AL MVP candidate	RF
3. Trout, Mike, LAA	97	AL MVP candidate	LF, CF
4. Pujols, Albert, LAA	96	AL MVP	1B, DH
5. Longoria, Evan, TB	94	AL MVP candidate	3B, DH
6. Fielder, Prince, Det	94	AL MVP candidate	1B
7. Cano, Robinson, NYY	93	AL MVP candidate	2B
8. Ellsbury, Jacoby, Bos	91	AL MVP candidate	CF
9. Kinsler, Ian, Tex	91		2B
10. Pedroia, Dustin, Bos	90		2B
11. Mauer, Joe, Min	89		C, 1B, DH
12. Santana, Carlos, Cle	87	Breakout player	C, 1B, DH
13. Butler, Billy, KC	87	AL MVP candidate	1B, DH
14. Hamilton, Josh, LAA	87		LF, CF
15. Hosmer, Eric, KC	86	Breakout player	1B
16. Lawrie, Brett, Tor	86	Primed for a breakout	3B
17. Jones, Adam, Bal	85	AL MVP candidate	CF
18. Reyes, Jose, Tor	85		SS
19. Gordon, Alex, KC	84	Sleeper	LF
20. Swisher, Nick, Cle	84		1B, RF
21. Kipnis, Jason, Cle	84	Rising star	2B
22. Jennings, Desmond, TB	83	Breakout player	LF, CF
23. Markakis, Nick, Bal	82	Buyer beware	RF
24. Cespedes, Yoenis, Oak	82	Rising star	LF, CF, DH
25. Teixeira, Mark, NYY	82	Buyer beware	1B
26. Zobrist, Ben, TB	82	Duyer beware	2B, SS, RF
27. Victorino, Shane, Bos	81	Buyer beware	LF, CF
28. Jackson, Austin, Det	81	Sleeper	CF
29. Lowrie, Jed, Oak	81	Sieepei	SS
	80	Draalkaut alavar	
30. Wieters, Matt, Bal		Breakout player	
31. Murphy, David, Tex	80	Breakout player	LF, RF
32. Encarnacion, Edwin, Tor	80		1B, DH
33. Cabrera, Asdrubal, Cle	79		SS
34. Bourn, Michael, Cle	79		CF
35. Brantley, Michael, Cle	78	Sleeper	CF
36. Willingham, Josh, Min	78		LF, DH
37. Suzuki, Ichiro, NYY	77	Buyer beware	LF, RF
38. Aybar, Erick, LAA	77	Primed for a breakout	SS
39. Rios, Alex, CWS	77		RF
40. Beltre, Adrian, Tex	77		3B, DH
41. Ackley, Dustin, Sea	76	Breakout player	2B
42. Hardy, J.J., Bal	76		SS
43. Napoli, Mike, Bos	76	Buyer beware	C, 1B
44. Moustakas, Mike, KC	76	Sleeper	3B
45. Stubbs, Drew, Cle	76	Buyer beware	CF
46. Morneau, Justin, Min	75	Buyer beware	1B, DH
47. Morse, Michael, Sea	75		LF, RF
48. Andrus, Elvis, Tex	75		SS
49. Machado, Manny, Bal	75	Rising star	3B
50. Escobar, Alcides, KC	74	Super sleeper	SS

Rk Name, team	FV	Notes	Eligible
51. Martinez, Victor, Det	74	Buyer beware	-
52. de Aza, Alejandro, CWS	74		CF
53. Davis, Chris, Bal	74	Buyer beware	1B, RF, DH
54. Dunn, Adam, CWS	73		1B, DH
55. Gomes, Jonny, Bos	73		LF, DH
56. Reddick, Josh, Oak	72		RF
57. Crisp, Coco, Oak	72		LF, CF
58. Jeter, Derek, NYY	72	Buyer beware	SS, DH
59. Scott, Luke, TB	72	Sleeper	DH
60. Loney, James, TB	72	Sleeper	1B
61. Morales, Kendrys, Sea	72		1B, DH
62. Konerko, Paul, CWS	72	Buyer beware	1B, DH
63. Ramirez, Alexei, CWS	71	Buyer beware	SS
64. Ortiz, David, Bos	71	Buyer beware	DH
65. Trumbo, Mark, LAA	71	Breakout player	1B, LF, RF, DH
66. Montero, Jesus, Sea	71	Buyer beware	C, DH
67. Kendrick, Howard, LAA	71	Buyer beware	2B
68. Youkilis, Kevin, NYY	70		1B, 3B
69. Altuve, Jose, Hou	70		18,08 28
70. Hafner, Travis, NYY	70	Buyer beware	DH
71. Rasmus, Colby, Tor	70	Duyer beware	CF
72. Granderson, Curtis, NYY	69		CF
73. Berkman, Lance, Tex	69		1B
74. Cruz, Nelson, Tex	69		RF
75. Carter, Chris, Hou	69	Primed for a breakout	1B
76. Viciedo, Dayan, CWS	69	Buyer beware	LF
*	68	Duyei Dewale	
77. Joyce, Matt, TB		Classer	LF, RF
78. Gardner, Brett, NYY	68	Sleeper Dising stor	LF
79. Perez, Salvador, KC	68	Rising star	
80. Doumit, Ryan, Min	68	D	C, LF, DH
81. Roberts, Brian, Bal	67	Buyer beware	2B
82. Beckham, Gordon, CWS	67	Buyer beware	2B
83. Reynolds, Mark, Cle	67	D 1	1B, 3B
84. Lind, Adam, Tor	67	Buyer beware	1B, DH
85. Donaldson, Josh, Oak	66		3B
86. Pierzynski, A.J., Tex	66		<u>C</u>
87. Seager, Kyle, Sea	66	•	2B, 3B
88. Cain, Lorenzo, KC	66	Sleeper	CF
89. Callaspo, Alberto, LAA	66		3B
90. Carroll, Jamey, Min	66		2B, 3B, SS
91. Francoeur, Jeff, KC	65		RF
92. Middlebrooks, Will, Bos	65	Primed for a breakout	3B
93. Keppinger, Jeff, CWS	65	Buyer beware	1B, 2B, 3B, DH
94. Cabrera, Melky, Tor	65	Buyer beware	LF
95. Avila, Alex, Det	64	Buyer beware	C
96. Infante, Omar, Det	63		2B
97. Escobar, Yunel, TB	63		SS
98. Drew, Stephen, Bos	63	Buyer beware	SS
99. lannetta, Chris, LAA	62		С
100. Arencibia, J.P., Tor	62	Sleeper	C

Rk Name, team	FV	Notes	Eligible
101. Hunter, Torii, Det	61	Buyer beware	RF
102. Reimold, Nolan, Bal	61	Buyer beware	LF
103. Chisenhall, Lonnie, Cle	61	Sleeper	3E
04. Bay, Jason, Sea	61	Sleeper	LF
105. Nakajima, Hiroyuki, Oak	61	AL ROY candidate	
106. Smoak, Justin, Sea	61	Primed for a breakout	1E
107. Johnson, Kelly, TB	61		2E
108. Dirks, Andy, Det	60	Super sleeper	LF, RF
109. Greene, Tyler, Hou	59	Sleeper	2B, SS
110. Gutierrez, Franklin, Sea	59	Buyer beware	CF
111. Castro, Jason, Hou	59	Primed for a breakout	(
112. Pena, Carlos, Hou	59	Buyer beware	1E
113. Peralta, Jhonny, Det	59	Buyer beware	SS
114. Young, Chris B., Oak	59	Buyer beware	CF
115. Ibanez, Raul, Sea	58	Buyer beware	LF, DH
116. DeRosa, Mark, Tor	58		
117. Smith, Seth, Oak	57		LF, DH
118. Getz, Chris, KC	57		2E
119. Wells, Vernon, LAA	56	Buyer beware	LF
20. Izturis, Maicer, Tor	56		2B, 3B, SS
21. Cooper, David, Tor	56	Super sleeper	16
22. Martin, Leonys, Tex	56	Sleeper	
23. Aviles, Mike, Cle	55	Buyer beware	SS
24. Parmelee, Chris, Min	55	Super sleeper	1B, RF
25. Profar, Jurickson, Tex	54	AL ROY candidate	
26. Dominguez, Matt, Hou	53	Sleeper	38
27. Gentry, Craig, Tex	53	0.00000	CF
28. Bonifacio, Emilio, Tor	53		2B, CF
29. Saunders, Michael, Sea	53		LF, CF
30. McLouth, Nate, Bal	52	Sleeper	LF
131. Casilla, Alexi, Bal	52	Oleepei	28
132. Flowers, Tyler, CWS	52	Sleeper	(
133. Olt, Mike, Tex	52	Super sleeper	,
			20 10
34. Rodriguez, Alex, NYY	52 52	Buyer beware	3B, DH
35. Florimon, Pedro, Min		AL DOV aandidata	SS
136. Myers, Wil, TB	52	AL ROY candidate	
37. Norris, Derek, Oak	52	Super sleeper	(
38. Plouffe, Trevor, Min	51	Buyer beware	3B, RF
39. Wallace, Brett, Hou	51	Super sleeper	15
40. Carp, Mike, Bos	51	0	1B, LF
41. Giavotella, Johnny, KC	51	Super sleeper	2E
42. Mastroianni, Darin, Min	51	~	LF, RF
43. Martinez, J.D., Hou	50	Sleeper	LF
44. Kottaras, George, KC	50		(
45. Nunez, Eduardo, NYY	48		SS
46. Saltalamacchia, Jarrod, Bos	48		(
47. Davis, Rajai, Tor	48		LF, RF
48. Bourjos, Peter, LAA	48		CF
49. Martinez, Fernando, Hou	48	Super sleeper	LF
50. Ross, David, Bos	47		(



k Name, team	FV	Notes	
1. Verlander, Justin, Det	99	AL Cy Young candidate	
2. Hernandez, Felix, Sea	97	AL Cy Young	
3. Price, David, TB	96	AL Cy Young candidate	
4. Darvish, Yu, Tex	94	AL Cy Young candidate	
5. Shields, James, KC	92	AL Cy Young candidate	
6. Scherzer, Max, Det	88		
7. Johnson, Josh, Tor	85	Buyer beware	
8. Norris, Bud, Hou	83	Primed for a breakout	
9. Moore, Matt, TB	83	Breakout player	
10. Holland, Derek, Tex	80		
11. Wilson, C.J., LAA	80		
12. Weaver, Jered, LAA	80		
13. Parker, Jarrod, Oak	80	Breakout player	
14. Lester, Jon, Bos	80		
15. Dickey, R.A., Tor	79	Buyer beware	
16. Hughes, Phil, NYY	79		
17. Fister, Doug, Det	78	Sleeper	
 Hellickson, Jeremy, TB 	78	Buyer beware	
19. Chen, Wei-Yin, Bal	78	Breakout player	
20. lwakuma, Hisashi, Sea	78	Sleeper	
21. Myers, Brett, Cle	78	Buyer beware	
22. Sanchez, Anibal, Det	78		
23. Santana, Ervin, KC	77		
24. Kuroda, Hiroki, NYY	75		
25. Masterson, Justin, Cle	75	Buyer beware	
26. McAllister, Zach, Cle	75	Sleeper	
27. Hanson, Tommy, LAA	74	Sleeper	
28. Worley, Vance, Min	74	Buyer beware	
29. Sale, Chris, CWS	74	Rising star	
30. Morrow, Brandon, Tor	73		

Rk Name, team	FV	Notes
31. Peavy, Jake, CWS	73	Buyer beware
32. Buchholz, Clay, Bos	72	
33. Sabathia, CC, NYY	72	Buyer beware
34. Tillman, Chris, Bal	71	Breakout player
35. Jimenez, Ubaldo, Cle	71	Buyer beware
36. Blanton, Joe, LAA	71	
37. Hammel, Jason, Bal	70	
38. Floyd, Gavin, CWS	70	
39. Anderson, Brett, Oak	69	
40. Harrison, Matt, Tex	68	
41. Correia, Kevin, Min	68	
42. Milone, Tommy, Oak	68	
43. Santiago, Hector, CWS	68	Sleeper
44. Vargas, Jason, LAA	67	
45. Ogando, Alexi, Tex	66	Sleeper
46. Guthrie, Jeremy, KC	66	Buyer beware
47. Danks, John, CWS	64	Buyer beware
48. Davis, Wade, KC	64	Sleeper
49. Buehrle, Mark, Tor	64	
50. Romero, Ricky, Tor	64	Sleeper
51. Lyles, Jordan, Hou	62	Sleeper
52. Niemann, Jeff, TB	62	Buyer beware
53. Humber, Philip, Hou	62	
54. Saunders, Joe, Sea	61	
55. Harrell, Lucas, Hou	61	
56. Hochevar, Luke, KC	61	Buyer beware
57. Gonzalez, Miguel, Bal	60	Sleeper
58. Phelps, David, NYY	59	Super sleeper
59. Griffin, A.J., Oak	58	
60. Dempster, Ryan, Bos	58	Buyer beware

Rk Name, team	FV	Notes
61. Smyly, Drew, Det	58	
62. Doubront, Felix, Bos	57	Sleeper
63. Bonderman, Jeremy, Sea	57	Super sleeper
64. Colon, Bartolo, Oak	57	Buyer beware
65. Kluber, Corey, Cle	56	
66. Quintana, Jose, CWS	56	
67. Porcello, Rick, Det	56	
68. Diamond, Scott, Min	55	Sleeper
69. Lackey, John, Bos	55	Buyer beware
70. Pettitte, Andy, NYY	55	Buyer beware
71. Pelfrey, Mike, Min	52	Buyer beware
72. Nova, Ivan, NYY	52	Buyer beware
73. Hultzen, Danny, Sea	51	AL ROY candidate
74. Beavan, Blake, Sea	51	
75. Lewis, Colby, Tex	50	Buyer beware
76. Gibson, Kyle, Min	50	Primed for a breakout
77. Cobb, Alex, TB	49	Sleeper
78. Odorizzi, Jake, TB	49	Super sleeper
79. Morales, Franklin, Bos	48	Sleeper
80. Bauer, Trevor, Cle	44	Primed for a breakout
81. Straily, Dan, Oak	43	Rookie to watch
82. Chen, Bruce, KC	43	
83. Archer, Chris, TB	43	Rookie to watch
84. Jurrjens, Jair, Bal	42	
85. Happ, J.A., Tor	41	
86. De Vries, Cole, Min	41	
87. Arrieta, Jake, Bal	40	
88. Bundy, Dylan, Bal	39	Rookie to watch
89. Britton, Zach, Bal	38	Super sleeper
90. Ramirez, Erasmo, Sea	37	



Di Nama tanu	FV	Notes
Rk Name, team	FV 84	Notes
1. Perkins, Glen, Min	•••	
2. Holland, Greg, KC	84	Primed for a breakout
3. Balfour, Grant, Oak	82	
4. Reed, Addison, CWS	81	
5. Rivera, Mariano, NYY	81	Buyer beware
6. Rondon, Bruce, Det	80	AL ROY
7. Rodney, Fernando, TB	80	Buyer beware
8. Janssen, Casey, Tor	80	Buyer beware
9. Madson, Ryan, LAA	78	Buyer beware
10. Pestano, Vinnie, Cle	77	Sleeper
11. Veras, Jose, Hou	77	Sleeper
12. Johnson, Steve, Bal	77	Sleeper
13. Johnson, Jim, Bal	77	Buyer beware
14. Hanrahan, Joel, Bos	75	
15. Perez, Chris, Cle	75	
16. Nathan, Joe, Tex	75	Buyer beware
17. Wilhelmsen, Tom, Sea	74	
18. Frieri, Ernesto, LAA	73	Sleeper
19. McGee, Jake, TB	72	Primed for a breakout
20. Herrera, Kelvin, KC	71	Super sleeper
21. Santos, Sergio, Tor	71	Buyer beware
22. Capps, Carter, Sea	70	Sleeper
23. Doolittle, Sean, Oak	70	Sleeper

Rk Name, team	FV	Notes
 24. Lindblom, Josh, Tex	69	Sleeper
 25. Robertson, David, NYY	68	
 26. Collins, Tim, KC	68	Super sleeper
 27. Bailey, Andrew, Bos	67	Buyer beware
 28. Matusz, Brian, Bal	67	
 29. Burton, Jared, Min	67	Sleeper
 30. Alburquerque, Al, Det	67	Super sleeper
 31. Delabar, Steve, Tor	66	Super sleeper
 32. Coke, Phil, Det	66	Buyer beware
 33. Rodriguez, Fernando, Oak	66	
 34. Soria, Joakim, Tex	66	Buyer beware
 35. Jones, Nate, CWS	65	
 36. Coleman, Louis, KC	65	
 37. Uehara, Koji, Bos	65	Super sleeper
 38. Allen, Cody, Cle	65	AL ROY candidate
 39. Crow, Aaron, KC	64	
 40. Cook, Ryan, Oak	64	Sleeper
 41. Logan, Boone, NYY	63	
 42. Crain, Jesse, CWS	63	Sleeper
 43. Strop, Pedro, Bal	63	
 44. Benoit, Joaquin, Det	62	Buyer beware
 45. Cedeno, Xavier, Hou	62	
46. Thornton, Matt, CWS	62	

Rk Name, team	FV	Notes
47. Resop, Chris, Oak	62	
48. Frasor, Jason, Tex	62	
49. Cosart, Jarred, Hou	62	AL ROY candidate
50. Duensing, Brian, Min	61	
51. Fien, Casey, Min	61	
52. Luetge, Lucas, Sea	61	
53. Loe, Kameron, Sea	61	
54. Perez, Martin, Tex	61	Sleeper
55. Burnett, Sean, LAA	60	
56. Lindstrom, Matt, CWS	60	
57. Chamberlain, Joba, NYY	60	Buyer beware
58. Aceves, Alfredo, Bos	60	Buyer beware
59. Smith, Joe, Cle	59	
60. Peralta, Joel, TB	59	
61. Aardsma, David, NYY	59	Buyer beware
62. Farnsworth, Kyle, TB	58	Super sleeper
63. Huff, David, Cle	56	
64. Downs, Scott, LAA	53	
65. Capps, Matt, Cle	52	





Catchers

FV	Notes	Eligible
89		C, 1B, DH
87	Breakout player	C, 1B, DH
80	Breakout player	C
71	Buyer beware	C, DH
68	Rising star	C
66		C
64	Buyer beware	C
62		С
62	Sleeper	С
59	Primed for a breakout	С
52	Sleeper	С
52	Super sleeper	С
50		С
48		С
47		С
47	Buyer beware	C, DH
45	Super sleeper	С
43		C
42	Rookie to watch	-
41		С
	89 87 80 71 68 66 64 62 62 62 59 52 52 52 52 50 48 47 47 45 43 42	89 87 Breakout player 80 Breakout player 80 Breakout player 80 Breakout player 80 Breakout player 61 Buyer beware 62 Geper 59 Primed for a breakout 52 Sleeper 50 48 47 Buyer beware 45 Super sleeper 43 42 42 Rookie to watch

First basemen

Rk Name, team	FV	Notes	Eligible
4. Pujols, Albert, LAA	96	AL MVP	1B, DH
6. Fielder, Prince, Det	94	AL MVP candidate	1B
15. Hosmer, Eric, KC	86	Breakout player	1B
20. Swisher, Nick, Cle	84		1B, RF
25. Teixeira, Mark, NYY	82	Buyer beware	1B
44. Napoli, Mike, Bos	76	Buyer beware	C, 1B
47. Morneau, Justin, Min	75	Buyer beware	1B, DH
54. Davis, Chris, Bal	74	Buyer beware	1B, RF, DH
61. Loney, James, TB	72	Sleeper	1B
63. Konerko, Paul, CWS	72	Buyer beware	1B, DH
84. Lind, Adam, Tor	67	Buyer beware	1B, DH
106. Smoak, Justin, Sea	61	Primed for a breakout	1B
116. DeRosa, Mark, Tor	58		-
121. Cooper, David, Tor	56	Super sleeper	1B
133. Olt, Mike, Tex	52	Super sleeper	-
139. Wallace, Brett, Hou	51	Super sleeper	1B
140. Carp, Mike, Bos	51		1B, LF
154. Moreland, Mitch, Tex	47	Buyer beware	1B
155. Moss, Brandon, Oak	47	Sleeper	1B
156. Freiman, Nate, Hou	47		-

Second basemen

Rk Name, team	FV	Notes	Eligible
7. Cano, Robinson, NYY	93	AL MVP candidate	2B
9. Kinsler, Ian, Tex	91		2B
10. Pedroia, Dustin, Bos	90		2B

Rk Name, team	FV	Notes	Eligible
21. Kipnis, Jason, Cle	84	Rising star	2B
30. Lowrie, Jed, Oak	81		SS
42. Ackley, Dustin, Sea	76	Breakout player	2B
68. Kendrick, Howard, LAA	71		2B
70. Altuve, Jose, Hou	70		2B
81. Roberts, Brian, Bal	67	Buyer beware	2B
82. Beckham, Gordon, CWS	67	Buyer beware	2B
90. Carroll, Jamey, Min	66		2B, 3B, SS
96. Infante, Omar, Det	63		2B
107. Johnson, Kelly, TB	61		2B
118. Getz, Chris, KC	57		2B
120. Izturis, Maicer, Tor	56		2B, 3B, SS
128. Bonifacio, Emilio, Tor	53		2B, CF
131. Casilla, Alexi, Bal	52		2B
141. Giavotella, Johnny, KC	51	Super sleeper	2B
157. Roberts, Ryan, TB	47		2B, 3B
163. Weeks, Jemile, Oak	45	Buyer beware	2B
Third basemen			
Rk Name, team	FV	Notes	Eligible
1. Cabrera, Miguel, Det	99	AL MVP candidate	3B
5. Longoria, Evan, TB	94	AL MVP candidate	3B, DH
16. Lawrie, Brett, Tor	86	Primed for a breakout	3B
41. Beltre, Adrian, Tex	77		3B, DH
45. Moustakas, Mike, KC	76	Sleeper	3B
50. Machado, Manny, Bal	75	Rising star	3B
69. Youkilis, Kevin, NYY	70		1B, 3B
85. Donaldson, Josh, Oak	66		3B
87. Seager, Kyle, Sea	66		2B, 3B
89. Callaspo, Alberto, LAA	66		3B
92. Middlebrooks, Will, Bos	65	Primed for a breakout	3B
93. Keppinger, Jeff, CWS	65	Buyer beware	1B, 2B, 3B, DH
103. Chisenhall, Lonnie, Cle	61	Sleeper	3B
123. Aviles, Mike, Cle	55	Buyer beware	SS
126. Dominguez, Matt, Hou	53	Sleeper	3B
134. Rodriguez, Alex, NYY	52	Buyer beware	3B, DH
138. Plouffe, Trevor, Min	51	Buyer beware	3B, RF
167. Sano, Miguel, Min	44	Rookie to watch	-
176. Morel, Brent, CWS	40		3B
183. Liddi, Alex, Sea	30		3B
Shortstops			
Rk Name, team	FV	Notes	Eligible
18. Reyes, Jose, Tor	85		SS
34. Cabrera, Asdrubal, Cle	79		SS
39. Aybar, Erick, LAA	77	Primed for a breakout	SS
43. Hardy, J.J., Bal	76		SS
49. Andrus, Elvis, Tex	75		SS
51. Escobar, Alcides, KC	74	Super sleeper	SS
59. Jeter, Derek, NYY	72	Buyer beware	SS, DH
64. Ramirez, Alexei, CWS	71	Buyer beware	SS

Rk Name, team	FV	Notes	Eligible
97. Escobar, Yunel, TB	63		SS
98. Drew, Stephen, Bos	63	Buyer beware	SS
105. Nakajima, Hiroyuki, Oak	61	AL ROY candidate	
109. Greene, Tyler, Hou	59	Sleeper	2B, SS
113. Peralta, Jhonny, Det	59	Buyer beware	SS
125. Profar, Jurickson, Tex	54	AL ROY candidate	
135. Florimon, Pedro, Min	52		SS
145. Nunez, Eduardo, NYY	48		SS
153. Gonzalez, Marwin, Hou	47		SS
159. Ryan, Brendan, Sea	46		SS
169. Andino, Robert, Sea	43		2B, 3E
171. Rodriguez, Sean, TB	42		2B, 3B, SS
182. Iglesias, Jose, Bos	34		SS
Dutfielders			
	51	No.4	F 11-11-1
Rk Name, team	FV 97	Notes	Eligible
2. Bautista, Jose, Tor		AL MVP candidate	RF
3. Trout, Mike, LAA	97	AL MVP candidate	LF, CF
8. Ellsbury, Jacoby, Bos	91	AL INVP candidate	CF
14. Hamilton, Josh, LAA	87		LF, CF
17. Jones, Adam, Bal	85	AL MVP candidate	CF
19. Gordon, Alex, KC	84	Sleeper	LF
22. Jennings, Desmond, TB	83	Breakout player	LF, CF
23. Markakis, Nick, Bal	82	Buyer beware	RF
24. Cespedes, Yoenis, Oak	82	Rising star	LF, CF, DH
26. Zobrist, Ben, TB	82		2B, SS, RF
27. Victorino, Shane, Bos	81	Buyer beware	LF, CF
28. Jackson, Austin, Det	81	Sleeper	CF
31. Murphy, David, Tex	80	Breakout player	LF, RF
34. Bourn, Michael, Cle	79		CF
35. Brantley, Michael, Cle	78	Sleeper	CF
36. Willingham, Josh, Min	78		LF, DH
37. Suzuki, Ichiro, NYY	77	Buyer beware	LF, RF
39. Rios, Alex, CWS	77		RF
45. Stubbs, Drew, Cle	76	Buyer beware	CF
47. Morse, Michael, Sea	75		LF, RF
52. de Aza, Alejandro, CWS	74		CF
55. Gomes, Jonny, Bos	73		LF, DH
56. Reddick, Josh, Oak	72		RF
57. Crisp, Coco, Oak	72		LF, CF
71. Rasmus, Colby, Tor	70		CF
72. Granderson, Curtis, NYY	69		CF
74. Cruz, Nelson, Tex	69		RF
75. Carter, Chris, Hou	69	Primed for a breakout	1E
76. Viciedo, Dayan, CWS	69	Buyer beware	LF
77. Joyce, Matt, TB	68		LF, RF
78. Gardner, Brett, NYY	68	Sleeper	LF
88. Cain, Lorenzo, KC	66	Sleeper	CF
91. Francoeur, Jeff, KC	65	······	RF
94. Cabrera, Melky, Tor	65	Buyer beware	LF



Rk Name, team	FV	Notes	Eligible
101. Hunter, Torii, Det	61	Buyer beware	RF
102. Reimold, Nolan, Bal	61	Buyer beware	LF
104. Bay, Jason, Sea	61	Sleeper	LF
108. Dirks, Andy, Det	60	Super sleeper	LF, RF
110. Gutierrez, Franklin, Sea	59	Buyer beware	CF
115. Ibanez, Raul, Sea	58	Buyer beware	LF, DH
119. Wells, Vernon, LAA	56	Buyer beware	LF
122. Martin, Leonys, Tex	56	Sleeper	-
124. Parmelee, Chris, Min	55	Super sleeper	1B, RF
127. Gentry, Craig, Tex	53		CF
129. Saunders, Michael, Sea	53		LF, CF
130. McLouth, Nate, Bal	52	Sleeper	LF
142. Mastroianni, Darin, Min	51		LF, RF
143. Martinez, J.D., Hou	50	Sleeper	LF
147. Davis, Rajai, Tor	48		LF, RF
148. Bourjos, Peter, LAA	48		CF

Rk Name, team	FV	Notes	Eligible
149. Martinez, Fernando, Hou	48	Super sleeper	LF
151. Boesch, Brennan, Det	47		RF
152. Gose, Anthony, Tor	47	Super sleeper	LF, CF, RF
160. Fuld, Sam, TB	46		RF
161. Maxwell, Justin, Hou	45		LF, CF, RF
164. Garcia, Avisail, Det	45	Super sleeper	RF
165. Nava, Daniel, Bos	44		LF
174. Wells, Casper, Sea	42		LF, RF
178. Hicks, Aaron, Min	40	Buyer beware	-
Designated hitters	5		
Rk Name, team	FV	Notes	Eligible
13. Butler, Billy, KC	87	AL MVP candidate	1B, DH
33. Encarnacion, Edwin, Tor	80		1B, DH
52. Martinez, Victor, Det	74	Buyer beware	-
55. Dunn, Adam, CWS	73		1B, DH
60. Scott, Luke, TB	72	Sleeper	DH

Tip Sh	neets
--------	-------

Rk Name, team	FV	Notes	Eligible
62. Morales, Kendrys, Sea	72		1B, DH
65. Ortiz, David, Bos	71	Buyer beware	DH
66. Trumbo, Mark, LAA	71	Breakout player	1B, LF, RF, DH
71. Hafner, Travis, NYY	70	Buyer beware	DH
73. Berkman, Lance, Tex	69		1B
80. Doumit, Ryan, Min	68		C, LF, DH
83. Reynolds, Mark, Cle	67		1B, 3B
12. Pena, Carlos, Hou	59	Buyer beware	1B
14. Young, Chris B., Oak	59	Buyer beware	CF
17. Smith, Seth, Oak	57		LF, DH
36. Myers, Wil, TB	52	AL ROY candidate	-
66. Canzler, Russ, Bal	44		-
68. Betemit, Wilson, Bal	43		1B, 3B
73. Cust, Jack, TB	42		-
81. Rivera, Juan, NYY	38		1B, LF



Rk Name, team	FV	Notes	Eligible
1. Braun, Ryan, Mil	95	NL MVP candidate	LF
2. Gonzalez, Carlos, Col	94		LF
3. Zimmerman, Ryan, Wsh	93	NL MVP candidate	3B
4. Upton, Justin, Atl	90		RF
5. Votto, Joey, Cin	89	NL MVP	1B
6. Holliday, Matt, StL	89		LF
7. Heyward, Jason, Atl	87	Rising star	RF
8. Ramirez, Hanley, LAD	87		3B, SS
9. McCutchen, Andrew, Pit	87	NL MVP candidate	CF
10. Castro, Starlin, ChC	87	Rising star	SS
11. Stanton, Giancarlo, Mia	86	Rising star	RF
12. Gonzalez, Adrian, LAD	86		1B, RF
13. Rizzo, Anthony, ChC	86	Breakout player	1B
14. Posey, Buster, SF	85		C, 1B
15. Freeman, Freddie, Atl	85	Rising star	1B
16. Tulowitzki, Troy, Col	85		SS
17. Kemp, Matt, LAD	85	NL MVP candidate	CF
18. Bruce, Jay, Cin	84		RF
19. Revere, Ben, Phi	83		CF, RF
20. Phillips, Brandon, Cin	83		2B
21. Craig, Allen, StL	83	Sleeper	1B, RF
22. Ramirez, Aramis, Mil	82		3B
23. Prado, Martin, Ari	82		3B, LF
24. Goldschmidt, Paul, Ari	81	Breakout player	1B
25. Desmond, Ian, Wsh	80	Primed for a breakout	SS
26. Ethier, Andre, LAD	80		RF
27. Espinosa, Danny, Wsh	79		2B, SS
28. Wright, David, NYM	79	NL MVP candidate	3B
29. Walker, Neil, Pit	78	Sleeper	2B
30. Harper, Bryce, Wsh	78	Rising star	CF, RF
31. Cuddyer, Michael, Col	78		1B, RF
32. Aoki, Norichika, Mil	77	Sleeper	CF, RF
33. Quentin, Carlos, SD	77		LF
34. Frazier, Todd, Cin	77	Sleeper	1B, 3B
35. Hill, Aaron, Ari	77		<u>2B</u>
36. Davis, Ike, NYM	76		<u>1B</u>
37. Rollins, Jimmy, Phi	76	0	SS
38. Span, Denard, Wsh	76	Sleeper	CF
39. Upton, B.J., Atl	76	Buyer beware	CF
40. Pence, Hunter, SF	76		RF
41. Morrison, Logan, Mia	75		1B, LF
42. Fowler, Dexter, Col	75		CF
43. Ludwick, Ryan, Cin	75	Puwer howers	LF1P
44. Howard, Ryan, Phi	75	Buyer beware	<u>1B</u>
45. Pierre, Juan, Mia	75 74	Buyer beware	<u>LF</u>
46. Headley, Chase, SD	74	Puwor howara	1P 2P 3P U
47. Young, Michael, Phi	74	Buyer beware	1B, 2B, 3B, DH
48. Sandoval, Pablo, SF	74	Puwor bowara	3B RF
49. Beltran, Carlos, StL	74	Buyer beware	C
50. Rosario, Wilin, Col	14	Rising star	U

Rk Name, team	FV	Notes	Eligible
51. Scutaro, Marco, SF	74		2B, 3B, SS
52. Alonso, Yonder, SD	74	Primed for a breakout	1B
53. Montero, Miguel, Ari	73	Breakout player	<u> </u>
54. Hart, Corey, Mil	73	Buyer beware	1B, RF
55. Werth, Jayson, Wsh	73	Buyer beware	RF
56. Weeks, Rickie, Mil	72		2B
57. LaRoche, Adam, Wsh	72		1B
58. Murphy, Daniel, NYM	72		2B
59. Jay, Jon, StL	71	Primed for a breakout	CF
60. Maybin, Cameron, SD	70		CF
61. Choo, Shin-Soo, Cin	70		RF
62. Belt, Brandon, SF	70	Primed for a breakout	1B
63. Molina, Yadier, StL	69		C
64. Polanco, Placido, Mia	69	Buyer beware	3B
65. Simmons, Andrelton, Atl	69	Sleeper	SS
66. Cozart, Zack, Cin	68		SS
67. Duda, Lucas, NYM	67		LF, RF
68. Freese, David, StL	67		3B
69. Utley, Chase, Phi	67	Buyer beware	2B
70. McCann, Brian, Atl	67		С
71. Kubel, Jason, Ari	66		LF
72. Ross, Cody, Ari	66		LF, RF
73. Pacheco, Jordan, Col	66	Sleeper	1B, 3B
74. Young, Delmon, Phi	65	Buyer beware	LF, DH
75. Soriano, Alfonso, ChC	65	Buyer beware	LF
76. Crawford, Carl, LAD	65	Buyer beware	LF
77. Jones, Garrett, Pit	64		1B, RF
78. Lucroy, Jonathan, Mil	64	Primed for a breakout	С
79. Tejada, Ruben, NYM	64	Buyer beware	SS
80. Segura, Jean, Mil	64	Sleeper	SS
81. Furcal, Rafael, StL	63	Buyer beware	SS
82. Colvin, Tyler, Col	63	Sleeper	1B, CF, RF
83. Pagan, Angel, SF	63		CF
84. Gomez, Carlos, Mil	63	Buyer beware	CF
85. Martin, Russell, Pit	62	Buyer beware	С
86. Ellis, A.J., LAD	61		С
87. Uggla, Dan, Atl	61		2B
88. Parra, Gerardo, Ari	61	Super sleeper	LF, CF, RF
89. Crawford, Brandon, SF	60	Sleeper	SS
90. Alvarez, Pedro, Pit	60		3B
91. Eaton, Adam, Ari	60	NL ROY	CF
92. Cabrera, Everth, SD	59	Sleeper	SS
93. Forsythe, Logan, SD	59	Sleeper	2B
94. Snider, Travis, Pit	59	λ	LF, RF
95. DeJesus, David, ChC	58		CF, RF
96. Carpenter, Matt, StL	58	Super sleeper	1B, 3B, RF
97. Hechavarria, Adeiny, Mia	57		3B, SS
98. Schierholtz, Nate, ChC	57		RF
99. Marte, Starling, Pit	57		LF
100. Ruiz, Carlos, Phi	57		C

Rk Name, team	FV	Notes	Eligible
101. Brantly, Rob, Mia	56	Sleeper	C
102. Hairston, Scott, ChC	56		LF, RF
103. Valdespin, Jordany, NYM	56		2B, LF
104. Nieuwenhuis, Kirk, NYM	56		LF, CF, RF
105. Mayberry, John, Phi	56		1B, LF, CF
106. Solano, Donovan, Mia	56	Super sleeper	2B
107. Cruz, Luis, LAD	55	Super sleeper	3B, SS
108. Grandal, Yasmani, SD	55	Buyer beware	C
109. Venable, Will, SD	55	Sleeper	CF, RF
110. Ramos, Wilson, Wsh	55		C
111. Rutledge, Josh, Col	55	Sleeper	SS
112. Ruggiano, Justin, Mia	53	Buyer beware	LF, CF, RF
113. Barney, Darwin, ChC	53		2B
114. Blanco, Gregor, SF	53		LF, CF, RF
115. Stewart, Ian, ChC	53		3B
116. Baxter, Mike, NYM	52		LF, RF
117. Gregorius, Didi, Ari	52	Buyer beware	-
118. Nelson, Chris, Col	52	Buyer beware	2B, 3B
119. Cowgill, Collin, NYM	52	Bayor bonaro	LF, CF
120. Ellis, Mark, LAD	52		2B
121. Tabata, Jose, Pit	51	Super sleeper	LF, RF
122. Denorfia, Chris, SD	51		LF, RF
123. Green, Taylor, Mil	51	Super sleeper	1B
124. Jackson, Brett, ChC	50		CF
125. Schumaker, Skip, LAD	50		2B, CF
126. Johnson, Chris, Atl	49		3B
127. Constanza, Jose, Atl	49		LF
128. Pennington, Cliff, Ari	49		2B, SS
129. LeMahieu, D.J., Col	48	Super sleeper	2B, 33
130. Moore, Tyler, Wsh	48		LF
131. Johnson, Reed, Atl	48		LF, CF, RF
132. Ruf, Darin, Phi	48		
133. Sanchez, Gaby, Pit	48		1B
134. Yelich, Christian, Mia	48	Rookie to watch	10
135. Brown, Domonic, Phi	40	Buyer beware	LF, RF
136. Descalso, Daniel, StL	46	Duyel Dewale	2B, 3B, SS
137. Torres, Andres, SF	40		25, <u>55</u> , <u>55</u> CF
	40	Rookie to watch	UF
138. Hamilton, Billy, Cin	40		-
139. Francisco, Juan, Atl		Duncar bource	3B
140. Chavez, Eric, Ari	45	Buyer beware	<u>3B, DH</u>
141. Castillo, Welington, ChC 142. Mesoraco, Devin, Cin	45 45		<u> </u>
	45		<u> </u>
143. Hanigan, Ryan, Cin			
144. Laird, Gerald, Atl	44	Cuper eleganor	<u>C</u>
145. Kratz, Erik, Phi	44	Super sleeper	C
146. Wigginton, Ty, StL	43		1B, 3B
147. Gonzalez, Alex, Mil	43		SS
148. Suzuki, Kurt, Wsh	43		<u>C</u>
149. Navarro, Dioner, ChC	43	D	<u> </u>
150. Helton, Todd, Col	42	Buyer beware	1B



Rk Name, team	FV	Notes
1. Strasburg, Stephen, Wsh	97	NL Cy Young
2. Kershaw, Clayton, LAD	96	NL Cy Young candidate
3. Greinke, Zack, LAD	92	
4. Hamels, Cole, Phi	92	NL Cy Young candidate
5. Lincecum, Tim, SF	91	NL Cy Young candidate
6. Cain, Matt, SF	90	
7. Gallardo, Yovani, Mil	88	
8. Wainwright, Adam, StL	88	
9. Latos, Mat, Cin	87	
10. Bumgarner, Madison, SF	87	
11. Gonzalez, Gio, Wsh	87	Buyer beware
12. Kennedy, Ian, Ari	86	
13. Cueto, Johnny, Cin	85	NL Cy Young candidate
14. Halladay, Roy, Phi	84	Buyer beware
15. Lee, Cliff, Phi	82	
16. Niese, Jonathon, NYM	81	Primed for a breakout
17. Bailey, Homer, Cin	81	Primed for a breakout
18. Volquez, Edinson, SD	80	
19. Zimmermann, Jordan, Wsh	79	Primed for a breakout
20. Medlen, Kris, Atl	79	Rising star
21. Lynn, Lance, StL	78	Breakout player
22. Samardzija, Jeff, ChC	78	Primed for a breakout
23. Nolasco, Ricky, Mia	77	
24. Haren, Dan, Wsh	76	
25. Beckett, Josh, LAD	76	
26. Jackson, Edwin, ChC	76	
27. Santana, Johan, NYM	75	Buyer beware
28. Cahill, Trevor, Ari	75	
29. Burnett, A.J., Pit	75	
30. Harvey, Matt, NYM	75	Rising star
31. Minor, Mike, Atl	74	Sleeper
32. Rodriguez, Wandy, Pit	74	Sleeper
33. Liriano, Francisco, Pit	73	Buyer beware
34. Miley, Wade, Ari	73	

Rk Name, team	FV	Notes
35. Garza, Matt, ChC	72	Buyer beware
36. Maholm, Paul, Atl	72	Buyer beware
37. Estrada, Marco, Mil	70	
38. Chapman, Aroldis, Cin	70	Rising star
39. Chacin, Jhoulys, Col	70	Primed for a breakout
40. Miller, Shelby, StL	69	NL ROY candidate
41. Peralta, Wily, Mil	68	Primed for a breakout
42. Turner, Jacob, Mia	68	Sleeper
43. Richard, Clayton, SD	66	
44. Arroyo, Bronson, Cin	65	Buyer beware
45. Rogers, Mark, Mil	65	NL ROY candidate
46. Cashner, Andrew, SD	64	Buyer beware
47. McDonald, James, Pit	64	Buyer beware
48. Wheeler, Zack, NYM	64	NL ROY candidate
49. McCarthy, Brandon, Ari	63	
50. Pomeranz, Drew, Col	63	Sleeper
51. Marcum, Shaun, NYM	63	
52. Gee, Dillon, NYM	61	Buyer beware
53. Villanueva, Carlos, ChC	61	
54. Alvarez, Henderson, Mia	61	
55. Narveson, Chris, Mil	60	
56. Detwiler, Ross, Wsh	60	Sleeper
57. Garcia, Jaime, StL	60	
58. Vogelsong, Ryan, SF	59	Buyer beware
59. Fernandez, Jose D., Mia	59	NL ROY candidate
60. De la Rosa, Jorge, Col	59	
61. LeBlanc, Wade, Mia	58	
62. Marquis, Jason, SD	58	Buyer beware
63. Zito, Barry, SF	56	Buyer beware
64. Hudson, Tim, Atl	56	Buyer beware
65. Wood, Travis, ChC	55	
66. Lilly, Ted, LAD	55	Buyer beware
67. Westbrook, Jake, StL	54	
68. Eovaldi, Nathan, Mia	54	

Rk Name, team	FV	Notes
69. Fiers, Michael, Mil	54	
70. Lannan, John, Phi	53	
71. Baker, Scott, ChC	53	Sleeper
72. Kendrick, Kyle, Phi	52	
73. Corbin, Patrick, Ari	51	Sleeper
74. Kelly, Casey, SD	50	NL ROY candidate
75. Francis, Jeff, Col	49	
76. Nicasio, Juan, Col	45	Super sleeper
77. Teheran, Julio, Atl	45	Rookie to watch
78. Ryu, Hyun-Jin, LAD	43	Rookie to watch
79. Luebke, Cory, SD	42	Buyer beware
80. Harang, Aaron, LAD	42	
81. Delgado, Randall, Ari	42	Super sleeper
82. Friedrich, Christian, Col	41	Super sleeper
83. Billingsley, Chad, LAD	41	Buyer beware
84. Kelly, Joe, StL	39	
85. Beachy, Brandon, Atl	39	
86. Feldman, Scott, ChC	39	
87. Oliver, Andrew, Pit	38	
88. Capuano, Chris, LAD	38	
89. Hudson, Daniel, Ari	37	Buyer beware
90. Cloyd, Tyler, Phi	37	Super sleeper
91. Mejia, Jenrry, NYM	37	
92. Skaggs, Tyler, Ari	36	Rookie to watch
93. Ross, Tyson, SD	36	
94. McPherson, Kyle, Pit	34	
95. Leake, Mike, Cin	34	
96. Morton, Charlie, Pit	31	
97. Locke, Jeff, Pit	31	
98. Martinez, Carlos E., StL	30	
99. Maine, John, Mia	30	
100. Garcia, Freddy, SD	29	Buyer beware



k Name, team	FV	Notes	Rk Name, team	FV	Notes	Rk Name, team		FV
1. Kimbrel, Craig, Atl	99		23. Street, Huston, SD	69	Buyer beware	 45. Hefner, Jeremy, NYM	62	2
2. Papelbon, Jonathan, Phi	98		24. Melancon, Mark, Pit	68		 46. McHugh, Collin, NYM	62	
3. Broxton, Jonathan, Cin	97		25. Belisario, Ronald, LAD	68	Sleeper	47. Howell, J.P., LAD	62	
4. Axford, John, Mil	95		26. Garcia, Christian, Wsh	67		48. Familia, Jeurys, NYM	62	
5. Betancourt, Rafael, Col	85		27. Walden, Jordan, Atl	67		49. Dunn. Mike. Mia	61	
6. Soriano, Rafael, Wsh	84		28. Clippard, Tyler, Wsh	67		50. Kontos, George, SF	61	
7. Motte, Jason, StL	83		29. Edgin, Josh, NYM	67		51. Morris, Bryan, Pit	61	S
8. Grilli, Jason, Pit	82	Sleeper	30. Marshall, Sean, Cin	66		 	61	
9. Parnell, Bobby, NYM	81	Sleeper	31. Casilla, Santiago, SF	66	Sleeper	 52. Aumont, Phillippe, Phi		0
10. Jansen, Kenley, LAD	79	Buyer beware	32. Watson, Tony, Pit	65		 53. Sipp, Tony, Ari	60	Supe
11. Romo, Sergio, SF	79	Breakout player	33. Boggs, Mitchell, StL	65		 54. Lyon, Brandon, NYM	60	
12. Hernandez, David, Ari	78	Primed for a breakout	34. Brothers, Rex, Col	65		 55. Rodriguez, Henry, Wsh	60	
13. Marmol, Carlos, ChC	78		35. Arredondo, Jose, Cin	65		 56. Lopez, Wilton, Col	59	
14. Gregerson, Luke, SD	76	Primed for a breakout	36. Bastardo, Antonio, Phi	64		 57. Affeldt, Jeremy, SF	58	
15. League, Brandon, LAD	76	Buyer beware	37. Venters, Jonny, Atl	64		 58. Lopez, Javier, SF	58	
16. Cishek, Steve, Mia	75		38. Gorzelanny, Tom, Mil	64		 59. Choate, Randy, StL	57	
17. Putz, J.J., Ari	74	Buyer beware	39. Gonzalez, Michael, Mil	64		 60. Adams, Mike, Phi	57	
18. Ramos, A.J., Mia	72		40. Stammen, Craig, Wsh	63		 61. O'Flaherty, Eric, Atl	57	
19. Fujikawa, Kyuji, ChC	72	NL ROY candidate	41. Rauch, Jon, Mia	63		 62. Webb, Ryan, Mia	57	
20. Layne, Tom, SD	71	Sleeper	42. Russell, James, ChC	63		 63. Francisco, Frank, NYM	57	Buyer b
21. Rosenthal, Trevor, StL	69		43. Belisle, Matt, Col	62		 64. Durbin, Chad, Phi	56	
22. Storen, Drew, Wsh	69		44. Henderson, Jim, Mil	62		 65. Thayer, Dale, SD	52	



Rk Name, team	FV	Notes	Eligible
14. Posey, Buster, SF	85		C, 1B
50. Rosario, Wilin, Col	74	Rising star	С
53. Montero, Miguel, Ari	73	Breakout player	С
63. Molina, Yadier, StL	69		C
70. McCann, Brian, Atl	67		С
78. Lucroy, Jonathan, Mil	64	Primed for a breakout	С
85. Martin, Russell, Pit	62	Buyer beware	C
86. Ellis, A.J., LAD	61		С
100. Ruiz, Carlos, Phi	57		С
101. Brantly, Rob, Mia	56	Sleeper	C
108. Grandal, Yasmani, SD	55	Buyer beware	С
110. Ramos, Wilson, Wsh	55		С
141. Castillo, Welington, ChC	45		С
142. Mesoraco, Devin, Cin	45		С
143. Hanigan, Ryan, Cin	45		С
144. Laird, Gerald, Atl	44		C
145. Kratz, Erik, Phi	44	Super sleeper	C
148. Suzuki, Kurt, Wsh	43		C
149. Navarro, Dioner, ChC	43		C
151. Buck, John, NYM	42		С

First basemen

Rk Name, team	FV	Notes	Eligible
5. Votto, Joey, Cin	89	NL MVP	1B
12. Gonzalez, Adrian, LAD	86		1B, RF
13. Rizzo, Anthony, ChC	86	Breakout player	1B
15. Freeman, Freddie, Atl	85	Rising star	1B
21. Craig, Allen, StL	83	Sleeper	1B, RF
24. Goldschmidt, Paul, Ari	81	Breakout player	1B
36. Davis, Ike, NYM	76		1B
41. Morrison, Logan, Mia	75		1B, LF
44. Howard, Ryan, Phi	75	Buyer beware	1B
52. Alonso, Yonder, SD	74	Primed for a breakout	1B
54. Hart, Corey, Mil	73	Buyer beware	1B, RF
57. LaRoche, Adam, Wsh	72		1B
62. Belt, Brandon, SF	70	Primed for a breakout	1B
73. Pacheco, Jordan, Col	66	Sleeper	1B, 3B
77. Jones, Garrett, Pit	64		1B, RF
123. Green, Taylor, Mil	51	Super sleeper	1B
130. Moore, Tyler, Wsh	48		LF
133. Sanchez, Gaby, Pit	48		1B
150. Helton, Todd, Col	42	Buyer beware	1B

Second basemen

Rk Name, team	FV	Notes	Eligible
20. Phillips, Brandon, Cin	83		2B
27. Espinosa, Danny, Wsh	79		2B, SS
29. Walker, Neil, Pit	78	Sleeper	2B
35. Hill, Aaron, Ari	77		2B

Rk Name, team	FV	Notes	Eligible
51. Scutaro, Marco, SF	74		2B, 3B, SS
56. Weeks, Rickie, Mil	72		2B
58. Murphy, Daniel, NYM	72		2B
69. Utley, Chase, Phi	67	Buyer beware	2B
87. Uggla, Dan, Atl	61		2B
93. Forsythe, Logan, SD	59	Sleeper	2B
96. Carpenter, Matt, StL	58	Super sleeper	1B, 3B, RF
103. Valdespin, Jordany, NYM	56		2B, LF
106. Solano, Donovan, Mia	56	Super sleeper	2B
111. Rutledge, Josh, Col	55	Sleeper	SS
113. Barney, Darwin, ChC	53		2B
120. Ellis, Mark, LAD	52		2B
125. Schumaker, Skip, LAD	50		2B, CF
129. LeMahieu, D.J., Col	48	Super sleeper	2B
136. Descalso, Daniel, StL	46		2B, 3B, SS
152. Gyorko, Jedd, SD	42		-
Third basemen			
Rk Name, team	FV	Notes	Eligible
4. Zimmerman, Ryan, Wsh	93	NL MVP candidate	<u>3B</u>
22. Ramirez, Aramis, Mil	82		3B
23. Prado, Martin, Ari	82		3B, LF
28. Wright, David, NYM	79	NL MVP candidate	3B
34. Frazier, Todd, Cin	77	Sleeper	1B, 3B
46. Headley, Chase, SD	74		3B
47. Young, Michael, Phi	74	Buyer beware	1B, 2B, 3B, DH
48. Sandoval, Pablo, SF	74		3B
64. Polanco, Placido, Mia	69	Buyer beware	3B
68. Freese, David, StL	67		3B
90. Alvarez, Pedro, Pit	60		3B
107. Cruz, Luis, LAD	55	Super sleeper	3B, SS
115. Stewart, Ian, ChC	53		3B
118. Nelson, Chris, Col	52	Buyer beware	2B, 3B
126. Johnson, Chris, Atl	49		3B
139. Francisco, Juan, Atl	46		3B
140. Chavez, Eric, Ari	45	Buyer beware	3B, DH
146. Wigginton, Ty, StL	43		1B, 3B
154. Figgins, Chone, Mia	42		LF
162. Arenado, Nolan, Col	34		-
Shortstops			
Rk Name, team	FV	Notes	Eligible
8. Ramirez, Hanley, LAD	87		3B, SS
10. Castro, Starlin, ChC	87	Rising star	<u>SS</u>
16. Tulowitzki, Troy, Col	85		SS
25. Desmond, Ian, Wsh	80	Primed for a breakout	SS
37. Rollins, Jimmy, Phi	76		SS
65. Simmons, Andrelton, Atl	69	Sleeper	SS
66. Cozart, Zack, Cin	68		SS
79. Tejada, Ruben, NYM	64	Buyer beware	SS
80. Segura, Jean, Mil	64	Sleeper	SS
	τv	01000001	00

Γi	D	Sh	e	et	S
	Γ.				

Rk Name, team	FV	Notes	Eligible
81. Furcal, Rafael, StL	63	Buyer beware	SS
89. Crawford, Brandon, SF	60	Sleeper	SS
92. Cabrera, Everth, SD	59	Sleeper	SS
97. Hechavarria, Adeiny, Mia	57		3B, SS
117. Gregorius, Didi, Ari	52	Buyer beware	
128. Pennington, Cliff, Ari	49		2B, SS
147. Gonzalez, Alex, Mil	43		SS
153. Arias, Joaquin, SF	42		3B, SS
157. Barmes, Clint, Pit	41	Buyer beware	SS
160. Gordon, Dee, LAD	37		SS
Outfielders			
Rk Name, team	FV	Notes	Eligible
1. Braun, Ryan, Mil	95	NL MVP candidate	LF
2. Gonzalez, Carlos, Col	94		LF
4. Upton, Justin, Atl	90		RF
6. Holliday, Matt, StL	89		LF
7. Heyward, Jason, Atl	87	Rising star	RF
9. McCutchen, Andrew, Pit	87	NL MVP candidate	CF
11. Stanton, Giancarlo, Mia	86	Rising star	RF
17. Kemp, Matt, LAD	85	NL MVP candidate	CF
18. Bruce, Jay, Cin	84		RF
19. Revere, Ben, Phi	83		CF, RF
26. Ethier, Andre, LAD	80		RF
30. Harper, Bryce, Wsh	78	Rising star	CF, RF
31. Cuddyer, Michael, Col	78		1B, RF
32. Aoki, Norichika, Mil	77	Sleeper	CF, RF
33. Quentin, Carlos, SD	77		LF
38. Span, Denard, Wsh	76	Sleeper	CF
39. Upton, B.J., Atl	76	Buyer beware	CF
40. Pence, Hunter, SF	76		RF
42. Fowler, Dexter, Col	75		CI
43. Ludwick, Ryan, Cin	75		LF
45. Pierre, Juan, Mia	75	Buyer beware	LF
49. Beltran, Carlos, StL	74	Buyer beware	RF
55. Werth, Jayson, Wsh	73	Buyer beware	RF
59. Jay, Jon, StL	71	Primed for a breakout	CF
60. Maybin, Cameron, SD	70		CF
61. Choo, Shin-Soo, Cin	70		RF
67. Duda, Lucas, NYM	67		LF, RF
71. Kubel, Jason, Ari	66		LF
72. Ross, Cody, Ari	66		LF, RF
74. Young, Delmon, Phi	65	Buyer beware	LF, DH
75. Soriano, Alfonso, ChC	65	Buyer beware	Ĺŀ
76. Crawford, Carl, LAD	65	Buyer beware	LF
82. Colvin, Tyler, Col	63	Sleeper	1B, CF, RF
83. Pagan, Angel, SF	63		CF
84. Gomez, Carlos, Mil	63	Buyer beware	CF
88. Parra, Gerardo, Ari	61	Super sleeper	LF, CF, RF
91. Eaton, Adam, Ari	60	NL ROY	CF



Rk Name, team	FV Notes	Eligible	Rk Name, team	FV	Notes	Eligible	Rk Name, team	FV	Notes	Eligible
94. Snider, Travis, Pit	59	LF, RF	112. Ruggiano, Justin, Mia	53	Buyer beware	LF, CF, RF	131. Johnson, Reed, Atl	48		LF, CF, RF
95. DeJesus, David, ChC	58	CF, RF	114. Blanco, Gregor, SF	53		LF, CF, RF	132. Ruf, Darin, Phi	48		-
98. Schierholtz, Nate, ChC	57	RF	116. Baxter, Mike, NYM	52		LF, RF	134. Yelich, Christian, Mia	48	Rookie to watch	-
99. Marte, Starling, Pit	57	LF	119. Cowgill, Collin, NYM	52		LF, CF	135. Brown, Domonic, Phi	47	Buyer beware	LF, RF
102. Hairston, Scott, ChC	56	LF, RF	121. Tabata, Jose, Pit	51	Super sleeper	LF, RF	137. Torres, Andres, SF	46		CF
104. Nieuwenhuis, Kirk, NYM	56	LF, CF, RF	122. Denorfia, Chris, SD	51		LF, RF	138. Hamilton, Billy, Cin	46	Rookie to watch	-
105. Mayberry, John, Phi	56	1B, LF, CF	124. Jackson, Brett, ChC	50		CF	155. Young, Eric, Col	42		CF
109. Venable, Will, SD	55 Sleeper	CF, RF	127. Constanza, Jose, Atl	49		LF	159. Taveras, Oscar, StL	38		-



	rizona Diamondbacl					Atlanta Braves					Baltimore Orioles	Quarteral	0	Damas	FV	Boston Red Sox				
	tation	Control	Stamina	Power	FV	Rotation	Control	Stamina	Power	FV	Rotation 1. Jason Hammel (RHP)	Control C+	Stamina B+	Power B	FV 70	Rotation	Control	Stamina	Power	FV
1.		B+	A	В	86	1. Tim Hudson (RHP)	С	В	D+	56	2. Wei-Yin Chen (LHP)	B	B+	B	78	1. Jon Lester (LHP)	В	B+	В	80
2.	Trevor Cahill (RHP)	C+	B+	C+	75	2. Kris Medlen (RHP)	B+	A	В	79	3. Chris Tillman (RHP)	В	А	C+	71	2. Ryan Dempster (RHP)	C+	D+	C+	58
3.	Brandon McCarthy (RHP)	B+	В	C+	63	Paul Maholm (LHP)	C+	C+	C+	72	4. Miguel Gonzalez (RHP)	С	В	С	60	3. Clay Buchholz (RHP)	С	A	С	72
4.	Wade Miley (LHP)	B+	B+	С	73	Mike Minor (LHP)	В	В	В	74	5. Jake Arrieta (RHP)	B+	F	Α	40	Felix Doubront (LHP)	C+	C+	В	57
5.	Patrick Corbin (LHP)	В	В	C+	51	5. Julio Teheran (RHP)	C+	A+	B+	45	Zach Britton (LHP)	С	B+	В	38	5. Franklin Morales (LHP)	D+	B+	В	48
	Randall Delgado (RHP)	В	F	Α	42	Brandon Beachy (RHP)	B+	D+	В	39	Jair Jurrjens (RHP)	C	B+	D B	42	John Lackey (RHP)	С	A+	С	55
	Tyler Skaggs (LHP)	С	В	В	36	Closer	Control	Consistency	Power	FV	Dylan Bundy (RHP)	C+	B+	В	39	Closer	Control	Consistency	Power	FV
	Daniel Hudson (RHP)	B+	B+	C+	37	1. Craig Kimbrel (RHP)	А	A+	A+	99	Closer	Control	Consistency	Power	FV	1. Joel Hanrahan (RHP)	D+	C+	A	75
Clo	oser	Control	Consistency	Power	FV	Setup	Control	Consistency	Power	FV	1. Jim Johnson (RHP)	C	B+	D	77	Setup	Control	Consistency	Power	FV
1.		В	B+	B+	74	1. Jonny Venters (LHP)	В	D+	A+	64	Setup	Control	Consistency	Power	FV	1. Andrew Bailey (RHP)	В	C	В	67
	tup	Control	Consistency	Power	FV	2. Jordan Walden (RHP)	B+	В	A+	67	 Pedro Strop (RHP) 	D+	С	B+	63	2. Koji Uehara (RHP)	A+	A+	B+	65
1.		B+	B+	A+	78	3. Eric O'Flaherty (LHP)	В	B+	B+	57	2. Brian Matusz (LHP)	B+	A+	A+	67	3. Alfredo Aceves (RHP)	В	В	B+	60
2.	()	C+	B	A	60						Steve Johnson (RHP)	C+	-	A	77		-			
			-			Batting Order	On Base	Power	Speed	FV	Batting Order	On Base	Power	Speed	FV	Batting Order	On Base	Power	Speed	FV
Ba	tting Order	On Base	Power	Speed	FV	1. Andrelton Simmons (SS)	C+	D+	В	69	1. Brian Roberts (2B)	B	C	B+	67	1. Jacoby Ellsbury (CF)	B+	В	A	91
1.	Adam Eaton (CF)	C+	D	B+	60	Jason Heyward (RF)	В	B+	B+	87	Alexi Casilla (2B)	Č	č	В	52	2. Shane Victorino (RF)	С	В	B+	81
2.	Martin Prado (3B)	В	D+	В	82	3. Justin Upton (LF)	В	B+	C+	90	2. J.J. Hardy (SS)	D+	В	C+	76	3. Dustin Pedroia (2B)	B+	В	В	90
3.	Aaron Hill (2B)	С	В	C+	77	Brian McCann (C)	C+	В	F	67	Nick Markakis (RF)	А	В	F	82	David Ortiz (DH)	A	B+	F	71
4.	Miguel Montero (C)	B+	В	F	73	5. B.J. Upton (CF)	D+	В	Α	76	4. Adam Jones (CF)	C	В	B+	85	Mike Napoli (1B)	C+	B+	F	76
5.	Cody Ross (RF)	С	В	D+	66	6. Freddie Freeman (1B)	В	B+	F	85	5. Matt Wieters (C)	В	B+	F	80	Will Middlebrooks (3B)	D	B+	С	65
6.	Jason Kubel (LF)	C+	B+	F	66	7. Dan Uggla (2B)	С	C+	F	61	 Manny Machado (3B) Chris Davis (1B) 	D+ C	B A	C+ D	75 74	7. Stephen Drew (SS)	С	C+	С	63
7.	Paul Goldschmidt (1B)	В	B+	С	81	8. Juan Francisco (3B)	С	B+	D	46	 Chris Davis (1B) Wilson Betemit (DH) 	D+	C	F	43	8. Jonny Gomes (LF)	B+	В	D+	73
8.	Didi Gregorius (SS)	D+	F	C+	52	Chris Johnson (3B)	D+	С	D	49	Russ Canzler (DH)	D+	č	F	44	9. Jarrod Saltalamacchia (C)	D+	C+	F	48
	Cliff Pennington (SS)	D+	D	C+	49						9. Nate McLouth (LF)	C	č	B	52	David Ross (C)	С	А	F	47
	U ()										Nolan Reimold (LF)	B+	B+	D+	61					
0																				
	hicago Cubs					Chicago White Sox					Cincinnati Reds					Cleveland Indians				
	hicago Cubs _{tation}	Control	Stamina	Power	FV	Chicago White Sox Rotation	Control	Stamina	Power	FV	Cincinnati Reds Rotation	Control	Stamina	Power	FV	Cleveland Indians Rotation	Control	Stamina	Power	FV
		Control B	Stamina A	Power B+	FV 78	-	Control B+	Stamina B+	Power B	FV 73		Control B+	Stamina B+	Power B	FV 85		Control C	Stamina B	Power C+	FV 75
Ro	tation					Rotation					Rotation					Rotation				
Ro 1.	tation Jeff Samardzija (RHP)	В	А	B+	78	Rotation 1. Jake Peavy (RHP)	B+	B+	В	73	Rotation 1. Johnny Cueto (RHP)	B+	B+	В	85	Rotation 1. Justin Masterson (RHP)	С	В	C+	75
Ro 1. 2.	tation Jeff Samardzija (RHP) Matt Garza (RHP)	B B	A B+	B+ B	78 72	Rotation1.Jake Peavy (RHP)2.Chris Sale (LHP)	B+ B+	B+ C	B B	73 74	Rotation1.Johnny Cueto (RHP)2.Mat Latos (RHP)	B+ B	B+ B+	B B	85 87	Rotation1.Justin Masterson (RHP)2.Ubaldo Jimenez (RHP)	C C	B B+	C+ B+	75 71
Ro 1. 2. 3. 4.	tation Jeff Samardzija (RHP) Matt Garza (RHP) Edwin Jackson (RHP) Travis Wood (LHP)	B B B	A B+ B+	B+ B B C+	78 72 76 55	Rotation 1. Jake Peavy (RHP) 2. Chris Sale (LHP) 3. Gavin Floyd (RHP) 4. Hector Santiago (LHP)	B+ B+ C+	B+ C B+ B+	B B C+ B+	73 74 70 68	Rotation 1. Johnny Cueto (RHP) 2. Mat Latos (RHP) 3. Bronson Arroyo (RHP) 4. Homer Bailey (RHP)	B+ B B+ B+	B+ B+ B B+	B B C B	85 87 65 81	Rotation 1. Justin Masterson (RHP) 2. Ubaldo Jimenez (RHP) 3. Brett Myers (RHP) 4. Zach McAllister (RHP)	C C B B+	В В+ А+	C+ B+ B	75 71 78 75
Ro 1. 2. 3.	tation Jeff Samardzija (RHP) Matt Garza (RHP) Edwin Jackson (RHP) Travis Wood (LHP) Scott Feldman (RHP)	B B B B+	A B+ B+ B+	B+ B B	78 72 76 55 39	Rotation 1. Jake Peavy (RHP) 2. Chris Sale (LHP) 3. Gavin Floyd (RHP) 4. Hector Santiago (LHP) 5. Jose Quintana (LHP)	B+ B+ C+ C	B+ C B+	B B C+	73 74 70 68 56	Rotation 1. Johnny Cueto (RHP) 2. Mat Latos (RHP) 3. Bronson Arroyo (RHP) 4. Homer Bailey (RHP) 5. Aroldis Chapman (LHP)	B+ B B+	B+ B+ B	B B C	85 87 65 81 70	Rotation 1. Justin Masterson (RHP) 2. Ubaldo Jimenez (RHP) 3. Brett Myers (RHP) 4. Zach McAllister (RHP) 5. Corey Kluber (RHP)	C C B B+ B+	В В+ А+ В	C+ B+ B B+	75 71 78
Ro 1. 2. 3. 4.	tation Jeff Samardzija (RHP) Matt Garza (RHP) Edwin Jackson (RHP) Travis Wood (LHP) Scott Feldman (RHP) Carlos Villanueva (RHP)	B B B	A B+ B+ B+ D	B+ B C+ C+ B	78 72 76 55 39 61	Rotation 1. Jake Peavy (RHP) 2. Chris Sale (LHP) 3. Gavin Floyd (RHP) 4. Hector Santiago (LHP) 5. Jose Quintana (LHP) John Danks (LHP) John Danks (LHP)	B+ C+ C C C+	B+ C B+ B+ A+	B C+ B+ D+ C	73 74 70 68 56 64	Rotation 1. Johnny Cueto (RHP) 2. Mat Latos (RHP) 3. Bronson Arroyo (RHP) 4. Homer Bailey (RHP) 5. Aroldis Chapman (LHP) Mike Leake (RHP)	B+ B B+ B+ C+	B+ B+ B+ B+ -	B C B A+ C	85 87 65 81 70 34	Rotation 1. Justin Masterson (RHP) 2. Ubaldo Jimenez (RHP) 3. Brett Myers (RHP) 4. Zach McAllister (RHP) 5. Corey Kluber (RHP) Trevor Bauer (RHP)	C B B+ B+ C+	B B+ A+ D+ C+	C+ B+ B+ B+ A	75 71 78 75 56 44
Ro 1. 2. 3. 4. 5.	tation Jeff Samardzija (RHP) Matt Garza (RHP) Edwin Jackson (RHP) Travis Wood (LHP) Scott Feldman (RHP) Carlos Villanueva (RHP) Scott Baker (RHP)	B B B B+ C+ B	A B+ B+ D B+ B	B+ B C+ C+ B B	78 72 76 55 39 61 53	Rotation 1. Jake Peavy (RHP) 2. Chris Sale (LHP) 3. Gavin Floyd (RHP) 4. Hector Santiago (LHP) 5. Jose Quintana (LHP) John Danks (LHP) John Danks (LHP)	B+ B+ C+ C C C+ C+	B+ C B+ B+ A+ Consistency	B C+ B+ D+ C Power	73 74 70 68 56 64 FV	Rotation 1. Johnny Cueto (RHP) 2. Mat Latos (RHP) 3. Bronson Arroyo (RHP) 4. Homer Bailey (RHP) 5. Aroldis Chapman (LHP) Mike Leake (RHP) Closer	B+ B B+ B+ C+ Control	B+ B+ B+ B+ - Consistency	B C B A+ C Power	85 87 65 81 70 34 FV	Rotation 1. Justin Masterson (RHP) 2. Ubaldo Jimenez (RHP) 3. Brett Myers (RHP) 4. Zach McAllister (RHP) 5. Corey Kluber (RHP) Trevor Bauer (RHP) Closer	C B B+ C+ Control	B B+ A+ B D+ C+ Consistency	C+ B+ B+ B A Power	75 71 78 75 56 44 FV
Ro 1. 2. 3. 4. 5.	tation Jeff Samardzija (RHP) Matt Garza (RHP) Edwin Jackson (RHP) Travis Wood (LHP) Scott Feldman (RHP) Carlos Villanueva (RHP) Scott Baker (RHP)	B B B B+ C+ B Control	A B+ B+ D B+ B B+ B Consistency	B+ B C+ C+ B B Power	78 72 76 55 39 61 53 FV	Rotation 1. Jake Peavy (RHP) 2. Chris Sale (LHP) 3. Gavin Floyd (RHP) 4. Hector Santiago (LHP) 5. Jose Quintana (LHP) John Danks (LHP) John Danks (LHP) Closer 1. 4. Addison Reed (RHP)	B+ B+ C+ C C+ C+ Control B	B+ C B+ B+ B+ A+ Consistency C	B C+ B+ C+ C Power A+	73 74 70 68 56 64 FV 81	Rotation 1. Johnny Cueto (RHP) 2. Mat Latos (RHP) 3. Bronson Arroyo (RHP) 4. Homer Bailey (RHP) 5. Aroldis Chapman (LHP) Mike Leake (RHP) Closer 1. 1. Jonathan Broxton (RHP)	B+ B B+ B+ C+ Control B+	B+ B+ B+ B+ - Consistency C	B C B A+ C Power A+	85 87 65 81 70 34 FV 97	Rotation 1. Justin Masterson (RHP) 2. Ubaldo Jimenez (RHP) 3. Brett Myers (RHP) 4. Zach McAllister (RHP) 5. Corey Kluber (RHP) Trevor Bauer (RHP) Closer 1. 1. Chris Perez (RHP)	C B B+ C+ Control B	B B+ A+ D+ C+ Consistency A	C+ B+ B+ B A Power B+	75 71 78 75 56 44 FV 75
Ro 1. 2. 3. 4. 5. Cla 1.	tation Jeff Samardzija (RHP) Matt Garza (RHP) Edwin Jackson (RHP) Travis Wood (LHP) Scott Feldman (RHP) Carlos Villanueva (RHP) Scott Baker (RHP) Deser Carlos Marmol (RHP)	B B B+ C+ B Control C	A B+ B+ D B+ B Consistency D+	B+ B C+ C+ B B Power A+	78 72 76 55 39 61 53 FV 78	Rotation 1. Jake Peavy (RHP) 2. Chris Sale (LHP) 3. Gavin Floyd (RHP) 4. Hector Santiago (LHP) 5. Jose Quintana (LHP) John Danks (LHP) John Danks (LHP) Closer 1. Addison Reed (RHP) Setup Setup	B+ B+ C+ C C C+ Control B Control	B+ C B+ B+ A+ Consistency C Consistency	B B+ D+ C Power A+ Power	73 74 70 68 56 64 FV 81 FV	Rotation 1. Johnny Cueto (RHP) 2. Mat Latos (RHP) 3. Bronson Arroyo (RHP) 4. Homer Bailey (RHP) 5. Aroldis Chapman (LHP) Mike Leake (RHP) Closer 1. 1. Jonathan Broxton (RHP) Setup	B+ B B+ C+ Control B+ Control	B+ B+ B+ B+ - Consistency C Consistency	B C B A+ C Power A+ Power	85 87 65 81 70 34 FV 97 FV	Rotation 1. Justin Masterson (RHP) 2. Ubaldo Jimenez (RHP) 3. Brett Myers (RHP) 4. Zach McAllister (RHP) 5. Corey Kluber (RHP) Trevor Bauer (RHP) Closer I. 1. Chris Perez (RHP) Setup Setup	C B B+ C+ Control B Control	B B+ A+ D+ C+ Consistency A Consistency	C+ B+ B+ B A Power B+ Power	75 71 78 75 56 44 FV 75 FV
Ro 1. 2. 3. 4. 5. Clo 1. Se	tation Jeff Samardzija (RHP) Matt Garza (RHP) Edwin Jackson (RHP) Travis Wood (LHP) Scott Feldman (RHP) Carlos Villanueva (RHP) Scott Baker (RHP) Oser Carlos Marmol (RHP) tup	B B B+ C+ B Control C	A B+ B+ D B+ B B+ B Consistency	B+ B C+ C+ B B Power A+ Power	78 72 76 55 39 61 53 FV 78 FV	Rotation 1. Jake Peavy (RHP) 2. Chris Sale (LHP) 3. Gavin Floyd (RHP) 4. Hector Santiago (LHP) 5. Jose Quintana (LHP) John Danks (LHP) John Danks (LHP) Closer 1. 1. Addison Reed (RHP) Setup 1. Matt Thornton (LHP)	B+ B+ C+ C C+ C+ Control B Control B	B+ C B+ B+ A+ Consistency C Consistency B	B B C+ D+ C Power A+ Power B+	73 74 70 68 56 64 FV 81 FV 62	Rotation 1. Johnny Cueto (RHP) 2. Mat Latos (RHP) 3. Bronson Arroyo (RHP) 4. Homer Bailey (RHP) 5. Aroldis Chapman (LHP) Mike Leake (RHP) Closer I. 1. Jonathan Broxton (RHP) Setup I. 5. Sean Marshall (LHP)	B+ B+ B+ C+ Control B+ Control B+	B+ B+ B+ Consistency C Consistency A	B C B A+ C Power A+ Power A+	85 87 65 81 70 34 FV 97 FV 66	Rotation 1. Justin Masterson (RHP) 2. Ubaldo Jimenez (RHP) 3. Brett Myers (RHP) 4. Zach McAllister (RHP) 5. Corey Kluber (RHP) Trevor Bauer (RHP) Closer I. 1. Chris Perez (RHP) Setup I. 1. Vinnie Pestano (RHP)	C B B+ C+ Control B Control B+	B B+ A+ B D+ C+ Consistency A Consistency B+	C+ B+ B A A Power B+ Power A+	75 71 78 75 56 44 FV 75 FV 77
Ro 1. 2. 3. 4. 5. Ck 1. Se 1.	tation Jeff Samardzija (RHP) Matt Garza (RHP) Edwin Jackson (RHP) Travis Wood (LHP) Scott Feldman (RHP) Carlos Villanueva (RHP) Scott Baker (RHP) Oser Carlos Marmol (RHP) tup Kyuji Fujikawa (RHP)	B B B+ C+ B Control C Control B	A B+ B+ D B+ B Consistency D+ Consistency	B+ B C+ C+ B B Power A+ Power A+	78 72 76 55 39 61 53 FV 78 FV 78	Rotation 1. Jake Peavy (RHP) 2. Chris Sale (LHP) 3. Gavin Floyd (RHP) 4. Hector Santiago (LHP) 5. Jose Quintana (LHP) John Danks (LHP) John Danks (LHP) Closer I. 1. Addison Reed (RHP) Setup I. Matt Thornton (LHP) 2. Nate Jones (RHP)	B+ B+ C+ C C+ Control B Control B B	B+ C B+ B+ A+ Consistency C Consistency B C+	B B C+ D+ C Power A+ Power B+ A+	73 74 70 68 56 64 FV 81 FV 62 65	Rotation 1. Johnny Cueto (RHP) 2. Mat Latos (RHP) 3. Bronson Arroyo (RHP) 4. Homer Bailey (RHP) 5. Aroldis Chapman (LHP) Mike Leake (RHP) Closer 1. Jonathan Broxton (RHP) Setup 1. Sean Marshall (LHP) 2. Jose Arredondo (RHP)	B+ B B+ C+ Control B+ Control	B+ B+ B+ B+ - Consistency C Consistency	B C B A+ C Power A+ Power	85 87 65 81 70 34 FV 97 FV 66 65	Rotation 1. Justin Masterson (RHP) 2. Ubaldo Jimenez (RHP) 3. Brett Myers (RHP) 4. Zach McAllister (RHP) 5. Corey Kluber (RHP) Trevor Bauer (RHP) Closer 1. Chris Perez (RHP) Setup 1. Vinnie Pestano (RHP) 2. Joe Smith (RHP)	C B B+ C+ Control B+ C+ C+	B B+ A+ D+ C+ Consistency A Consistency B+ B+	C+ B+ B A A Power B+ Power A+ C+	75 71 78 75 56 44 FV 75 FV 75 FV 77 59
Ro 1. 2. 3. 4. 5. Ck 1. Se 1. 2.	tation Jeff Samardzija (RHP) Matt Garza (RHP) Edwin Jackson (RHP) Travis Wood (LHP) Scott Feldman (RHP) Carlos Villanueva (RHP) Scott Baker (RHP) Scott Baker (RHP) Deser Carlos Marmol (RHP) tup Kyuji Fujikawa (RHP) James Russell (LHP)	B B B+ C+ B Control C	A B+ B+ D B+ B Consistency D+	B+ B C+ C+ B B Power A+ Power	78 72 76 55 39 61 53 FV 78 FV 78 FV 72 63	Rotation 1. Jake Peavy (RHP) 2. Chris Sale (LHP) 3. Gavin Floyd (RHP) 4. Hector Santiago (LHP) 5. Jose Quintana (LHP) John Danks (LHP) John Danks (LHP) Closer 1. 1. Addison Reed (RHP) Setup 1. 1. Matt Thornton (LHP) 2. Nate Jones (RHP) 3. Jesse Crain (RHP)	B+ B+ C+ C C+ C+ Control B Control B	B+ C B+ B+ A+ Consistency C Consistency B	B B C+ D+ C Power A+ Power B+	73 74 70 68 56 64 FV 81 FV 62	Rotation 1. Johnny Cueto (RHP) 2. Mat Latos (RHP) 3. Bronson Arroyo (RHP) 4. Homer Bailey (RHP) 5. Aroldis Chapman (LHP) Mike Leake (RHP) Closer 1. Jonathan Broxton (RHP) Setup 1. Sean Marshall (LHP) 2. Jose Arredondo (RHP) Batting Order Image: Colspan="2">Colspan="2" Setup Setup Setup	B+ B B+ B+ C+ Control B+ C Control B+ C On Base	B+ B+ B+ - Consistency C Consistency A B Power	B C B A+ C Power A+ Power A+ A+ A+	85 87 65 81 70 34 FV 97 FV 66 65 FV	Rotation 1. Justin Masterson (RHP) 2. Ubaldo Jimenez (RHP) 3. Brett Myers (RHP) 4. Zach McAllister (RHP) 5. Corey Kluber (RHP) Trevor Bauer (RHP) Closer 1. Chris Perez (RHP) Setup 1. Vinnie Pestano (RHP) 2. Joe Smith (RHP) 3. Cody Allen (RHP)	C B B+ C+ Control B Control B+	B B+ A+ B D+ C+ Consistency A Consistency B+	C+ B+ B A A Power B+ Power A+	75 71 78 75 56 44 FV 75 FV 77
Ro 1. 2. 3. 4. 5. Ck 1. Se 1. 2.	tation Jeff Samardzija (RHP) Matt Garza (RHP) Edwin Jackson (RHP) Travis Wood (LHP) Scott Feldman (RHP) Carlos Villanueva (RHP) Scott Baker (RHP) Scott Baker (RHP) Oser Carlos Marmol (RHP) tup Kyuji Fujikawa (RHP) James Russell (LHP) tting Order	B B B+ C+ B Control C Control B C+	A B+ B+ D B+ B Consistency D+ Consistency - B Power	B+ B C+ C+ B B Power A+ Power A+ B Speed	78 72 76 55 39 61 53 FV 78 FV 78 FV 72 63 FV	Rotation 1. Jake Peavy (RHP) 2. Chris Sale (LHP) 3. Gavin Floyd (RHP) 4. Hector Santiago (LHP) 5. Jose Quintana (LHP) John Danks (LHP) John Danks (LHP) Closer 1. 1. Addison Reed (RHP) Setup 1. 1. Matt Thornton (LHP) 2. Nate Jones (RHP) 3. Jesse Crain (RHP) Batting Order Image: Content of the conte	B+ B+ C+ C C+ Control B Control B C+	B+ C B+ B+ A+ Consistency C Consistency B C+ B+ Power	B B+ D+ C Power A+ Power B+ A+ A+ Speed	73 74 70 68 56 64 FV 81 FV 62 65 63 FV	Rotation 1. Johnny Cueto (RHP) 2. Mat Latos (RHP) 3. Bronson Arroyo (RHP) 4. Homer Bailey (RHP) 5. Aroldis Chapman (LHP) Mike Leake (RHP) Closer 1. Jonathan Broxton (RHP) Setup 1. Sean Marshall (LHP) 2. Jose Arredondo (RHP) Batting Order 1. Shin-Soo Choo (CF)	B+ B B+ B+ C+ Control B+ C Control B+ C On Base C	B+ B+ B+ - Consistency C Consistency A B Power C	B B A+ C Power A+ Power A+ A+ Speed B	85 87 65 81 70 34 FV 97 FV 66 65 FV 70	Rotation 1. Justin Masterson (RHP) 2. Ubaldo Jimenez (RHP) 3. Brett Myers (RHP) 4. Zach McAllister (RHP) 5. Corey Kluber (RHP) Trevor Bauer (RHP) 7. Chris Perez (RHP) Setup 1. Vinnie Pestano (RHP) 2. Joe Smith (RHP) 3. Cody Allen (RHP) Batting Order	C B B+ C+ Control B+ C+ C+ C C On Base	B B+ A+ B D+ C+ Consistency A Consistency B+ B+ C Power	C+ B+ B A Power B+ Power A+ C+ A Speed	75 71 78 75 56 44 FV 75 FV 77 59 65 FV
Ro 1. 2. 3. 4. 5. Ck 1. Se 1. 2.	tation Jeff Samardzija (RHP) Matt Garza (RHP) Edwin Jackson (RHP) Travis Wood (LHP) Scott Feldman (RHP) Carlos Villanueva (RHP) Scott Baker (RHP) Scott Baker (RHP) Deser Carlos Marmol (RHP) tup Kyuji Fujikawa (RHP) James Russell (LHP)	B B B+ C+ B Control C Control B C+	A B+ B+ D B+ B Consistency D+ Consistency B	B+ B C+ C+ B B Power A+ Power A+ B Speed D+	78 72 76 55 39 61 53 FV 78 FV 72 63 FV 58	Rotation 1. Jake Peavy (RHP) 2. Chris Sale (LHP) 3. Gavin Floyd (RHP) 4. Hector Santiago (LHP) 5. Jose Quintana (LHP) John Danks (LHP) John Danks (LHP) Closer 1. 1. Addison Reed (RHP) Setup 1. 1. Matt Thornton (LHP) 2. Nate Jones (RHP) 3. Jesse Crain (RHP)	B+ B+ C+ C C+ Control B Control B B C+	B+ C B+ B+ A+ Consistency C Consistency B C+ B+	B C+ B+ C Power A+ Power B+ A+ A+ Speed A	73 74 70 68 56 64 FV 81 FV 62 65 63	Rotation 1. Johnny Cueto (RHP) 2. Mat Latos (RHP) 3. Bronson Arroyo (RHP) 4. Homer Bailey (RHP) 5. Aroldis Chapman (LHP) Mike Leake (RHP) Closer 1. Jonathan Broxton (RHP) Setup 1. Sean Marshall (LHP) 2. Jose Arredondo (RHP) Batting Order Keta	B+ B B+ B+ C+ Control B+ C Control B+ C On Base	B+ B+ B+ - Consistency C Consistency A B Power	B B A+ C Power A+ A+ A+ Speed B B	85 87 65 81 70 34 FV 97 FV 66 65 FV 70 83	Rotation 1. Justin Masterson (RHP) 2. Ubaldo Jimenez (RHP) 3. Brett Myers (RHP) 4. Zach McAllister (RHP) 5. Corey Kluber (RHP) Trevor Bauer (RHP) Closer 1. Chris Perez (RHP) Setup 1. Vinnie Pestano (RHP) 2. Joe Smith (RHP) 3. Cody Allen (RHP)	C B B+ C+ Control B+ C+ C+ C+ C	B B+ A+ B D+ C+ Consistency A Consistency B+ B+ C	C+ B+ B A Power B+ Power A+ C+ A Speed A+	75 71 78 75 56 44 FV 75 FV 77 59 65 FV 79
Ro 1. 2. 3. 4. 5. Ck 1. Se 1. 2.	tation Jeff Samardzija (RHP) Matt Garza (RHP) Edwin Jackson (RHP) Travis Wood (LHP) Scott Feldman (RHP) Carlos Villanueva (RHP) Scott Baker (RHP) Scott Baker (RHP) Oser Carlos Marmol (RHP) tup Kyuji Fujikawa (RHP) James Russell (LHP) tting Order David DeJesus (CF) Darwin Barney (2B)	B B B+ C+ B Control C Control B C+ On Base C F	A B+ B+ D B+ B Consistency D+ Consistency - B Power D F	B+ B C+ C+ B B Power A+ B Speed D+ D	78 72 76 55 39 61 53 FV 78 FV 72 63 FV 58 53	Rotation 1. Jake Peavy (RHP) 2. Chris Sale (LHP) 3. Gavin Floyd (RHP) 4. Hector Santiago (LHP) 5. Jose Quintana (LHP) John Danks (LHP) John Danks (LHP) Closer 1. 1. Addison Reed (RHP) Setup 1. 1. Matt Thornton (LHP) 2. Nate Jones (RHP) 3. Jesse Crain (RHP) Batting Order 1. 1. Alejandro de Aza (CF) 2. Jeff Keppinger (3B)	B+ B+ C+ C C C+ Control B C+ On Base B C	B+ C B+ B+ A+ Consistency C Consistency B C+ B+ Power C D+	B C+ D+ C Power A+ Power B+ A+ A+ Speed A F	73 74 70 68 56 64 FV 81 FV 62 65 63 FV 74 65	Rotation 1. Johnny Cueto (RHP) 2. Mat Latos (RHP) 3. Bronson Arroyo (RHP) 4. Homer Bailey (RHP) 5. Aroldis Chapman (LHP) Mike Leake (RHP) Closer 1. Jonathan Broxton (RHP) Setup 1. Sean Marshall (LHP) 2. Jose Arredondo (RHP) Batting Order I. 1. Shin-Soo Choo (CF) 2. Brandon Phillips (2B) 3. Joey Votto (1B)	B+ B+ B+ C+ Control B+ C On Base C C+ A+	B+ B+ B+ - Consistency C Consistency A B Power C C+ B+	B B C B A+ C Power A+ A+ A+ Speed B B D	85 87 65 81 70 34 FV 97 FV 66 65 FV 70 83 89	Rotation 1. Justin Masterson (RHP) 2. Ubaldo Jimenez (RHP) 3. Brett Myers (RHP) 4. Zach McAllister (RHP) 5. Corey Kluber (RHP) Trevor Bauer (RHP) 7. Chris Perez (RHP) Setup 1. Vinnie Pestano (RHP) 2. Joe Smith (RHP) 3. Cody Allen (RHP) Batting Order 1. Michael Bourn (CF) 2. Asdrubal Cabrera (SS)	C C B B+ C+ C+ Control B+ C+ C C On Base C+ C+ C+	B B+ A+ B D+ C+ Consistency A Consistency B+ B+ C Power D C+	C+ B+ B A Power B+ Power A+ C+ A Speed A+ C+	75 71 78 75 56 44 FV 75 FV 77 59 65 FV 79 79
Ro 1. 2. 3. 4. 5. Cld 1. Se 1. 2. Ba 1.	tation Jeff Samardzija (RHP) Matt Garza (RHP) Edwin Jackson (RHP) Travis Wood (LHP) Scott Feldman (RHP) Carlos Villanueva (RHP) Scott Baker (RHP) Scott Baker (RHP) Scott Baker (RHP) James Russell (LHP) tting Order David DeJesus (CF) Darwin Barney (2B) Starlin Castro (SS)	B B B+ C+ B Control C Control B C+ On Base C F B	A B+ B+ D B+ B Consistency D+ Consistency - B Power D F B	B+ B C+ C+ B B Power A+ B Speed D+ D B+	78 72 76 55 39 61 53 FV 78 FV 72 63 FV 72 63 FV 58 53 87	Rotation 1. Jake Peavy (RHP) 2. Chris Sale (LHP) 3. Gavin Floyd (RHP) 4. Hector Santiago (LHP) 5. Jose Quintana (LHP) John Danks (LHP) John Danks (LHP) Closer 1. Addison Reed (RHP) Setup 1. 1. Matt Thornton (LHP) 2. Nate Jones (RHP) 3. Jesse Crain (RHP) Batting Order 1. 1. Alejandro de Aza (CF) 2. Jeff Keppinger (3B) 3. Alex Rios (RF)	B+ B+ C+ C C+ Control B C+ On Base B C+ D+	B+ C B+ B+ A+ Consistency C Consistency B C+ B+ B+ Power C D+ C+	B C+ B+ C Power A+ Power B+ A+ A+ Speed A	73 74 70 68 56 64 FV 81 FV 62 65 63 FV 74 65 77	Rotation 1. Johnny Cueto (RHP) 2. Mat Latos (RHP) 3. Bronson Arroyo (RHP) 4. Homer Bailey (RHP) 5. Aroldis Chapman (LHP) Mike Leake (RHP) Closer 1. Jonathan Broxton (RHP) Setup 1. Sean Marshall (LHP) 2. Jose Arredondo (RHP) Batting Order I. 1. Shin-Soo Choo (CF) 2. Brandon Phillips (2B) 3. Joey Votto (1B) 4. Ryan Ludwick (LF)	B+ B+ B+ C+ Control B+ C On Base C C+ A+ C+	B+ B+ B+ - Consistency C Consistency A B Power C C+	B B C B A+ C Power A+ A+ A+ Speed B B D F	85 87 65 81 70 34 FV 97 FV 66 65 FV 70 83 89 75	Rotation 1. Justin Masterson (RHP) 2. Ubaldo Jimenez (RHP) 3. Brett Myers (RHP) 4. Zach McAllister (RHP) 5. Corey Kluber (RHP) Trevor Bauer (RHP) Closer 1. Chris Perez (RHP) Setup 1. Vinnie Pestano (RHP) 2. Joe Smith (RHP) 3. Cody Allen (RHP) Batting Order 1. Michael Bourn (CF) 2. Asdrubal Cabrera (SS) 3. Jason Kipnis (2B)	C B B+ C+ C-+ C-+ C-+ C On Base C+	B B+ A+ B D+ C+ Consistency A Consistency B+ B+ C Power D C+ C+ C+	C+ B+ B A Power B+ Power A+ C+ A Speed A+ C+ B+	75 71 78 75 56 44 FV 75 FV 77 59 65 FV 79 79 84
Ro 1. 2. 3. 4. 5. Cld 1. Se 1. 2. Ba 1. 2.	tation Jeff Samardzija (RHP) Matt Garza (RHP) Edwin Jackson (RHP) Travis Wood (LHP) Scott Feldman (RHP) Carlos Villanueva (RHP) Scott Baker (RHP) Scott Baker (RHP) Scott Baker (RHP) User Carlos Marmol (RHP) tup Kyuji Fujikawa (RHP) James Russell (LHP) tting Order David DeJesus (CF) Darwin Barney (2B) Starlin Castro (SS)	B B B+ C+ B Control C Control B C+ On Base C F	A B+ B+ D B+ B Consistency D+ Consistency - B Power D F	B+ B C+ C+ B B Power A+ B Speed D+ D	78 72 76 55 39 61 53 FV 78 FV 72 63 FV 58 53	Rotation 1. Jake Peavy (RHP) 2. Chris Sale (LHP) 3. Gavin Floyd (RHP) 4. Hector Santiago (LHP) 5. Jose Quintana (LHP) John Danks (LHP) John Danks (LHP) Closer 1. 1. Addison Reed (RHP) Setup 1. 1. Matt Thornton (LHP) 2. Nate Jones (RHP) 3. Jesse Crain (RHP) Batting Order 1. 1. Alejandro de Aza (CF) 2. Jeff Keppinger (3B)	B+ B+ C+ C C C+ Control B C+ On Base B C	B+ C B+ B+ A+ Consistency C Consistency B C+ B+ Power C D+	B C+ D+ C Power A+ Power B+ A+ A+ Speed A F	73 74 70 68 56 64 FV 81 FV 62 65 63 FV 74 65	Rotation 1. Johnny Cueto (RHP) 2. Mat Latos (RHP) 3. Bronson Arroyo (RHP) 4. Homer Bailey (RHP) 5. Aroldis Chapman (LHP) Mike Leake (RHP) Closer 1. Jonathan Broxton (RHP) Setup 1. Sean Marshall (LHP) 2. Jose Arredondo (RHP) Batting Order I. 1. Shin-Soo Choo (CF) 2. Brandon Phillips (2B) 3. Joey Votto (1B)	B+ B+ B+ C+ Control B+ C On Base C C+ A+	B+ B+ B+ - Consistency C Consistency A B Power C C+ B+	B B C B A+ C Power A+ A+ A+ Speed B B D	85 87 65 81 70 34 FV 97 FV 66 65 FV 70 83 89	Rotation 1. Justin Masterson (RHP) 2. Ubaldo Jimenez (RHP) 3. Brett Myers (RHP) 4. Zach McAllister (RHP) 5. Corey Kluber (RHP) Trevor Bauer (RHP) 7. Chris Perez (RHP) Setup 1. Vinnie Pestano (RHP) 2. Joe Smith (RHP) 3. Cody Allen (RHP) Batting Order 1. Michael Bourn (CF) 2. Asdrubal Cabrera (SS)	C C B B+ C+ C+ Control B+ C+ C C On Base C+ C+ C+	B B+ A+ B D+ C+ Consistency A Consistency B+ B+ C Power D C+	C+ B+ B A Power B+ Power A+ C+ A Speed A+ C+	75 71 78 75 56 44 FV 75 FV 77 59 65 FV 79 79
Ro 1. 2. 3. 4. 5. 5. Clo 1. Se 1. 2. Ba 1. 2. 3.	tation Jeff Samardzija (RHP) Matt Garza (RHP) Edwin Jackson (RHP) Travis Wood (LHP) Scott Feldman (RHP) Carlos Villanueva (RHP) Scott Baker (RHP) Scott Baker (RHP) Scott Baker (RHP) James Russell (LHP) tting Order David DeJesus (CF) Darwin Barney (2B) Starlin Castro (SS)	B B B+ C+ B Control C Control B C+ On Base C F B	A B+ B+ D B+ B Consistency D+ Consistency - B Power D F B	B+ B C+ C+ B B Power A+ B Speed D+ D B+	78 72 76 55 39 61 53 FV 78 FV 72 63 FV 72 63 FV 58 53 87	Rotation 1. Jake Peavy (RHP) 2. Chris Sale (LHP) 3. Gavin Floyd (RHP) 4. Hector Santiago (LHP) 5. Jose Quintana (LHP) John Danks (LHP) John Danks (LHP) Closer 1. Addison Reed (RHP) Setup 1. 1. Matt Thornton (LHP) 2. Nate Jones (RHP) 3. Jesse Crain (RHP) Batting Order 1. 1. Alejandro de Aza (CF) 2. Jeff Keppinger (3B) 3. Alex Rios (RF)	B+ B+ C+ C C+ Control B C+ On Base B C+ D+	B+ C B+ B+ A+ Consistency C Consistency B C+ B+ B+ Power C D+ C+	B C+ D+ C Power A+ Power B+ A+ A+ Speed A F	73 74 70 68 56 64 FV 81 FV 62 65 63 FV 74 65 77	Rotation 1. Johnny Cueto (RHP) 2. Mat Latos (RHP) 3. Bronson Arroyo (RHP) 4. Homer Bailey (RHP) 5. Aroldis Chapman (LHP) Mike Leake (RHP) Closer 1. Jonathan Broxton (RHP) Setup 1. Sean Marshall (LHP) 2. Jose Arredondo (RHP) Batting Order I. 1. Shin-Soo Choo (CF) 2. Brandon Phillips (2B) 3. Joey Votto (1B) 4. Ryan Ludwick (LF)	B+ B+ B+ C+ Control B+ C On Base C C+ A+ C+	B+ B+ B+ - Consistency C Consistency A B Power C C+ B+ A	B B C B A+ C Power A+ A+ A+ Speed B B D F	85 87 65 81 70 34 FV 97 FV 66 65 FV 70 83 89 75	Rotation 1. Justin Masterson (RHP) 2. Ubaldo Jimenez (RHP) 3. Brett Myers (RHP) 4. Zach McAllister (RHP) 5. Corey Kluber (RHP) Trevor Bauer (RHP) Closer 1. Chris Perez (RHP) Setup 1. Vinnie Pestano (RHP) 2. Joe Smith (RHP) 3. Cody Allen (RHP) Batting Order 1. Michael Bourn (CF) 2. Asdrubal Cabrera (SS) 3. Jason Kipnis (2B)	C C B B+ C+ C+ Control B+ C+ C C On Base C+ C+ C+	B B+ A+ B D+ C+ Consistency A Consistency B+ B+ C Power D C+ C+ C+	C+ B+ B A Power B+ Power A+ C+ A Speed A+ C+ B+	75 71 78 75 56 44 FV 75 FV 77 59 65 FV 79 79 84
Ro 1. 2. 3. 4. 5. 5. Clo 1. Se 1. 2. Ba 1. 2. 3.	tation Jeff Samardzija (RHP) Matt Garza (RHP) Edwin Jackson (RHP) Travis Wood (LHP) Scott Feldman (RHP) Carlos Villanueva (RHP) Scott Baker (RHP) Scott Baker (RHP) Scott Baker (RHP) James Russell (LHP) tup Kyuji Fujikawa (RHP) James Russell (LHP) tting Order David DeJesus (CF) Darwin Barney (2B) Starlin Castro (SS) Anthony Rizzo (1B)	B B B+ C+ B Control C Control B C+ On Base C F B B+	A B+ B+ D B+ B Consistency D+ Consistency - B Power D F B B B B	B+ B C+ C+ B B Power A+ B Speed D+ D B+ D+	78 72 76 55 39 61 53 FV 78 FV 72 63 FV 72 63 FV 58 53 87 86	Rotation 1. Jake Peavy (RHP) 2. Chris Sale (LHP) 3. Gavin Floyd (RHP) 4. Hector Santiago (LHP) 5. Jose Quintana (LHP) John Danks (LHP) Closer 1. Addison Reed (RHP) Setup 1. Matt Thornton (LHP) 2. Nate Jones (RHP) 3. Jesse Crain (RHP) Batting Order 1. Alejandro de Aza (CF) 2. Jeff Keppinger (3B) 3. Alex Rios (RF) 4. Adam Dunn (DH)	B+ B+ C+ C C+ Control B C+ On Base B C+ D+ B	B+ C B+ B+ A+ Consistency C Consistency B C+ B+ B+ Power C D+ C+ B+	B B C+ D+ C Power A+ Power B+ A+ A+ Speed A F B F	73 74 70 68 56 64 FV 81 FV 62 65 63 FV 74 65 77 73	Rotation 1. Johnny Cueto (RHP) 2. Mat Latos (RHP) 3. Bronson Arroyo (RHP) 4. Homer Bailey (RHP) 5. Aroldis Chapman (LHP) Mike Leake (RHP) Closer 1. 1. Jonathan Broxton (RHP) Setup 1. 1. Sean Marshall (LHP) 2. Jose Arredondo (RHP) Batting Order 1. 1. Shin-Soo Choo (CF) 2. Brandon Phillips (2B) 3. Joey Votto (1B) 4. Ryan Ludwick (LF) 5. Jay Bruce (RF)	B+ B+ B+ C+ Control B+ C On Base C C+ A+ C+ C+	B+ B+ B+ - Consistency C Consistency A B Power C C+ B+ A A	B B C B A+ C Power A+ A+ A+ Speed B B D F C+	85 87 65 81 70 34 FV 97 FV 66 65 FV 70 83 89 75 84	Rotation 1. Justin Masterson (RHP) 2. Ubaldo Jimenez (RHP) 3. Brett Myers (RHP) 4. Zach McAllister (RHP) 5. Corey Kluber (RHP) Trevor Bauer (RHP) Closer 1. Chris Perez (RHP) Setup 1. Vinnie Pestano (RHP) 2. Joe Smith (RHP) 3. Cody Allen (RHP) Batting Order 1. Michael Bourn (CF) 2. Asdrubal Cabrera (SS) 3. Jason Kipnis (2B) 4. Nick Swisher (1B)	C B B+ C+ C Control B+ C+ C C+ C+ C+ B A	B B+ A+ B D+ C+ Consistency A Consistency B+ B+ C D C+ C+ C+ B+	C+ B+ B A Power B+ Power A+ C+ A Speed A+ C+ B+ D	75 71 78 75 56 44 FV 75 FV 77 59 65 FV 79 79 84 84
Ro 1. 2. 3. 4. 5. Clo 1. 2. Ba 1. 2. 3. 4. 5.	tation Jeff Samardzija (RHP) Matt Garza (RHP) Edwin Jackson (RHP) Travis Wood (LHP) Scott Feldman (RHP) Carlos Villanueva (RHP) Scott Baker (RHP) Scott Baker (RHP) Scott Baker (RHP) James Russell (LHP) tup Kyuji Fujikawa (RHP) James Russell (LHP) tting Order David DeJesus (CF) Darwin Barney (2B) Starlin Castro (SS) Anthony Rizzo (1B) Alfonso Soriano (LF)	B B B C+ C+ B Control C C Control B C+ On Base C F B B+ D+	A B+ B+ D B+ B Consistency D+ Consistency Consistency F B Power D F B B B B B B	B+ B C+ C+ B B Power A+ B Power A+ B Speed D+ D B+ D+ D	78 72 76 55 39 61 53 FV 78 FV 72 63 FV 72 63 FV 58 53 87 86 65	Rotation 1. Jake Peavy (RHP) 2. Chris Sale (LHP) 3. Gavin Floyd (RHP) 4. Hector Santiago (LHP) 5. Jose Quintana (LHP) John Danks (LHP) John Danks (LHP) Closer 1. Addison Reed (RHP) Setup 1. Matt Thornton (LHP) 2. Nate Jones (RHP) 3. Jesse Crain (RHP) Batting Order 1. Alejandro de Aza (CF) 2. Jeff Keppinger (3B) 3. Alex Rios (RF) 4. Adam Dunn (DH) 5. Paul Konerko (1B)	B+ B+ C+ C C+ Control B Control B B C+ On Base B C+ D+ B B	B+ C B+ B+ A+ Consistency C Consistency B C+ B+ Power C C D+ C+ B+ C+	B B C+ D+ C Power A+ Power B+ A+ A+ A+ Speed F F	73 74 70 68 56 64 FV 81 FV 62 65 63 FV 74 65 77 73 72	Rotation 1. Johnny Cueto (RHP) 2. Mat Latos (RHP) 3. Bronson Arroyo (RHP) 4. Homer Bailey (RHP) 5. Aroldis Chapman (LHP) Mike Leake (RHP) Closer 1. Jonathan Broxton (RHP) Setup 1. Sean Marshall (LHP) 2. Jose Arredondo (RHP) Batting Order 1. Shin-Soo Choo (CF) 2. Brandon Phillips (2B) 3. Joey Votto (1B) 4. Ryan Ludwick (LF) 5. Jay Bruce (RF) 6. Todd Frazier (3B)	B+ B+ B+ C+ Control B+ C C+ C+ C+ C+ C+ C+ C+	B+ B+ B+ - Consistency C Consistency A B Power C C+ B+ A A B+ H+	B B C B A+ C Power A+ A+ A+ B B D F C+ D+	85 87 65 81 70 34 FV 97 FV 66 65 FV 70 83 89 75 84 77	Rotation 1. Justin Masterson (RHP) 2. Ubaldo Jimenez (RHP) 3. Brett Myers (RHP) 4. Zach McAllister (RHP) 5. Corey Kluber (RHP) Trevor Bauer (RHP) Closer 1. Chris Perez (RHP) Setup 1. Vinnie Pestano (RHP) 2. Joe Smith (RHP) 3. Cody Allen (RHP) Batting Order 1. Michael Bourn (CF) 2. Asdrubal Cabrera (SS) 3. Jason Kipnis (2B) 4. Nick Swisher (1B) 5. Carlos Santana (C)	C C B B+ C+ C- Control B+ C- C C C On Basee C+ C+ B A B+	B B+ A+ B D+ C+ Consistency A Consistency B+ B+ C C Power D C+ C+ C+ B+ B+	C+ B+ B A Power B+ Power A+ C+ A Speed A+ C+ B+ D F	75 71 78 75 56 44 FV 75 FV 77 59 65 FV 79 79 84 84 84
Ro 1. 2. 3. 4. 5. Clo 1. 2. Ba 1. 2. 3. 4. 5.	tation Jeff Samardzija (RHP) Matt Garza (RHP) Edwin Jackson (RHP) Travis Wood (LHP) Scott Feldman (RHP) Carlos Villanueva (RHP) Scott Baker (RHP) Scott Baker (RHP) Scott Baker (RHP) James Russell (LHP) ttip James Russell (LHP) James Russell (LHP) James Russell (LHP) Davin Barney (2B) Starlin Castro (SS) Anthony Rizzo (1B) Alfonso Soriano (LF) Nate Schierholtz (RF)	B B B C+ C+ C C Control B C+ On Base C F B B+ D+ C	A B+ B+ D B+ B Consistency D+ Consistency D+ Consistency F B B B B B B B B B B	B+ B C+ C+ B B Power A+ Power A+ B Speed D+ D B+ D+ D C+	78 72 76 55 39 61 53 FV 78 FV 78 FV 72 63 FV 58 53 87 86 65 57	Rotation 1. Jake Peavy (RHP) 2. Chris Sale (LHP) 3. Gavin Floyd (RHP) 4. Hector Santiago (LHP) 5. Jose Quintana (LHP) John Danks (LHP) John Danks (LHP) Closer 1. Addison Reed (RHP) Setup 1. Matt Thornton (LHP) 2. Nate Jones (RHP) 3. Jesse Crain (RHP) Batting Order 1. Alejandro de Aza (CF) 2. Jeff Keppinger (3B) 3. Alex Rios (RF) 4. Adam Dunn (DH) 5. Paul Konerko (1B) 6. Dayan Viciedo (LF)	B+ B+ C+ C C+ Control B C+ On Base B C+ D+ B B C+ D+ B D	B+ C B+ B+ A+ Consistency C Consistency C C+ B+ C+ B+ C+ B+ C+ B+ C+ B+ C+ B	B B C+ D+ C Power A+ B+ A+ A+ Speed F F F	73 74 70 68 56 64 FV 81 FV 62 65 63 FV 74 65 77 73 72 69	Rotation 1. Johnny Cueto (RHP) 2. Mat Latos (RHP) 3. Bronson Arroyo (RHP) 4. Homer Bailey (RHP) 5. Aroldis Chapman (LHP) Mike Leake (RHP) Closer 1. Jonathan Broxton (RHP) Setup 1. Sean Marshall (LHP) 2. Jose Arredondo (RHP) Batting Order 1. Shin-Soo Choo (CF) 2. Brandon Phillips (2B) 3. Joey Votto (1B) 4. Ryan Ludwick (LF) 5. Jay Bruce (RF) 6. Todd Frazier (3B) 7. Zack Cozart (SS)	B+ B+ B+ C+ Control B+ C On Base C C+ A+ C+ C+ C+ C+ D+	B+ B+ B+ Consistency C Consistency C Consistency C C C C C C C + B+ A A B+ C + C + C + C C + C C C + C C C C C	B B C B A+ C Power A+ A+ A+ B B D F C+ D+	85 87 65 81 70 34 FV 97 FV 66 65 FV 70 83 89 75 84 77 68	Rotation 1. Justin Masterson (RHP) 2. Ubaldo Jimenez (RHP) 3. Brett Myers (RHP) 4. Zach McAllister (RHP) 5. Corey Kluber (RHP) Trevor Bauer (RHP) 7. Chris Perez (RHP) 8 9 9 1. Chris Perez (RHP) 9 9 9 9 1. Vinnie Pestano (RHP) 2. Joe Smith (RHP) 9 9 9 9 9 9 9 9 1. Vinnie Pestano (RHP) 2. Joe Smith (RHP) 9 8 9	C C B B+ C+ C- Control B+ C+ C C On Base C+ B A B+ C+	B B+ A+ B D+ C+ Consistency A Consistency B+ B+ C C Power D C+ C+ B+ B+ B+ B+ B+	C+ B+ B A Power A+ C+ A Speed A+ C+ B+ D F D	75 71 78 75 56 44 FV 75 FV 77 59 65 FV 79 79 84 84 84 87 67
Ro 1. 2. 3. 4. 5. Clo 1. 2. Ba 1. 2. 3. 4. 5.	tation Jeff Samardzija (RHP) Matt Garza (RHP) Edwin Jackson (RHP) Travis Wood (LHP) Scott Feldman (RHP) Carlos Villanueva (RHP) Scott Baker (RHP) Scott Baker (RHP) Scott Baker (RHP) James Russell (LHP) tup Kyuji Fujikawa (RHP) James Russell (LHP) titing Order David DeJesus (CF) Darwin Barney (2B) Starlin Castro (SS) Anthony Rizzo (1B) Alfonso Soriano (LF) Nate Schierholtz (RF) Scott Hairston (RF)	B B B C+ C+ C C C C C C+ On Base C F B B+ D+ C D	A B+ B+ D B+ B Consistency D+ Consistency D+ Consistency F B B B B B B B B B B C+	B+ B C+ C+ B B Power A+ B Speed D+ D B+ D+ D C+ D+	78 72 76 55 39 61 53 FV 78 FV 72 63 FV 58 53 87 86 65 57 56	Rotation 1. Jake Peavy (RHP) 2. Chris Sale (LHP) 3. Gavin Floyd (RHP) 4. Hector Santiago (LHP) 5. Jose Quintana (LHP) John Danks (LHP) John Danks (LHP) Closer 1. Addison Reed (RHP) Setup 1. Matt Thornton (LHP) 2. Nate Jones (RHP) 3. Jesse Crain (RHP) Batting Order 1. Aleigandro de Aza (CF) 2. Jeff Keppinger (3B) 3. Alex Rios (RF) 4. Adam Dunn (DH) 5. Paul Konerko (1B) 6. Dayan Viciedo (LF) 7. Alexei Ramirez (SS)	B+ B+ C+ C C+ Control B C+ On Base B C+ D+ B B C+ C+	B+ C B+ B+ A+ Consistency C Consistency B C+ B+ C+ B+ C+ B+ C+ B+ C+ B+ C+ B+ C+ B+ C+ B+ C+ C+ C+ C+ C+ C+ C+ C+ C+ C+ C+ C+ C+	B B C+ D+ C Power A+ Power B+ A+ A+ Speed A F F F F B	73 74 70 68 56 64 FV 81 FV 62 65 63 FV 74 65 77 73 72 69 71	Rotation 1. Johnny Cueto (RHP) 2. Mat Latos (RHP) 3. Bronson Arroyo (RHP) 4. Homer Bailey (RHP) 5. Aroldis Chapman (LHP) Mike Leake (RHP) Closer 1. Jonathan Broxton (RHP) Setup 1. Sean Marshall (LHP) 2. Jose Arredondo (RHP) Batting Order 1. Shin-Soo Choo (CF) 2. Brandon Phillips (2B) 3. Joey Votto (1B) 4. Ryan Ludwick (LF) 5. Jay Bruce (RF) 6. Todd Frazier (3B) 7. Zack Cozart (SS) 8. Ryan Hanigan (C)	B+ B+ B+ C+ Control B+ C C+ C+ C+ C+ C+ C+ C+ C+ C+ C+ C+	B+ B+ B+ Consistency C Consistency A B Power C C+ B+ A A A B+ C+ D	B B C B A+ C Power A+ A+ A+ Speed B B D F C+ D+ C+ F	85 87 65 81 70 34 FV 97 FV 66 65 FV 70 83 89 75 84 77 68 45	Rotation 1. Justin Masterson (RHP) 2. Ubaldo Jimenez (RHP) 3. Brett Myers (RHP) 4. Zach McAllister (RHP) 5. Corey Kluber (RHP) Trevor Bauer (RHP) 7. Chris Perez (RHP) 8 9 9 1. Chris Perez (RHP) 9 9 9 9 9 9 9 1. Vinnie Pestano (RHP) 2. Joe Smith (RHP) 9 9 9 9 9 1. Vinnie Pestano (RHP) 2. Joe Smith (RHP) 9	C C B B+ C+ C- Control B+ C+ C C C On Base C+ B A B+ C+ C+ C+ C+	B B+ A+ B D+ C+ Consistency A Consistency B+ B+ C C Power D C+ C+ C+ B+ B+ B+ B+ C	C+ B+ B A Power A+ C+ A Speed A+ C+ B+ D F D B+	75 71 78 75 56 44 FV 75 FV 77 59 65 FV 79 79 84 84 84 87 67 78
Ro 1. 2. 3. 4. 5. Clc 1. 2. Ba 1. 2. 3. 4. 5.	tation Jeff Samardzija (RHP) Matt Garza (RHP) Edwin Jackson (RHP) Travis Wood (LHP) Scott Feldman (RHP) Carlos Villanueva (RHP) Scott Baker (RHP) Scott Baker (RHP) Scott Baker (RHP) tup Kyuji Fujikawa (RHP) James Russell (LHP) tting Order David DeJesus (CF) Darwin Barney (2B) Starlin Castro (SS) Anthony Rizzo (1B) Alfonso Soriano (LF) Nate Schierholtz (RF) Scott Hairston (RF) Ian Stewart (3B)	B B B C+ C+ C C C C C- C+ C+ D C+ C C+ C+	A B+ B+ D B+ B Consistency D+ Consistency D+ Consistency F B Power D F B B B B B B B B B B B B B B B B B B	B+ B C+ C+ B B Power A+ B Speed D+ D B+ D+ D C+ F	78 72 76 55 39 61 53 FV 78 FV 72 63 FV 58 53 87 86 65 57 56 53	Rotation 1. Jake Peavy (RHP) 2. Chris Sale (LHP) 3. Gavin Floyd (RHP) 4. Hector Santiago (LHP) 5. Jose Quintana (LHP) John Danks (LHP) Closer . 1. Addison Reed (RHP) Setup . 1. Matt Thornton (LHP) 2. Nate Jones (RHP) 3. Jesse Crain (RHP) Batting Order . 1. Alejandro de Aza (CF) 2. Jeff Keppinger (3B) 3. Alex Rios (RF) 4. Adam Dunn (DH) 5. Paul Konerko (1B) 6. Dayan Viciedo (LF) 7. Alexei Ramirez (SS) 8. Gordon Beckham (2B)	B+ B+ C+ C C+ Control B B C+ On Base B C+ D+ B B C C C	B+ C B+ B+ A+ Consistency C Consistency B C+ B+ C+ B+ C C D+ C+ B+ C+ B+ C+ B+ C+ B+ C+ C+ C+	B B C+ D+ C Power A+ Power B+ A+ A+ Speed A F F F F B C	73 74 70 68 56 64 FV 81 FV 62 65 63 FV 74 65 77 73 72 69 71 67	Rotation 1. Johnny Cueto (RHP) 2. Mat Latos (RHP) 3. Bronson Arroyo (RHP) 4. Homer Bailey (RHP) 5. Aroldis Chapman (LHP) Mike Leake (RHP) Closer 1. Jonathan Broxton (RHP) Setup 1. Sean Marshall (LHP) 2. Jose Arredondo (RHP) Batting Order 1. Shin-Soo Choo (CF) 2. Brandon Phillips (2B) 3. Joey Votto (1B) 4. Ryan Ludwick (LF) 5. Jay Bruce (RF) 6. Todd Frazier (3B) 7. Zack Cozart (SS) 8. Ryan Hanigan (C)	B+ B+ B+ C+ Control B+ C C+ C+ C+ C+ C+ C+ C+ C+ C+ C+ C+	B+ B+ B+ Consistency C Consistency A B Power C C+ B+ A A A B+ C+ D	B B C B A+ C Power A+ A+ A+ Speed B B D F C+ D+ C+ F	85 87 65 81 70 34 FV 97 FV 66 65 FV 70 83 89 75 84 77 68 45	Rotation 1. Justin Masterson (RHP) 2. Ubaldo Jimenez (RHP) 3. Brett Myers (RHP) 4. Zach McAllister (RHP) 5. Corey Kluber (RHP) Trevor Bauer (RHP) 7. Chris Perez (RHP) Setup 1. Vinnie Pestano (RHP) 2. Joe Smith (RHP) 3. Cody Allen (RHP) Batting Order 1. Michael Bourn (CF) 2. Asdrubal Cabrera (SS) 3. Jason Kipnis (2B) 4. Nick Swisher (1B) 5. Carlos Santana (C) 6. Mark Reynolds (DH) 7. Michael Brantley (LF) 8. Lonnie Chisenhall (3B)	C C B B+ C+ Control B+ C+ C C C On Base C+ C+ C+ C+ C+ D	B B+ A+ B D+ C+ Consistency A Consistency B+ B+ C C Power D C+ C+ B+ B+ B+ B+ C C+	C+ B+ B A Power A+ C+ A Speed A+ C+ B+ D F D B+ D	75 71 78 75 56 44 FV 75 FV 77 59 65 FV 79 84 84 84 87 67 78 61
Ro 1. 2. 3. 4. 5. Clc 1. 2. Ba 1. 2. 3. 4. 5.	tation Jeff Samardzija (RHP) Matt Garza (RHP) Edwin Jackson (RHP) Travis Wood (LHP) Scott Feldman (RHP) Carlos Villanueva (RHP) Scott Baker (RHP) Scott Baker (RHP) Scott Baker (RHP) tup Kyuji Fujikawa (RHP) James Russell (LHP) tting Order David DeJesus (CF) Darwin Barney (2B) Starlin Castro (SS) Anthony Rizzo (1B) Alfonso Soriano (LF) Nate Schierholtz (RF) Scott Hairston (RF) Ian Stewart (3B) Welington Castillo (C)	B B B C+ C+ B C-+ C Control B C+ C F B B+ D+ C C C C C C C C C C C C C C C C C C	A B+ B+ D B+ B Consistency D+ Consistency - B Power D F B B B B B B B B C+ B C	B+ B C+ C+ B B Power A+ B Power A+ B Speed D+ D B+ D+ D C+ C+ F F	78 72 76 55 39 61 53 FV 78 FV 78 FV 72 63 FV 58 53 87 86 55 57 56 53 45	Rotation 1. Jake Peavy (RHP) 2. Chris Sale (LHP) 3. Gavin Floyd (RHP) 4. Hector Santiago (LHP) 5. Jose Quintana (LHP) John Danks (LHP) Closer . 1. Addison Reed (RHP) Setup . 1. Matt Thornton (LHP) 2. Nate Jones (RHP) 3. Jesse Crain (RHP) Batting Order . 1. Alejandro de Aza (CF) 2. Jeff Keppinger (3B) 3. Alex Rios (RF) 4. Adam Dunn (DH) 5. Paul Konerko (1B) 6. Dayan Viciedo (LF) 7. Alexei Ramirez (SS) 8. Gordon Beckham (2B)	B+ B+ C+ C C+ Control B B C+ On Base B C+ D+ B B C C C	B+ C B+ B+ A+ Consistency C Consistency B C+ B+ C+ B+ C C D+ C+ B+ C+ B+ C+ B+ C+ B+ C+ C+ C+	B B C+ D+ C Power A+ Power B+ A+ A+ Speed A F F F F B C	73 74 70 68 56 64 FV 81 FV 62 65 63 FV 74 65 77 73 72 69 71 67	Rotation 1. Johnny Cueto (RHP) 2. Mat Latos (RHP) 3. Bronson Arroyo (RHP) 4. Homer Bailey (RHP) 5. Aroldis Chapman (LHP) Mike Leake (RHP) Closer 1. Jonathan Broxton (RHP) Setup 1. Sean Marshall (LHP) 2. Jose Arredondo (RHP) Batting Order 1. Shin-Soo Choo (CF) 2. Brandon Phillips (2B) 3. Joey Votto (1B) 4. Ryan Ludwick (LF) 5. Jay Bruce (RF) 6. Todd Frazier (3B) 7. Zack Cozart (SS) 8. Ryan Hanigan (C)	B+ B+ B+ C+ Control B+ C C On Base C C+ A+ C+ C+ C+ C+ C+ C+	B+ B+ B+ Consistency C Consistency A B Power C C+ B+ A A A B+ C+ D	B B C B A+ C Power A+ A+ A+ Speed B B D F C+ D+ C+ F	85 87 65 81 70 34 FV 97 FV 66 65 FV 70 83 89 75 84 77 68 45	Rotation 1. Justin Masterson (RHP) 2. Ubaldo Jimenez (RHP) 3. Brett Myers (RHP) 4. Zach McAllister (RHP) 5. Corey Kluber (RHP) Trevor Bauer (RHP) 5. Corey Kluber (RHP) 7. Chris Perez (RHP) Setup 1. Vinnie Pestano (RHP) 2. Joe Smith (RHP) 3. Cody Allen (RHP) Batting Order 1. Michael Bourn (CF) 2. Asdrubal Cabrera (SS) 3. Jason Kipnis (2B) 4. Nick Swisher (1B) 5. Carlos Santana (C) 6. Mark Reynolds (DH) 7. Michael Brantley (LF) 8. Lonnie Chisenhall (3B) Mike Aviles (3B)	C C B B+ C+ C- C- C+ C+ C+ C+ C+ B A B+ C+ C+ C+ C+ D D+	B B+ A+ B D+ C+ Consistency A Consistency B+ B+ C D C+ C+ C+ B+ B+ B+ B+ C C+ C+ D	C+ B+ B A Power B+ Power A+ C+ A Speed A+ C+ B+ D F D B+ D C+	75 71 78 75 56 44 FV 75 FV 77 59 65 FV 79 84 84 84 87 67 78 61 55



Colorado Rockies Detroit Tigers		Houston Astros			Kansas City Royals				
Rotation Control Stamina Power FV Rotation Control Stamina Power			ontrol Stamina B B	Power FV B+ 83	Rotation	Control	Stamina	Power	FV
1. Jhoulys Chacin (RHP) C+ B B 70 1. Justin Verlander (RHP) B+ A B+	1	()	C C+	в+ оз С 61	1. James Shields (RHP)	B+	A	B+	92
2. Jorge De la Rosa (LHP) C C+ B 59 2. Doug Fister (RHP) B+ A C+		3. Philip Humber (RHP)	C C+	C 62	2. Jeremy Guthrie (RHP)	C+	В	С	66
3. Drew Pomeranz (LHP) C+ C B 63 3. Anibal Sanchez (RHP) B+ A B	3 78	•••••••••••••••••••••••••••••••••••••••	ВВ	C+ 62	3. Ervin Santana (RHP)	С	B+	C+	77
4. Tyler Chatwood (RHP) D F C 29 4. Max Scherzer (RHP) A B+ A+	+ 88		D D+	F 29	Wade Davis (RHP)	С	B+	С	64
Christian Friedrich (LHP) B+ C+ A 41 5. Drew Smyly (LHP) C+ D+ C+	+ 58		D+ B+	C+ 36	5. Luke Hochevar (RHP)	В	B+	C+	61
5. Jeff Francis (LHP) B C+ C 49 Rick Porcello (RHP) C+ B+ D+	+ 56	()	D F	C 26	Bruce Chen (LHP)	C+	D+	В	43
Juan Nicasio (RHP) C C+ B 45 Closer Control Consistency Powe	wer FV	Brad Peacock (RHP)	C F	A 27	Closer	Control	Consistency	Power	FV
Closer Control Consistency Power FV 1. Bruce Rondon (RHP) C+ - A+		Closer Co	ontrol Consistency	Power FV	1. Greg Holland (RHP)	C+	В	A+	84
1. Rafael Betancourt (RHP) B+ B+ B+ 85 Setup Control Consistency Powe	wer FV	1. Jose Veras (RHP) 0	C+ C+	A 77	Setup	Control	Consistency	Power	FV
Setup Control Consistency Power FV 1. Joaquin Benoit (RHP) C+ B B+	+ 62		ontrol Consistency	Power FV	1. Kelvin Herrera (RHP)	А	С	B+	71
1. Wilton Lopez (RHP) B B B 59 2. Phil Coke (LHP) C+ C+ B	3 66		C -	A 62	2. Aaron Crow (RHP)	В	B+	B+	64
2. Rex Brothers (LHP) B C+ A+ 65 3. Al Alburguerque (RHP) C+ - A+	+ 67	3. Xavier Cedeno (LHP) 0	C+ A	A 62	3. Tim Collins (LHP)	C+	В	A+	68
Batting Order On Base Power Speed FV Batting Order On Base Power Spee	eed FV	Batting Order On	Base Power	Speed FV	4. Louis Coleman (RHP)	C+	D+	A+	65
1. Dexter Fowler (CF) B B+ B 75 1. Austin Jackson (CF) B C+ B+		, ()	D+ B	C+ 59	Batting Order	On Base	Power	Speed	FV
Tyler Colvin (CF) C C+ C+ 63 2. Torii Hunter (RF) D C D+			СС	C 47	1. Lorenzo Cain (CF)	D+	C+	B	66
2. Josh Rutledge (2B) D C+ C+ 55 3. Miguel Cabrera (3B) A+ A D	1		C+ D+	B+ 70	2. Alcides Escobar (SS)	C	D+	A	74
		3. Carlos Pena (DH)	C C+	F 59 F 69	3. Alex Gordon (LF)	В	B	В	84
	۰.		B+ A	1 00	•••••••••••••••••	-	B	Б D	
		 Brett Wallace (1B) Nate Freiman (1B) 	C A D C+	F 51 F 47		B+		F	87 68
		Hate Hieman (12)	D C+	F 47 F 48	5. Salvador Perez (C)	B+	В	•	
5. Wilin Rosario (C) C+ A+ D 74 Avisail Garcia (LF) D C+ C		J.D. Martinez (RF)	СВ	F 50	6. Eric Hosmer (1B)	B+	В	B+	86
6. Michael Cuddyer (RF) C+ B C 78 7. Jhonny Peralta (SS) F C F		7. Matt Dominguez (3B)	D B	F 53	7. Jeff Francoeur (RF)	D	С	С	65
7. Todd Helton (1B) D D+ F 42 8. Alex Avila (C) B+ C+ F	• ·	8. Jason Castro (C)	B B	F 59	8. Mike Moustakas (3B)	C+	В	С	76
Jordan Pacheco (1B) C C D+ 66 9. Omar Infante (2B) C D C+	+ 63		D C+	C+ 45	9. Chris Getz (2B)	С	D	В	57
8. Chris Nelson (3B) D D+ D 52					Johnny Giavotella (2B)	В	С	D+	51
Los Angeles Angels of Anaheim Los Angeles Dodgers		Miami Marlins			Milwaukee Brewers				
Rotation Control Stamina Power FV Rotation Control Stamina Power			ontrol Stamina	Power FV	Rotation	Control	Stamina	Power	FV
1. Jered Weaver (RHP) B+ B+ C+ 80 1. Clayton Kershaw (LHP) B+ A B+		1. Ricky Nolasco (RHP)	B B+	C 77	1. Yovani Gallardo (RHP)	C+	В	B+	88
2. C.J. Wilson (LHP) C+ A B 80 2. Zack Greinke (RHP) B+ B+ B+	+ 92	Henderson Alvarez (RHP)	C C+	D+ 61	Marco Estrada (RHP)	B+	C+	B+	70
3. Tommy Hanson (RHP) C+ B B+ 74 3. Josh Beckett (RHP) B B B	3 76	Nathan Eovaldi (RHP)	C D+	C 54	Wily Peralta (RHP)	С	C+	В	68
4. Jason Vargas (LHP) B B+ C 67 4. Hyun-Jin Ryu (LHP) B+ C A+	+ 43	4. Jacob Turner (RHP) 0	C+ B	C+ 68	Michael Fiers (RHP)	В	В	B+	54
5. Joe Blanton (RHP) A+ A+ B 71 5. Chris Capuano (LHP) C+ D+ B	3 38	5. Wade LeBlanc (LHP)	B A+	C+ 58	5. Chris Narveson (LHP)	С	C+	C+	60
Closer Control Consistency Power FV Aaron Harang (RHP) C F B	3 42	Jose D. Fernandez (RHP) E	B+ A+	B+ 59	Mark Rogers (RHP)	В	B+	B+	65
1. Rvan Madson (RHP) C+ - A+ 78 Chad Billingsley (RHP) C D+ B	3 41	Closer Co	ontrol Consistency	Power FV	Closer	Control	Consistency	Power	FV
Setup Control Consistency Power FV Ted Lilly (LHP) C+ A C+	+ 55	1. Steve Cishek (RHP)	C A	A 75	1. John Axford (RHP)	B+	C	A+	95
1. Ernesto Frieri (RHP) B B A+ 73 Closer Control Consistency Powe	wer FV	Setup Co	ontrol Consistency	Power FV	Setup	Control	Consistency	Power	FV
2. Sean Burnett (LHP) B B B 60 1. Brandon League (RHP) C C C+	+ 76	1. Jon Rauch (RHP) 0	C+ A+	B 63	1. Michael Gonzalez (LHP)	C+	C+	А	64
3. Scott Downs (LHP) C B C 53 Setup Control Consistency Powe			C -	A 72	2. Jim Henderson (RHP)	C+	В	А	62
Batting Order On Base Power Speed FV 1. Kenley Jansen (RHP) A A A+	+ 79	3. Mike Dunn (LHP)	C B+	A 61	3. Tom Gorzelanny (LHP)	С	D	В	64
1. Mike Trout (LF) A B A+ 97 2. Ronald Belisario (RHP) C+ B+ B+			C C+	C 57	Batting Order	On Base	Power	Speed	FV
2. Erick Aybar (SS) C+ C+ B+ 77 3. J.P. Howell (LHP) C B B			Base Power		1. Norichika Aoki (RF)	C	C	B+	77
		•	C+ F		()	C+	C+	C+	72
	1		•	A 75 C 69		C+ B		C+ B+	72 95
			C D B+ A+	C 86	· /· ·· ()	в С+	A B	B+ D+	95 82
				0 00	4. Aramis Ramirez (3B)	-	2	D+ F	02
6. Howard Kendrick (2B) D+ C B 71 2. Andre Ethier (RF) B B+ D+		e	C+ B+	D 75	5. Jonathan Lucroy (C)	B	C+		64 72
7. Alberto Callaspo (3B) C+ D D+ 66 3. Matt Kemp (CF) B+ B+ B+ B+		00 ()	C C+	C+ 53	6. Corey Hart (1B)	C	B+	С	73
8. Chris lannetta (C) C+ B F 62 4. Adrian Gonzalez (1B) A C+ D	1		D+ C	C 48	7. Carlos Gomez (CF)	F	С	B+	63
9. Peter Bourjos (CF) D+ C C+ 48 5. Hanley Ramirez (SS) B C+ B+		()	C D+	C+ 56	8. Jean Segura (SS)	D	D	A	64
6. Carl Crawford (LF) D+ C B+	1	, , ,	B+ C+	F 56					
7. A.J. Ellis (C) B+ C F		Jeff Mathis (C)	F D+	F 41					
8. Luis Cruz (3B) D+ C F	55	Adeiny Hechavarria (SS)	F D	C+ 57					





84	innesota Twins					New York Mets					New York Yankees					O akland Athletics				
	tation	Control	Stamina	Power	FV	Rotation	Control	Stamina	Power	FV	Rotation	Control	Stamina	Power	FV	Rotation	Control	Stamina	Power	FV
1.	Scott Diamond (LHP)	B+	B+	D+	55	1. Johan Santana (LHP)	B+	B+	B+	75	1. CC Sabathia (LHP)	B+	B+	B	72	1. Jarrod Parker (RHP)	Control C+	B+	B	rv 80
2.	Vance Worley (RHP)	C+	B	C+	74	2. Jonathon Niese (LHP)	B+	B+	В	81	2. Hiroki Kuroda (RHP)	B	B+	C+	75	2. Brett Anderson (LHP)	B+	B	B	69
3.	Kevin Correia (RHP)	C	B+	C	68	3. Matt Harvey (RHP)	B+	C+	A	75	3. Phil Hughes (RHP)	B+	B	B	79	3. Tommy Milone (LHP)	B+	B+	C	68
4.	Mike Pelfrey (RHP)	C+	A+	c	52	4. Shaun Marcum (RHP)	С	C+	В	63	4. Andy Pettitte (LHP)	C+	B	C+	55	4. A.J. Griffin (RHP)	B+	B	C+	58
4. 5.	Kyle Gibson (RHP)	B+	A÷ B+	В	50	5. Zack Wheeler (RHP)	В	B+	B+	64	5. Ivan Nova (RHP)	C+ C+	B	B	52	5. Dan Straily (RHP)	C+	D+	B	43
5.	Cole De Vries (RHP)	B	B+	C	41	Jenrry Mejia (RHP)	С	F	С	37	David Phelps (RHP)	В	B	В	52	Bartolo Colon (RHP)	B+	B+	C+	43 57
	Liam Hendriks (RHP)	C+	C.	D+	30	Dillon Gee (RHP)	B+	В	В	61		-	-							
01-			U U			Closer	Control	Consistency	Power	FV	Closer	Control	Consistency	Power	FV	Closer	Control	Consistency	Power	FV
Clo		Control	Consistency	Power	FV	1. Frank Francisco (RHP)	С	В	В	57	1. Mariano Rivera (RHP)	B+	-	B+	81	1. Grant Balfour (RHP)	C+	A	A	82
1.	Glen Perkins (LHP)	B+	В	A+	84	Setup	Control	Consistency	Power	FV	Setup 1. David Robertson (RHP)	Control C+	Consistency B	Power	FV 68	Setup	Control	Consistency C	Power	FV
Set	•	Control	Consistency	Power B	FV	1. Bobby Parnell (RHP)	В	A	А	81	 David Robertson (RHP) Boone Logan (LHP) 	C+	в В+	A+ A+	63	Chris Resop (RHP) Sean Doolittle (LHP)	С	-	C+	62 70
1.	Jared Burton (RHP)	B	B+		67	2. Brandon Lyon (RHP)	C+	В	В	60	3. Joba Chamberlain (RHP)	B+	C C	A	60		A	B+	A+	
2.	Brian Duensing (LHP)	B+	B+	C B	61	3. Josh Edgin (LHP)	В	А	А	67	4. David Aardsma (RHP)	C	-	A	59	3. Ryan Cook (RHP)	В	B+	A	64
3.	Casey Fien (RHP)	В	A+	В	61	4. Jeurys Familia (RHP)	С	-	B+	62	Batting Order	-	Devuer		FV	Batting Order	On Base	Power	Speed	FV
Bat	tting Order	On Base	Power	Speed	FV	Batting Order	On Base	Power	Speed	FV	1. Derek Jeter (SS)	On Base C	Power D+	Speed C+	^{FV} 72	1. Coco Crisp (CF)	C+	D+	A	72
1.	Aaron Hicks (CF)	D	D+	B+	40	1. Collin Cowgill (CF)	C+	C	B	52	2. Ichiro Suzuki (RF)	D+	C	B+	77	2. Jed Lowrie (2B)	B+	С	C+	81
2.	Jamey Carroll (2B)	В	F	C+	66	2. Daniel Murphy (2B)	C+	C	C+	72	3. Kevin Youkilis (3B)	B	C	F	70	3. Josh Reddick (RF)	С	В	С	72
3.	Joe Mauer (C)	A	C+	D+	89	3. David Wright (3B)	C+	В	C+	79	Alex Rodriguez (3B)	C	č	F	52	Yoenis Cespedes (LF)	C+	B+	B+	82
4.	Josh Willingham (LF)	C+	B+	F	78	4. Ike Davis (1B)	C+	А	F	76	4. Robinson Cano (2B)	Ă	B+	D+	93	5. Brandon Moss (1B)	D+	В	F	47
5.	Justin Morneau (1B)	В	В	F	75	5. John Buck (C)	С	С	F	42	5. Mark Teixeira (1B)	С	B+	D	82	6. Josh Donaldson (3B)	C+	C+	D+	66
6.	Ryan Doumit (DH)	С	В	F	68	Travis d'Arnaud (C)	С	C+	F	40	6. Curtis Granderson (LF)	В	В	C+	69	7. Seth Smith (DH)	C+	В	D	57
7.	Trevor Plouffe (3B)	D+	C+	F	51	6. Lucas Duda (LF)	В	B+	F	67	7. Travis Hafner (DH)	Α	B+	F	70	Chris B. Young (DH)	C+	B+	C+	59
8.	Chris Parmelee (RF)	С	C+	F	55	Kirk Nieuwenhuis (RF)	В	C+	C+	56	8. Chris Stewart (C)	D+	D	F	41	8. John Jaso (C)	B+	D+	D	47
	Darin Mastroianni (RF)	D+	D	B+	51	Mike Baxter (RF)	В	C+	С	52	Francisco Cervelli (C)	D+	D	F	40	Derek Norris (C)	C+	В	D+	52
9.	Pedro Florimon (SS)	F	D	C+	52	8. Ruben Tejada (SS)	В	D	C+	64	Brett Gardner (CF)	C+	D+	A+	68	9. Hiroyuki Nakajima (SS)	C+	С	C+	61
	niladelphia Phillies					Pittsburgh Pirates					St. Louis Cardinals					San Diego Padres				
	tation	Control	Stamina	Power	FV	Rotation	Control	Stamina	Power	FV	Rotation	Control	Stamina	Power	FV	Rotation	Control	Stamina	Power	FV
Ro t 1.	tation Cole Hamels (LHP)	B+	B+	B+	92	Rotation 1. A.J. Burnett (RHP)	B+	B+	B+	75	Rotation 1. Adam Wainwright (RHP)	А	B+	B+	88	Rotation 1. Edinson Volquez (RHP)	С	C+	В	80
Rot 1. 2.	tation Cole Hamels (LHP) Roy Halladay (RHP)	B+ B+	B+ B+	B+ B	92 84	Rotation1.A.J. Burnett (RHP)2.Wandy Rodriguez (LHP)	B+ C+	B+ B+	B+ C	75 74	Rotation 1. Adam Wainwright (RHP) 2. Jaime Garcia (LHP)	A B	B+ C+	B+ C+	88 60	Rotation 1. Edinson Volquez (RHP) 2. Clayton Richard (LHP)	C C+	C+ B+	B D+	80 66
Rot 1. 2. 3.	tation Cole Hamels (LHP) Roy Halladay (RHP) Cliff Lee (LHP)	B+ B+ A+	B+ B+ A+	B+ B B+	92 84 82	Rotation 1. A.J. Burnett (RHP) 2. Wandy Rodriguez (LHP) 3. James McDonald (RHP)	B+ C+ C+	B+ B+ C+	B+ C B	75 74 64	Rotation 1. Adam Wainwright (RHP) 2. Jaime Garcia (LHP) 3. Jake Westbrook (RHP)	A B C+	B+ C+ B	B+ C+ D+	88 60 54	Rotation 1. Edinson Volquez (RHP) 2. Clayton Richard (LHP) 3. Jason Marquis (RHP)	C C+ C	C+ B+ A	B D+ C	80 66 58
Rot 1. 2. 3. 4.	tation Cole Hamels (LHP) Roy Halladay (RHP) Cliff Lee (LHP) Kyle Kendrick (RHP)	B+ B+ A+ C+	B+ B+ A+ C+	B+ B B+ C	92 84 82 52	Rotation 1. A.J. Burnett (RHP) 2. Wandy Rodriguez (LHP) 3. James McDonald (RHP) 4. Francisco Liriano (LHP)	B+ C+ C+ C+	B+ B+	B+ C B B+	75 74 64 73	Rotation 1. Adam Wainwright (RHP) 2. Jaime Garcia (LHP) 3. Jake Westbrook (RHP) 4. Lance Lynn (RHP)	A B C+ C+	B+ C+ B B	B+ C+ D+ B	88 60 54 78	Rotation 1. Edinson Volquez (RHP) 2. Clayton Richard (LHP) 3. Jason Marquis (RHP) 4. Casey Kelly (RHP)	C C+ C C+	C+ B+ A B+	B D+ C B	80 66 58 50
Rot 1. 2. 3.	tation Cole Hamels (LHP) Roy Halladay (RHP) Cliff Lee (LHP) Kyle Kendrick (RHP) John Lannan (LHP)	B+ B+ A+ C+ C	B+ B+ A+ C+ C+	B+ B B+ C C	92 84 82 52 53	Rotation 1. A.J. Burnett (RHP) 2. Wandy Rodriguez (LHP) 3. James McDonald (RHP) 4. Francisco Liriano (LHP) 5. Jeff Locke (LHP)	B+ C+ C+ C+ C+	B+ B+ C+	B+ C B B+ B	75 74 64 73 31	Rotation 1. Adam Wainwright (RHP) 2. Jaime Garcia (LHP) 3. Jake Westbrook (RHP) 4. Lance Lynn (RHP) 5. Shelby Miller (RHP)	A B C+ C+ C+	B+ C+ B B B	B+ C+ D+ B	88 60 54 78 69	Rotation 1. Edinson Volquez (RHP) 2. Clayton Richard (LHP) 3. Jason Marquis (RHP) 4. Casey Kelly (RHP) Cory Luebke (LHP) Cory Luebke (LHP)	C C+ C+ B	C+ B+ A B+ A+	B D+ C B B	80 66 58 50 42
Rot 1. 2. 3. 4.	tation Cole Hamels (LHP) Roy Halladay (RHP) Cliff Lee (LHP) Kyle Kendrick (RHP)	B+ B+ A+ C+	B+ B+ A+ C+	B+ B B+ C	92 84 82 52	Rotation 1. A.J. Burnett (RHP) 2. Wandy Rodriguez (LHP) 3. James McDonald (RHP) 4. Francisco Liriano (LHP) 5. Jeff Locke (LHP) Kyle McPherson (RHP)	B+ C+ C+ C+	B+ B+ C+	B+ C B B+ B C+	75 74 64 73 31 34	Rotation 1. Adam Wainwright (RHP) 2. Jaime Garcia (LHP) 3. Jake Westbrook (RHP) 4. Lance Lynn (RHP) 5. Shelby Miller (RHP) Joe Kelly (RHP) Joe Kelly (RHP)	A B C+ C+ C+ C	B+ C+ B B C	B+ C+ D+ B B+ C	88 60 54 78 69 39	Rotation 1. Edinson Volquez (RHP) 2. Clayton Richard (LHP) 3. Jason Marquis (RHP) 4. Casey Kelly (RHP) Cory Luebke (LHP) Cory Luebke (LHP) 5. Tyson Ross (RHP)	C C+ C+ B C	C+ B+ A B+ A+ D	B D+ C B B C	80 66 58 50 42 36
Rot 1. 2. 3. 4.	tation Cole Hamels (LHP) Roy Halladay (RHP) Cliff Lee (LHP) Kyle Kendrick (RHP) John Lannan (LHP) Tyler Cloyd (RHP)	B+ B+ C+ C B+ Control	B+ B+ C+ C+ C+ C+ C+	B+ B B+ C C B+ Power	92 84 82 52 53 37 FV	Rotation 1. A.J. Burnett (RHP) 2. Wandy Rodriguez (LHP) 3. James McDonald (RHP) 4. Francisco Liriano (LHP) 5. Jeff Locke (LHP)	B+ C+ C+ C+ C+ C	B+ B+ C+	B+ C B B+ B	75 74 64 73 31	Rotation 1. Adam Wainwright (RHP) 2. Jaime Garcia (LHP) 3. Jake Westbrook (RHP) 4. Lance Lynn (RHP) 5. Shelby Miller (RHP) Joe Kelly (RHP) Carlos E. Martinez (RHP)	A B C+ C+ C+	B+ C+ B B B	B+ C+ D+ B	88 60 54 78 69 39 30	Rotation 1. Edinson Volquez (RHP) 2. Clayton Richard (LHP) 3. Jason Marquis (RHP) 4. Casey Kelly (RHP) Cory Luebke (LHP) Cory Luebke (LHP)	C C+ C+ B	C+ B+ A B+ A+	B D+ C B B	80 66 58 50 42
Rot 1. 2. 3. 4. 5. Clo 1.	tation Cole Hamels (LHP) Roy Halladay (RHP) Cliff Lee (LHP) Kyle Kendrick (RHP) John Lannan (LHP) Tyler Cloyd (RHP) Seer Jonathan Papelbon (RHP)	B+ B+ C+ C B+ Control A	B+ B+ A+ C+ C+ C+ Consistency B	B+ B C C B+ Power A+	92 84 82 52 53 37 FV 98	Rotation 1. A.J. Burnett (RHP) 2. Wandy Rodriguez (LHP) 3. James McDonald (RHP) 4. Francisco Liriano (LHP) 5. Jeff Locke (LHP) Kyle McPherson (RHP) Andrew Oliver (LHP) Charlie Morton (RHP)	B+ C+ C+ C+ C+ C C C	B+ B+ C+ B - F C	B+ C B+ B+ C+ A+ C	75 74 64 73 31 34 38 31	Rotation 1. Adam Wainwright (RHP) 2. Jaime Garcia (LHP) 3. Jake Westbrook (RHP) 4. Lance Lynn (RHP) 5. Shelby Miller (RHP) Joe Kelly (RHP) Carlos E. Martinez (RHP) Closer	A B C+ C+ C+ C C C Control	B+ C+ B B C C A+ Consistency	B+ C+ D+ B B+ C B Power	88 60 54 78 69 39 30 FV	Rotation 1. Edinson Volquez (RHP) 2. Clayton Richard (LHP) 3. Jason Marquis (RHP) 4. Casey Kelly (RHP) Cory Luebke (LHP) 5. Tyson Ross (RHP) Freddy Garcia (RHP) Andrew Cashner (RHP)	C + C + C + B C + B +	C+ B+ A+ A+ D B+ A	B D+ C B C C A	80 66 58 50 42 36 29 64
Rot 1. 2. 3. 4. 5. Clo 1. Set	tation Cole Hamels (LHP) Roy Halladay (RHP) Cliff Lee (LHP) Kyle Kendrick (RHP) John Lannan (LHP) Tyler Cloyd (RHP) Seer Jonathan Papelbon (RHP)	B+ B+ C+ C B+ Control A Control	B+ B+ C+ C+ C+ Consistency B Consistency	B+ B B+ C C B+ Power A+	92 84 82 52 53 37 FV 98 FV	Rotation 1. A.J. Burnett (RHP) 2. Wandy Rodriguez (LHP) 3. James McDonald (RHP) 4. Francisco Liriano (LHP) 5. Jeff Locke (LHP) Kyle McPherson (RHP) Andrew Oliver (LHP) Charlie Morton (RHP) Closer	B+ C+ C+ C+ C+ C C C C C	B+ B+ C+ B - F C C	B+ C B B+ C+ A+ C Power	75 74 64 73 31 34 38 31 FV	Rotation 1. Adam Wainwright (RHP) 2. Jaime Garcia (LHP) 3. Jake Westbrook (RHP) 4. Lance Lynn (RHP) 5. Shelby Miller (RHP) Joe Kelly (RHP) Carlos E. Martinez (RHP) Closer 1. 1. Jason Motte (RHP)	A B C+ C+ C+ C	B+ C+ B B C A+ Consistency A	B+ C+ D+ B H+ C B Power A	88 60 54 78 69 39 30 FV 83	Rotation 1. Edinson Volquez (RHP) 2. Clayton Richard (LHP) 3. Jason Marquis (RHP) 4. Casey Kelly (RHP) Cory Luebke (LHP) 5. Tyson Ross (RHP) Freddy Garcia (RHP) Andrew Cashner (RHP) Closer	C C+ C+ B C C+ B+ C+ B+	C+ B+ A B+ D B+ A Consistency	B D+ C B C C C A Power	80 66 58 50 42 36 29 64 FV
Rot 1. 2. 3. 4. 5. Clo 1. Set 1.	tation Cole Hamels (LHP) Roy Halladay (RHP) Cliff Lee (LHP) Kyle Kendrick (RHP) John Lannan (LHP) Tyler Cloyd (RHP) Ser Jonathan Papelbon (RHP)	B+ B+ C+ C B+ Control A Control C+	B+ B+ C+ C+ C+ Consistency B Consistency C+	B+ B C C B+ Power A+ Power B	92 84 82 52 53 37 FV 98 FV 57	Rotation 1. A.J. Burnett (RHP) 2. Wandy Rodriguez (LHP) 3. James McDonald (RHP) 4. Francisco Liriano (LHP) 5. Jeff Locke (LHP) Kyle McPherson (RHP) Andrew Oliver (LHP) Charlie Morton (RHP) Closer 1. Jason Grilli (RHP)	B+ C+ C+ C+ C C C C C C Control B+	B+ B+ C+ B - F C Consistency B+	B+ C B+ B+ C+ A+ C Power A+	75 74 64 73 31 34 38 31	Rotation 1. Adam Wainwright (RHP) 2. Jaime Garcia (LHP) 3. Jake Westbrook (RHP) 4. Lance Lynn (RHP) 5. Shelby Miller (RHP) Joe Kelly (RHP) Carlos E. Martinez (RHP) Closer I. 1. Jason Motte (RHP) Setup	A B C+ C+ C C C C C Control B Control	B+ C+ B B C A+ Consistency A Consistency	B+ C+ D+ B B+ C B Power A Power	88 60 54 78 69 39 30 FV 83 FV	Rotation 1. Edinson Volquez (RHP) 2. Clayton Richard (LHP) 3. Jason Marquis (RHP) 4. Casey Kelly (RHP) Cory Luebke (LHP) 5. Tyson Ross (RHP) Freddy Garcia (RHP) Andrew Cashner (RHP) Closer I. 1. Huston Street (RHP)	C C+ C+ B C+ B+ C+ B+ Control C+	C+ B+ A B+ D B+ A Consistency A+	B D+ C B B C C C A Power A	80 66 58 50 42 36 29 64 FV 69
Rot 1. 2. 3. 4. 5. Clo 1. Set 1. 2.	tation Cole Hamels (LHP) Roy Halladay (RHP) Cliff Lee (LHP) Kyle Kendrick (RHP) John Lannan (LHP) Tyler Cloyd (RHP) Ser Jonathan Papelbon (RHP) Mike Adams (RHP) Antonio Bastardo (LHP)	B+ B+ C+ C B+ Control A Control C+ C+	B+ B+ A+ C+ C+ C+ Consistency B Consistency C+ A	B+ B B+ C C B+ Power A+ Power B A+	92 84 82 52 53 37 FV 98 FV 57 64	Rotation 1. A.J. Burnett (RHP) 2. Wandy Rodriguez (LHP) 3. James McDonald (RHP) 4. Francisco Liriano (LHP) 5. Jeff Locke (LHP) Kyle McPherson (RHP) Andrew Oliver (LHP) Charlie Morton (RHP) Closer 1. Jason Grilli (RHP) Setup	B+ C+ C+ C+ C+ C C C C C	B+ B+ C+ B - F C C	B+ C B+ C+ C+ C+ C Power A+ Power	75 74 64 73 31 34 38 31 FV 82 FV	Rotation 1. Adam Wainwright (RHP) 2. Jaime Garcia (LHP) 3. Jake Westbrook (RHP) 4. Lance Lynn (RHP) 5. Shelby Miller (RHP) Joe Kelly (RHP) Carlos E. Martinez (RHP) Closer I. 1. Jason Motte (RHP) Setup I. 1. Mitchell Boggs (RHP)	A B C+ C+ C C C Control B Control C+	B+ C+ B B C A+ Consistency A Consistency B+	B+ C+ D+ B B+ C B Power A Power B+	88 60 54 78 69 39 30 FV 83 FV 65	Rotation 1. Edinson Volquez (RHP) 2. Clayton Richard (LHP) 3. Jason Marquis (RHP) 4. Casey Kelly (RHP) Cory Luebke (LHP) Cory Luebke (LHP) 5. Tyson Ross (RHP) Freddy Garcia (RHP) Andrew Cashner (RHP) Closer 1. Huston Street (RHP) Setup	C C+ C+ B C C+ B+ Control C+ C+ Control	C+ B+ A B+ A+ D B+ A Consistency A+ Consistency	B D+ C B C C C A Power A Power	80 66 58 50 42 36 29 64 FV 69 FV
Rot 1. 2. 3. 4. 5. Clo 1. Set 1.	tation Cole Hamels (LHP) Roy Halladay (RHP) Cliff Lee (LHP) Kyle Kendrick (RHP) John Lannan (LHP) Tyler Cloyd (RHP) Ser Jonathan Papelbon (RHP)	B+ B+ C+ C B+ Control A Control C+	B+ B+ C+ C+ C+ Consistency B Consistency C+	B+ B C C B+ Power A+ Power B	92 84 82 52 53 37 FV 98 FV 57	Rotation 1. A.J. Burnett (RHP) 2. Wandy Rodriguez (LHP) 3. James McDonald (RHP) 4. Francisco Liriano (LHP) 5. Jeff Locke (LHP) Kyle McPherson (RHP) Andrew Oliver (LHP) Charlie Morton (RHP) Closer 1. Jason Grilli (RHP) Setup 1. Mark Melancon (RHP)	B+ C+ C+ C+ C C C C C Control B+ Control B	B+ B+ C+ B - F C C Consistency B+ Consistency	B+ C B+ B+ C+ A+ C Power A+	75 74 64 73 31 34 38 31 FV 82 FV 68	Rotation 1. Adam Wainwright (RHP) 2. Jaime Garcia (LHP) 3. Jake Westbrook (RHP) 4. Lance Lynn (RHP) 5. Shelby Miller (RHP) Joe Kelly (RHP) Carlos E. Martinez (RHP) Closer I. 1. Jason Motte (RHP) Setup I. 1. Mitchell Boggs (RHP) 2. Randy Choate (LHP)	A B C+ C+ C C C Control B Control C+ C+	B+ C+ B B C A+ Consistency A Consistency B+ A+	B+ C+ D+ B B+ C B Power A Power B+ B+	88 60 54 78 69 39 30 FV 83 FV 65 57	Rotation 1. Edinson Volquez (RHP) 2. Clayton Richard (LHP) 3. Jason Marquis (RHP) 4. Casey Kelly (RHP) Cory Luebke (LHP) Cory Luebke (LHP) 5. Tyson Ross (RHP) Freddy Garcia (RHP) Andrew Cashner (RHP) Closer 1. 1. Huston Street (RHP) Setup 1.	C C+ C C+ B+ Control C+ C+ Control B+	C+ B+ A B+ D B+ A Consistency A+ Consistency A	B D+ C B B C C C A Power A Power	80 66 58 50 42 36 29 64 FV 69 FV 76
Rot 1. 2. 3. 4. 5. Clo 1. Set 1. 2. 3.	tation Cole Hamels (LHP) Roy Halladay (RHP) Cliff Lee (LHP) Kyle Kendrick (RHP) John Lannan (LHP) Tyler Cloyd (RHP) ser Jonathan Papelbon (RHP) Mike Adams (RHP) Antonio Bastardo (LHP) Phillippe Aumont (RHP)	B+ B+ C+ C B+ Control A Control C+ C+	B+ B+ A+ C+ C+ C+ Consistency B Consistency C+ A	B+ B B+ C C B+ Power A+ Power B A+	92 84 82 52 53 37 FV 98 FV 57 64 61 FV	Rotation 1. A.J. Burnett (RHP) 2. Wandy Rodriguez (LHP) 3. James McDonald (RHP) 4. Francisco Liriano (LHP) 5. Jeff Locke (LHP) Kyle McPherson (RHP) Andrew Oliver (LHP) Charlie Morton (RHP) Closer 1. 1. Jason Grilli (RHP) Setup 1. 1. Mark Melancon (RHP) 2. Tony Watson (LHP)	B+ C+ C+ C+ C C C C Control B+ Control	B+ B+ C+ B - F C C Consistency B+ Consistency B	B+ C B+ C+ A+ C Power A+	75 74 64 73 31 34 38 31 FV 82 FV	Rotation 1. Adam Wainwright (RHP) 2. Jaime Garcia (LHP) 3. Jake Westbrook (RHP) 4. Lance Lynn (RHP) 5. Shelby Miller (RHP) Joe Kelly (RHP) Carlos E. Martinez (RHP) Closer I. 1. Jason Motte (RHP) Setup I. 1. Mitchell Boggs (RHP)	A B C+ C+ C C C Control B Control C+	B+ C+ B B C A+ Consistency A Consistency B+	B+ C+ D+ B B+ C B Power A Power B+	88 60 54 78 69 39 30 FV 83 FV 65	Rotation 1. Edinson Volquez (RHP) 2. Clayton Richard (LHP) 3. Jason Marquis (RHP) 4. Casey Kelly (RHP) Cory Luebke (LHP) Cory Luebke (LHP) 5. Tyson Ross (RHP) Freddy Garcia (RHP) Andrew Cashner (RHP) Closer 1. 1. Huston Street (RHP) Setup 1. 1. Luke Gregerson (RHP) 2. Dale Thayer (RHP)	C C+ C+ B C C+ B+ Control C+ C+ Control	C+ B+ A B+ A+ D B+ A Consistency A+ Consistency	B D+ C B C C C A Power A Power	80 66 58 50 42 36 29 64 FV 69 FV
Rot 1. 2. 3. 4. 5. Clo 1. Set 1. 2. 3.	tation Cole Hamels (LHP) Roy Halladay (RHP) Cliff Lee (LHP) Kyle Kendrick (RHP) John Lannan (LHP) Tyler Cloyd (RHP) ser Jonathan Papelbon (RHP) Mike Adams (RHP) Antonio Bastardo (LHP) Phillippe Aumont (RHP) tting Order Ben Revere (CF)	B+ B+ C+ C B+ Control A Control C+ C+ C	B+ B+ C+ C+ C+ C+ Consistency B Consistency C+ A C+	B+ B B+ C C B+ Power A+ Power B A+ A+ Speed A+	92 84 82 52 53 37 FV 98 FV 57 64 61	Rotation 1. A.J. Burnett (RHP) 2. Wandy Rodriguez (LHP) 3. James McDonald (RHP) 4. Francisco Liriano (LHP) 5. Jeff Locke (LHP) Kyle McPherson (RHP) Andrew Oliver (LHP) Choser 1. Jason Grilli (RHP) Setup 1. Mark Melancon (RHP) 2. Tony Watson (LHP) 3. Bryan Morris (RHP)	B+ C+ C+ C+ C C C C C C C C C C C C C C	B+ B+ C+ B - C Consistency B+ Consistency B A A	B+ C B C+ A+ C Power A Power A A A+	75 74 64 73 31 34 38 31 FV 82 FV 68 65 61	Rotation 1. Adam Wainwright (RHP) 2. Jaime Garcia (LHP) 3. Jake Westbrook (RHP) 4. Lance Lynn (RHP) 5. Shelby Miller (RHP) Joe Kelly (RHP) Carlos E. Martinez (RHP) Closer I. 1. Jason Motte (RHP) Setup I. 1. Mitchell Boggs (RHP) 2. Randy Choate (LHP)	A B C+ C+ C C C Control B Control C+ C+	B+ C+ B B C A+ Consistency A Consistency B+ A+	B+ C+ D+ B B+ C B Power A Power B+ B+	88 60 54 78 69 39 30 FV 83 FV 65 57	Rotation 1. Edinson Volquez (RHP) 2. Clayton Richard (LHP) 3. Jason Marquis (RHP) 4. Casey Kelly (RHP) Cory Luebke (LHP) Cory Luebke (LHP) 5. Tyson Ross (RHP) Freddy Garcia (RHP) Andrew Cashner (RHP) Closer 1. 1. Huston Street (RHP) Setup 1. 1. Luke Gregerson (RHP) 2. Dale Thayer (RHP) 3. Tom Layne (LHP)	C C+ C C+ B C C+ B+ C+ Control B+ C+ B+	C+ B+ A B+ A+ D B+ A Consistency A+ Consistency A A A A+	B D+ C B C C A Power A Power A B A+	80 66 58 50 42 36 29 64 FV 69 FV 76 52 71
Rot 1. 2. 3. 4. 5. Clo 1. Set 1. 2. 3.	tation Cole Hamels (LHP) Roy Halladay (RHP) Cliff Lee (LHP) Kyle Kendrick (RHP) John Lannan (LHP) Tyler Cloyd (RHP) ser Jonathan Papelbon (RHP) Mike Adams (RHP) Antonio Bastardo (LHP) Phillippe Aumont (RHP)	B+ B+ C+ C B+ Control A Control C+ C+ C C On Base	B+ B+ C+ C+ C+ C+ Consistency B Consistency C+ A C+ Power	B+ B B+ C C B+ Power A+ Power B A+ A+ Speed	92 84 82 52 53 37 FV 98 FV 57 64 61 FV	Rotation 1. A.J. Burnett (RHP) 2. Wandy Rodriguez (LHP) 3. James McDonald (RHP) 4. Francisco Liriano (LHP) 5. Jeff Locke (LHP) Kyle McPherson (RHP) Andrew Oliver (LHP) Charlie Morton (RHP) Closer 1. 1. Jason Grilli (RHP) Setup 1. 1. Mark Melancon (RHP) 2. Tony Watson (LHP) 3. Bryan Morris (RHP) Batting Order Image: Colstance	B+ C+ C+ C+ C C C C C C C C C C C C C C	B+ B+ C+ B - F C Consistency B+ Consistency B A - Power	B+ C B B+ C+ A+ C Power A+ Power A A A+ Speed	75 74 64 73 31 34 38 31 FV 82 FV 68 65 61 FV	Rotation 1. Adam Wainwright (RHP) 2. Jaime Garcia (LHP) 3. Jake Westbrook (RHP) 4. Lance Lynn (RHP) 5. Shelby Miller (RHP) Joe Kelly (RHP) Carlos E. Martinez (RHP) Closer 1. Jason Motte (RHP) Setup 1. Mitchell Boggs (RHP) 2. Randy Choate (LHP) 3. Trevor Rosenthal (RHP)	A B C+ C+ C C C Control B Control C+ C+ C	B+ C+ B B C A+ Consistency A Consistency B+ A+ A+	B+ C+ D+ B B+ C B Power A Power B+ B+ A+	88 60 54 78 69 30 FV 83 FV 65 57 69	Rotation 1. Edinson Volquez (RHP) 2. Clayton Richard (LHP) 3. Jason Marquis (RHP) 4. Casey Kelly (RHP) Cory Luebke (LHP) Cory Luebke (LHP) 5. Tyson Ross (RHP) Freddy Garcia (RHP) Andrew Cashner (RHP) Andrew Cashner (RHP) Setup 1. Luke Gregerson (RHP) 2. Dale Thayer (RHP) 3. Tom Layne (LHP) Batting Order Factor (RHP)	C C+ C C+ B+ Control C+ C+ C+ C+ B+ C+ B+ On Base	C+ B+ A B+ D B+ A Consistency A+ Consistency A A A A+ Power	B D+ C B C C A Power A Power A B A+ Speed	80 66 58 50 42 36 29 64 FV 69 FV 76 52 71 FV
Rot 1. 2. 3. 4. 5. Clo 1. Set 1. 2. 3.	tation Cole Hamels (LHP) Roy Halladay (RHP) Cliff Lee (LHP) Kyle Kendrick (RHP) John Lannan (LHP) Tyler Cloyd (RHP) ser Jonathan Papelbon (RHP) Mike Adams (RHP) Antonio Bastardo (LHP) Phillippe Aumont (RHP) tting Order Ben Revere (CF)	B+ B+ A+ C+ C B+ Control A Control C+ C+ C C On Base C+	B+ B+ A+ C+ C+ C+ C- C+ Consistency B Consistency C+ A C+ Power D	B+ B B+ C C B+ Power A+ Power B A+ A+ Speed A+	92 84 82 52 53 37 FV 98 FV 57 64 61 FV 83	Rotation 1. A.J. Burnett (RHP) 2. Wandy Rodriguez (LHP) 3. James McDonald (RHP) 4. Francisco Liriano (LHP) 5. Jeff Locke (LHP) Kyle McPherson (RHP) Andrew Oliver (LHP) Charlie Morton (RHP) Closer 1. Jason Grilli (RHP) Setup 1. Mark Melancon (RHP) 2. Tony Watson (LHP) 3. Bryan Morris (RHP) Batting Order 1. 1. Starling Marte (LF)	B+ C+ C+ C+ C C C C C C C C C C C C C C	B+ B+ C+ B - F C Consistency B+ Consistency B A - Power C+	B+ C B B+ C+ A+ C Power A+ Power A A A+ Speed B	75 74 64 73 31 34 38 31 FV 82 FV 68 65 61 FV 57	Rotation 1. Adam Wainwright (RHP) 2. Jaime Garcia (LHP) 3. Jake Westbrook (RHP) 4. Lance Lynn (RHP) 5. Shelby Miller (RHP) Joe Kelly (RHP) Carlos E. Martinez (RHP) Closer 1. 1. Jason Motte (RHP) Setup 1. 1. Mitchell Boggs (RHP) 2. Randy Choate (LHP) 3. Trevor Rosenthal (RHP) Batting Order	A B C+ C+ C C C C C C ontrol B Control C+ C+ C C C On Base	B+ C+ B B C A+ Consistency A Consistency B+ A+ A+ A+ Power	B+ C+ D+ B B+ C B Power A Power B+ B+ A+ Speed	88 60 54 78 69 30 FV 83 FV 65 57 69 FV	Rotation 1. Edinson Volquez (RHP) 2. Clayton Richard (LHP) 3. Jason Marquis (RHP) 4. Casey Kelly (RHP) Cory Luebke (LHP) Cory Luebke (LHP) 5. Tyson Ross (RHP) Freddy Garcia (RHP) Andrew Cashner (RHP) Closer 1. 1. Huston Street (RHP) Setup 1. 1. Luke Gregerson (RHP) 2. Dale Thayer (RHP) 3. Tom Layne (LHP) Batting Order 1. 1. Will Venable (RF)	C C+ C C+ B+ C C+ B+ Control B+ C+ B+ On Base D+	C+ B+ A B+ A+ D B+ A Consistency A+ Consistency A+ Consistency A+ Consistency A+ Consistency A C	B D+ C B C C A Power A Power A B A+ Speed B+	80 66 58 50 42 36 29 64 FV 69 FV 76 52 71 FV 55
Rot 1. 2. 3. 4. 5. Clo 1. Set 1. 2. 3. Bat 1. 2.	tation Cole Hamels (LHP) Roy Halladay (RHP) Cliff Lee (LHP) Kyle Kendrick (RHP) John Lannan (LHP) Tyler Cloyd (RHP) ser Jonathan Papelbon (RHP) Mike Adams (RHP) Antonio Bastardo (LHP) Phillippe Aumont (RHP) titing Order Ben Revere (CF) Jimmy Rollins (SS)	B+ B+ C+ C B+ Control A Control C+ C+ C C B+ B B	B+ B+ A+ C+ C+ C+ Consistency B Consistency C+ A C+ Power D C C C+ B	B+ B C C B+ Power A+ Power B A+ A+ Speed A+ B C F	92 84 82 52 53 37 FV 98 FV 57 64 61 FV 83 76 67 75	Rotation 1. A.J. Burnett (RHP) 2. Wandy Rodriguez (LHP) 3. James McDonald (RHP) 4. Francisco Liriano (LHP) 5. Jeff Locke (LHP) Kyle McPherson (RHP) Andrew Oliver (LHP) Charlie Morton (RHP) Closer 1. Jason Grilli (RHP) Setup 1. Mark Melancon (RHP) 2. Tony Watson (LHP) 3. Bryan Morris (RHP) Batting Order 1. 1. Starling Marte (LF) Jose Tabata (LF) Setue (LF)	B+ C+ C+ C+ C C C C C C C C C C C C C Ontrol B+ C+ C+ C+ C+ C+ C+ C+ C+ C+ C+ C+ C+ C+	B+ B+ C+ B - F C Consistency B+ Consistency B A - Power	B+ C B B+ C+ A+ C Power A+ Power A A+ Speed B B+	75 74 64 73 31 34 38 31 FV 82 FV 68 65 61 FV 57 51	Rotation 1. Adam Wainwright (RHP) 2. Jaime Garcia (LHP) 3. Jake Westbrook (RHP) 4. Lance Lynn (RHP) 5. Shelby Miller (RHP) Joe Kelly (RHP) Carlos E. Martinez (RHP) Closer 1. 1. Jason Motte (RHP) Setup 1. 1. Mitchell Boggs (RHP) 2. Randy Choate (LHP) 3. Trevor Rosenthal (RHP) Batting Order 1. 1. Rafael Furcal (SS)	A B C+ C+ C C C C C ontrol B Control C+ C+ C C On Base C+	B+ C+ B B C C A+ Consistency A Consistency B+ A+ A+ A+ D B B B+	B+ C+ D+ B B+ C B Power A Power B+ B+ A+ Speed B C D	88 60 54 78 69 30 FV 83 FV 65 57 69 FV 63 74 89	Rotation 1. Edinson Volquez (RHP) 2. Clayton Richard (LHP) 3. Jason Marquis (RHP) 4. Casey Kelly (RHP) Cory Luebke (LHP) Cory Luebke (LHP) 5. Tyson Ross (RHP) Freddy Garcia (RHP) Andrew Cashner (RHP) Closer 1. 1. Huston Street (RHP) Setup 1. 1. Luke Gregerson (RHP) 2. Dale Thayer (RHP) 3. Tom Layne (LHP) Batting Order 1. 1. Will Venable (RF) Chris Denorfia (RF) Chris Denorfia (RF)	C C+ C+ B+ C+ B+ Control B+ C+ B+ On Base D+ D+	C+ B+ A B+ D B+ A Consistency A+ Consistency A A A A+ Power	B D+ C B C C A Power A Power A B A+ Speed B+ C	80 66 58 50 42 36 29 64 FV 69 FV 76 52 71 FV 55 51
Rot 1. 2. 3. 4. 5. Clo 1. Set 1. 2. 3. Bat 1. 2. 3.	tation Cole Hamels (LHP) Roy Halladay (RHP) Cliff Lee (LHP) Kyle Kendrick (RHP) John Lannan (LHP) Tyler Cloyd (RHP) ser Jonathan Papelbon (RHP) Mike Adams (RHP) Antonio Bastardo (LHP) Phillippe Aumont (RHP) titing Order Ben Revere (CF) Jimmy Rollins (SS) Chase Utley (2B) Ryan Howard (1B) Delmon Young (LF)	B+ B+ C+ C B+ Control A Control C+ C+ C C+ C C B+	B+ B+ C+ C+ C- Consistency B Consistency C+ A C+ Power D C C+ B C+ B C+	B+ B B+ C B+ Power A+ Power B A+ A+ A+ Speed A+ B C F F	92 84 82 52 53 37 FV 98 FV 57 64 61 FV 83 76 67	Rotation 1. A.J. Burnett (RHP) 2. Wandy Rodriguez (LHP) 3. James McDonald (RHP) 4. Francisco Liriano (LHP) 5. Jeff Locke (LHP) Kyle McPherson (RHP) Andrew Oliver (LHP) Charlie Morton (RHP) Closer 1. Jason Grilli (RHP) Setup 1. Mark Melancon (RHP) 2. Tony Watson (LHP) 3. Bryan Morris (RHP) Batting Order 1. 1. Starling Marte (LF) Jose Tabata (LF) 2. 2. Neil Walker (2B)	B+ C+ C+ C+ C C C C C C C C C C C C C Ontrol B B C+ C+ C+ C C C C C C C C C C C C C	B+ B+ C+ B - Consistency B+ Consistency B A - Power C+ D+ C	B+ C B B+ C+ A+ C Power A+ Power A A A+ Speed B	75 74 64 73 31 34 38 31 FV 82 FV 68 65 61 FV 57	Rotation 1. Adam Wainwright (RHP) 2. Jaime Garcia (LHP) 3. Jake Westbrook (RHP) 4. Lance Lynn (RHP) 5. Shelby Miller (RHP) Joe Kelly (RHP) Carlos E. Martinez (RHP) Closer 1. 1. Jason Motte (RHP) Setup 1. 1. Mitchell Boggs (RHP) 2. Randy Choate (LHP) 3. Trevor Rosenthal (RHP) Batting Order 1. 1. Rafael Furcal (SS) 2. Carlos Beltran (RF) 3. Matt Holliday (LF) 4. Allen Craig (1B)	A B C+ C+ C C C C C ntrol B Control C+ C+ C C On Base C+ C+ C+ C+ C+ C+ C+ C+ C+ C+ C+ C+ C+	B+ C+ B B C A+ Consistency A+ Consistency B+ A+ Power D B B+ B+ B+	B+ C+ D+ B B+ C B Power A Power B+ B+ A+ Speed D D	88 60 54 78 69 30 FV 83 FV 65 57 69 FV 63 74 89 83	Rotation 1. Edinson Volquez (RHP) 2. Clayton Richard (LHP) 3. Jason Marquis (RHP) 4. Casey Kelly (RHP) Cory Luebke (LHP) Cory Luebke (LHP) 5. Tyson Ross (RHP) Freddy Garcia (RHP) Andrew Cashner (RHP) Closer 1. 1. Huston Street (RHP) Setup 1. 2. Dale Thayer (RHP) 3. Tom Layne (LHP) Batting Order 1. 1. Will Venable (RF) Chris Denorfia (RF) 2. Logan Forsythe (2B) 1.	C C+ C+ B+ C+ B+ Control B+ C+ B+ On Base D+ D+ C	C+ B+ A B+ D B+ A Consistency A+ Consistency A A A A+ Power C D+ C	B D+ C B C C A Power A Power A B A+ Speed B+ C C+	80 66 58 50 42 36 29 64 FV 69 FV 76 52 71 FV 55 51 59
Rot 1. 2. 3. 4. 5. Clo 1. Set 1. 2. 3. Bat 1. 2. 3. 4.	tation Cole Hamels (LHP) Roy Halladay (RHP) Cliff Lee (LHP) Kyle Kendrick (RHP) John Lannan (LHP) Tyler Cloyd (RHP) oser Jonathan Papelbon (RHP) Mike Adams (RHP) Antonio Bastardo (LHP) Phillippe Aumont (RHP) Phillippe Aumont (RHP) titing Order Ben Revere (CF) Jimmy Rollins (SS) Chase Utley (2B) Ryan Howard (1B) Delmon Young (LF) Michael Young (3B)	B+ B+ C+ C B+ Control A Control C+ C+ C On Base C B+ B D C+	B+ B+ A+ C+ C+ C- Consistency B Consistency C+ A C+ A C+ D C C+ B C+ B C+ C+ C+ C+ C+ C+ C+ C+ C+ C+ C+ C+ C+	B+ B B+ C C B+ Power A+ Power B A+ A+ Speed A+ B C F F C+	92 84 82 52 53 37 FV 98 FV 57 64 61 FV 83 76 67 75 65 74	Rotation 1. A.J. Burnett (RHP) 2. Wandy Rodriguez (LHP) 3. James McDonald (RHP) 4. Francisco Liriano (LHP) 5. Jeff Locke (LHP) Kyle McPherson (RHP) Andrew Oliver (LHP) Charlie Morton (RHP) Closer 1. Jason Grilli (RHP) Setup 1. Mark Melancon (RHP) 2. Tony Watson (LHP) 3. Bryan Morris (RHP) Batting Order 1. 1. Starling Marte (LF) Jose Tabata (LF) 2. 2. Neil Walker (2B)	B+ C+ C+ C+ C C C C C C C C C C C C C Ontrol B+ C+ C+ C+ C+ C+ C+ C+ C+ C+ C+ C+ C+ C+	B+ B+ C+ B - F C Consistency B+ Consistency B A - Power C+ D+	B+ C B B+ C+ C+ C+ C+ C+ C+ C+ C+ C+ C+ C+ C+ C+	75 74 64 73 31 34 38 31 FV 82 FV 68 65 61 FV 57 51 78	Rotation 1. Adam Wainwright (RHP) 2. Jaime Garcia (LHP) 3. Jake Westbrook (RHP) 4. Lance Lynn (RHP) 5. Shelby Miller (RHP) Joe Kelly (RHP) Carlos E. Martinez (RHP) Closer 1. 1. Jason Motte (RHP) Setup 1. 1. Mitchell Boggs (RHP) 2. Randy Choate (LHP) 3. Trevor Rosenthal (RHP) Batting Order 1. 1. Rafael Furcal (SS) 2. Carlos Beltran (RF) 3. Matt Holliday (LF) 4. Allen Craig (1B) 5. David Freese (3B)	A B C+ C+ C C C C C C ntrol B Control C+ C+ C C C On Base C+ C+ C+ C C C C C C C C C C C C C C C	B+ C+ B B C A+ Consistency A Consistency B+ A+ Power D B B+ B+ B+ C+ B+ C+ B+ C+ B+ C+ B+ C+ B+ C+ B+ C+ C+ C+ C+ C+ C+ C+ C+ C+ C	B+ C+ D+ B B+ C B Power A Power B+ B+ A+ Speed B C D D F	88 60 54 78 69 39 30 FV 83 FV 65 57 69 FV 63 74 89 83 67	Rotation 1. Edinson Volquez (RHP) 2. Clayton Richard (LHP) 3. Jason Marquis (RHP) 4. Casey Kelly (RHP) Cory Luebke (LHP) Cory Luebke (LHP) 5. Tyson Ross (RHP) Freddy Garcia (RHP) Andrew Cashner (RHP) Closer 1. 1. Huston Street (RHP) Setup 1. 2. Dale Thayer (RHP) 3. Tom Layne (LHP) Batting Order 1. 1. Will Venable (RF) Chris Denorfia (RF) 2. Logan Forsythe (2B) 1.	C C+ C+ B+ C+ B+ Control B+ C+ B+ On Base D+ D+	C+ B+ A B+ D B+ A Consistency A+ Consistency A+ Consistency A+ Consistency A+ D Consistency A+ D D D D D D D D D D D D D D D D D D	B D+ C B C C A Power A Power A B A+ Speed B+ C	80 66 58 50 42 36 29 64 FV 69 FV 76 52 71 FV 55 51
Rot 1. 2. 3. 4. 5. Clo 1. Set 1. 2. 3. Bat 1. 2. 3. 4. 5.	tation Cole Hamels (LHP) Roy Halladay (RHP) Cliff Lee (LHP) Kyle Kendrick (RHP) John Lannan (LHP) Tyler Cloyd (RHP) oser Jonathan Papelbon (RHP) Mike Adams (RHP) Antonio Bastardo (LHP) Phillippe Aumont (RHP) Phillippe Aumont (RHP) titing Order Ben Revere (CF) Jimmy Rollins (SS) Chase Utley (2B) Ryan Howard (1B) Delmon Young (LF) Michael Young (3B) Erik Kratz (C)	B+ B+ C+ C B+ Control A Control C+ C+ C+ C C B+ B D C+ C C	B+ B+ C+ C+ C- Consistency B Consistency C+ A C+ Power D C C+ B C+ B C+	B+ B B+ C C B+ Power A+ Power A+ A+ Speed A+ B C C F F C+ F	92 84 82 52 53 37 FV 98 FV 57 64 61 FV 83 76 67 75 65	Rotation 1. A.J. Burnett (RHP) 2. Wandy Rodriguez (LHP) 3. James McDonald (RHP) 4. Francisco Liriano (LHP) 5. Jeff Locke (LHP) Kyle McPherson (RHP) Andrew Oliver (LHP) Charlie Morton (RHP) Closer 1. Jason Grilli (RHP) Setup 1. Mark Melancon (RHP) 2. Tony Watson (LHP) 3. Bryan Morris (RHP) Batting Order 1. 1. Starling Marte (LF) Jose Tabata (LF) 2. 2. Neil Walker (2B) 3. Andrew McCutchen (CF)	B+ C+ C+ C+ C C C C C C C C C C C C Ontrol B+ C+ C+ C+ C+ C C C C C C C C C C C C	B+ B+ C+ B - Consistency B+ Consistency B A - Power C+ D+ C B+	B+ C B C+ C+ C Power A+ C Power A A+ Speed B B+ C B	75 74 64 73 31 34 38 31 FV 82 FV 68 65 61 FV 57 51 78 87	Rotation 1. Adam Wainwright (RHP) 2. Jaime Garcia (LHP) 3. Jake Westbrook (RHP) 4. Lance Lynn (RHP) 5. Shelby Miller (RHP) Joe Kelly (RHP) Carlos E. Martinez (RHP) Closer 1. 1. Jason Motte (RHP) Setup 1. 1. Mitchell Boggs (RHP) 2. Randy Choate (LHP) 3. Trevor Rosenthal (RHP) Batting Order 1. 1. Rafael Furcal (SS) 2. Carlos Beltran (RF) 3. Matt Holliday (LF) 4. Allen Craig (1B)	A B C+ C+ C C C C C C C C C C C C C C C C	B+ C+ B B C A+ Consistency A+ Consistency B+ A+ Power D B B+ B+ B+	B+ C+ D+ B B+ C B Power A Power B+ B+ A+ Speed B C D D F D+	88 60 54 78 69 39 30 77 83 77 65 57 69 74 89 83 67 69	Rotation 1. Edinson Volquez (RHP) 2. Clayton Richard (LHP) 3. Jason Marquis (RHP) 4. Casey Kelly (RHP) 5. Tyson Ross (RHP) Freddy Garcia (RHP) Andrew Cashner (RHP) Closer 1. Huston Street (RHP) Setup 1. Luke Gregerson (RHP) 2. Dale Thayer (RHP) 3. Tom Layne (LHP) Batting Order 1. 1. Will Venable (RF) Chris Denorfia (RF) 2. 2. Logan Forsythe (2B) 3. Chase Headley (3B)	C C+ C+ B+ C+ B+ Control C+ B+ C+ B+ On Base D+ D+ C C+	C+ B+ A B+ D B+ A Consistency A+ Consistency A A A+ Power C D+ C C+	B D+ C B C C A Power A Power A B A+ Speed B+ C C+ C+	80 66 58 50 42 36 29 64 FV 69 FV 76 52 71 FV 55 51 59 74
Rot 1. 2. 3. 4. 5. Clo 1. Set 1. 2. 3. Bat 1. 2. 3. 4. 5. 6.	tation Cole Hamels (LHP) Roy Halladay (RHP) Cliff Lee (LHP) Kyle Kendrick (RHP) John Lannan (LHP) Tyler Cloyd (RHP) ser Jonathan Papelbon (RHP) tup Mike Adams (RHP) Antonio Bastardo (LHP) Phillippe Aumont (RHP) titing Order Ben Revere (CF) Jimmy Rollins (SS) Chase Utley (2B) Ryan Howard (1B) Delmon Young (LF) Michael Young (3B) Erik Kratz (C) Carlos Ruiz (C)	B+ B+ C+ C B+ Control A Control C+ C+ C C B+ B D C+ C C C	B+ B+ A+ C+ C+ C+ Consistency B Consistency C+ A C+ D C+ D C+ B C+ C+ B C+ C+ C+ C+ C+ C+ C+ C+ C+ C+ C+ C+ C+	B+ B B+ C C B+ Power A+ Power A+ A+ B C C F F C+ F F	92 84 82 52 53 37 FV 98 FV 57 64 61 FV 83 76 67 75 65 74 44 57	Rotation 1. A.J. Burnett (RHP) 2. Wandy Rodriguez (LHP) 3. James McDonald (RHP) 4. Francisco Liriano (LHP) 5. Jeff Locke (LHP) Kyle McPherson (RHP) Andrew Oliver (LHP) Andrew Oliver (LHP) Closer 1. Jason Grilli (RHP) Setup 1. Mark Melancon (RHP) 2. Tony Watson (LHP) 3. Bryan Morris (RHP) Batting Order 1. 1. Starling Marte (LF) Jose Tabata (LF) 2. 2. Neil Walker (2B) 3. Andrew McCutchen (CF) 4. Pedro Alvarez (3B)	B+ C+ C+ C+ C C C C C C C C C C C C C C	B+ B+ C+ B - C Consistency B+ Consistency B A - Power C+ D+ C B+ B H B	B+ C B C+ C+ C Power A+ C Power A A+ Speed B B+ C B F	75 74 64 73 31 34 38 31 FV 82 FV 68 65 61 FV 57 51 78 87 60	Rotation 1. Adam Wainwright (RHP) 2. Jaime Garcia (LHP) 3. Jake Westbrook (RHP) 4. Lance Lynn (RHP) 5. Shelby Miller (RHP) Joe Kelly (RHP) Carlos E. Martinez (RHP) Closer 1. Jason Motte (RHP) Setup 1. Mitchell Boggs (RHP) 2. Randy Choate (LHP) 3. Trevor Rosenthal (RHP) Batting Order 1. Rafael Furcal (SS) 2. Carlos Beltran (RF) 3. Matt Holliday (LF) 4. Allen Craig (1B) 5. David Freese (3B) 6. Yadier Molina (C) 7. Daniel Descalso (2B)	A B C+ C+ C C C C C C C C C C C C C C C C	B+ C+ B B C A+ Consistency A Consistency B+ A+ A+ Power D B B+ B+ C+ C+ C+ D+	B+ C+ D+ B B+ C B Power A Power B+ B+ A+ Speed B C D F D+ C	88 60 54 78 69 39 30 FV 83 77 65 57 69 FV 63 74 89 83 67 69 46	Rotation 1. Edinson Volquez (RHP) 2. Clayton Richard (LHP) 3. Jason Marquis (RHP) 4. Casey Kelly (RHP) Cory Luebke (LHP) Cory Luebke (LHP) 5. Tyson Ross (RHP) Freddy Garcia (RHP) Andrew Cashner (RHP) Andrew Cashner (RHP) Setup 1. Huston Street (RHP) Setup 1. 1. Luke Gregerson (RHP) 2. Dale Thayer (RHP) 3. Tom Layne (LHP) Batting Order 1. 1. Will Venable (RF) Chris Denorfia (RF) 2. 2. Logan Forsythe (2B) 3. Chase Headley (3B) 4. Carlos Quentin (LF)	C C+ C+ B+ C+ B+ Control C+ B+ C+ B+ On Base D+ C+ B+ C+ B+	C+ B+ A B+ D B+ A Consistency A+ Consistency A A A A A A A Consistency C D+ C C C+ B+	B D+ C B C C A Power A Power A B A+ Speed B+ C C+ C+ F	80 66 58 50 42 36 29 64 FV 69 FV 76 52 71 FV 55 51 59 74 77
Rot 1. 2. 3. 4. 5. Clo 1. Set 1. 2. 3. Bat 1. 2. 3. 4. 5. 6.	tation Cole Hamels (LHP) Roy Halladay (RHP) Cliff Lee (LHP) Kyle Kendrick (RHP) John Lannan (LHP) Tyler Cloyd (RHP) Isser Jonathan Papelbon (RHP) tup Mike Adams (RHP) Antonio Bastardo (LHP) Phillippe Aumont (RHP) titing Order Ben Revere (CF) Jimmy Rollins (SS) Chase Utley (2B) Ryan Howard (1B) Delmon Young (LF) Michael Young (3B) Erik Kratz (C) Carlos Ruiz (C) Domonic Brown (RF)	B+ B+ C+ C B+ Control A Control C+ C+ C+ C+ C B+ B B D C+ C+ C C D+	B+ B+ A+ C+ C+ C+ Consistency B Consistency C+ A C+ D C C+ B C+ C B C+ C B+ C+ C+ C+ C+ C+ C+ C+ C+ C+ C+ C+ C+ C+	B+ B B+ C C B+ Power A+ Power A+ A+ B C F F F F	92 84 82 52 53 37 FV 98 FV 57 64 61 FV 83 76 67 75 65 74 44 57 47	Rotation 1. A.J. Burnett (RHP) 2. Wandy Rodriguez (LHP) 3. James McDonald (RHP) 4. Francisco Liriano (LHP) 5. Jeff Locke (LHP) Kyle McPherson (RHP) Andrew Oliver (LHP) Closer 1. Jason Grilli (RHP) Setup 1. Mark Melancon (RHP) 2. Tony Watson (LHP) 3. Bryan Morris (RHP) Batting Order 1. 1. Starling Marte (LF) Jose Tabata (LF) 2. 3. Andrew McCutchen (CF) 4. Pedro Alvarez (3B) 5. Garrett Jones (1B)	B+ C+ C+ C+ C C C C C C C C C C C C C C	B+ B+ C+ B - F C Consistency B+ Consistency B A - C Power C+ D+ C B+ B B+	B+ C B B+ C+ A+ C Power A+ Power A A+ Speed B+ B+ C B B+ C+ A+ C Power B+ C Power A+ C Power B+ C Power B+ C B+ C Power B+ C Power B+ C Power B+ C Power B+ C Power B+ C	75 74 64 73 31 34 38 31 FV 82 FV 68 65 61 FV 57 51 78 87 60 64	Rotation 1. Adam Wainwright (RHP) 2. Jaime Garcia (LHP) 3. Jake Westbrook (RHP) 4. Lance Lynn (RHP) 5. Shelby Miller (RHP) Joe Kelly (RHP) Carlos E. Martinez (RHP) Closer 1. Jason Motte (RHP) Setup 1. Mitchell Boggs (RHP) 2. Randy Choate (LHP) 3. Trevor Rosenthal (RHP) Batting Order 1. Rafael Furcal (SS) 2. Carlos Beltran (RF) 3. Matt Holliday (LF) 4. Allen Craig (1B) 5. David Freese (3B) 6. Yadier Molina (C) 7. Daniel Descalso (2B) Matt Carpenter (2B)	A B C+ C+ C+ C C C C C C C C C C C C C C	B+ C+ B B C A+ Consistency A+ Consistency B+ A+ A+ A+ Power D B B+ B+ C+ C+ D+ B	B+ C+ D+ B B+ C B Power A+ Speed B C D F D+ C F	88 60 54 78 69 39 30 FV 83 77 83 74 65 769 74 89 83 67 69 46 58	Rotation 1. Edinson Volquez (RHP) 2. Clayton Richard (LHP) 3. Jason Marquis (RHP) 4. Casey Kelly (RHP) Cory Luebke (LHP) Cory Luebke (LHP) 5. Tyson Ross (RHP) Freddy Garcia (RHP) Andrew Cashner (RHP) Andrew Cashner (RHP) Setup 1. Luke Gregerson (RHP) 2. Dale Thayer (RHP) 3. Tom Layne (LHP) Batting Order 1. 1. Will Venable (RF) Chris Denorfia (RF) 2. 2. Logan Forsythe (2B) 3. Chase Headley (3B) 4. Carlos Quentin (LF) 5. Yonder Alonso (1B)	C C+ C C+ B+ Control C+ C+ B+ C+ B+ C+ B+ C+ B+ C+ B+ C+ B+ C+ C+ C+ C+ C+ C+ C+ C+ C+ C+ C+ C+ C+	C+ B+ A B+ D B+ A Consistency A+ Consistency A A A A A A A Consistency C D+ C C C+ B+	B D+ C B C C A Power A Power A B A+ C C C+ C+ F D+	80 66 58 50 42 29 64 FV 69 FV 76 52 71 FV 55 51 59 74 77 74
Rot 1. 2. 3. 4. 5. Clo 1. Set 1. 2. 3. Bat 1. 2. 3. 4. 5. 6. 7.	tation Cole Hamels (LHP) Roy Halladay (RHP) Cliff Lee (LHP) Kyle Kendrick (RHP) John Lannan (LHP) Tyler Cloyd (RHP) ser Jonathan Papelbon (RHP) tup Mike Adams (RHP) Antonio Bastardo (LHP) Phillippe Aumont (RHP) titing Order Ben Revere (CF) Jimmy Rollins (SS) Chase Utley (2B) Ryan Howard (1B) Delmon Young (LF) Michael Young (3B) Erik Kratz (C) Carlos Ruiz (C)	B+ B+ C+ C B+ Control A Control C+ C+ C C B+ B D C+ C C C	B+ B+ A+ C+ C+ C+ Consistency B Consistency C+ A C+ D C+ D C+ B C+ C+ B C+ C+ C+ C+ C+ C+ C+ C+ C+ C+ C+ C+ C+	B+ B B+ C C B+ Power A+ Power A+ A+ B C C F F C+ F F	92 84 82 52 53 37 FV 98 FV 57 64 61 FV 83 76 67 75 65 74 44 57	Rotation 1. A.J. Burnett (RHP) 2. Wandy Rodriguez (LHP) 3. James McDonald (RHP) 4. Francisco Liriano (LHP) 5. Jeff Locke (LHP) Kyle McPherson (RHP) Andrew Oliver (LHP) Charlie Morton (RHP) Closer 1. 1. Jason Grilli (RHP) Setup 1. 1. Mark Melancon (RHP) 2. Tony Watson (LHP) 3. Bryan Morris (RHP) Batting Order 1. 1. Starling Marte (LF) Jose Tabata (LF) 2. Neil Walker (2B) 3. Andrew McCutchen (CF) 4. Pedro Alvarez (3B) 5. Garrett Jones (1B) Gaby Sanchez (1B)	B+ C+ C+ C+ C C C C C C C C C C C C C	B+ B+ C+ B - F C Consistency B+ Consistency B A - C+ D+ C+ D+ C B+ B B+ D+	B+ C B B+ B+ C Power A+ C Power A A+ C B+ C B+ C B+ C C C C C C C C C C C C C	75 74 64 73 31 34 38 31 FV 82 FV 68 65 61 FV 57 51 78 87 60 64 48 62 59	Rotation 1. Adam Wainwright (RHP) 2. Jaime Garcia (LHP) 3. Jake Westbrook (RHP) 4. Lance Lynn (RHP) 5. Shelby Miller (RHP) Joe Kelly (RHP) Carlos E. Martinez (RHP) Closer 1. Jason Motte (RHP) Setup 1. Mitchell Boggs (RHP) 2. Randy Choate (LHP) 3. Trevor Rosenthal (RHP) Batting Order 1. Rafael Furcal (SS) 2. Carlos Beltran (RF) 3. Matt Holliday (LF) 4. Allen Craig (1B) 5. David Freese (3B) 6. Yadier Molina (C) 7. Daniel Descalso (2B)	A B C+ C+ C+ C C C C C C C C C C C C C C	B+ C+ B B C A+ Consistency A Consistency B+ A+ A+ Power D B B+ B+ C+ C+ C+ D+	B+ C+ D+ B B+ C B Power A Power B+ B+ A+ Speed B C D F D+ C	88 60 54 78 69 39 30 FV 83 77 65 57 69 FV 63 74 89 83 67 69 46	Rotation 1. Edinson Volquez (RHP) 2. Clayton Richard (LHP) 3. Jason Marquis (RHP) 4. Casey Kelly (RHP) Cory Luebke (LHP) Cory Luebke (LHP) 5. Tyson Ross (RHP) Freddy Garcia (RHP) Andrew Cashner (RHP) Andrew Cashner (RHP) Setup 1. Luke Gregerson (RHP) 2. Dale Thayer (RHP) 3. Tom Layne (LHP) Batting Order 1. 1. Will Venable (RF) Chris Denorfia (RF) 2. 2. Logan Forsythe (2B) 3. Chase Headley (3B) 4. Carlos Quentin (LF) 5. Yonder Alonso (1B) 6. Cameron Maybin (CF)	C C+ C+ B C+ B+ C+ B+ C+ B+ C+ B+ C+ B+ C+ B+ C+ B+ C+ B+ C+ C+ C+ C+ C+ C+ C+ C+ C+ C+ C+ C+ C+	C+ B+ A B+ D B+ A Consistency A+ Consistency A A A A A A A Consistency C D+ C C C+ B+	B D+ C B B C C A Power A B A+ C C A B+ C C + C F D+ A	80 66 58 50 42 36 29 64 FV 76 52 71 FV 55 51 59 74 77 74 70
Rot 1. 2. 3. 4. 5. Clo 1. Set 1. 2. 3. Bat 1. 2. 3. 4. 5. 6. 7.	tation Cole Hamels (LHP) Roy Halladay (RHP) Cliff Lee (LHP) Kyle Kendrick (RHP) John Lannan (LHP) Tyler Cloyd (RHP) Isser Jonathan Papelbon (RHP) tup Mike Adams (RHP) Antonio Bastardo (LHP) Phillippe Aumont (RHP) titing Order Ben Revere (CF) Jimmy Rollins (SS) Chase Utley (2B) Ryan Howard (1B) Delmon Young (LF) Michael Young (3B) Erik Kratz (C) Carlos Ruiz (C) Domonic Brown (RF)	B+ B+ C+ C B+ Control A Control C+ C+ C+ C+ C B+ B B D C+ C+ C C D+	B+ B+ A+ C+ C+ C+ Consistency B Consistency C+ A C+ D C C+ B C+ C B C+ C B+ C+ C+ C+ C+ C+ C+ C+ C+ C+ C+ C+ C+ C+	B+ B B+ C C B+ Power A+ Power A+ A+ B C F F F F	92 84 82 52 53 37 FV 98 FV 57 64 61 FV 83 76 67 75 65 74 44 57 47	Rotation 1. A.J. Burnett (RHP) 2. Wandy Rodriguez (LHP) 3. James McDonald (RHP) 4. Francisco Liriano (LHP) 5. Jeff Locke (LHP) Kyle McPherson (RHP) Andrew Oliver (LHP) Charlie Morton (RHP) Closer 1. 1. Jason Grilli (RHP) Setup 1. 1. Mark Melancon (RHP) 2. Tony Watson (LHP) 3. Bryan Morris (RHP) Batting Order 1. 1. Starling Marte (LF) Jose Tabata (LF) 2. Neil Walker (2B) 3. Andrew McCutchen (CF) 4. Pedro Alvarez (3B) 5. Garrett Jones (1B) Gaby Sanchez (1B) 6. Russell Martin (C)	B+ C+ C+ C+ C C C C C C C C C C C C C	B+ B+ C+ B - F C Consistency B+ Consistency B A - C+ D+ C C+ D+ C B+ B B+ B+ D+ C	B+ C B B+ B+ C+ A+ C Power A+ Power A A+ Speed B+ C B F D+ F D+	75 74 64 73 31 34 38 31 FV 82 FV 68 65 61 FV 57 51 78 87 60 64 48 62	Rotation 1. Adam Wainwright (RHP) 2. Jaime Garcia (LHP) 3. Jake Westbrook (RHP) 4. Lance Lynn (RHP) 5. Shelby Miller (RHP) Joe Kelly (RHP) Carlos E. Martinez (RHP) Closer 1. Jason Motte (RHP) Setup 1. Mitchell Boggs (RHP) 2. Randy Choate (LHP) 3. Trevor Rosenthal (RHP) Batting Order 1. Rafael Furcal (SS) 2. Carlos Beltran (RF) 3. Matt Holliday (LF) 4. Allen Craig (1B) 5. David Freese (3B) 6. Yadier Molina (C) 7. Daniel Descalso (2B) Matt Carpenter (2B)	A B C+ C+ C+ C C C C C C C C C C C C C C	B+ C+ B B C A+ Consistency A+ Consistency B+ A+ A+ A+ Power D B B+ B+ C+ C+ D+ B	B+ C+ D+ B B+ C B Power A+ Speed B C D F D+ C F	88 60 54 78 69 39 30 FV 83 77 83 74 65 769 74 89 83 67 69 46 58	Rotation 1. Edinson Volquez (RHP) 2. Clayton Richard (LHP) 3. Jason Marquis (RHP) 4. Casey Kelly (RHP) Cory Luebke (LHP) Cory Luebke (LHP) 5. Tyson Ross (RHP) Freddy Garcia (RHP) Andrew Cashner (RHP) Andrew Cashner (RHP) Setup 1. Luke Gregerson (RHP) 2. Dale Thayer (RHP) 3. Tom Layne (LHP) Batting Order 1. 1. Will Venable (RF) Chris Denoffia (RF) 2. 2. Logan Forsythe (2B) 3. Chase Headley (3B) 4. Carlos Quentin (LF) 5. Yonder Alonso (1B) 6. Cameron Maybin (CF) 7. John Baker (C)	C C+ C+ B+ Control C+ B+ C+ B+ C+ B+ C+ B+ C+ B+ C+ B+ C+ B+ C+ C+ C+ C+ C+ C+ C+ C+ C+ C+ C+ C+ C+	C+ B+ A B+ A+ D B+ A Consistency A+ Consistency C C C C C C C C C C C C C C C C C C C	B D+ C B C C A Power A B A+ C+ C+ F D+ A F	80 66 58 50 42 36 29 64 FV 69 FV 76 52 71 FV 55 51 59 74 77 74 70 36



_																				
	n Francisco Giants					Seattle Mariners					Tampa Bay Rays					Texas Rangers				
Ro	ation	Control	Stamina	Power	FV	Rotation	Control	Stamina	Power	FV	Rotation	Control	Stamina	Power	FV	Rotation	Control	Stamina	Power	FV
1.	Matt Cain (RHP)	B+	B+	B+	90	1. Felix Hernandez (RHP)	A	A	B+	97	1. David Price (LHP)	B+	B+	B+	96	1. Yu Darvish (RHP)	C+	B+	A	94
2.	Madison Bumgarner (LHP)	A	B+	B+	87	2. Hisashi Iwakuma (RHP)	C+	A+	В	78	2. Jeremy Hellickson (RHP)	C+	В	C+	78	2. Matt Harrison (LHP)	C+	B+	D+	68
3.	Tim Lincecum (RHP)	B+	B+	A	91	 Joe Saunders (LHP) Blake Beavan (RHP) 	B C+	B+ B	D+ D	61 51	 Matt Moore (LHP) Jeff Niemann (RHP) 	C+ C	C+ B+	A B+	83 62	 Derek Holland (LHP) Alexi Ogando (RHP) 	B B+	B+	B B+	80 66
4.	Ryan Vogelsong (RHP)	C+	A	C+	59	 Blake Beavan (RHP) Jeremy Bonderman (RHP) 	C+ C+	A	C	57	 Jen Niemann (RHP) Alex Cobb (RHP) 	C+	в+ С+	в+ С+	62 49	 Alexi Ogando (RHP) Colby Lewis (RHP) 	в+ В+	A+ A+	в+ С+	50
5.	Barry Zito (LHP)	D+	C+	D+	56	Danny Hultzen (LHP)	C	A+	A+	51	Chris Archer (RHP)	B	F	A+	43	Neftali Feliz (RHP)	D+	B	B	28
Clo	ser	Control	Consistency	Power	FV	Taijuan Walker (RHP)	C+	A+	B	29		-	•		-	. ,				
1.	Sergio Romo (RHP)	В	A+	B+	79	Closer		Consistency	Power	FV	Closer	Control	Consistency	Power	FV	Closer	Control	Consistency	Power	FV
Set	up	Control	Consistency	Power	FV	1. Tom Wilhelmsen (RHP)	Control C+	B	Δ	74	1. Fernando Rodney (RHP)	C	A	В	80 FV	1. Joe Nathan (RHP)	B+	B+	A	75
1.	Santiago Casilla (RHP)	C+	В	В	66	Setup	Control	Consistency	Power	FV	Setup	Control	Consistency	Power		Setup	Control	Consistency	Power	FV
2.	Jeremy Affeldt (LHP)	С	B+	В	58	1. Lucas Luetge (LHP)	C+	B+	A	61	1. Joel Peralta (RHP)	B	A	A	59	1. Josh Lindblom (RHP)	C+	С	A+	69 62
3.	Javier Lopez (LHP)	C+	A+	C+	58	2. Carter Capps (RHP)	В	D+	A+	70	2. Jake McGee (LHP)	A C	A+ B+	A+	72 58	2. Jason Frasor (RHP)	C C	С	В+ В+	62 66
4.	George Kontos (RHP)	В	A+	В	61	Batting Order	On Base	Power	Speed	FV	3. Kyle Farnsworth (RHP)	•		B+		3. Joakim Soria (RHP)	•	-		
Bat	ting Order	On Base	Power	Speed	FV	1. Dustin Ackley (2B)	C+	C+	B	76	Batting Order	On Base	Power	Speed	FV	Batting Order	On Base	Power	Speed	FV
1.	Angel Pagan (CF)	D+	D+	B+	63	2. Kyle Seager (3B)	D	C	C+	66	1. Desmond Jennings (CF)	C+	C+	A+	83	1. Ian Kinsler (2B)	В	В	B+	91
2.	Marco Scutaro (2B)	C+	D	C+	74	3. Jesus Montero (C)	С	С	F	71	2. Matt Joyce (LF)	C+	B	С	68	2. Elvis Andrus (SS)	C+	D	A	75 60
3.	Pablo Sandoval (3B)	С	C+	D+	74	Mike Zunino (C)	С	В	F	42	 Evan Longoria (3B) Ben Zobrist (RF) 	A B+	A C+	D+ B	94 82	 Lance Berkman (DH) Adrian Beltre (3B) 	B+ C	C+ B	F F	69 77
4.	Buster Posey (C)	A+	В	D	85	4. Kendrys Morales (DH)	C+	B+	F	72	5. Luke Scott (DH)	в+ D+	C+ B+	C	oz 72	 Adnan Beitre (5B) Nelson Cruz (RF) 	C	ь C+	г D+	69
5.	Hunter Pence (RF)	D+	C+	C+	76	5. Michael Morse (RF)	C+	B+	D	75	Wil Myers (DH)	B	B+	D+	52	6. A.J. Pierzynski (C)	C+	B	F	66
6.	Brandon Belt (1B)	В	B+	В	70	 Raul Ibanez (LF) Jason Bay (LF) 	D C	C+ C	⊢ D+	58 61	6. James Loney (1B)	C+	C	C+	72	Geovany Soto (C)	D+	C+	F	43
7.	Gregor Blanco (LF)	В	D+	B+	53	7. Justin Smoak (1B)	D+	B	D+ F	61	7. Yunel Escobar (SS)	D+	D+	D+	63	7. David Murphy (LF)	B	В	Ċ+	80
	Andres Torres (LF)	С	D	В	46	8. Michael Saunders (CF)	C+	B+	C+	53	8. Kelly Johnson (2B)	C+	C	C+	61	8. Mitch Moreland (1B)	D+	C+	F	47
8.	Brandon Crawford (SS)	D+	С	D	60	Franklin Gutierrez (CF)	D+	C+	C+	59	Ryan Roberts (2B)	D+	D	С	47	Mike Olt (1B)	C+	B+	F	52
						9. Brendan Ryan (SS)	D	F	В	46	9. Jose Molina (C)	D	D+	F	38	9. Leonys Martin (CF)	D+	C+	В	56
						Robert Andino (SS)	D	D+	В	43	Jose Lobaton (C)	С	D+	F	45	Craig Gentry (CF)	C+	D+	B+	53
То	ronto Blue Jays					Washington Nationa	ls													
	ronto Blue Jays	Control	Stamina	Power	FV	Washington Nationa Rotation	l is Control	Stamina	Power	FV										
		Control A	Stamina B+	Power B+	FV 79	-		Stamina A	Power A+	FV 97										
Ro	ation					Rotation	Control													
Ro t 1.	R.A. Dickey (RHP)	А	B+	B+	79	Rotation 1. Stephen Strasburg (RHP)	Control A C+	А	A+	97										
Ro t 1. 2.	ation R.A. Dickey (RHP) Brandon Morrow (RHP)	A C+	B+ C+	B+ A	79 73	Rotation1.Stephen Strasburg (RHP)2.Gio Gonzalez (LHP)	Control A C+	A B	A+ B+	97 87										
Ro t 1. 2. 3.	ation R.A. Dickey (RHP) Brandon Morrow (RHP) Mark Buehrle (LHP)	A C+ C+	B+ C+ A	B+ A D+	79 73 64	Rotation 1. Stephen Strasburg (RHP) 2. Gio Gonzalez (LHP) 3. Jordan Zimmermann (RHP)	Control A C+ P) B+	A B B	A+ B+ B	97 87 79										
Rot 1. 2. 3. 4.	tation R.A. Dickey (RHP) Brandon Morrow (RHP) Mark Buehrle (LHP) Josh Johnson (RHP) Ricky Romero (LHP)	A C+ C+ B+	B+ C+ A A	B+ A D+ B+	79 73 64 85	Rotation 1. Stephen Strasburg (RHP) 2. Gio Gonzalez (LHP) 3. Jordan Zimmermann (RHP) 4. Dan Haren (RHP)	Control A C+ P) B+ B+	A B B+	A+ B+ B B	97 87 79 76										
Ro 1. 2. 3. 4. 5.	tation R.A. Dickey (RHP) Brandon Morrow (RHP) Mark Buehrle (LHP) Josh Johnson (RHP) Ricky Romero (LHP) ser	A C+ C+ B+ C	B+ C+ A A B+	B+ A D+ B+ C+	79 73 64 85 64	Rotation 1. Stephen Strasburg (RHP) 2. Gio Gonzalez (LHP) 3. Jordan Zimmermann (RHP) 4. Dan Haren (RHP) 5. Ross Detwiler (LHP)	Control A C+ P) B+ B+ C+	A B B+ B	A+ B+ B C+	97 87 79 76 60										
Rot 1. 2. 3. 4. 5. Clo	tation R.A. Dickey (RHP) Brandon Morrow (RHP) Mark Buehrle (LHP) Josh Johnson (RHP) Ricky Romero (LHP) ser Casey Janssen (RHP) up	A C+ C+ B+ C Control	B+ C+ A A B+ Consistency	B+ A D+ B+ C+ Power	79 73 64 85 64 FV	Rotation 1. Stephen Strasburg (RHP) 2. Gio Gonzalez (LHP) 3. Jordan Zimmermann (RHP) 4. Dan Haren (RHP) 5. Ross Detwiler (LHP) Closer	Control A C+ B+ B+ C+ C+ Control	A B B+ B Consistency	A+ B+ B C+	97 87 79 76 60 FV										
Rot 1. 2. 3. 4. 5. Clo 1.	tation R.A. Dickey (RHP) Brandon Morrow (RHP) Mark Buehrle (LHP) Josh Johnson (RHP) Ricky Romero (LHP) ser Casey Janssen (RHP)	A C+ B+ C Control B+	B+ C+ A A B+ Consistency A	B+ A D+ B+ C+ Power B	79 73 64 85 64 FV 80 FV 71	Rotation 1. Stephen Strasburg (RHP) 2. Gio Gonzalez (LHP) 3. Jordan Zimmermann (RHP) 4. Dan Haren (RHP) 5. Ross Detwiler (LHP) Closer 1. Rafael Soriano (RHP)	Control A C+ B+ B+ C+ C+ Control C+	A B B+ B Consistency C+	A+ B+ B C+ Power A	97 87 79 76 60 FV 84										
Rot 1. 2. 3. 4. 5. Clo 1. Set	tation R.A. Dickey (RHP) Brandon Morrow (RHP) Mark Buehrle (LHP) Josh Johnson (RHP) Ricky Romero (LHP) ser Casey Janssen (RHP) up	A C+ B+ C Control B+ Control	B+ C+ A A B+ Consistency A	B+ A D+ B+ C+ Power B Power	79 73 64 85 64 FV 80 FV	Rotation 1. Stephen Strasburg (RHP) 2. Gio Gonzalez (LHP) 3. Jordan Zimmermann (RHP) 4. Dan Haren (RHP) 5. Ross Detwiler (LHP) Closer 1. Rafael Soriano (RHP) Setup Drew Storen (RHP) 2. Tyler Clippard (RHP)	Control A C+ P) B+ B+ C+ C+ Control C+ C+ C+	A B B+ Consistency C+ Consistency A+ B	A+ B+ B C+ Power A Power	97 87 79 76 60 FV 84 FV 69 67										
Rot 1. 2. 3. 4. 5. Clo 1. Set 1. 2.	tation R.A. Dickey (RHP) Brandon Morrow (RHP) Mark Buehrle (LHP) Josh Johnson (RHP) Ricky Romero (LHP) ser Casey Janssen (RHP) up Sergio Santos (RHP) Steve Delabar (RHP)	A C+ C+ B+ C Control B+ Control D+	B+ C+ A B+ Consistency A Consistency	B+ A D+ B+ C+ Power B Power B+	79 73 64 85 64 FV 80 FV 71	Rotation 1. Stephen Strasburg (RHP) 2. Gio Gonzalez (LHP) 3. Jordan Zimmermann (RHP) 4. Dan Haren (RHP) 5. Ross Detwiler (LHP) Closer 1. Rafael Soriano (RHP) Setup 1. 1. Drew Storen (RHP) 2. Tyler Clippard (RHP) 3. Henry Rodriguez (RHP)	Control A C+ B+ B+ C+ C+ Control C+ C+ C+ C	A B B+ Consistency C+ Consistency A+ B B+	A+ B+ B C+ Power A Power B+	97 87 79 76 60 FV 84 FV 69 67 60										
Rot 1. 2. 3. 4. 5. Clo 1. Set 1. 2.	tation R.A. Dickey (RHP) Brandon Morrow (RHP) Mark Buehrle (LHP) Josh Johnson (RHP) Ricky Romero (LHP) ser Casey Janssen (RHP) up Sergio Santos (RHP)	A C+ B+ C Control B+ Control D+ B	B+ C+ A B+ Consistency A Consistency - C+	B+ A D+ B+ C+ Power B Power B+ A+	79 73 64 85 64 FV 80 FV 71 66	Rotation 1. Stephen Strasburg (RHP) 2. Gio Gonzalez (LHP) 3. Jordan Zimmermann (RHP) 4. Dan Haren (RHP) 5. Ross Detwiler (LHP) Closer 1. Rafael Soriano (RHP) Setup Drew Storen (RHP) 2. Tyler Clippard (RHP)	Control A C+ P) B+ B+ C+ C+ Control C+ C+ C+	A B B+ Consistency C+ Consistency A+ B	A+ B+ B C+ Power A Power B+ A	97 87 79 76 60 FV 84 FV 69 67										
Rot 1. 2. 3. 4. 5. Clo 1. Set 1. 2. Bat	tation R.A. Dickey (RHP) Brandon Morrow (RHP) Mark Buehrle (LHP) Josh Johnson (RHP) Ricky Romero (LHP) ser Casey Janssen (RHP) up Sergio Santos (RHP) Steve Delabar (RHP) ting Order	A C+ C+ B+ C Control B+ Control D+ B On Base	B+ C+ A B+ Consistency A Consistency - C+ Power	B+ A D+ B+ C+ Power B Power B+ A+ Speed	79 73 64 85 64 FV 80 FV 71 66 FV	Rotation 1. Stephen Strasburg (RHP) 2. Gio Gonzalez (LHP) 3. Jordan Zimmermann (RHP) 4. Dan Haren (RHP) 5. Ross Detwiler (LHP) Closer 1. Rafael Soriano (RHP) Setup 1. 1. Drew Storen (RHP) 2. Tyler Clippard (RHP) 3. Henry Rodriguez (RHP)	Control A C+ B+ B+ C+ C+ Control C+ C+ C+ C	A B B+ Consistency C+ Consistency A+ B B+	A+ B+ B C+ Power A Power B+ A	97 87 79 76 60 FV 84 FV 69 67 60										
Roi 1. 2. 3. 4. 5. Clo 1. Set 1. 2. Bat 1.	tation R.A. Dickey (RHP) Brandon Morrow (RHP) Mark Buehrle (LHP) Josh Johnson (RHP) Ricky Romero (LHP) ser Casey Janssen (RHP) up Sergio Santos (RHP) Steve Delabar (RHP) ting Order Jose Reyes (SS)	A C+ C+ C Control B+ Control D+ B On Base C+	B+ C+ A B+ Consistency A Consistency - C+ Power C+	B+ A D+ B+ C+ Power B+ A+ Speed A	79 73 64 85 64 FV 80 FV 71 66 FV 85	Rotation 1. Stephen Strasburg (RHP) 2. Gio Gonzalez (LHP) 3. Jordan Zimmermann (RHP) 4. Dan Haren (RHP) 5. Ross Detwiler (LHP) Closer 1. Rafael Soriano (RHP) Setup 1. 1. Drew Storen (RHP) 2. Tyler Clippard (RHP) 3. Henry Rodriguez (RHP) 4. Craig Stammen (RHP)	Control A C+ B+ B+ C+ Control C+ Control C+ C+ C B	A B B+ Consistency C+ Consistency A+ B B+ C+	A+ B+ B C+ Power A Power B+ A A+ A	97 87 79 76 60 FV 84 FV 69 67 60 63										
Roi 1. 2. 3. 4. 5. Clo 1. 2. Bat 1. 2. Bat	tation R.A. Dickey (RHP) Brandon Morrow (RHP) Mark Buehrle (LHP) Josh Johnson (RHP) Ricky Romero (LHP) ser Casey Janssen (RHP) up Sergio Santos (RHP) Steve Delabar (RHP) ting Order Jose Reyes (SS) Melky Cabrera (LF)	A C+ C+ B+ C Control D+ B On Base C+ C	B+ C+ A B+ Consistency A Consistency - C+ Power C+ C+ C+	B+ A D+ B+ C+ Power B+ A+ Speed A C+	79 73 64 85 64 FV 80 FV 71 66 FV 85 65	Rotation 1. Stephen Strasburg (RHP) 2. Gio Gonzalez (LHP) 3. Jordan Zimmermann (RHP) 4. Dan Haren (RHP) 5. Ross Detwiler (LHP) Closer 1. Rafael Soriano (RHP) Setup 1. 1. Drew Storen (RHP) 2. Tyler Clippard (RHP) 3. Henry Rodriguez (RHP) 4. Craig Stammen (RHP) Batting Order Context	Control A C+ B+ B+ C+ Control C+ C + C C B On Base	A B B+ Consistency C+ Consistency A+ B B+ C+ C+	A+ B+ B C+ Power A Power B+ A A+ A Speed	97 87 79 76 60 FV 84 FV 69 67 60 63 FV										
Roi 1. 2. 3. 4. 5. Clo 1. Set 1. 2. Bat 1. 2. 3.	tation R.A. Dickey (RHP) Brandon Morrow (RHP) Mark Buehrle (LHP) Josh Johnson (RHP) Ricky Romero (LHP) ser Casey Janssen (RHP) up Sergio Santos (RHP) Steve Delabar (RHP) ting Order Jose Reyes (SS) Melky Cabrera (LF) Jose Bautista (RF)	A C+ C+ B+ C Control D+ B On Base C+ C A+	B+ C+ A B+ Consistency A Consistency - C+ Power C+ C+ C+ A+	B+ A D+ B+ C+ Power B+ A+ Speed A C+ C	79 73 64 85 64 FV 80 FV 71 66 FV 85 65 97	Rotation 1. Stephen Strasburg (RHP) 2. Gio Gonzalez (LHP) 3. Jordan Zimmermann (RHP) 4. Dan Haren (RHP) 5. Ross Detwiler (LHP) Closer I. 1. Rafael Soriano (RHP) Setup I. 1. Drew Storen (RHP) 2. Tyler Clippard (RHP) 3. Henry Rodriguez (RHP) 4. Craig Stammen (RHP) Batting Order I. 1. Denard Span (CF)	Control A C+ B+ C+ C+ Control C+ C+ C+ C B On Base C+	A B B+ Consistency C+ Consistency A+ B B+ C+ Power D+	A+ B+ B C+ Power A Power B+ A A+ A Speed A	97 87 79 76 60 FV 84 FV 69 67 60 63 FV 76										
Roi 1. 2. 3. 4. 5. Clo 1. Set 1. 2. Bat 1. 2. 3. 4.	tation R.A. Dickey (RHP) Brandon Morrow (RHP) Mark Buehrle (LHP) Josh Johnson (RHP) Ricky Romero (LHP) ser Casey Janssen (RHP) up Sergio Santos (RHP) Steve Delabar (RHP) ting Order Jose Reyes (SS) Melky Cabrera (LF) Jose Bautista (RF) Edwin Encarnacion (DH)	A C+ C+ B+ C Control D+ B On Base C+ C C A+ B	B+ C+ A B+ Consistency A Consistency - C+ Power C+ C+ C+ A+ B	B+ A D+ B+ C+ Power B+ A+ Speed A C+ C D+	79 73 64 85 64 FV 80 FV 71 66 FV 85 65 97 80	Rotation 1. Stephen Strasburg (RHP) 2. Gio Gonzalez (LHP) 3. Jordan Zimmermann (RHP) 4. Dan Haren (RHP) 5. Ross Detwiler (LHP) Closer 1. 1. Rafael Soriano (RHP) Setup 1. 1. Drew Storen (RHP) 2. Tyler Clippard (RHP) 3. Henry Rodriguez (RHP) 4. Craig Stammen (RHP) 5. Denard Span (CF) 2. Jayson Werth (RF)	Control A C+ B+ C+ C+ Control C+ C+ C+ C B On Base C+ B	A B B+ Consistency C+ Consistency A+ B B+ C+ C+ Power D+ C+	A+ B+ B C+ Power A Power B+ A A+ A Speed A C+	97 87 79 76 60 FV 84 FV 69 67 60 63 FV 76 73										
Roi 1. 2. 3. 4. 5. Clo 1. 2. Bat 1. 2. 3. 4. 5.	tation R.A. Dickey (RHP) Brandon Morrow (RHP) Mark Buehrle (LHP) Josh Johnson (RHP) Ricky Romero (LHP) Ser Casey Janssen (RHP) up Sergio Santos (RHP) Steve Delabar (RHP) Steve Delabar (RHP) ting Order Jose Reyes (SS) Melky Cabrera (LF) Jose Bautista (RF) Edwin Encarnacion (DH) Brett Lawrie (3B)	A C+ C+ B+ C Control D+ B On Base C+ C C A+ B B+	B+ C+ A B+ Consistency A Consistency - C+ C+ C+ C+ C+ A+ B B	B+ A D+ B+ C+ Power B+ A+ Speed A C+ C D+ B+	79 73 64 85 64 FV 80 FV 71 66 FV 85 65 97 80 86	Rotation 1. Stephen Strasburg (RHP) 2. Gio Gonzalez (LHP) 3. Jordan Zimmermann (RHP) 4. Dan Haren (RHP) 5. Ross Detwiler (LHP) Closer 1. Rafael Soriano (RHP) Setup 1. Drew Storen (RHP) 2. Tyler Clippard (RHP) 3. Henry Rodriguez (RHP) 4. Craig Stammen (RHP) Batting Order 1. 1. Denard Span (CF) 2. Jayson Werth (RF) 3. Ryan Zimmerman (3B)	Control A C+ B+ B+ C+ C+ Control C+ C+ C+ C B On Basee C+ B B+	A B B+ Consistency C+ Consistency A+ B B+ C+ C+ Power D+ C+ B	A+ B+ B C+ Power A Power B+ A A+ A Speed A C+	97 87 79 76 60 FV 84 FV 69 67 60 63 FV 76 73 93										
Roi 1. 2. 3. 4. 5. Clo 1. 1. 2. 8at 1. 2. 3. 4. 5. 5. 6.	tation R.A. Dickey (RHP) Brandon Morrow (RHP) Mark Buehrle (LHP) Josh Johnson (RHP) Ricky Romero (LHP) ser Casey Janssen (RHP) up Sergio Santos (RHP) Steve Delabar (RHP) Steve Delabar (RHP) ting Order Jose Reyes (SS) Melky Cabrera (LF) Jose Bautista (RF) Edwin Encarnacion (DH) Brett Lawrie (3B) Colby Rasmus (CF)	A C+ C+ B+ C Control D+ B On Base C+ C A+ B B+ C+	B+ C+ A B+ Consistency A Consistency - C+ C+ C+ C+ C+ A+ B B C+	B+ A D+ B+ C+ Power B+ A+ Speed A C+ C D+ B+ C	 79 73 64 85 64 FV 80 FV 71 66 FV 85 65 97 80 86 70 	Rotation 1. Stephen Strasburg (RHP) 2. Gio Gonzalez (LHP) 3. Jordan Zimmermann (RHP) 4. Dan Haren (RHP) 5. Ross Detwiler (LHP) Closer 1. Rafael Soriano (RHP) Setup 1. Drew Storen (RHP) 2. Tyler Clippard (RHP) 3. Henry Rodriguez (RHP) 4. Craig Stammen (RHP) Batting Order 1. 1. Denard Span (CF) 2. Jayson Werth (RF) 3. Ryan Zimmerman (3B) 4. Adam LaRoche (1B)	Control A C+ B+ B+ C+ C+ Control C+ C+ C+ C B On Basee C+ B B+ C	A B B+ Consistency C+ Consistency A+ B B+ C+ D+ C+ B C+ B C+	A+ B+ B C+ Power A Power B+ A A+ A Speed A C+ D+ F	97 87 79 76 60 FV 84 FV 69 67 60 63 FV 76 73 93 72										
Roi 1. 2. 3. 4. 5. Cloc 1. 2. Bat 1. 2. 3. 4. 5. 6. 7.	tation R.A. Dickey (RHP) Brandon Morrow (RHP) Mark Buehrle (LHP) Josh Johnson (RHP) Ricky Romero (LHP) ser Casey Janssen (RHP) up Sergio Santos (RHP) Steve Delabar (RHP) Steve Delabar (RHP) ting Order Jose Reyes (SS) Melky Cabrera (LF) Jose Bautista (RF) Edwin Encarnacion (DH) Brett Lawrie (3B) Colby Rasmus (CF) J.P. Arencibia (C)	A C+ C+ B+ C Control D+ B On Base C+ C A+ B B+ C+ C C	B+ C+ A A B+ Consistency A Consistency - C+ Power C+ C+ C+ B B C+ B B C+ B+ B+ C+ C+ C+ C+ C+ C+ C+ C+ C- C+ C+ C- C+ C+ C- C+ C+ C- C+ C+ C- C+ C+ C+ C- C+ C+ C- C+ C+ C- C+ C+ C+ C- C+ C+ C+ C+ C+ C+ C+ C+ C+ C+	B+ A D+ B+ C+ Power B+ A+ Speed A C+ C D+ B+ C F	79 73 64 85 64 FV 80 FV 71 66 FV 85 65 97 80 86 70 62	Rotation 1. Stephen Strasburg (RHP) 2. Gio Gonzalez (LHP) 3. Jordan Zimmermann (RHP) 4. Dan Haren (RHP) 5. Ross Detwiler (LHP) Closer 1. Rafael Soriano (RHP) Setup 1. Drew Storen (RHP) 2. Tyler Clippard (RHP) 3. Henry Rodriguez (RHP) 4. Craig Stammen (RHP) Batting Order 1. 1. Denard Span (CF) 2. Jayson Werth (RF) 3. Ryan Zimmerman (3B) 4. Adam LaRoche (1B) 5. Bryce Harper (LF)	Control A C+ B+ B+ C+ C+ Control C+ C+ C+ C+ C B On Basee C+ B B+ C D+	A B B Consistency C+ Consistency A+ B B+ C+ C+ Power D+ C+ B C+ B C+ B	A+ B+ B C+ Power A Power B+ A A+ A C+ D+ F B+	97 87 79 76 60 FV 84 FV 69 67 60 63 FV 76 73 93 72 78										
Roi 1. 2. 3. 4. 5. Cloc 1. 2. Bat 1. 2. 3. 4. 5. 6. 7.	tation R.A. Dickey (RHP) Brandon Morrow (RHP) Mark Buehrle (LHP) Josh Johnson (RHP) Ricky Romero (LHP) ser Casey Janssen (RHP) up Sergio Santos (RHP) Steve Delabar (RHP) ting Order Jose Reyes (SS) Melky Cabrera (LF) Jose Bautista (RF) Edwin Encarnacion (DH) Brett Lawrie (3B) Colby Rasmus (CF) J.P. Arencibia (C) Adam Lind (1B) Mark DeRosa (1B)	A C+ C+ B+ C Control D+ B On Base C+ C A+ B B+ C+ C C D	B+ C+ A B+ Consistency A Consistency - C+ Power C+ C+ C+ A+ B B C+ B+ B	B+ A D+ B+ C+ Power B+ A+ C+ C C+ C D+ B+ C F	79 73 64 85 64 FV 80 FV 71 66 FV 85 65 97 80 86 70 62 67	Rotation 1. Stephen Strasburg (RHP) 2. Gio Gonzalez (LHP) 3. Jordan Zimmermann (RHP) 4. Dan Haren (RHP) 5. Ross Detwiler (LHP) Closer 1. Rafael Soriano (RHP) Setup 1. 1. Drew Storen (RHP) 2. Tyler Clippard (RHP) 3. Henry Rodriguez (RHP) 4. Craig Stammen (RHP) Batting Order 1. 1. Denard Span (CF) 2. Jayson Werth (RF) 3. Ryan Zimmerman (3B) 4. Adam LaRoche (1B) 5. Bryce Harper (LF) 6. Ian Desmond (SS) 7. Danny Espinosa (2B) 8. Kurt Suzuki (C)	Control A C+ B+ B+ C+ C+ Control C+ C+ C+ C+ C+ B On Basee C+ B B+ C D+ C+	A B B Consistency C+ Consistency A+ B B+ C+ B+ C+ B C+ B C+ B C+ B B C+ B B	A+ B+ B C+ Power A Power B+ A A+ A C+ D+ F B+ B+	97 87 79 76 60 FV 84 FV 69 67 60 63 FV 76 73 93 72 78 80										
Roi 1. 2. 3. 4. 5. 5. Cloc 1. 1. 2. 3. 4. 5. 6. 6. 7. 8.	tation R.A. Dickey (RHP) Brandon Morrow (RHP) Mark Buehrle (LHP) Josh Johnson (RHP) Ricky Romero (LHP) ser Casey Janssen (RHP) up Sergio Santos (RHP) Steve Delabar (RHP) ting Order Jose Reyes (SS) Melky Cabrera (LF) Jose Bautista (RF) Edwin Encarnacion (DH) Brett Lawrie (3B) Colby Rasmus (CF) J.P. Arencibia (C) Adam Lind (1B) Mark DeRosa (1B)	A C+ C+ B+ C Control D+ B On Base C+ C+ C A+ B B+ C+ C C D C	B+ C+ A B+ Consistency A Consistency - C+ Power C+ C+ C+ A+ B B C+ B+ B C+ B+ B D+	B+ A D+ B+ C+ Power B+ A+ C C D+ B+ C F F D+	79 73 64 85 64 FV 80 FV 71 66 FV 85 65 97 80 86 70 62 67 58	Rotation 1. Stephen Strasburg (RHP) 2. Gio Gonzalez (LHP) 3. Jordan Zimmermann (RHP) 4. Dan Haren (RHP) 5. Ross Detwiler (LHP) Closer 1. Rafael Soriano (RHP) Setup 1. 1. Drew Storen (RHP) 2. Tyler Clippard (RHP) 3. Henry Rodriguez (RHP) 4. Craig Stammen (RHP) Batting Order 1. 1. Denard Span (CF) 2. Jayson Werth (RF) 3. Ryan Zimmerman (3B) 4. Adam LaRoche (1B) 5. Bryce Harper (LF) 6. Ian Desmond (SS) 7. Danny Espinosa (2B)	Control A C+ B+ B+ C+ C+ Control C+ C+ C+ C+ C+ C+ B On Base C+ C+ B B+ C C+ C+ C+ C+ C+ C+ C+ C+ C+ C+ C+ C+	A B B Consistency C+ Consistency A+ B B+ C+ B+ C+ C+ B C+ B C+ B B C+ B B B B	A+ B+ B C+ Power A Power B+ A A+ A C+ D+ F B+ B+ B+ B+	97 87 79 76 60 FV 84 FV 69 67 60 63 FV 76 73 93 72 78 80 79										
Roi 1. 2. 3. 4. 5. 5. Clc 1. 1. 2. 3. 4. 5. 8a 1. 2. 3. 4. 5. 6. 6. 7. 8.	tation R.A. Dickey (RHP) Brandon Morrow (RHP) Mark Buehrle (LHP) Josh Johnson (RHP) Ricky Romero (LHP) ser Casey Janssen (RHP) up Sergio Santos (RHP) Steve Delabar (RHP) ting Order Jose Reyes (SS) Melky Cabrera (LF) Jose Bautista (RF) Edwin Encarnacion (DH) Brett Lawrie (3B) Colby Rasmus (CF) J.P. Arencibia (C) Adam Lind (1B) Mark DeRosa (1B) Maicer Izturis (2B)	A C+ C+ B+ C Control D+ B On Base C+ C+ C A+ B B+ C+ C C C C+	B+ C+ A B+ Consistency A Consistency - C+ Power C+ C+ C+ A+ B B C+ B+ B C+ B+ B D+ D	B+ A D+ B+ C+ Power B+ A+ C C D+ B+ C F F F D+ B	79 73 64 85 64 FV 80 FV 71 66 FV 85 65 97 80 86 70 62 67 58 56	Rotation 1. Stephen Strasburg (RHP) 2. Gio Gonzalez (LHP) 3. Jordan Zimmermann (RHP) 4. Dan Haren (RHP) 5. Ross Detwiler (LHP) Closer 1. Rafael Soriano (RHP) Setup 1. 1. Drew Storen (RHP) 2. Tyler Clippard (RHP) 3. Henry Rodriguez (RHP) 4. Craig Stammen (RHP) Batting Order 1. 1. Denard Span (CF) 2. Jayson Werth (RF) 3. Ryan Zimmerman (3B) 4. Adam LaRoche (1B) 5. Bryce Harper (LF) 6. Ian Desmond (SS) 7. Danny Espinosa (2B) 8. Kurt Suzuki (C)	Control A C+ B+ B+ C+ C+ Control C+ C+ C+ C+ C+ C+ C+ B B+ C C+ C+ B B+ C+ C+ C+ C+ C+ C+ C+ C+ C+ C+ C+ C+ C+	A B B Consistency C+ Consistency A+ B B+ C+ B+ C+ C+ B C+ B C+ B B C+ B B C+ B B C+ C+ C+ C+ C+ C+ C+ C+ C+ C+ C+ C+ C+	A+ B+ B C+ Power A Power B+ A A+ A C+ D+ F B+ B+ B+ D	97 87 79 76 60 FV 84 FV 69 67 60 63 FV 76 73 93 72 78 80 79 43										
Roi 1. 2. 3. 4. 5. 5. Cloc 1. 1. 2. 3. 4. 5. 8. 4. 5. 6. 7. 8.	tation R.A. Dickey (RHP) Brandon Morrow (RHP) Mark Buehrle (LHP) Josh Johnson (RHP) Ricky Romero (LHP) ser Casey Janssen (RHP) up Sergio Santos (RHP) Steve Delabar (RHP) ting Order Jose Reyes (SS) Melky Cabrera (LF) Jose Bautista (RF) Edwin Encarnacion (DH) Brett Lawrie (3B) Colby Rasmus (CF) J.P. Arencibia (C) Adam Lind (1B) Mark DeRosa (1B) Maicer Izturis (2B)	A C+ C+ B+ C Control D+ B On Base C+ C+ C A+ B B+ C+ C C C C+	B+ C+ A B+ Consistency A Consistency - C+ Power C+ C+ C+ A+ B B C+ B+ B C+ B+ B D+ D	B+ A D+ B+ C+ Power B+ A+ C C D+ B+ C F F F D+ B	79 73 64 85 64 FV 80 FV 71 66 FV 85 65 97 80 86 70 62 67 58 56	Rotation 1. Stephen Strasburg (RHP) 2. Gio Gonzalez (LHP) 3. Jordan Zimmermann (RHP) 4. Dan Haren (RHP) 5. Ross Detwiler (LHP) Closer 1. Rafael Soriano (RHP) Setup 1. 1. Drew Storen (RHP) 2. Tyler Clippard (RHP) 3. Henry Rodriguez (RHP) 4. Craig Stammen (RHP) Batting Order 1. 1. Denard Span (CF) 2. Jayson Werth (RF) 3. Ryan Zimmerman (3B) 4. Adam LaRoche (1B) 5. Bryce Harper (LF) 6. Ian Desmond (SS) 7. Danny Espinosa (2B) 8. Kurt Suzuki (C)	Control A C+ B+ B+ C+ C+ Control C+ C+ C+ C+ C+ C+ C+ B B+ C C+ C+ B B+ C+ C+ C+ C+ C+ C+ C+ C+ C+ C+ C+ C+ C+	A B B Consistency C+ Consistency A+ B B+ C+ B+ C+ C+ B C+ B C+ B B C+ B B C+ B B C+ C+ C+ C+ C+ C+ C+ C+ C+ C+ C+ C+ C+	A+ B+ B C+ Power A Power B+ A A+ A C+ D+ F B+ B+ B+ D	97 87 79 76 60 FV 84 FV 69 67 60 63 FV 76 73 93 72 78 80 79 43										





PREMIUM PLAYER ANALYSES 2013

SPREAD THE WORD!

AFTER READING OUR PREVIEW, MAKE SURE TO FOLLOW UP ON SPORTSFORECASTER.COM THROUGHOUT THE SEASON FOR YOUR DAILY PLAYER UPDATES. THERE, YOU'LL FIND: EXTENSIVE BIOS, DEPTH CHARTS, PLAYER NEWS, FULL INJURY REPORTS AND MOVEMENT TRACKERS. ALSO: SCHEDULES, SCORES, STANDINGS, STATS, AND EVEN MORE STATS.

DON'T FORGET TO GIVE US YOUR FEEDBACK. LIKE US ON FACEBOOK, AND FOLLOW US ON TWITTER. PLAY BALL!



Rk	Name, 2012 team	G	AB	R	н	2B	3B	HR	RBI	BB	SO	SB	CS	OBP	SLG	AVG
1.	Cabrera, Miguel, Det	161	622	109	205	40	0	44	139	66	98	4	1	.393	.606	.330
2.	Trout, Mike, LAA	139	559	129	182	27	8	30	83	67	139	49	5	.399	.564	.326
3.	Beltre, Adrian, Tex	156	604	95	194	33	2	36	102	36	82	1	0	.359	.561	.321
<u>4.</u> 5.	Mauer, Joe, Min Jeter, Derek, NYY	<u>147</u> 159	545 683	<u>81</u> 99	174 216	<u>31</u> 32	4	<u>10</u> 15	85 58	90 45	<u>88</u> 90	8	4	.416	.446	.319 .316
6.	Fielder, Prince, Det	162	581	83	182	33	1	30	108	85	84	1	0	.412	.528	.313
7.	Hunter, Torii, LAA	140	534	81	167	24	1	16	92	38	133	9	1	.365	.451	.313
8.	Cano, Robinson, NYY	161	627	105	196	48	1	33	94	61	96	3	2	.379	.550	.313
9.	Butler, Billy, KC	161	614	72	192	32	1	29	107	54	111	2	1	.373	.510	.313
10.	Murphy, David, Tex	147	457	65	139	29	3	15	61	54	74	10	5	.380	.479	.304
<u>11.</u> 12.	Rios, Alex, CWS Jackson, Austin, Det	<u>157</u> 137	605 543	<u>93</u> 103	<u>184</u> 163	<u>37</u> 29	<u>8</u> 10	<u>25</u> 16	<u>91</u> 66	<u>26</u> 67	<u>92</u> 134	<u>23</u> 12	<u>6</u> 9	.334	.516 .479	.304
13.	Konerko, Paul, CWS	144	533	66	159	22	0	26	75	56	83	0	0	.371	.486	.298
14.	Revere, Ben, Min	124	511	70	150	13	6	0	32	29	54	40	9	.333	.342	.294
15.	Gordon, Alex, KC	161	642	93	189	51	5	14	72	73	140	10	5	.368	.455	.294
16.	Escobar, Alcides, KC	155	605	68	177	30	7	5	52	27	100	35	5	.331	.390	.293
17.	Cespedes, Yoenis, Oak	129	487	70	142	25	5	23	82	43	102	16	4	.356	.505	.292
<u>18.</u> 19.	Pedroia, Dustin, Bos Aybar, Erick, LAA	141 141	563 517	<u>81</u> 67	163 150	<u>39</u> 31	<u>3</u> 5	<u>15</u> 8	65 45	48 22	<u>60</u> 61	20 20	6	.347	.449 .416	.290
20.	Brantley, Michael, Cle	141	552	63	150	37	4	6	60	53	56	12	9	.348	.410	.290
21.	Jones, Adam, Bal	162	648	103	186	39	3	32	82	34	126	16	7	.334	.505	.287
22.	Kendrick, Howard, LAA	147	550	57	158	32	3	8	67	29	115	14	6	.325	.400	.287
23.	Andrus, Elvis, Tex	158	629	85	180	31	9	3	62	57	96	21	10	.349	.378	.286
24.	Hamilton, Josh, Tex	148	562	103	160	31	2	43	128	60	162	7	4	.354	.577	.285
25.	Pujols, Albert, LAA	154 128	607 516	<u>85</u> 71	173 146	50 38	<u> </u>	<u>30</u> 4	105 41	52 47	76 62	8 17	<u>1</u> 6	.343	.516 .395	.285
<u>26.</u> 27.	Span, Denard, Min Choo, Shin-Soo, Cle	120	598	88	146	43	2	16	67	73	150	21	7	.342	.395	.283
28.	Suzuki, Ichiro, Sea/NYY	162	629	77	178	28	6	9	55	22	61	29	7	.307	.390	.283
29.	de Aza, Alejandro, CWS	131	524	81	147	29	6	9	50	47	109	26	12	.349	.410	.281
30.	Encarnacion, Edwin, Tor	151	542	93	152	24	0	42	110	84	94	13	3	.384	.557	.280
31.	Pierzynski, A.J., CWS	135	479	68	133	18	4	27	77	28	78	0	0	.326	.501	.278
32.	Young, Michael, Tex	<u>156</u> 134	<u>611</u> 484	79	169	<u>27</u> 34	3	8	67	33	70 98	2	2	.312	.370	.277 .275
<u>33.</u> 34.	Doumit, Ryan, Min Lawrie, Brett, Tor	134	484	56 73	133 135	26	1	<u>18</u> 11	75 48	29 33	<u>98</u> 86	0 13	0	.320	.461 .405	.275
35.	Morales, Kendrys, LAA	134	484	61	132	26	1	22	73	31	116	0	1	.324	.467	.273
36.	Swisher, Nick, NYY	148	537	75	146	36	0	24	93	77	141	2	3	.364	.473	.272
37.	Rodriguez, Alex, NYY	122	463	74	126	17	1	18	57	51	116	13	1	.353	.430	.272
38.	Davis, Chris, Bal	139	515	75	139	20	0	33	85	37	169	2	3	.326	.501	.270
39.	Cabrera, Asdrubal, Cle Zobrist, Ben, TB	143 157	<u>555</u> 560	70 88	150	<u>35</u> 39	<u>1</u> 7	<u>16</u> 20	<u>68</u> 74	<u>52</u> 97	<u>99</u> 103	<u>9</u> 14	<u>4</u> 9	.338 .377	.423	.270 .270
<u>40.</u> 41.	Trumbo, Mark, LAA	157	544	66	151 146	<u>39</u>	3	32	95	36	153	4	<u> </u>	.317	.471	.268
42.	Carroll, Jamey, Min	138	470	65	126	18	1	1	40	52	65	9	5	.343	.317	.268
43.	Ross, Cody, Bos	130	476	70	127	34	1	22	81	42	129	2	3	.326	.481	.267
44.	Morneau, Justin, Min	134	505	63	135	26	2	19	77	49	102	1	0	.333	.440	.267
45.	Young, Delmon, Det	151	574	54	153	27	1	18	74	20	112	0	2	.296	.411	.267
<u>46.</u> 47.	Ramirez, Alexei, CWS	158 135	593 515	59 46	157 134	24 20	4	9 15	73 62	16 29	77 99	20 0	7	.287	.364	.265
47.	Montero, Jesus, Sea Cruz, Nelson, Tex	155	585	86	154	45	0	24	90	48	140	8	4	.290	.300	.260
49.	Willingham, Josh, Min	145	519	85	135	30	1	35	110	76	141	3	2	.366	.524	.260
50.	Crisp, Coco, Oak	120	455	68	118	25	7	11	46	45	64	39	4	.325	.418	.259
51.	Seager, Kyle, Sea	155	594	62	154	35	1	20	86	46	110	13	5	.316	.423	.259
52.	Kipnis, Jason, Cle	152	591	86	152	22	4	14	76	67	109	31	7	.335	.379	.257
53.	Kinsler, Ian, Tex Viciedo, Dayan, CWS	157 147	655 505	<u>105</u> 64	168 129	<u>42</u> 18	5	19 25	72 78	60 28	90 120	<u>21</u> 0	9	.326	.423	.256
<u>54.</u> 55.	Escobar, Yunel, Tor	147	558	58	129	22	1	<u></u> 9	51	35	70	5	1	.300	.344	.253
56.	Santana, Carlos, Cle	143	507	72	128	27	2	18	76	91	101	3	5	.365	.420	.252
57.	Callaspo, Alberto, LAA	138	457	55	115	20	0	10	53	56	59	4	3	.331	.361	.252
58.	Teixeira, Mark, NYY	123	451	66	113	27	1	24	84	54	83	2	1	.332	.475	.251
59.	Aviles, Mike, Bos	136	512	57	128	28	0	13	60	23	77	14	6	.282	.381	.250
60.	Wieters, Matt, Bal Saunders, Michael, Sea	144 139	526	<u>67</u> 71	131 125	<u>27</u> 31	<u>1</u> 3	23 19	83	60 43	112 132	3 21	0	.329	.435 .432	.249 .247
<u>61.</u> 62.	Jennings, Desmond, TB	139	507 505	85	125	19	7	13	57 47	43	132	31	2	.306 .314	.432	.247
63.	Upton, B.J., TB	146	573	79	141	29	3	28	78	45	169	31	6	.298	.454	.246
64.	Moustakas, Mike, KC	149	563	69	136	34	1	20	73	39	124	5	2	.296	.412	.242
65.	Reddick, Josh, Oak	156	611	85	148	29	5	32	85	55	151	11	1	.305	.463	.242
66.	Boesch, Brennan, Det	132	470	52	113	22	2	12	54	26	104	6	3	.286	.372	.240
67.	Peralta, Jhonny, Det	150	531	58	127	32	3	13	63	49	105	1	2	.305	.384	.239
<u>68.</u>	Hardy, J.J., Bal Youkilis, Kevin, Bos/CWS	158 122	663 438	85 72	158 103	<u>30</u> 15	2	22 19	68 60	<u>38</u> 51	106 108	0	0	.282	.389	.238
<u>69.</u> 70.	Francoeur, Jeff, KC	122	<u>438</u> 561	58	103	26	3	19	49	34	119	4	7	.336	.409 .378	.235
71.	Beckham, Gordon, CWS	151	525	62	123	24	0	16	60	40	89	5	4	.296	.371	.234
72.	Hosmer, Eric, KC	152	535	65	124	22	2	14	60	56	95	16	1	.304	.359	.232
73.	Granderson, Curtis, NYY	160	596	102	138	18	4	43	106	75	195	10	3	.319	.492	.232
74.	Ackley, Dustin, Sea	153	607	84	137	22	2	12	50	59	124	13	3	.294	.328	.226
75.	Johnson, Kelly, Tor	142	507	61	114	19	2	16	55	62	159	14	2	.313	.365	.225





-

-

-

-

Runs 1. Trout, Mike, LAA 129 2. Cabrera, Miguel, Det 109 3. Cano, Robinson, NYY 105 Kinsler, Ian, Tex 105 5. Jackson, Austin, Det 103 103 Jones, Adam, Bal Hamilton, Josh, Tex 103 8. Granderson, Curtis, NYY 102 9. Jeter, Derek, NYY 99 10. Beltre, Adrian, Tex 95 93 11. Rios, Alex, CWS 93 Gordon, Alex, KC Encarnacion, Edwin, Tor 93 14. Choo, Shin-Soo, Cle 88 Zobriet Bon TR 88 -2

	Zodnst, Ben, TB	00
16.	Dunn, Adam, CWS	87
17.	Kipnis, Jason, Cle	86
-	Cruz, Nelson, Tex	86
19.	Hardy, J.J., Bal	85
-	Willingham, Josh, Min	85
-	Andrus, Elvis, Tex	85
-	Jennings, Desmond, TB	85
-	Reddick, Josh, Oak	85
-	Pujols, Albert, LAA	85
25.	Ackley, Dustin, Sea	84
26.	Fielder, Prince, Det	83
27.	de Aza, Alejandro, CWS	81
-	Pedroia, Dustin, Bos	81
-	Mauer, Joe, Min	81
-	Hunter, Torii, LAA	81
31.	Upton, B.J., TB	79
-	Young, Michael, Tex	79
33.	Suzuki, Ichiro, Sea/NYY	77
34.	Davis, Chris, Bal	75
-	Rasmus, Colby, Tor	75

1. Cabrera, Miguel, Det 139 2. Hamilton, Josh, Tex 128 3. Encarnacion, Edwin, Tor 110 - Willingham, Josh, Min 110 5. Fielder, Prince, Det 108 6. Butler, Billy, KC 107 7. Granderson, Curtis, NYY 106 8. Pujols, Albert, LAA 105 9. Beltre, Adrian, Tex 102 10. Dunn, Adam, CWS 96 11. Trumbo, Mark, LAA 95 12. Cano, Robinson, NYY 94 13. Swisher, Nick, NYY 93 14. Hunter, Torii, LAA 92 15. Rios, Alex, CWS 91 16. Cruz, Nelson, Tex 90 17. Seager, Kyle, Sea 86 18. Mauer, Joe, Min 85 21. Teixeira, Mark, NYY 84 22. Tout, Mike, LAA 83 2. Tout, Mike, LAA 83 2. <th></th> <th></th> <th>Runs Batted In</th>			Runs Batted In
3. Encarnacion, Edwin, Tor 110 - Willingham, Josh, Min 110 5. Fielder, Prince, Det 108 6. Butler, Billy, KC 107 7. Granderson, Curtis, NYY 106 8. Pujols, Albert, LAA 105 9. Beltre, Adrian, Tex 102 10. Dunn, Adam, CWS 96 11. Trumbo, Mark, LAA 95 12. Cano, Robinson, NYY 94 13. Swisher, Nick, NYY 93 14. Hunter, Torii, LAA 92 15. Rios, Alex, CWS 91 16. Cruz, Nelson, Tex 90 17. Seager, Kyle, Sea 86 18. Mauer, Joe, Min 85 - Reddick, Josh, Oak 85 - Davis, Chris, Bal 85 21. Teixeira, Mark, NYY 84 22. Trout, Mike, LAA 83 - Vieters, Matt, Bal 83 24.	1.	Cabrera, Miguel, Det	139
- Willingham, Josh, Min 110 5. Fielder, Prince, Det 108 6. Butler, Billy, KC 107 7. Granderson, Curtis, NYY 106 8. Pujols, Albert, LAA 105 9. Beltre, Adrian, Tex 102 10. Dunn, Adam, CWS 96 11. Trumbo, Mark, LAA 95 12. Cano, Robinson, NYY 94 13. Swisher, Nick, NYY 93 14. Hunter, Torii, LAA 92 15. Rios, Alex, CWS 91 16. Cruz, Nelson, Tex 90 17. Seager, Kyle, Sea 86 18. Mauer, Joe, Min 85 - Reddick, Josh, Oak 85 - Davis, Chris, Bal 85 21. Teixeira, Mark, NYY 84 22. Trout, Mike, LAA 83 - Wieters, Matt, Bal 83 24. Jones, Adam, Bal 82 - <td< td=""><td>2.</td><td>Hamilton, Josh, Tex</td><td>128</td></td<>	2.	Hamilton, Josh, Tex	128
5. Fielder, Prince, Det 108 6. Butler, Billy, KC 107 7. Granderson, Curtis, NYY 106 8. Pujols, Albert, LAA 105 9. Beltre, Adrian, Tex 102 10. Dunn, Adam, CWS 96 11. Trumbo, Mark, LAA 95 12. Cano, Robinson, NYY 94 13. Swisher, Nick, NYY 93 14. Hunter, Torii, LAA 92 15. Rios, Alex, CWS 91 16. Cruz, Nelson, Tex 90 17. Seager, Kyle, Sea 86 18. Mauer, Joe, Min 85 - Reddick, Josh, Oak 85 - Davis, Chris, Bal 85 21. Teixeira, Mark, NYY 84 22. Trout, Mike, LAA 83 - Wieters, Matt, Bal 83 24. Jones, Adam, Bal 82 - Cespedes, Yoenis, Oak 82 26. Ross, Cody, Bos 81 27. Viciedo, Dayan, CWS 78 - Upton, B.J., TB 78 29. Pierzynski, A.J., CWS 77 - Morneau, Justin, Min 77 <t< td=""><td>3.</td><td>Encarnacion, Edwin, Tor</td><td>110</td></t<>	3.	Encarnacion, Edwin, Tor	110
6. Butler, Billy, KC 107 7. Granderson, Curtis, NYY 106 8. Pujols, Albert, LAA 105 9. Beltre, Adrian, Tex 102 10. Dunn, Adam, CWS 96 11. Trumbo, Mark, LAA 95 12. Cano, Robinson, NYY 94 13. Swisher, Nick, NYY 93 14. Hunter, Torii, LAA 92 15. Rios, Alex, CWS 91 16. Cruz, Nelson, Tex 90 17. Seager, Kyle, Sea 86 18. Mauer, Joe, Min 85 - Reddick, Josh, Oak 85 - Davis, Chris, Bal 85 21. Teixeira, Mark, NYY 84 22. Trout, Mike, LAA 83 - Wieters, Matt, Bal 83 24. Jones, Adam, Bal 82 - Cespedes, Yoenis, Oak 82 26. Ross, Cody, Bos 81 27. Viciedo, Dayan, CWS 78 - Upton, B.J., TB 78 29. Pierzynski, A.J., CWS 77 - Morneau, Justin, Min 77 31. Santana, Carlos, Cle 76 <t< td=""><td>-</td><td>Willingham, Josh, Min</td><td>110</td></t<>	-	Willingham, Josh, Min	110
7. Granderson, Curtis, NYY 106 8. Pujols, Albert, LAA 105 9. Beltre, Adrian, Tex 102 10. Dunn, Adam, CWS 96 11. Trumbo, Mark, LAA 95 12. Cano, Robinson, NYY 94 13. Swisher, Nick, NYY 93 14. Hunter, Torii, LAA 92 15. Rios, Alex, CWS 91 16. Cruz, Nelson, Tex 90 17. Seager, Kyle, Sea 86 18. Mauer, Joe, Min 85 - Davis, Chris, Bal 85 21. Teixeira, Mark, NYY 84 22. Trout, Mike, LAA 83 - Wieters, Matt, Bal 83 24. Jones, Adam, Bal 82 - Cespedes, Yoenis, Oak 82 26. Ross, Cody, Bos 81 27. Viciedo, Dayan, CWS 78 - Upton, B.J., TB 78 29. Pier	5.	Fielder, Prince, Det	108
8. Pujols, Albert, LAA 105 9. Beltre, Adrian, Tex 102 10. Dunn, Adam, CWS 96 11. Trumbo, Mark, LAA 95 12. Cano, Robinson, NYY 94 13. Swisher, Nick, NYY 93 14. Hunter, Torii, LAA 92 15. Rios, Alex, CWS 91 16. Cruz, Nelson, Tex 90 17. Seager, Kyle, Sea 86 18. Mauer, Joe, Min 85 - Davis, Chris, Bal 85 21. Teixeira, Mark, NYY 84 22. Trout, Mike, LAA 83 - Wieters, Matt, Bal 83 24. Jones, Adam, Bal 82 26. Ross, Cody, Bos 81 27. Viciedo, Dayan, CWS 78 - Upton, B.J., TB 78 29. Pierzynski, A.J., CWS 77 Morneau, Justin, Min 77 31. Santana, Carlos, Cle 76 - Kipnis, Jason, Cle 76 33. Konerko, Paul, CWS 75 - Doumit, Ryan, Min 75	6.	Butler, Billy, KC	107
9. Beltre, Adrian, Tex 102 10. Dunn, Adam, CWS 96 11. Trumbo, Mark, LAA 95 12. Cano, Robinson, NYY 94 13. Swisher, Nick, NYY 93 14. Hunter, Torii, LAA 92 15. Rios, Alex, CWS 91 16. Cruz, Nelson, Tex 90 17. Seager, Kyle, Sea 86 18. Mauer, Joe, Min 85 - Davis, Chris, Bal 85 21. Teixeira, Mark, NYY 84 22. Trout, Mike, LAA 83 - Wieters, Matt, Bal 83 24. Jones, Adam, Bal 82 26. Ross, Cody, Bos 81 27. Viciedo, Dayan, CWS 78 - Upton, B.J., TB 78 29. Pierzynski, A.J., CWS 77 - Morneau, Justin, Min 77 31. Santana, Carlos, Cle 76 - Kipnis, Jason, Cle 76 - Kipnis, Mason, Cle 75 - Doumit, Ryan, Min 75	7.	Granderson, Curtis, NYY	106
10. Dunn, Adam, CWS 96 11. Trumbo, Mark, LAA 95 12. Cano, Robinson, NYY 94 13. Swisher, Nick, NYY 93 14. Hunter, Torii, LAA 92 15. Rios, Alex, CWS 91 16. Cruz, Nelson, Tex 90 17. Seager, Kyle, Sea 86 18. Mauer, Joe, Min 85 - Reddick, Josh, Oak 85 21. Teixeira, Mark, NYY 84 22. Trout, Mike, LAA 83 - Wieters, Matt, Bal 83 24. Jones, Adam, Bal 82 - Cespedes, Yoenis, Oak 82 26. Ross, Cody, Bos 81 27. Viciedo, Dayan, CWS 78 - Upton, B.J., TB 78 29. Pierzynski, A.J., CWS 77 - Morneau, Justin, Min 77 31. Santana, Carlos, Cle 76 - Kipnis, Jason, Cle 76 - Kipnis, Jason, Cle 75 - Doumit, Ryan, Min 75	8.	Pujols, Albert, LAA	105
11. Trumbo, Mark, LAA 95 12. Cano, Robinson, NYY 94 13. Swisher, Nick, NYY 93 14. Hunter, Torii, LAA 92 15. Rios, Alex, CWS 91 16. Cruz, Nelson, Tex 90 17. Seager, Kyle, Sea 86 18. Mauer, Joe, Min 85 - Reddick, Josh, Oak 85 - Davis, Chris, Bal 85 21. Teixeira, Mark, NYY 84 22. Trout, Mike, LAA 83 - Wieters, Matt, Bal 83 24. Jones, Adam, Bal 82 - Cespedes, Yoenis, Oak 82 26. Ross, Cody, Bos 81 27. Viciedo, Dayan, CWS 78 - Upton, B.J., TB 78 29. Pierzynski, A.J., CWS 77 - Morneau, Justin, Min 77 31. Santana, Carlos, Cle 76 - Kipnis,	9.	Beltre, Adrian, Tex	102
12. Cano, Robinson, NYY 94 13. Swisher, Nick, NYY 93 14. Hunter, Torii, LAA 92 15. Rios, Alex, CWS 91 16. Cruz, Nelson, Tex 90 17. Seager, Kyle, Sea 86 18. Mauer, Joe, Min 85 - Reddick, Josh, Oak 85 21. Teixeira, Mark, NYY 84 22. Trout, Mike, LAA 83 - Wieters, Matt, Bal 83 24. Jones, Adam, Bal 82 - Cespedes, Yoenis, Oak 82 26. Ross, Cody, Bos 81 27. Viciedo, Dayan, CWS 78 - Upton, B.J., TB 78 29. Pierzynski, A.J., CWS 77 - Morneau, Justin, Min 77 31. Santana, Carlos, Cle 76 - Kipnis, Jason, Cle 76 33. Konerko, Paul, CWS 75 - Doumit, Ryan, Min 75	10.	Dunn, Adam, CWS	96
13. Swisher, Nick, NYY 93 14. Hunter, Torii, LAA 92 15. Rios, Alex, CWS 91 16. Cruz, Nelson, Tex 90 17. Seager, Kyle, Sea 86 18. Mauer, Joe, Min 85 - Reddick, Josh, Oak 85 - Davis, Chris, Bal 85 21. Teixeira, Mark, NYY 84 22. Trout, Mike, LAA 83 - Wieters, Matt, Bal 83 24. Jones, Adam, Bal 82 26. Ross, Cody, Bos 81 27. Viciedo, Dayan, CWS 78 - Upton, B.J., TB 78 29. Pierzynski, A.J., CWS 77 - Morneau, Justin, Min 77 31. Santana, Carlos, Cle 76 - Kipnis, Jason, Cle 76 33. Konerko, Paul, CWS 75 - Doumit, Ryan, Min 75	11.	Trumbo, Mark, LAA	95
14. Hunter, Torii, LAA 92 15. Rios, Alex, CWS 91 16. Cruz, Nelson, Tex 90 17. Seager, Kyle, Sea 86 18. Mauer, Joe, Min 85 - Reddick, Josh, Oak 85 - Davis, Chris, Bal 85 21. Teixeira, Mark, NYY 84 22. Trout, Mike, LAA 83 - Wieters, Matt, Bal 83 24. Jones, Adam, Bal 82 26. Ross, Cody, Bos 81 27. Viciedo, Dayan, CWS 78 - Upton, B.J., TB 78 29. Pierzynski, A.J., CWS 77 - Morneau, Justin, Min 77 31. Santana, Carlos, Cle 76 - Kipnis, Jason, Cle 76 33. Konerko, Paul, CWS 75 - Doumit, Ryan, Min 75	12.	Cano, Robinson, NYY	94
15. Rios, Alex, CWS 91 16. Cruz, Nelson, Tex 90 17. Seager, Kyle, Sea 86 18. Mauer, Joe, Min 85 - Reddick, Josh, Oak 85 - Davis, Chris, Bal 85 21. Teixeira, Mark, NYY 84 22. Trout, Mike, LAA 83 - Wieters, Matt, Bal 83 24. Jones, Adam, Bal 82 26. Ross, Cody, Bos 81 27. Viciedo, Dayan, CWS 78 - Upton, B.J., TB 78 29. Pierzynski, A.J., CWS 77 - Morneau, Justin, Min 77 31. Santana, Carlos, Cle 76 - Kipnis, Jason, Cle 76 33. Konerko, Paul, CWS 75 - Doumit, Ryan, Min 75	13.	Swisher, Nick, NYY	93
16. Cruz, Nelson, Tex 90 17. Seager, Kyle, Sea 86 18. Mauer, Joe, Min 85 - Reddick, Josh, Oak 85 - Davis, Chris, Bal 85 21. Teixeira, Mark, NYY 84 22. Trout, Mike, LAA 83 - Wieters, Matt, Bal 83 24. Jones, Adam, Bal 82 - Cespedes, Yoenis, Oak 82 26. Ross, Cody, Bos 81 27. Viciedo, Dayan, CWS 78 - Upton, B.J., TB 78 29. Pierzynski, A.J., CWS 77 - Morneau, Justin, Min 77 31. Santana, Carlos, Cle 76 - Kipnis, Jason, Cle 76 33. Konerko, Paul, CWS 75 - Doumit, Ryan, Min 75	14.	Hunter, Torii, LAA	92
17. Seager, Kyle, Sea 86 18. Mauer, Joe, Min 85 - Reddick, Josh, Oak 85 - Davis, Chris, Bal 85 21. Teixeira, Mark, NYY 84 22. Trout, Mike, LAA 83 - Wieters, Matt, Bal 83 24. Jones, Adam, Bal 82 - Cespedes, Yoenis, Oak 82 26. Ross, Cody, Bos 81 27. Viciedo, Dayan, CWS 78 - Upton, B.J., TB 78 29. Pierzynski, A.J., CWS 77 - Morneau, Justin, Min 77 31. Santana, Carlos, Cle 76 - Kipnis, Jason, Cle 76 - Kipnis, Man, Min 75	15.	Rios, Alex, CWS	91
18. Mauer, Joe, Min 85 - Reddick, Josh, Oak 85 - Davis, Chris, Bal 85 21. Teixeira, Mark, NYY 84 22. Trout, Mike, LAA 83 - Wieters, Matt, Bal 83 24. Jones, Adam, Bal 82 - Cespedes, Yoenis, Oak 82 26. Ross, Cody, Bos 81 27. Viciedo, Dayan, CWS 78 - Upton, B.J., TB 78 29. Pierzynski, A.J., CWS 77 - Morneau, Justin, Min 77 31. Santana, Carlos, Cle 76 - Kipnis, Jason, Cle 76 33. Konerko, Paul, CWS 75 - Doumit, Ryan, Min 75	16.	Cruz, Nelson, Tex	90
- Reddick, Josh, Oak 85 - Davis, Chris, Bal 85 21. Teixeira, Mark, NYY 84 22. Trout, Mike, LAA 83 - Wieters, Matt, Bal 83 24. Jones, Adam, Bal 82 - Cespedes, Yoenis, Oak 82 26. Ross, Cody, Bos 81 27. Viciedo, Dayan, CWS 78 - Upton, B.J., TB 78 29. Pierzynski, A.J., CWS 77 - Morneau, Justin, Min 77 31. Santana, Carlos, Cle 76 - Kipnis, Jason, Cle 76 33. Konerko, Paul, CWS 75 - Doumit, Ryan, Min 75	17.	Seager, Kyle, Sea	86
- Davis, Chris, Bal 85 21. Teixeira, Mark, NYY 84 22. Trout, Mike, LAA 83 - Wieters, Matt, Bal 83 24. Jones, Adam, Bal 82 - Cespedes, Yoenis, Oak 82 26. Ross, Cody, Bos 81 27. Viciedo, Dayan, CWS 78 - Upton, B.J., TB 78 29. Pierzynski, A.J., CWS 77 - Morneau, Justin, Min 77 31. Santana, Carlos, Cle 76 - Kipnis, Jason, Cle 76 33. Konerko, Paul, CWS 75 - Doumit, Ryan, Min 75	18.	Mauer, Joe, Min	85
21. Teixeira, Mark, NYY 84 22. Trout, Mike, LAA 83 - Wieters, Matt, Bal 83 24. Jones, Adam, Bal 82 - Cespedes, Yoenis, Oak 82 26. Ross, Cody, Bos 81 27. Viciedo, Dayan, CWS 78 - Upton, B.J., TB 78 29. Pierzynski, A.J., CWS 77 - Morneau, Justin, Min 77 31. Santana, Carlos, Cle 76 - Kipnis, Jason, Cle 76 - Joumit, Ryan, Min 75	-	Reddick, Josh, Oak	85
22. Trout, Mike, LAA 83 - Wieters, Matt, Bal 83 24. Jones, Adam, Bal 82 - Cespedes, Yoenis, Oak 82 26. Ross, Cody, Bos 81 27. Viciedo, Dayan, CWS 78 - Upton, B.J., TB 78 29. Pierzynski, A.J., CWS 77 - Morneau, Justin, Min 77 31. Santana, Carlos, Cle 76 - Kipnis, Jason, Cle 76 33. Konerko, Paul, CWS 75 - Doumit, Ryan, Min 75	-	Davis, Chris, Bal	85
- Wieters, Matt, Bal 83 24. Jones, Adam, Bal 82 - Cespedes, Yoenis, Oak 82 26. Ross, Cody, Bos 81 27. Viciedo, Dayan, CWS 78 - Upton, B.J., TB 78 29. Pierzynski, A.J., CWS 77 - Morneau, Justin, Min 77 31. Santana, Carlos, Cle 76 - Kipnis, Jason, Cle 76 33. Konerko, Paul, CWS 75 - Doumit, Ryan, Min 75	21.	Teixeira, Mark, NYY	84
24. Jones, Adam, Bal 82 - Cespedes, Yoenis, Oak 82 26. Ross, Cody, Bos 81 27. Viciedo, Dayan, CWS 78 - Upton, B.J., TB 78 29. Pierzynski, A.J., CWS 77 - Morneau, Justin, Min 77 31. Santana, Carlos, Cle 76 - Kipnis, Jason, Cle 76 33. Konerko, Paul, CWS 75 - Doumit, Ryan, Min 75	22.	Trout, Mike, LAA	83
- Cespedes, Yoenis, Oak 82 26. Ross, Cody, Bos 81 27. Viciedo, Dayan, CWS 78 - Upton, B.J., TB 78 29. Pierzynski, A.J., CWS 77 - Morneau, Justin, Min 77 31. Santana, Carlos, Cle 76 - Kipnis, Jason, Cle 76 33. Konerko, Paul, CWS 75 - Doumit, Ryan, Min 75	-	Wieters, Matt, Bal	83
26. Ross, Cody, Bos 81 27. Viciedo, Dayan, CWS 78 - Upton, B.J., TB 78 29. Pierzynski, A.J., CWS 77 - Morneau, Justin, Min 77 31. Santana, Carlos, Cle 76 - Kipnis, Jason, Cle 76 33. Konerko, Paul, CWS 75 - Doumit, Ryan, Min 75	24.	Jones, Adam, Bal	82
27. Viciedo, Dayan, CWS 78 - Upton, B.J., TB 78 29. Pierzynski, A.J., CWS 77 - Morneau, Justin, Min 77 31. Santana, Carlos, Cle 76 - Kipnis, Jason, Cle 76 33. Konerko, Paul, CWS 75 - Doumit, Ryan, Min 75	-	Cespedes, Yoenis, Oak	82
- Upton, B.J., TB 78 29. Pierzynski, A.J., CWS 77 - Morneau, Justin, Min 77 31. Santana, Carlos, Cle 76 - Kipnis, Jason, Cle 76 33. Konerko, Paul, CWS 75 - Doumit, Ryan, Min 75	26.	Ross, Cody, Bos	81
29. Pierzynski, A.J., CWS 77 - Morneau, Justin, Min 77 31. Santana, Carlos, Cle 76 - Kipnis, Jason, Cle 76 33. Konerko, Paul, CWS 75 - Doumit, Ryan, Min 75	27.	Viciedo, Dayan, CWS	78
Morneau, Justin, Min 77 31. Santana, Carlos, Cle 76 - Kipnis, Jason, Cle 76 33. Konerko, Paul, CWS 75 - Doumit, Ryan, Min 75	-	Upton, B.J., TB	78
31. Santana, Carlos, Cle 76 - Kipnis, Jason, Cle 76 33. Konerko, Paul, CWS 75 - Doumit, Ryan, Min 75	29.	Pierzynski, A.J., CWS	77
Kipnis, Jason, Cle 76 33. Konerko, Paul, CWS 75 - Doumit, Ryan, Min 75	-	Morneau, Justin, Min	77
33. Konerko, Paul, CWS 75 - Doumit, Ryan, Min 75	31.	Santana, Carlos, Cle	76
- Doumit, Ryan, Min 75	-	Kipnis, Jason, Cle	76
	33.	Konerko, Paul, CWS	75
- Rasmus, Colby, Tor 75	-	Doumit, Ryan, Min	75
	-	Rasmus, Colby, Tor	75

		Hits
1.	Jeter, Derek, NYY	216
2.	Cabrera, Miguel, Det	205
3.	Cano, Robinson, NYY	196
4.	Beltre, Adrian, Tex	194
5.	Butler, Billy, KC	192
6.	Gordon, Alex, KC	189
7.	Jones, Adam, Bal	186
8.	Rios, Alex, CWS	184
9.	Fielder, Prince, Det	182
-	Trout, Mike, LAA	182
11.	Andrus, Elvis, Tex	180
12.	Suzuki, Ichiro, Sea/NYY	178
13.	Escobar, Alcides, KC	177
14.	Mauer, Joe, Min	174
15.	Pujols, Albert, LAA	173
16.	Choo, Shin-Soo, Cle	169
-	Young, Michael, Tex	169
18.	Kinsler, Ian, Tex	168
19.	Hunter, Torii, LAA	167
20.	Jackson, Austin, Det	163
-	Pedroia, Dustin, Bos	163
22.	Hamilton, Josh, Tex	160
23.	Brantley, Michael, Cle	159
-	Konerko, Paul, CWS	159
25.	Kendrick, Howard, LAA	158
-	Hardy, J.J., Bal	158
27.	Ramirez, Alexei, CWS	157
28.	Seager, Kyle, Sea	154
29.	Young, Delmon, Det	153
30.	Kipnis, Jason, Cle	152
-	Encarnacion, Edwin, Tor	152
-	Cruz, Nelson, Tex	152
33.	Zobrist, Ben, TB	151
34.	Revere, Ben, Min	150
-	Aybar, Erick, LAA	150

		Stolen Bases
1.	Trout, Mike, LAA	49
2.	Davis, Rajai, Tor	46
3.	Revere, Ben, Min	40
4.	Crisp, Coco, Oak	39
5.	Escobar, Alcides, KC	35
6.	Kipnis, Jason, Cle	31
-	Upton, B.J., TB	31
-	Jennings, Desmond, TB	31
9.	Dyson, Jarrod, KC	30
10.	Suzuki, Ichiro, Sea/NYY	29
11.	de Aza, Alejandro, CWS	26
12.	Rios, Alex, CWS	23
13.	Casilla, Alexi, Min	21
-	Andrus, Elvis, Tex	21
-	Kinsler, Ian, Tex	21
-	Mastroianni, Darin, Min	21
-	Berry, Quintin, Det	21
-	Saunders, Michael, Sea	21
-	Choo, Shin-Soo, Cle	21
		Base on Balls
_1.	Dunn, Adam, CWS	105
2.	Zobrist, Ben, TB	97
3.	Santana, Carlos, Cle	91
4.	Mauer, Joe, Min	90
5.	Pena, Carlos, TB	87
6.	Fielder, Prince, Det	85
7.	Encarnacion, Edwin, Tor	84
8.	Swisher, Nick, NYY	77
9.	Willingham, Josh, Min	76
10.	Granderson, Curtis, NYY	75
11.	Gordon, Alex, KC	73
-	Choo, Shin-Soo, Cle	73
-	Reynolds, Mark, Bal	73
14.	Trout, Mike, LAA	67
-	Jackson, Austin, Det	67

		Doubles
1.	Gordon, Alex, KC	51
2.	Pujols, Albert, LAA	50
3.	Cano, Robinson, NYY	48
4.	Cruz, Nelson, Tex	45
5.	Choo, Shin-Soo, Cle	43
6.	Kinsler, Ian, Tex	42
7.	Cabrera, Miguel, Det	40
8.	Jones, Adam, Bal	39
-	Pedroia, Dustin, Bos	39
-	Zobrist, Ben, TB	39
11.	Span, Denard, Min	38
12.	Rios, Alex, CWS	37
-	Brantley, Michael, Cle	37
14.	Swisher, Nick, NYY	36
15.	Cabrera, Asdrubal, Cle	35
-	Seager, Kyle, Sea	35
17.	Moustakas, Mike, KC	34
-	Doumit, Ryan, Min	34
-	Ross, Cody, Bos	34
20.	Fielder, Prince, Det	33
-	Beltre, Adrian, Tex	33
		Triples
1.	Jackson, Austin, Det	10
2.	Andrus, Elvis, Tex	9
3.	Weeks, Jemile, Oak	8
-	Rios, Alex, CWS	8
-	Trout, Mike, LAA	8
6.	Crisp, Coco, Oak	7
-	Escobar, Alcides, KC	7
-	Jennings, Desmond, TB	7
-	Zobrist, Ben, TB	7
10.	Revere, Ben, Min	6
-	de Aza, Alejandro, CWS	6
-	Berry, Quintin, Det	6
-	Suzuki, Ichiro, Sea/NYY	6

1. Mauer, Joe, Min .416 2. Fielder, Prince, Det .412 3. Trout, Mike, LAA .399 4. Cabrera, Miguel, Det .393 5. Encarnacion, Edwin, Tor .384 6. Murphy, David, Tex .380 7. Cano, Robinson, NYY .379 8. Jackson, Austin, Det .377 9. Zobrist, Ben, TB .377 10. Choo, Shin-Soo, Cle .373 11. Butler, Billy, KC .373 12. Konerko, Paul, CWS .371 13. Gordon, Alex, KC .366 14. Willingham, Josh, Min .366 15. Santana, Carlos, Cle .365 16. Hunter, Torii, LAA .365 17. Swisher, Nick, NYY .364 18. Jeter, Derek, NYY .362 19. Beltre, Adrian, Tex .359 20. Cespedes, Yoenis, Oak .356 21. Hamilton, Josh, Tex .354 22. Rodriguez, Alex, NYY .353 23. de Aza, Alejandro, CWS .349 24. Andrus, Elvis, Tex .349 25. Brantley, Michael, Cle .348 <t< th=""><th>(min</th><th>. 502 PA)</th><th>On Base Percentage</th></t<>	(min	. 502 PA)	On Base Percentage
3. Trout, Mike, LAA .399 4. Cabrera, Miguel, Det .393 5. Encarnacion, Edwin, Tor .384 6. Murphy, David, Tex .380 7. Cano, Robinson, NYY .379 8. Jackson, Austin, Det .377 9. Zobrist, Ben, TB .377 10. Choo, Shin-Soo, Cle .373 11. Butler, Billy, KC .373 12. Konerko, Paul, CWS .371 13. Gordon, Alex, KC .368 14. Willingham, Josh, Min .366 15. Santana, Carlos, Cle .365 16. Hunter, Torii, LAA .365 17. Swisher, Nick, NYY .364 18. Jeter, Derek, NYY .362 19. Beltre, Adrian, Tex .359 20. Cespedes, Yoenis, Oak .356 21. Hamilton, Josh, Tex .354 22. Rodriguez, Alex, NYY .353 23. de Aza, Alejandro, CWS .349 24. Andrus, Elvis, Tex .349 25. Brantley, Michael, Cle .348 26. Pedroia, Dustin, Bos .347 27. Carroll, Jamey, Min .343	1.	Mauer, Joe, Min	.416
4. Cabrera, Miguel, Det .393 5. Encarnacion, Edwin, Tor .384 6. Murphy, David, Tex .380 7. Cano, Robinson, NYY .379 8. Jackson, Austin, Det .377 9. Zobrist, Ben, TB .377 10. Choo, Shin-Soo, Cle .373 11. Butler, Billy, KC .373 12. Konerko, Paul, CWS .371 13. Gordon, Alex, KC .368 14. Willingham, Josh, Min .366 15. Santana, Carlos, Cle .3655 16. Hunter, Torii, LAA .365 17. Swisher, Nick, NYY .364 18. Jeter, Derek, NYY .362 19. Beltre, Adrian, Tex .359 20. Cespedes, Yoenis, Oak .356 21. Hamilton, Josh, Tex .354 22. Rodriguez, Alex, NYY .353 23. de Aza, Alejandro, CWS .349 24. Andrus, Elvis, Tex .349 25. Brantley, Michael, Cle .348 26. Pedroia, Dustin, Bos .347 27. Carroll, Jamey, Min .343 28. Pujols, Albert, LAA .343 <	2.	Fielder, Prince, Det	.412
5. Encarnacion, Edwin, Tor .384 6. Murphy, David, Tex .380 7. Cano, Robinson, NYY .379 8. Jackson, Austin, Det .377 9. Zobrist, Ben, TB .377 10. Choo, Shin-Soo, Cle .373 11. Butler, Billy, KC .373 12. Konerko, Paul, CWS .371 13. Gordon, Alex, KC .368 14. Willingham, Josh, Min .366 15. Santana, Carlos, Cle .365 16. Hunter, Torii, LAA .365 17. Swisher, Nick, NYY .364 18. Jeter, Derek, NYY .362 19. Beltre, Adrian, Tex .359 20. Cespedes, Yoenis, Oak .356 21. Hamilton, Josh, Tex .354 22. Rodriguez, Alex, NYY .353 23. de Aza, Alejandro, CWS .349 24. Andrus, Elvis, Tex .349 25. Brantley, Michael, Cle	3.	Trout, Mike, LAA	.399
6. Murphy, David, Tex .380 7. Cano, Robinson, NYY .379 8. Jackson, Austin, Det .377 9. Zobrist, Ben, TB .377 10. Choo, Shin-Soo, Cle .373 11. Butler, Billy, KC .373 12. Konerko, Paul, CWS .371 13. Gordon, Alex, KC .368 14. Willingham, Josh, Min .366 15. Santana, Carlos, Cle .365 16. Hunter, Torii, LAA .365 17. Swisher, Nick, NYY .364 18. Jeter, Derek, NYY .362 19. Beltre, Adrian, Tex .359 20. Cespedes, Yoenis, Oak .356 21. Hamilton, Josh, Tex .354 22. Rodriguez, Alex, NYY .353 23. de Aza, Alejandro, CWS .349 24. Andrus, Elvis, Tex .349 25. Brantley, Michael, Cle .348 26. Pedroia, Dustin, Bos	4.	Cabrera, Miguel, Det	.393
7. Cano, Robinson, NYY .379 8. Jackson, Austin, Det .377 9. Zobrist, Ben, TB .377 10. Choo, Shin-Soo, Cle .373 11. Butler, Billy, KC .373 12. Konerko, Paul, CWS .371 13. Gordon, Alex, KC .368 14. Willingham, Josh, Min .366 15. Santana, Carlos, Cle .365 16. Hunter, Torii, LAA .365 17. Swisher, Nick, NYY .364 18. Jeter, Derek, NYY .362 19. Beltre, Adrian, Tex .359 20. Cespedes, Yoenis, Oak .356 21. Hamilton, Josh, Tex .354 22. Rodriguez, Alex, NYY .353 23. de Aza, Alejandro, CWS .349 24. Andrus, Elvis, Tex .349 25. Brantley, Minchael, Cle .348 26. Pedroia, Dustin, Bos .347 27. Carroll, Jamey, Min .343 28. Pujols, Albert, LAA .343	5.	Encarnacion, Edwin, 7	For .384
8. Jackson, Austin, Det .377 9. Zobrist, Ben, TB .377 10. Choo, Shin-Soo, Cle .373 11. Butler, Billy, KC .373 12. Konerko, Paul, CWS .371 13. Gordon, Alex, KC .368 14. Willingham, Josh, Min .366 15. Santana, Carlos, Cle .365 16. Hunter, Torii, LAA .365 17. Swisher, Nick, NYY .364 18. Jeter, Derek, NYY .362 19. Beltre, Adrian, Tex .359 20. Cespedes, Yoenis, Oak .356 21. Hamilton, Josh, Tex .354 22. Rodriguez, Alex, NYY .363 23. de Aza, Alejandro, CWS .349 24. Andrus, Elvis, Tex .349 25. Brantley, Michael, Cle .348 26. Pedroia, Dustin, Bos .347 27. Carroll, Jamey, Min .343 28. Pujols, Albert, LAA .343 29. Span, Denard, Min .342 30. Cabrera, Asdrubal, Cle .338 31. Youkilis, Kevin, Bos/CWS .336 32. Reynolds, Mark, Bal .335	6.	Murphy, David, Tex	.380
9. Zobrist, Ben, TB .377 10. Choo, Shin-Soo, Cle .373 11. Butler, Billy, KC .373 12. Konerko, Paul, CWS .371 13. Gordon, Alex, KC .368 14. Willingham, Josh, Min .366 15. Santana, Carlos, Cle .365 16. Hunter, Torii, LAA .365 17. Swisher, Nick, NYY .364 18. Jeter, Derek, NYY .362 19. Beltre, Adrian, Tex .359 20. Cespedes, Yoenis, Oak .356 21. Hamilton, Josh, Tex .354 22. Rodriguez, Alex, NYY .353 23. de Aza, Alejandro, CWS .349 24. Andrus, Elvis, Tex .349 25. Brantley, Michael, Cle .348 26. Pedroia, Dustin, Bos .347 27. Carroll, Jamey, Min .343 28. Pujols, Albert, LAA .343 29. Span, Denard, Min	7.	Cano, Robinson, NYY	.379
10. Choo, Shin-Soo, Cle .373 11. Butler, Billy, KC .373 12. Konerko, Paul, CWS .371 13. Gordon, Alex, KC .368 14. Willingham, Josh, Min .366 15. Santana, Carlos, Cle .365 16. Hunter, Torii, LAA .365 17. Swisher, Nick, NYY .364 18. Jeter, Derek, NYY .362 19. Beltre, Adrian, Tex .359 20. Cespedes, Yoenis, Oak .356 21. Hamilton, Josh, Tex .354 22. Rodriguez, Alex, NYY .353 23. de Aza, Alejandro, CWS .349 24. Andrus, Elvis, Tex .349 25. Brantley, Michael, Cle .348 26. Pedroia, Dustin, Bos .347 27. Carroll, Jamey, Min .343 28. Pujols, Albert, LAA .343 29. Span, Denard, Min .342 30. Cabrera, Asdrubal, Cle	8.	Jackson, Austin, Det	.377
11. Butler, Billy, KC .373 12. Konerko, Paul, CWS .371 13. Gordon, Alex, KC .368 14. Willingham, Josh, Min .366 15. Santana, Carlos, Cle .365 16. Hunter, Torii, LAA .365 17. Swisher, Nick, NYY .364 18. Jeter, Derek, NYY .362 19. Beltre, Adrian, Tex .359 20. Cespedes, Yoenis, Oak .356 21. Hamilton, Josh, Tex .354 22. Rodriguez, Alex, NYY .363 23. de Aza, Alejandro, CWS .349 24. Andrus, Elvis, Tex .349 25. Brantley, Michael, Cle .348 26. Pedroia, Dustin, Bos .347 27. Carroll, Jamey, Min .343 28. Pujols, Albert, LAA .343 29. Span, Denard, Min .342 30. Cabrera, Asdrubal, Cle .338 31. Youkilis, Kevin, Bo	9.	Zobrist, Ben, TB	.377
12. Konerko, Paul, CWS .371 13. Gordon, Alex, KC .368 14. Willingham, Josh, Min .366 15. Santana, Carlos, Cle .365 16. Hunter, Torii, LAA .365 17. Swisher, Nick, NYY .364 18. Jeter, Derek, NYY .362 19. Beltre, Adrian, Tex .359 20. Cespedes, Yoenis, Oak .356 21. Hamilton, Josh, Tex .354 22. Rodriguez, Alex, NYY .353 23. de Aza, Alejandro, CWS .349 24. Andrus, Elvis, Tex .349 25. Brantley, Michael, Cle .348 26. Pedroia, Dustin, Bos .347 27. Carroll, Jamey, Min .343 28. Pujols, Albert, LAA .343 29. Span, Denard, Min .342 30. Cabrera, Asdrubal, Cle .338 31. Youkilis, Kevin, Bos/CWS .336 32. Reynolds, Ma	10.	Choo, Shin-Soo, Cle	.373
13. Gordon, Alex, KC .368 14. Willingham, Josh, Min .366 15. Santana, Carlos, Cle .365 16. Hunter, Torii, LAA .365 17. Swisher, Nick, NYY .364 18. Jeter, Derek, NYY .362 19. Beltre, Adrian, Tex .359 20. Cespedes, Yoenis, Oak .356 21. Hamilton, Josh, Tex .354 22. Rodriguez, Alex, NYY .353 23. de Aza, Alejandro, CWS .349 24. Andrus, Elvis, Tex .349 25. Brantley, Michael, Cle .348 26. Pedroia, Dustin, Bos .347 27. Carroll, Jamey, Min .343 28. Pujols, Albert, LAA .343 29. Span, Denard, Min .342 30. Cabrera, Asdrubal, Cle .338 31. Youkilis, Kevin, Bos/CWS .336 32. Reynolds, Mark, Bal .335 33. Kipnis, Jas	11.	Butler, Billy, KC	.373
14. Willingham, Josh, Min .366 15. Santana, Carlos, Cle .365 16. Hunter, Torii, LAA .365 17. Swisher, Nick, NYY .364 18. Jeter, Derek, NYY .362 19. Beltre, Adrian, Tex .359 20. Cespedes, Yoenis, Oak .356 21. Hamilton, Josh, Tex .354 22. Rodriguez, Alex, NYY .353 23. de Aza, Alejandro, CWS .349 24. Andrus, Elvis, Tex .349 25. Brantley, Michael, Cle .348 26. Pedroia, Dustin, Bos .347 27. Carroll, Jamey, Min .343 28. Pujols, Albert, LAA .343 29. Span, Denard, Min .342 30. Cabrera, Asdrubal, Cle .338 31. Youkilis, Kevin, Bos/CWS .336 32. Reynolds, Mark, Bal .335 33. Kipnis, Jason, Cle .335 34. Jones, Adam, Bal .334	12.	Konerko, Paul, CWS	.371
15. Santana, Carlos, Cle .365 16. Hunter, Torii, LAA .365 17. Swisher, Nick, NYY .364 18. Jeter, Derek, NYY .362 19. Beltre, Adrian, Tex .359 20. Cespedes, Yoenis, Oak .356 21. Hamilton, Josh, Tex .354 22. Rodriguez, Alex, NYY .353 23. de Aza, Alejandro, CWS .349 24. Andrus, Elvis, Tex .349 25. Brantley, Michael, Cle .348 26. Pedroia, Dustin, Bos .347 27. Carroll, Jamey, Min .343 28. Pujols, Albert, LAA .343 29. Span, Denard, Min .342 30. Cabrera, Asdrubal, Cle .338 31. Youkilis, Kevin, Bos/CWS .336 32. Reynolds, Mark, Bal .335 33. Kipnis, Jason, Cle .335 34. Jones, Adam, Bal .334	13.	Gordon, Alex, KC	.368
16. Hunter, Torii, LAA .365 17. Swisher, Nick, NYY .364 18. Jeter, Derek, NYY .362 19. Beltre, Adrian, Tex .359 20. Cespedes, Yoenis, Oak .356 21. Hamilton, Josh, Tex .354 22. Rodriguez, Alex, NYY .353 23. de Aza, Alejandro, CWS .349 24. Andrus, Elvis, Tex .349 25. Brantley, Michael, Cle .348 26. Pedroia, Dustin, Bos .347 27. Carroll, Jamey, Min .343 28. Pujols, Albert, LAA .343 29. Span, Denard, Min .342 30. Cabrera, Asdrubal, Cle .338 31. Youkilis, Kevin, Bos/CWS .336 32. Reynolds, Mark, Bal .335 33. Kipnis, Jason, Cle .335 34. Jones, Adam, Bal .334	14.	Willingham, Josh, Min	.366
17. Swisher, Nick, NYY .364 18. Jeter, Derek, NYY .362 19. Beltre, Adrian, Tex .359 20. Cespedes, Yoenis, Oak .356 21. Hamilton, Josh, Tex .354 22. Rodriguez, Alex, NYY .353 23. de Aza, Alejandro, CWS .349 24. Andrus, Elvis, Tex .349 25. Brantley, Michael, Cle .348 26. Pedroia, Dustin, Bos .347 27. Carroll, Jamey, Min .343 28. Pujols, Albert, LAA .343 29. Span, Denard, Min .342 30. Cabrera, Asdrubal, Cle .338 31. Youkilis, Kevin, Bos/CWS .336 32. Reynolds, Mark, Bal .335 33. Kipnis, Jason, Cle .335 34. Jones, Adam, Bal .334	15.	Santana, Carlos, Cle	.365
18. Jeter, Derek, NYY .362 19. Beltre, Adrian, Tex .359 20. Cespedes, Yoenis, Oak .356 21. Hamilton, Josh, Tex .354 22. Rodriguez, Alex, NYY .353 23. de Aza, Alejandro, CWS .349 24. Andrus, Elvis, Tex .349 25. Brantley, Michael, Cle .348 26. Pedroia, Dustin, Bos .347 27. Carroll, Jamey, Min .343 29. Span, Denard, Min .342 30. Cabrera, Asdrubal, Cle .338 31. Youkilis, Kevin, Bos/CWS .336 32. Reynolds, Mark, Bal .335 33. Kipnis, Jason, Cle .335 34. Jones, Adam, Bal .334	16.	Hunter, Torii, LAA	.365
19. Beltre, Adrian, Tex .359 20. Cespedes, Yoenis, Oak .356 21. Hamilton, Josh, Tex .354 22. Rodriguez, Alex, NYY .353 23. de Aza, Alejandro, CWS .349 24. Andrus, Elvis, Tex .349 25. Brantley, Michael, Cle .348 26. Pedroia, Dustin, Bos .347 27. Carroll, Jamey, Min .343 28. Pujols, Albert, LAA .343 29. Span, Denard, Min .342 30. Cabrera, Asdrubal, Cle .338 31. Youkilis, Kevin, Bos/CWS .336 32. Reynolds, Mark, Bal .335 33. Kipnis, Jason, Cle .335 34. Jones, Adam, Bal .334	17.	Swisher, Nick, NYY	.364
20. Cespedes, Yoenis, Oak .356 21. Hamilton, Josh, Tex .354 22. Rodriguez, Alex, NYY .353 23. de Aza, Alejandro, CWS .349 24. Andrus, Elvis, Tex .349 25. Brantley, Michael, Cle .348 26. Pedroia, Dustin, Bos .347 27. Carroll, Jamey, Min .343 28. Pujols, Albert, LAA .343 29. Span, Denard, Min .342 30. Cabrera, Asdrubal, Cle .338 31. Youkilis, Kevin, Bos/CWS .336 32. Reynolds, Mark, Bal .335 33. Kipnis, Jason, Cle .335 34. Jones, Adam, Bal .334	18.	Jeter, Derek, NYY	.362
21. Hamilton, Josh, Tex .354 22. Rodriguez, Alex, NYY .353 23. de Aza, Alejandro, CWS .349 24. Andrus, Elvis, Tex .349 25. Brantley, Michael, Cle .348 26. Pedroia, Dustin, Bos .347 27. Carroll, Jamey, Min .343 29. Span, Denard, Min .342 30. Cabrera, Asdrubal, Cle .338 31. Youkilis, Kevin, Bos/CWS .336 32. Reynolds, Mark, Bal .335 33. Kipnis, Jason, Cle .334	19.	Beltre, Adrian, Tex	.359
22. Rodriguez, Alex, NYY .353 23. de Aza, Alejandro, CWS .349 24. Andrus, Elvis, Tex .349 25. Brantley, Michael, Cle .348 26. Pedroia, Dustin, Bos .347 27. Carroll, Jamey, Min .343 28. Pujols, Albert, LAA .343 29. Span, Denard, Min .342 30. Cabrera, Asdrubal, Cle .338 31. Youkilis, Kevin, Bos/CWS .336 32. Reynolds, Mark, Bal .335 33. Kipnis, Jason, Cle .335 34. Jones, Adam, Bal .334	20.	Cespedes, Yoenis, Oa	ık .356
23. de Aza, Alejandro, CWS .349 24. Andrus, Elvis, Tex .349 25. Brantley, Michael, Cle .348 26. Pedroia, Dustin, Bos .347 27. Carroll, Jamey, Min .343 28. Pujols, Albert, LAA .343 29. Span, Denard, Min .342 30. Cabrera, Asdrubal, Cle .338 31. Youkilis, Kevin, Bos/CWS .336 32. Reynolds, Mark, Bal .335 33. Kipnis, Jason, Cle .335 34. Jones, Adam, Bal .334	21.	Hamilton, Josh, Tex	.354
24. Andrus, Elvis, Tex .349 25. Brantley, Michael, Cle .348 26. Pedroia, Dustin, Bos .347 27. Carroll, Jamey, Min .343 28. Pujols, Albert, LAA .343 29. Span, Denard, Min .342 30. Cabrera, Asdrubal, Cle .338 31. Youkilis, Kevin, Bos/CWS .336 32. Reynolds, Mark, Bal .335 33. Kipnis, Jason, Cle .335 34. Jones, Adam, Bal .334	22.	Rodriguez, Alex, NYY	.353
25. Brantley, Michael, Cle .348 26. Pedroia, Dustin, Bos .347 27. Carroll, Jamey, Min .343 28. Pujols, Albert, LAA .343 29. Span, Denard, Min .342 30. Cabrera, Asdrubal, Cle .338 31. Youkilis, Kevin, Bos/CWS .336 32. Reynolds, Mark, Bal .335 33. Kipnis, Jason, Cle .335 34. Jones, Adam, Bal .334	23.	de Aza, Alejandro, CV	/S .349
26. Pedroia, Dustin, Bos .347 27. Carroll, Jamey, Min .343 28. Pujols, Albert, LAA .343 29. Span, Denard, Min .342 30. Cabrera, Asdrubal, Cle .338 31. Youkilis, Kevin, Bos/CWS .336 32. Reynolds, Mark, Bal .335 33. Kipnis, Jason, Cle .335 34. Jones, Adam, Bal .334	24.	Andrus, Elvis, Tex	.349
27. Carroll, Jamey, Min .343 28. Pujols, Albert, LAA .343 29. Span, Denard, Min .342 30. Cabrera, Asdrubal, Cle .338 31. Youkilis, Kevin, Bos/CWS .336 32. Reynolds, Mark, Bal .335 33. Kipnis, Jason, Cle .335 34. Jones, Adam, Bal .334	25.	Brantley, Michael, Cle	.348
28. Pujols, Albert, LAA .343 29. Span, Denard, Min .342 30. Cabrera, Asdrubal, Cle .338 31. Youkilis, Kevin, Bos/CWS .336 32. Reynolds, Mark, Bal .335 33. Kipnis, Jason, Cle .335 34. Jones, Adam, Bal .334	26.	Pedroia, Dustin, Bos	.347
29. Span, Denard, Min .342 30. Cabrera, Asdrubal, Cle .338 31. Youkilis, Kevin, Bos/CWS .336 32. Reynolds, Mark, Bal .335 33. Kipnis, Jason, Cle .335 34. Jones, Adam, Bal .334	27.	Carroll, Jamey, Min	.343
30. Cabrera, Asdrubal, Cle .338 31. Youkilis, Kevin, Bos/CWS .336 32. Reynolds, Mark, Bal .335 33. Kipnis, Jason, Cle .335 34. Jones, Adam, Bal .334	28.	Pujols, Albert, LAA	.343
31. Youkilis, Kevin, Bos/CWS .336 32. Reynolds, Mark, Bal .335 33. Kipnis, Jason, Cle .335 34. Jones, Adam, Bal .334	29.	Span, Denard, Min	.342
32. Reynolds, Mark, Bal .335 33. Kipnis, Jason, Cle .335 34. Jones, Adam, Bal .334	30.	Cabrera, Asdrubal, Cl	e .338
33. Kipnis, Jason, Cle .335 34. Jones, Adam, Bal .334	31.	Youkilis, Kevin, Bos/C	WS .336
34. Jones, Adam, Bal .334	32.	Reynolds, Mark, Bal	.335
	33.	Kipnis, Jason, Cle	.335
35. Rios, Alex, CWS .334	34.	Jones, Adam, Bal	.334
	35.	Rios, Alex, CWS	.334

2012 Leaders

		Home Runs
1.	Cabrera, Miguel, Det	44
2.	Hamilton, Josh, Tex	43
-	Granderson, Curtis, NYY	43
4.	Encarnacion, Edwin, Tor	42
5.	Dunn, Adam, CWS	41
6.	Beltre, Adrian, Tex	36
7.	Willingham, Josh, Min	35
8.	Cano, Robinson, NYY	33
-	Davis, Chris, Bal	33
10.	Trumbo, Mark, LAA	32
-	Jones, Adam, Bal	32
-	Reddick, Josh, Oak	32
13.	Fielder, Prince, Det	30
-	Pujols, Albert, LAA	30
-	Trout, Mike, LAA	30
16.	Butler, Billy, KC	29
17.	Upton, B.J., TB	28
18.	Pierzynski, A.J., CWS	27
-	Bautista, Jose, Tor	27
20.	Konerko, Paul, CWS	26
21.	Rios, Alex, CWS	25
-	Viciedo, Dayan, CWS	25
-	Saltalamacchia, Jarrod, Bos	25
24.	Swisher, Nick, NYY	24
-	Napoli, Mike, Tex	24
-	Cruz, Nelson, Tex	24
-	Teixeira, Mark, NYY	24
-	Plouffe, Trevor, Min	24
29.	Ortiz, David, Bos	23
-	Cespedes, Yoenis, Oak	23
-	Reynolds, Mark, Bal	23
-	Wieters, Matt, Bal	23
-	Rasmus, Colby, Tor	23
34.	Hardy, J.J., Bal	22
-	Morales, Kendrys, LAA	22

min	. 502 PA) Slugging	Percentage
1.	Cabrera, Miguel, Det	.606
2.	Hamilton, Josh, Tex	.577
3.	Trout, Mike, LAA	.564
4.	Beltre, Adrian, Tex	.561
5.	Encarnacion, Edwin, Tor	.557
6.	Cano, Robinson, NYY	.550
7.	Fielder, Prince, Det	.528
8.	Willingham, Josh, Min	.524
9.	Rios, Alex, CWS	.516
10.	Pujols, Albert, LAA	.516
11.	Butler, Billy, KC	.510
12.	Cespedes, Yoenis, Oak	.505
13.	Jones, Adam, Bal	.505
14.	Davis, Chris, Bal	.501
15.	Pierzynski, A.J., CWS	.501
16.	Granderson, Curtis, NYY	.492
17.	Trumbo, Mark, LAA	.491
18.	Konerko, Paul, CWS	.486
19.	Ross, Cody, Bos	.481
20.	Murphy, David, Tex	.479
21.	Jackson, Austin, Det	.479
22.	Teixeira, Mark, NYY	.475
23.	Swisher, Nick, NYY	.473
24.	Zobrist, Ben, TB	.471
25.	Dunn, Adam, CWS	.468
26.	Morales, Kendrys, LAA	.467
27.	Reddick, Josh, Oak	.463
28.	Doumit, Ryan, Min	.461
29.	Cruz, Nelson, Tex	.460
30.	Gordon, Alex, KC	.455
31.	Upton, B.J., TB	.454
32.	Hunter, Torii, LAA	.451
33.	Pedroia, Dustin, Bos	.449
34.	Mauer, Joe, Min	.446
35.	Viciedo, Dayan, CWS	.444



Rk	Name, 2012 team	G	AB	R	н	2B	3B	HR	RBI	BB	SO	SB	CS	OBP	SLG	AVG
1.	Posey, Buster, SF	148	530	78	178	39	1	24	103	69	96	1	1	.408	.549	.336
2.	McCutchen, Andrew, Pit	157	593	107	194	29	6	31	96	70	132	20	12	.400	.553	.327
3.	Braun, Ryan, Mil	154	598	108	191	36	3	41	112	63	128	30	7	.391	.595	.319
4.	Molina, Yadier, StL	138	505	65	159	28	0	22	76	45	55	12	3	.373	.501	.315
5.	Pacheco, Jordan, Col	132	475	51	147	32	3	5	54	22	61	7	2	.341	.421	.309
6.	Craig, Allen, StL	119	469	76	144	35	0	22	92	37	89	2	1	.354	.522	.307
7.	Scutaro, Marco, Col/SF	156	620	87	190	32	4	7	74	40	49	9	4	.348	.405	.306
8.	Wright, David, NYM	156	581	91	178	41	2	21	93	81	112	15	10	.391	.492	.306
9.	Jay, Jon, StL	117	443	70	135	22	4	4	40	34	71	19	7	.373	.400	.305
10.	Gonzalez, Carlos, Col	135	518	89	157	31	5	22	85	56	115	20	5	.371	.510	.303
	Hill, Aaron, Ari	156	609	93	184	44	6	26	85	52	86	14	5	.360	.522	.302
12.	Prado, Martin, Atl	156	617	81	186	42	6	10	70	58	69	17	4	.359	.438	.301
13.	Fowler, Dexter, Col	143	454	72	136	18		13	53	68	128	12	5	.389	.474	.300
14.	Ramirez, Aramis, Mil	149 157	570	92	171	50 36	3	27 27	105	44	82 132	9	2	.360	.540	.300
<u>15.</u> 16.	Holliday, Matt, StL Freese, David, StL	157	<u>599</u> 501	<u>95</u> 70	<u>177</u> 147	25	1	20	<u>102</u> 79	75 57	132	3	3	.379 .372	.497 .467	.295
17.	Desmond, Ian, Wsh	130	513	70	147	33	2	20	73	30	113	21	6	.372	.407	.293
18.	Murphy, Daniel, NYM	156	571	62	166	40	3	6	65	36	82	10	2	.332	.403	.292
19.	Altuve, Jose, Hou	147	576	80	167	34	4	7	37	40	74	33	11	.340	.399	.290
20.	Pagan, Angel, SF	154	605	95	174	38	15	8	56	48	97	29	7	.338	.440	.288
21.	Aoki, Norichika, Mil	151	520	81	150	37	4	10	50	43	55	30	8	.355	.433	.288
22.	Reyes, Jose, Mia	160	642	86	184	37	12	11	57	63	56	40	11	.347	.433	.287
23.	Headley, Chase, SD	161	604	95	173	31	2	31	115	86	157	17	6	.376	.498	.286
24.	Montero, Miguel, Ari	141	486	65	139	25	2	15	88	73	130	0	0	.391	.438	.286
25.	Goldschmidt, Paul, Ari	145	514	82	147	43	1	20	82	60	130	18	3	.359	.490	.286
26.	Ethier, Andre, LAD	149	556	79	158	36	1	20	89	50	124	2	2	.351	.460	.284
27.	Castro, Starlin, ChC	162	646	78	183	29	12	14	78	36	100	25	13	.323	.430	.283
28.	Zimmerman, Ryan, Wsh	145	578	93	163	36	1	25	95	57	116	5	2	.346	.478	.282
29.	Phillips, Brandon, Cin Johnson, Chris, Hou/Ari	147	580	86	163	30	1	18	77	28	79	15	2	.321	.429	.281
<u>30.</u> 31.	Upton, Justin, Ari	<u>136</u> 150	<u>488</u> 554	48 107	<u>137</u> 155	28 24	5	<u>15</u> 17	<u>76</u> 67	<u>31</u> 63	132 121	5 18	8	.326	.451 .430	.281
32.	Walker, Neil, Pit	129	472	62	132	24	0	14	69	47	104	7	5	.342	.430	.280
33.	Jones, Garrett, Pit	145	475	68	130	28	3	27	86	33	103	2	0	.342	.516	.200
34.	Bourn, Michael, Atl	155	624	96	171	26	10	9	57	70	155	42	13	.348	.391	.274
35.	Alonso, Yonder, SD	155	549	47	150	39	0	9	62	62	101	3	0	.348	.393	.273
36.	LaRoche, Adam, Wsh	154	571	76	155	35	1	33	100	67	138	1	1	.343	.510	.271
37.	Ellis, A.J., LAD	133	423	44	114	20	1	13	52	65	107	0	0	.373	.414	.270
38.	Hart, Corey, Mil	149	562	91	152	35	4	30	83	44	151	5	0	.334	.507	.270
39.	Harper, Bryce, Wsh	139	533	98	144	26	9	22	59	56	120	18	6	.340	.477	.270
40.	Beltran, Carlos, StL	151	547	83	147	26	1	32	97	65	124	13	6	.346	.495	.269
41.	Heyward, Jason, Atl	158	587	93	158	30	6	27	82	58	152	21	8	.335	.479	.269
42.	Furcal, Rafael, StL	121	477	69	126	18	3	5	49	44	57	12	4	.325	.346	.264
43.	Lee, Carlos, Hou/Mia	147	550	53	145	27	<u>1</u> 8	9	77	58	49	3	0	.332	.365	.264
<u>44.</u> 45.	DeJesus, David, ChC Soriano, Alfonso, ChC	148 151	506 561	76 68	133 147	28 33	2	9 32	50 108	<u>61</u> 44	89 153	6	8	.350 .322	.403	.263
45.	Freeman, Freddie, Atl	151	540	91	147	33	2	23	94	64	129	2	0	.322	.499	.262
47.	Ramirez, Hanley, Mia/LAD	157	604	79	155	29	4	23	92	54	132	21	7	.322	.437	.257
48.	Victorino, Shane, Phi/LAD	154	595	72	152	29	7	11	55	53	80	39	6	.321	.383	.255
49.	Barney, Darwin, ChC	156	548	73	139	26	4	7	44	33	58	6	1	.299	.354	.254
50.	Kubel, Jason, Ari	141	506	75	128	30	4	30	90	57	151	1	1	.327	.506	.253
51.	Pence, Hunter, Phi/SF	160	617	87	156	26	4	24	104	56	145	5	2	.319	.425	.253
52.	Bruce, Jay, Cin	155	560	89	141	35	5	34	99	62	155	9	3	.327	.514	.252
53.	Rollins, Jimmy, Phi	156	632	102	158	33	5	23	68	62	96	30	5	.316	.427	.250
54.	Espinosa, Danny, Wsh	160	594	82	147	37	2	17	56	46	189	20	6	.315	.402	.247
55.	Cozart, Zack, Cin	138	561	72	138	33	4	15	35	31	113	4	0	.288	.399	.246
56.	Alvarez, Pedro, Pit	149	525	64	128	25	1	30	85	57	180	1	0	.317	.467	.244
57.	Maybin, Cameron, SD	147	507	67	123	20	5	8	45	44	110	26	7	.306	.349	.243
58.	Weeks, Rickie, Mil	157	588	85	135	29	4	21	63	<u>74</u>	169	16	3	.328	.400	.230
<u>59.</u> 60.	Davis, Ike, NYM Uggla, Dan, Atl	156 154	519 523	66 86	118 115	26 29	0	32 19	90 78	61 94	141 168	0 4	2	.308 .348	.462 .384	.227
61.	Stubbs, Drew, Cin	136	493	75	105	13	2	19	40	42	166	30	7	.340	.333	.220
01.	010000, 01011, 0111	100	-00	10	100	10	2	17	-10	74	100	00	1	.411	.000	.210



		Runs
1.	Braun, Ryan, Mil	108
2.	Upton, Justin, Ari	107
-	McCutchen, Andrew, Pit	107
4.	Rollins, Jimmy, Phi	102
5.	Harper, Bryce, Wsh	98
6.	Bourn, Michael, Atl	96
7.	Holliday, Matt, StL	95
-	Headley, Chase, SD	95
-	Pagan, Angel, SF	95
10.	Heyward, Jason, Atl	93
-	Hill, Aaron, Ari	93
-	Zimmerman, Ryan, Wsh	93
13.	Ramirez, Aramis, Mil	92
14.	Freeman, Freddie, Atl	91
-	Hart, Corey, Mil	91
-	Wright, David, NYM	91
17.	Gonzalez, Carlos, Col	89
-	Bruce, Jay, Cin	89
19.	Scutaro, Marco, Col/SF	87
-	Pence, Hunter, Phi/SF	87
21.	Phillips, Brandon, Cin	86
-	Uggla, Dan, Atl	86
-	Reyes, Jose, Mia	86
24.	Weeks, Rickie, Mil	85
25.	Cabrera, Melky, SF	84
26.	Beltran, Carlos, StL	83
27.	Goldschmidt, Paul, Ari	82
-	Espinosa, Danny, Wsh	82
29.	Aoki, Norichika, Mil	81
-	Prado, Martin, Atl	81
31.	Altuve, Jose, Hou	80
32.	Ramirez, Hanley, Mia/LAD	79
-	Ethier, Andre, LAD	79
34.	Posey, Buster, SF	78
-	Castro, Starlin, ChC	78

Runs

1.

2. 3.

-7.

8.

19.

-

-24.

25.

-

-

29.

-

7.

-

-

16.

1.

4. 5.

-10.

11.

-

McCutchen, Andrew, Pit

Scutaro, Marco, Col/SF

Braun, Ryan, Mil

4. Prado, Martin, Atl

5. Reyes, Jose, Mia

Hill, Aaron, Ari

10. Holliday, Matt, StL

11. Pagan, Angel, SF

12. Headley, Chase, SD

13. Ramirez, Aramis, Mil

15. Altuve, Jose, Hou

16. Murphy, Daniel, NYM

17. Phillips, Brandon, Cin

Molina, Yadier, StL

Cabrera, Melky, SF

Ethier, Andre, LAD

Heyward, Jason, Atl

Gonzalez, Carlos, Col

Pence, Hunter, Phi/SF

LaRoche, Adam, Wsh

Victorino, Shane, Phi/LAD

21. Rollins, Jimmy, Phi

26. Upton, Justin, Ari Ramirez, Hanley, Mia/LAD

Hart, Corey, Mil

31. Aoki, Norichika, Mil

34. Beltran, Carlos, StL

1. Cabrera, Everth, SD

2. Bourn, Michael, Atl

5. Gomez, Carlos, Mil

Pierre, Juan, Phi

Altuve, Jose, Hou

9. Campana, Tony, ChC

Braun, Ryan, Mil

Stubbs, Drew, Cin

Aoki, Norichika, Mil

Schafer, Jordan, Hou

17. Maybin, Cameron, SD

19. Castro, Starlin, ChC

Uggla, Dan, Atl

Votto, Joey, Cin

3. Headley, Chase, SD

Wright, David, NYM

Holliday, Matt, StL

6. Weeks, Rickie, Mil

8. Bourn, Michael, Atl

7. Montero, Miguel, Ari

Posey, Buster, SF

Fowler, Dexter, Col

Beltran, Carlos, StL

12. LaRoche, Adam, Wsh

13. Ellis, A.J., LAD

McCutchen, Andrew, Pit

20. Venable, Will, SD

Blanco, Gregor, SF

15. Pagan, Angel, SF

Rollins, Jimmy, Phi

Bonifacio, Emilio, Mia

8. Gordon, Dee, LAD

3. Reyes, Jose, Mia

Alonso, Yonder, SD

Desmond, Ian, Wsh

Pacheco, Jordan, Col

4. Victorino, Shane, Phi/LAD

Zimmerman, Ryan, Wsh

Bourn, Michael, Atl

Castro, Starlin, ChC

Wright, David, NYM

Posey, Buster, SF

		Runs Battes In
_1.	Headley, Chase, SD	115
2.	Braun, Ryan, Mil	112
3.	Soriano, Alfonso, ChC	108
4.	Ramirez, Aramis, Mil	105
5.	Pence, Hunter, Phi/SF	104
6.	Posey, Buster, SF	103
7.	Holliday, Matt, StL	102
8.	LaRoche, Adam, Wsh	100
9.	Bruce, Jay, Cin	99
10.	Beltran, Carlos, StL	97
11.	McCutchen, Andrew, Pit	96
12.	Zimmerman, Ryan, Wsh	95
13.	Freeman, Freddie, Atl	94
14.	Wright, David, NYM	93
15.	Craig, Allen, StL	92
-	Ramirez, Hanley, Mia/LAD	92
17.	Davis, Ike, NYM	90
-	Kubel, Jason, Ari	90
19.	Ethier, Andre, LAD	89
20.	Montero, Miguel, Ari	88
21.	Jones, Garrett, Pit	86
-	Stanton, Giancarlo, Mia	86
23.	Alvarez, Pedro, Pit	85
-	Hill, Aaron, Ari	85
-	Gonzalez, Carlos, Col	85
26.	Hart, Corey, Mil	83
27.	Goldschmidt, Paul, Ari	82
-	Heyward, Jason, Atl	82
29.	Ludwick, Ryan, Cin	80
30.	Freese, David, StL	79
31.	Uggla, Dan, Atl	78
-	Castro, Starlin, ChC	78
33.	Lee, Carlos, Hou/Mia	77
-	Phillips, Brandon, Cin	77
35.	Johnson, Chris, Hou/Ari	76

		Doubles
1.	Ramirez, Aramis, Mil	50
2.	Votto, Joey, Cin	44
-	Hill, Aaron, Ari	44
4.	Goldschmidt, Paul, Ari	43
5.	Prado, Martin, Atl	42
6.	Wright, David, NYM	41
7.	Murphy, Daniel, NYM	40
8.	Alonso, Yonder, SD	39
-	Posey, Buster, SF	39
10.	Pagan, Angel, SF	38
11.	Espinosa, Danny, Wsh	37
-	Aoki, Norichika, Mil	37
-	Reyes, Jose, Mia	37
14.	Zimmerman, Ryan, Wsh	36
-	Braun, Ryan, Mil	36
-	Holliday, Matt, StL	36
-	Ethier, Andre, LAD	36
18.	Bruce, Jay, Cin	35
-	Hart, Corey, Mil	35
-	Craig, Allen, StL	35
-	LaRoche, Adam, Wsh	35
		Triples
1.	Pagan, Angel, SF	15
2.	Castro, Starlin, ChC	12
-	Reyes, Jose, Mia	12
4.	Fowler, Dexter, Col	11
5.	Colvin, Tyler, Col	10
-	Cabrera, Melky, SF	10
-	Bourn, Michael, Atl	10
8.	Harper, Bryce, Wsh	9

9. DeJesus, David, ChC

Venable, Will, SD

11. Descalso, Daniel, StL

Hits

194

191

190

186

184

184

183

178

178

177

174

173

171

171

167

166

163

163

159

159

158

158

158

157

156 155

155

155

152

152

150

150

150

147

147

44

42

40

39

37

37

33

32

30

30

30 30

30

30

29

27

26

26

25

24 Base on Balls

94

94

86 81

75

74

73

70

70

69

68

67

65

65

Stolen Bases

	Descalso, Daniel, StL	1
-	Presley, Alex, Pit	7
-	Torres, Andres, NYM	7
		_
-		ase Percentage
1.	Posey, Buster, SF	.408
2.	McCutchen, Andrew, Pit	.400
3.	Montero, Miguel, Ari	.391
4.	Braun, Ryan, Mil	.391
5.	Wright, David, NYM	.391
6.	,,	.389
7.		.379
8.	Headley, Chase, SD	.376
9.	Molina, Yadier, StL	.373
10.	Jay, Jon, StL	.373
11.	Ellis, A.J., LAD	.373
12.	Freese, David, StL	.372
13.	Gonzalez, Carlos, Col	.371
14.	Hill, Aaron, Ari	.360
15.	Ramirez, Aramis, Mil	.360
16.	Prado, Martin, Atl	.359
17.	Goldschmidt, Paul, Ari	.359
18.	Upton, Justin, Ari	.355
19.	Aoki, Norichika, Mil	.355
20.	Craig, Allen, StL	.354
21.	Ethier, Andre, LAD	.351
22.	DeJesus, David, ChC	.350
23.	Uggla, Dan, Atl	.348
24.	Alonso, Yonder, SD	.348
25.	Bourn, Michael, Atl	.348
26.	Scutaro, Marco, Col/SF	.348
27.	Reyes, Jose, Mia	.347
28.		.346
29.	Zimmerman, Ryan, Wsh	.346
30.	LaRoche, Adam, Wsh	.343
31.		.342
32.		.341
	Freeman, Freddie, Atl	.340
	Harper, Bryce, Wsh	.340
35.		.340

2012 Leaders

Home Runs

1.	Braun, Ryan, Mil	41
2.	Stanton, Giancarlo, Mia	37
3.	Bruce, Jay, Cin	34
4.	LaRoche, Adam, Wsh	33
5.	Soriano, Alfonso, ChC	32
-	Beltran, Carlos, StL	32
-	Davis, Ike, NYM	32
8.	McCutchen, Andrew, Pit	31
-	Headley, Chase, SD	31
10.	Hart, Corey, Mil	30
-	Kubel, Jason, Ari	30
-	Alvarez, Pedro, Pit	30
13.	Rosario, Wilin, Col	28
14.	Ramirez, Aramis, Mil	27
-	Heyward, Jason, Atl	27
-	Holliday, Matt, StL	27
-	Jones, Garrett, Pit	27
18.	Ludwick, Ryan, Cin	26
-	Hill, Aaron, Ari	26
20.	Zimmerman, Ryan, Wsh	25
-	Desmond, Ian, Wsh	25
22.	Ramirez, Hanley, Mia/LAD	24
-	Pence, Hunter, Phi/SF	24
-	Posey, Buster, SF	24
25.	Freeman, Freddie, Atl	23
-	Rollins, Jimmy, Phi	23
-	Kemp, Matt, LAD	23
28.	Craig, Allen, StL	22
-	Molina, Yadier, StL	22
-	Gonzalez, Carlos, Col	22
-	Harper, Bryce, Wsh	22
32.	Weeks, Rickie, Mil	21
-	Wright, David, NYM	21
34.	McCann, Brian, Atl	20
-	Freese, David, StL	20

(min. 502 PA)	Slugging Percentage
1. Braun, Ryan, Mil	.595
2. McCutchen, Andrew,	Pit .553
3. Posey, Buster, SF	.549
4. Ramirez, Aramis, Mil	.540
5. Craig, Allen, StL	.522
6. Hill, Aaron, Ari	.522
7. Jones, Garrett, Pit	.516
8. Bruce, Jay, Cin	.514
9. Desmond, Ian, Wsh	.511
10. LaRoche, Adam, Wsh	n .510
11. Gonzalez, Carlos, Co	I .510
12. Hart, Corey, Mil	.507
13. Kubel, Jason, Ari	.506
14. Molina, Yadier, StL	.501
15. Soriano, Alfonso, ChC	.499
16. Headley, Chase, SD	.498
17. Holliday, Matt, StL	.497
18. Beltran, Carlos, StL	.495
19. Wright, David, NYM	.492
20. Goldschmidt, Paul, Ar	ri .490
21. Heyward, Jason, Atl	.479
22. Zimmerman, Ryan, W	/sh .478
23. Harper, Bryce, Wsh	.477
24. Fowler, Dexter, Col	.474
25. Freese, David, StL	.467
26. Alvarez, Pedro, Pit	.467
27. Davis, Ike, NYM	.462
28. Ethier, Andre, LAD	.460
29. Freeman, Freddie, Atl	.456
30. Johnson, Chris, Hou//	Ari .451
31. Pagan, Angel, SF	.440
32. Prado, Martin, Atl	.438
33. Montero, Miguel, Ari	.438
34. Ramirez, Hanley, Mia	/LAD .437
35. Aoki, Norichika, Mil	.433





8

8

7

Bit Desc Desc <thd< th=""><th></th><th></th><th></th><th></th><th></th><th></th><th></th><th></th><th></th><th></th><th></th><th></th><th></th><th></th><th></th><th></th></thd<>																
2 Varee, vold. 17 8 33 33 6 1 28 10 <	Rk. Name, 2012 team	W		G	GS	CG	Sho	IP	H	R	ER	HR	BB	SO	ERA	WHIP
3. 3. 3. 2. 9.<																
4. Sele. ON: 17 8. 20 20 1 0 120 120 10						-										
B. Matcase, rels, Sea 13 9 33 93 93 92 84 70 74 76 74 76 74 76 74 76 74 76 74 76 74 76 75 <td></td>																
6. Markov, Nam. The Tar. 10 0 0 0 177 105 60 10 25 90 324 320 125 8. Markov, Mar. 10 11 32 32 2 221 200 88 10 25 45 107 324 171 10. Parkov, Mar. 10 12 32 2 12 100 88 88 10 25 45 107 110 88 88 101 32 45 101 <td></td>																
International late 18 11 22 24 2 2131 210 28 78 22 88 88 28 78 28 78 <th78< th=""> 78 78 78<td></td><td></td><td></td><td></td><td></td><td></td><td></td><td></td><td></td><td></td><td></td><td></td><td></td><td></td><td></td><td></td></th78<>																
8. 6. 6. 6. 6. 7. 7.0 <th7.0< th=""> <th7.0< th=""> <th7.0< th=""></th7.0<></th7.0<></th7.0<>																
9. Particle SUMY 11 12 32 4 1 19 19 62 22 40 19 33 14 11 Perke Jance Con 13 8 28 28 2 0 181 184 71 73 18 14 24 14 24 14 24 14 24 14 24 14 24 14 24 14 24 14 24 14 24 14 24 14 24 14 24 14 24 14 24 14 24 14 24 14 24 24 14 24 24 14 24 24 14<	7. Harrison, Matt, Tex															
10.Shader, Jack Calv156787878797170707	8. Kuroda, Hiroki, NYY			33			2	219.2	205	86	81		51	167	3.32	1.17
IP Network, Name Test Part	9. Peavy, Jake, CWS	11	12	32	32	4	1	219	191	88	82	27	49	194	3.37	1.10
12 Sheard, Samo, B 15 10 23 33 3 2 222 208 103 89 79 21 324 124 4. Scheer, Man, Deh 16 7 32 22 0 0 1972 17 62 73 24 85 324 124 124 4. Scheer, Man, Deh 16 0 93 33 0 0 196 26 93 93 93 134 13 13 0 0 196 93 93 93 14 13 33 3 2 0 121 134 33 3 2 0 14 13 33 3 0 16 16 16 10 13 33 3 0 0 184 93 34 43 15 16 16 16 10 16 16 16 10 16 16 16 10 16 16 16 16 16 16 16 16 16 16 <	10. Sabathia, CC, NYY	15	6	28	28	2	0	200	184	89	75	22	44	197	3.38	1.14
ID Borney Sont, Me 16 7 32 72 7 1 1 177 18 17 31 90 354 12 15. Mere, Darre, Oak 31 0 31 31 1 0 10 21 344 12 344 12 344 12 344 12 344 12 344 12 344 12 344 12 344 13 34 0 0 11 148 35 14 14 35 14 14 35 14 14 35 14 14 35 14 14 35 14 36 14 36 14 36 14 36 14 36 14 36 14 36 14 36 14 36 14 36 14 36 14 36 14 36 14 36 14 36 14 14 36 16	11. Parker, Jarrod, Oak	13	8	29	29	0	0	181.1	166	71	70	11	63	140	3.47	1.26
14. Sec. Name, Name, Cat. 16 7 22 23 23 23 23 23 24 23 24 25 26 25 25 26 25 25 26 25 26 26 25 26 <t< td=""><td>12. Shields, James, TB</td><td>15</td><td>10</td><td>33</td><td>33</td><td>3</td><td>2</td><td>227.2</td><td>208</td><td>103</td><td>89</td><td>25</td><td>58</td><td>223</td><td>3.52</td><td>1.17</td></t<>	12. Shields, James, TB	15	10	33	33	3	2	227.2	208	103	89	25	58	223	3.52	1.17
15. More, Neum, Conte, Toma O 10 31 31 1 0 1000	13. Diamond, Scott, Min	12	9	27	27	1	1	173	184	76	68	17	31	90	3.54	1.24
In In 11 11 31 31 0 0 17.1 188 85 75 88 175 38 13 13 IN Values, C.J. (AA) 13 13 32 2 0 0 171 38 18 175 38 13 14 IS Same 14 13 33 2 0 0 11 18 88 73 175 38 14 187 187 188 187 18 188 18 18 187 18 188 18 187 187 184 187 187 184 187 187 184 187 187 184 187 187 188 187 187 188 187 187 184 187 187 184 187 187 184 187 187 184 187 187 184 187 187 184 183 187 </td <td>14. Scherzer, Max, Det</td> <td>16</td> <td>7</td> <td>32</td> <td>32</td> <td>0</td> <td>0</td> <td>187.2</td> <td>179</td> <td>82</td> <td>78</td> <td>23</td> <td>60</td> <td>231</td> <td>3.74</td> <td>1.27</td>	14. Scherzer, Max, Det	16	7	32	32	0	0	187.2	179	82	78	23	60	231	3.74	1.27
T. Marko, C.J., A.M. 19 91 97 388 14 11 33 33 2 0 201 18 110 126 88 93 15 55 14 38 18 18 19 Derkeh, My, Fau 16 9 29 0 0 1911 168 88 28 27 154 43 12 142 130 12 140 161 166 161 166 161 166 161 166 161 166 161 166 161 166 161 166 161 166 161 166 161 166 161 166 161 166 161 166 161 166 161 166 166 167 166 167 168 168 28 64 163 163 131 11 166 161 161 161 161 161 161 161 161 161	15. Milone, Tommy, Oak	13	10	31	31	1	0	190	207	90	79	24	36	137	3.74	1.28
16. Unspreck, Norgo 16 19 20 27.1 201 34.4 34.5 55. 41.1 33.6 18 20. Derok, Ny, We Yn, Ba' 12 11 132 32 0 0.1 112 138 37 48 57 44.4 402 128 21. Hugges, Pint, NY 16 13 22 22 10 111 138 111 <td>16. Moore, Matt, TB</td> <td>11</td> <td>11</td> <td>31</td> <td>31</td> <td>0</td> <td>0</td> <td>177.1</td> <td>158</td> <td>85</td> <td>75</td> <td>18</td> <td>81</td> <td>175</td> <td>3.81</td> <td>1.35</td>	16. Moore, Matt, TB	11	11	31	31	0	0	177.1	158	85	75	18	81	175	3.81	1.35
16. Unspreck, Norgo 16 19 20 27.1 201 34.4 34.5 55. 41.1 33.6 18 20. Derok, Ny, We Yn, Ba' 12 11 132 32 0 0.1 112 138 37 48 57 44.4 402 128 21. Hugges, Pint, NY 16 13 22 22 10 111 138 111 <td>17. Wilson, C.J., LAA</td> <td>13</td> <td>10</td> <td>34</td> <td>34</td> <td>0</td> <td>0</td> <td>202.1</td> <td>181</td> <td>102</td> <td>86</td> <td>19</td> <td>91</td> <td>173</td> <td>3.83</td> <td>1.34</td>	17. Wilson, C.J., LAA	13	10	34	34	0	0	202.1	181	102	86	19	91	173	3.83	1.34
10. Deriv Market, Yu, Ten. 16 9 20 0 0 101.1 188 89 88 12 14 22 12 11 182 188 97 88 29 35 45 423 126 21. Nagkes, Pill, NYY 16 13 32 22 1 191.1 188 181				33		2	0				93					
D. Own, We-Yn, Bal 12 1 32 32 1 0 1922 188 87 88 29 57 54. 4.02 128 21. Magkes, PLNYY 16 13 22 1 0 156 161 161 161 84 80 22 0 44 176 184 84 80 22 0 44 176 181 187 187 185 28 34 122 143 122 123 31 0 0 176 197 198 197 183 184 180 122 183 180 183 124 433 124 433 133 10 0 191 193 180 191 193 180 191 193 193 193 193 193 193 193 193 193 193 193 193 193 193 193 193 193 193 193 <th< td=""><td></td><td></td><td></td><td></td><td></td><td></td><td></td><td></td><td></td><td></td><td></td><td></td><td></td><td></td><td></td><td></td></th<>																
21. Horspan Full, NY 16 10 30 23 3 0 191.1 198 101 90 36 46 162 423 142 23. Rong, Gain, CNS 12 11 29 28 0 0 168 168 84 30 22 63 44 442 133 24. Rong, Dain, LAA 12 13 31 0 0 178 128 187 134 84 10 126 13 31 0 0 178 128 121 134 13 1 1 128 128 134 121 121 121 121 121 121 121 121 121 121 134 14 14 144 14 144 144 141 117 118 110 116 116 116 116 116 116 116 116 116 117 116 116 116 116 116 116 116 116 116 116 116 116 116 116 <																
21. Mechany, Link AC 8 10 30 25 0 0 168 168 168 48 80 24 433 142 433 133 24. Inson, Conv, CNS 12 11 29 2 1 118 167 168																
21. Perof. Cann. C/NS 12 11 29 29 0 0 108 696 68 22 63 144 24 33 32 28. Jourding, Cann. C/MS 11 6 29 29 2 1 197 190 65 68 33 44 43 33 28. Londer, Cann. C/MS 91 12 21 31 01 176.1 126 101 64 107 4.58 1.58 27. Felding, Deval., Time 9 14 31 31 1 1 177.1 110 25 68 164 4.82 1.45 28. Lender, Jon., Deval., Time 9 14 31 31 1 1 117.1 110 25 68 163 4.43 1.45 1.36 1.36 1.35 1.35 31. Mean, Dar., Dar.																
24. Here, Dan, LAA. 12 13 30 30 1 1 176.2 190 95 28 28 14 12 433 133 132 26. Burback, Rok, Det 10 12 21 31 0 0 1751 162 100 91 25 144 107 448 132 28. burback, Rok, Det 12 7 29 27 0 0 1751 162 100 91 44 142 142 142 142 143 131 1 1 171 174 100 152 568 153 502 147 30. Menk, AnN/Y 12 28 88 0 0 171 174 163 133 47 140 35 502 157 157 157 30. Gan and ang																
25. Burchlay, Glag, Bola 11 8 29 29 2 1 1891 107 110 96 25. 64 128 45. 133 27. Ioland, Darek, Tex 12 17 292 27 0 0 175.1 162 100 91 32 52 145 45.7 123 28. Leister, And Bos 9 144 33 33 1 1 187.1 216 101 129 54 78 45.8 144 28. Netreez, Hendersch, Tor 11 15 34 31 0 101 194 10 18 88 153 45.8 144 53.7 147 38. Other, Nam, NY 12 8 8 13 33 31 0 191 192 191 192 192 18 83 64 164 53.7 157 38. Chen, Pant, Pant																
Declay Rok, Det 10 12 31 31 0 0 175.1 226 101 90 16 44 107 428 133 28. Leint, On, Bos 9 14 33 33 3 0 255.1 216 110 101 25 68 196 482 138 28. Jeanes, Peneton, Dr 9 14 33 31 1 1 187.1 126 110 101 29 54 145 145 30. Master, Andres, Data 9 17 31 31 0 0 1162 190 102 39 61 33 54.0 147 148 54.0 147 143 54.0 147 149 54.0 147 143 54.0 147 143 142 147 144 151 142 147 144 143 142 147 144 142 147 147 143																
27. Jondy Derek, Tex 12 7 29 27 0 0 1751 162 100 91 32 52 146 4.87 1.22 28. Javare, Henderson, Tor 9 14 31 31 1 1 107.1 126 11 116 26 4.87 78 4.85 1.44 29. Average, Honderson, Tor 9 14 31 31 1 107.1 194 10 15 28 4.85 1.55 50.2 1.4 148 88 4.85 1.43 1.4 144 34 0 0 107.1 194 10 95 28 56 153 50.2 1.47 1.33 Stratage, Kork 1.33 51.6 1.27 1.33 Stratage, Kork 1.31 0.1 1.16 116 106 25 95 1.43 50.6 1.67 1.44 57.3 1.42 1.43 1.43 1.41 1.33 1.17 1.57 1.57 1.67 1.66 0.56 1.44 1.43 1.42<																
21. Less 9 14 33 33 30 9 205.1 216 110 101 25 66 166 48.2 1.38 30. Materian, Justin, Olia 11 15 34 31 1 171 187.1 216 110 101 29 54 65 54.2 147 30. Materian, Justin, Olia 11 14 34 34 0 0 191.2 215 114 108 33 47 140 50.7 137 33. Sandara, Front, JAA 9 13 20 0 176.2 190 116 128 28 61 213 5.4 5.4 5.4 5.4 5.4 5.4 5.4 5.4 5.4 5.4 5.4 5.4 16.4 5.7 16.7 10.6 25 16.3 14.2 128 16.4 5.4 14.2 18.5 5.6 16.8 16.6 22.8 16.6 12.8 16.6 12.8 16.6 12.8 16.6 12.8 16.6 <td></td>																
29. Mare, Henderson, Torv 9 14 31 31 1 1 187.1 216 100 101 28 54 79 485 144 31. Mare, Hann, Marn, MY 12 8 28 0 0 171 194 100 55 28 56 133 502 1.47 33. Santas, Evon, LAA 9 13 30 00 1 1 178 166 109 102 38 61 133 516 127 33. Attimume, Undalo, Cin 9 14 32 32 1 0 116 190 102 61 644 57.1 147 36. Broard, Ricky, Tor 9 14 32 32 2 1 191 192 116 102 116 120 160 120 116 103 31 15 52 0.60 0.75 133 15 52 0.60 </td <td></td>																
30. Masteron, Justin, Cla 11 15 34 34 1 0 206.1 212 113 18 88 195 463 144 31.<						-										
31. Nax, han, NY 12 8 28 0 0 170.1 194 100 95 28 56 153 502 1.47 33. Sattrana, Exn., LAA 9 13 30. 30. 1 1 178 165 108 102 33 516 1.57 33. Sattrana, Exn., LAA 9 13 30. 0 1 178 165 109 102 39 61 133 5.40 1.61 35. Hochwar, Lake, KC 8 16 22 22 2 1 181 199 122 116 21 155 57 1.67 0.60 0.66 157 31 13 12 117 156 0.60 0.66 157 31 13 13 13 13 13 13 13 14 6.00 0.66 157 31 14 14 14 14 14 14 14 14 14 14 14 14 14 14 14 14 1	· · · · · · · · · · · · · · · · · · ·															
32 Chen, Bruoz, KC 11 14 94 94 9 0 91 20 91 17 165 100 102 33 47 140 51 17 34. Jamaras, Ebado, Cie 9 17 31 31 0 0 176 116 106 25 55 143 540 141 36. Horbmar, Linko, KC 8 16 32 22 1 181 182 122 116 21 105 124 577 167 144 33 31 12 31 13 13 12 31 177 167 0 48 742 43 9 5 2 15 76 0.06 48 742 13 13 31 12 31 13 31 12 31 13 31 15 16 0.0 0 0 0 14 731 42 18 0 0 0 0 0 0 0 167 137 16 18				-												
33. Statuse, Ervin, LAA 9 13 30. 30. 1 11 178 166 106 25 95 143 540 1151 35. Horepart, Lide, KC 8 16 32 32 2 1 1851 2122 116 21 1105 152 577 157 B6. Rome, 2h2 Leam W L G GS Sv IP H R ER HR B8 SO EFA WHP Rt. Rome, 2h2 Leam W L G GS Sv IP H R ER HR B8 SO EFA WHP Rt. Rome, 2h2 Leam Ø 0 0.51 1.31 13. 13. 15 52 2.06 0.00 0.51 13. 13. 15 52 2.06 0.00 0.78 13. 14. 27. 14. 27. 15.07 0.00 0.78 13. 13. 31. 15.01 15.0 16.05 0.00 17. 14.01																
34. Janacz, Ubako, Cio 9 17 31 31 0 0 17E.2 190 116 106 25 95 143 5.40 1.14 36. homero, Ridy, Yor 9 14 32 32 1 0 181 190 116 21 116 21 124 5.77 1.87 Bb. Namero, Ridy, Yor 9 14 32 32 1 0 181 190 14 16 124 5.77 1.87 Bb. Algo, Baka, TB 2 2 76 0 48 74.2 9 5 2 15 76 0.00 0.78 3. Oteley, Daramo, Taka, TB 3 4 62 0 65 15 33 13 3 15 52 2 16 32 17 42 27 0.60 0.65 16 15 18 0.60 0.60 17 17 6<				-		-									5.07	
Sb. Hochwar, Luke, KC 8 16 32 32 2 1 185.1 199 122 116 27 61 144 5/33 1.42 Bb. Rome, Rokity, for imitumi 12 antip pathed 9 14 32 32 1 0 181 199 122 116 21 116 124 5.77 1.67 Rk. Name, 2012 taam W L G GS Sv IP H R ER HR B8 SO ERA WHIP 1. Rodhe, Smando, TB 2 2 76 0.48 742 43 9 5 2 15 0.07. <td>33. Santana, Ervin, LAA</td> <td></td> <td></td> <td>30</td> <td>30</td> <td></td> <td></td> <td></td> <td>165</td> <td>109</td> <td>102</td> <td></td> <td></td> <td>133</td> <td>5.16</td> <td>1.27</td>	33. Santana, Ervin, LAA			30	30				165	109	102			133	5.16	1.27
36. Benero, Ricy, Yar 9 14 32 32. 1 0 181 198 122 116 21 106 124 5.77 1.87 Rk. Name, 2012 team W L G CS Sv IP H R ER HR B8 SO ERA WHIP 1. Rodney, Farmando, TB 2 2 7.6 0 48 7.42 3 9 5 2 115 7.6 0.60 0.78 3. Olker, Darran, Tor 3 4 62 0 2 65.1 33 113 3 3 15 52 2.06 10.2 10.4 2.7 0.41 21 115 5 16 53 2.18 0.92 10.4 2.28 1.02 10.5 0.94 10.5 116 3 2.4 49 12.28 10.1 13 0.92 10.92 10.92 10.92 10.92 10.92 10.92 10.92 10.92 10.9 10.92 10.92 10.92 10.	34. Jimenez, Ubaldo, Cle	9	17	31	31	0	0	176.2	190	116	106	25	95	143	5.40	1.61
Immune 12 toming spikes) Immune	35. Hochevar, Luke, KC	8	16	32	32	2	1	185.1	202	127	118	27	61	144	5.73	1.42
Rk. Name, 2012 team W L G GS Sv IP H R ER HR BB SO ERA WHIP 1. Rodney, Farnando, TB 2 2 76 0 48 74.2 3 9 5 2 15 76 0.00 0.78 3. Olkey, Darmando, TB 5 2 66 0 2 56.2 43 13 13 3 15 52 2.06 10.2 4. Cook, Pano, Oak 6 2 71 0 14 7.1 42 15 5 16 55 2.16 0.92 1.02 <td>36. Romero, Ricky, Tor</td> <td>9</td> <td>14</td> <td>32</td> <td>32</td> <td>1</td> <td>0</td> <td>181</td> <td>198</td> <td>122</td> <td>116</td> <td>21</td> <td>105</td> <td>124</td> <td>5.77</td> <td>1.67</td>	36. Romero, Ricky, Tor	9	14	32	32	1	0	181	198	122	116	21	105	124	5.77	1.67
1. Redwy, Farmado, TB 2 2 76 0.00 0.78 2. McGee, Jake, TB 5 2 69 0 0 55 1 31 12 3 11 73 195 0.80 3. Olter, Daren, Tor 3 4 62 0 2 56.2 43 13 13 3 15 52 2.06 1.02 4. Code, Ryan, Oak 6 2 71 0 14 73.1 42 18 17 4 27 80 0.90 9.4 5. Burton, Jardan 7 1 69 0 42 67.2 55 21 16 3 23 47 22.26 11.7 8. ODay, Daren, Bal 7 1 69 0 0 67 49 17 17 6 14 69 22.86 11.9 10 Jossis, Made, TB 30 65 0 71.2 67 19 19 4 32 65 2.39 13.3 <	(minimum 162 innings pitched)															
2. McGan Jake, TB 5 2 69 0 0 55.1 33 13 12 3 11 73 195 0.80 3. Oliver, Daren, Tor 3 4 62 0 2 56.2 43 13 13 3 15 52 2.06 1.02 4. Cook, Ryan, Oak 6 2 71 0 14 73.1 42 18 17 4 27 60 0.99 0.94 5. Burton, Jared, Min 3 2 64 0 5 55 17 17 6 24 0.92 0.42 67.2 55 17 17 6 14 69 2.26 1.02 4.02 1.02 4.02 1.02 4.02 1.02 4.02 1.02 4.02 1.02 4.02 1.02 4.02 1.02 4.02 1.02 4.02 1.02 4.02 1.02 1.02 4.02 1.02 1.02 4.02 1.02 1.02 4.02 1.02 1.02 1	· · · · · · · · · · · · · · · · · · ·															
3. 0.18er, Daren, Tor 3 4 62 0 2 662, 2 43 13 13 13 14 73 14 73 14 73 14 73 14 73 14 73 14 73 14 74 27 80 209 0.94 6. Burton, Jared, Min 3 2 64 0 5 62 11 15 5 16 55 2.18 0.92 64 0 5 62 11 7 1 69 0 42 67.2 55 17 17 6 14 69 2.28 0.94 17 7 6 14 69 2.28 1.91 10 .056 0 0 7 19 19 4 32 65 2.39 1.3 1.12 17 18 19 2.43 1.69 1.22 1.91 1.0 .04 .0 0 5.2 15 5 1.2 1.9 1.3 1.2 1.91 1.0 .01 .01	· · · · ·		w	L	G	GS	Sv	IP	н	R	ER	HR	BB	so	ERA	WHIP
4. Cook, Ryan, Oak 6 2 71 0 14 731 42 18 17 4 27 80 209 0.94 5. Burton, Jared, Min 3 2 64 0 5 62 41 21 15 5 16 55 2.18 0.92 6. Ross, Robble, Tex 6 0 58 0 0 65 51 17 17 6 24 69 2.28 1.72 9. Oray, Daren, Bal 7 1 69 0 42 67.2 55 17 17 6 14 69 2.28 0.94 9. Harera, Kelvin, KC 4 3 76 0 3 84.1 79 24 22 4 21 77 2.26 1.93 1.38 10. Jones, Nate, CWS 8 0 65 0 71.1 67 19 14 32 65 2.29 1.38 1.09 1.24 1.02 1.8 1.02 1.8 <	Rk. Name, 2012 team															
4. Cook, Ryan, Oak 6 2 71 0 14 731 42 18 17 4 27 80 209 0.94 5. Burton, Jared, Min 3 2 64 0 5 62 41 21 15 5 16 55 2.18 0.92 6. Ross, Robble, Tex 6 0 58 0 0 65 51 17 17 6 24 69 2.28 1.72 9. Oray, Daren, Bal 7 1 69 0 42 67.2 55 17 17 6 14 69 2.28 0.94 9. Harera, Kelvin, KC 4 3 76 0 3 84.1 79 24 22 4 21 77 2.26 1.93 1.38 10. Jones, Nate, CWS 8 0 65 0 71.1 67 19 14 32 65 2.29 1.38 1.09 1.24 1.02 1.8 1.02 1.8 <	Rk.Name, 2012 team1.Rodney, Fernando, TB		2	2	76	0	48	74.2	43	9	5	2	15	76	0.60	0.78
S. Button, Jared, Min 3 2 64 0 5 62 41 21 15 5 16 55 21 10 3 23 47 222 120 6. Ross, Roble, Tax 6 0 56 0 65 55 21 16 3 23 47 222 120 7. Sorian, Rafael, NYY 2 1 69 0 67 49 17 17 6 14 69 228 0.94 9. Herrars, Kelvin, KC 4 3 76 0 3 841 19 24 24 21 77 228 0.94 10. Jones, Nate, CWS 8 0 65 0 71.1 48 20 19 5 2.9 87 2.43 10.9 13. Crain, Jesse, CWS 2 3 51 0 48 29 14 13 5 23 60 2.44 108 14. Stop, Forto, Bal 5 1 63	Rk. Name, 2012 team 1. Rodney, Fernando, TB 2. McGee, Jake, TB		2 5	2	76 69	0	48 0	74.2 55.1	43 33	9 13	5 12	2 3	15 11	76 73	0.60 1.95	0.78 0.80
6. Ross, Robbia, Tex. 6. 0 58 0 0 65 55 21 16 3 23 47 222 120 7. Soriano, Rafael, NYY 2 1 69 0 67.2 55 17 17 6 24 69 228 117 8. ODay, Darren, Bal 7 1 69 0 67.2 55 17 17 6 14 69 228 149 9. Herrera, Kelvin, KC 4 3 76 0 3 84.1 79 24 22 4 21 77 2.38 1.38 10. Jones, Nack, CWS 8 0 65 0 71.1 48 20 19 5 29 87 2.43 1.02 12. Patton, Troy, Bal 1 0 54 0 0 55 21 13 5 23 6.0 2.44 1.02 1.02 1.02 1.02 1.02 1.02 1.02 1.02 1.02 1.02 </td <td>Rk. Name, 2012 team 1. Rodney, Fernando, TB 2. McGee, Jake, TB 3. Oliver, Darren, Tor</td> <td></td> <td>2 5 3</td> <td>2 2 4</td> <td>76 69 62</td> <td>0 0 0</td> <td>48 0 2</td> <td>74.2 55.1 56.2</td> <td>43 33 43</td> <td>9 13 13</td> <td>5 12 13</td> <td>2 3 3</td> <td>15 11 15</td> <td>76 73 52</td> <td>0.60 1.95 2.06</td> <td>0.78 0.80 1.02</td>	Rk. Name, 2012 team 1. Rodney, Fernando, TB 2. McGee, Jake, TB 3. Oliver, Darren, Tor		2 5 3	2 2 4	76 69 62	0 0 0	48 0 2	74.2 55.1 56.2	43 33 43	9 13 13	5 12 13	2 3 3	15 11 15	76 73 52	0.60 1.95 2.06	0.78 0.80 1.02
7. Soriano, Rafael, NYY 2 1 69 0 42 67.2 55 17 17 6 24 69 228 117 8. ODay, Darren, Bal 7 1 69 0 67 49 17 17 6 14 69 228 0.94 9. Herrars, Kelwin, KC 4 3 76 0 3 64.1 79 24 22 4 21 77 235 119 10. Jones, Nate, CWS 8 0 65 0 0 70.1 48 20 19 5 29 87 243 102 11. Davis, Wade, TB 3 0 54 0 0 55.2 45 15 15 5 12 49 243 102 13. Crain, Jesse, CWS 2 3 51 0 48 29 14 13 5 23 60 244 134 102 13 41 249 102 13 14 249	Rk. Name, 2012 team 1. Rodney, Fernando, TB 2. McGee, Jake, TB 3. Oliver, Darren, Tor 4. Cook, Ryan, Oak		2 5 3 6	2 2 4 2	76 69 62 71	0 0 0 0	48 0 2 14	74.2 55.1 56.2 73.1	43 33 43 42	9 13 13 18	5 12 13 17	2 3 3 4	15 11 15 27	76 73 52 80	0.60 1.95 2.06 2.09	0.78 0.80 1.02 0.94
8. O'Day, Darran, Bal 7 1 69 0 67 49 17 17 6 14 69 2.28 0.94 9. Herrera, Kelvin, KC 4 3 76 0 3 84.1 79 24 22 4 21 77 2.35 1.19 10. Jones, Nede, CWS 8 0 65 0 77.12 67 19 19 4 32 65 2.39 1.38 11. Davis, Wade, TB 3 0 54 0 0 55.2 45 15 15 5 12 49 2.43 1.02 12. Patton, Troy, Bal 1 0 54 0 0 55.2 16 15 5 12 49 2.43 1.02 14. Stop, Pedro, Bal 5 2 70 0 3 66.1 52 18 18 2 37 56 2.44 1.43 107 15. Belson, Gran, Oak 3 2 75 0 <td>Rk. Name, 2012 team 1. Rodney, Fernando, TB 2. McGee, Jake, TB 3. Oliver, Darren, Tor 4. Cook, Ryan, Oak 5. Burton, Jared, Min</td> <td></td> <td>2 5 3 6 3</td> <td>2 2 4 2 2 2</td> <td>76 69 62 71 64</td> <td>0 0 0 0 0</td> <td>48 0 2 14 5</td> <td>74.2 55.1 56.2 73.1 62</td> <td>43 33 43 42 41</td> <td>9 13 13 18 21</td> <td>5 12 13 17 15</td> <td>2 3 3 4 5</td> <td>15 11 15 27 16</td> <td>76 73 52 80 55</td> <td>0.60 1.95 2.06 2.09 2.18</td> <td>0.78 0.80 1.02 0.94 0.92</td>	Rk. Name, 2012 team 1. Rodney, Fernando, TB 2. McGee, Jake, TB 3. Oliver, Darren, Tor 4. Cook, Ryan, Oak 5. Burton, Jared, Min		2 5 3 6 3	2 2 4 2 2 2	76 69 62 71 64	0 0 0 0 0	48 0 2 14 5	74.2 55.1 56.2 73.1 62	43 33 43 42 41	9 13 13 18 21	5 12 13 17 15	2 3 3 4 5	15 11 15 27 16	76 73 52 80 55	0.60 1.95 2.06 2.09 2.18	0.78 0.80 1.02 0.94 0.92
9. Herrers, Kelvin, KC 4 3 76 0 3 84.1 79 24 22 4 21 77 2.35 1.19 10. Jones, Nate, CWS 8 0 65 0 0 71.2 67 19 19 4 32 65 2.39 1.38 11. Davis, Wade, TB 3 0 54 0 0 751 48 20 19 5 29 87 243 1.02 12. Pation, Troy, Bal 1 0 54 0 0 552 45 15 15 5 12 49 2.43 1.02 13. Crain, Jesse, CWS 2 3 51 0 48 29 14 13 5 23 60 2.44 1.08 14. Stop, Perdo, Bal 2 7 71 0 51 68.2 20 18 72 52 29	Rk. Name, 2012 team 1. Rodney, Fernando, TB 2. McGee, Jake, TB 3. Oliver, Darren, Tor 4. Cook, Ryan, Oak 5. Burton, Jared, Min 6. Ross, Robbie, Tex		2 5 3 6 3 6	2 2 4 2 2 2 0	76 69 62 71 64 58	0 0 0 0 0 0	48 0 2 14 5 0	74.2 55.1 56.2 73.1 62 65	43 33 43 42 41 55	9 13 13 18 21 21	5 12 13 17 15 16	2 3 4 5 3	15 11 15 27 16 23	76 73 52 80 55 47	0.60 1.95 2.06 2.09 2.18 2.22	0.78 0.80 1.02 0.94 0.92 1.20
10. Jones, Nate, CWS 8 0 65 0 0 71.2 67 19 19 4 32 65 2.39 1.38 11. Davis, Wade, TB 3 0 54 0 0 70.1 48 20 19 5 29 87 2.43 1.09 12. Pation, Troy, Bal 1 0 54 0 0 55.2 45 15 15 5 12 49 2.43 1.02 13. Crain, Jesse, CWS 2 3 51 0 0 48 29 14 13 5 23 60 2.44 1.08 14. Strop, Pedro, Bal 5 1 63 1 651 45 20 18 7 25 54 2.44 1.02 15. Belrou, Grant, Oak 3 2 75 0 24 74.2 41 21 21 4 28 0.65 0.92 1.11 1 62 0 22 63.2 24 1	Rk. Name, 2012 team 1. Rodney, Fernando, TB 2. McGee, Jake, TB 3. Oliver, Darren, Tor 4. Cook, Ryan, Oak 5. Burton, Jared, Min 6. Ross, Robbie, Tex 7. Soriano, Rafael, NYY		2 5 3 6 3 6 2	2 2 4 2 2 0 1	76 69 62 71 64 58 69	0 0 0 0 0 0 0	48 0 2 14 5 0 42	74.2 55.1 56.2 73.1 62 65 65 67.2	43 33 43 42 41 55 55	9 13 13 18 21 21 17	5 12 13 17 15 16 17	2 3 4 5 3 6	15 11 15 27 16 23 24	76 73 52 80 55 47 69	0.60 1.95 2.06 2.09 2.18 2.22 2.26	0.78 0.80 1.02 0.94 0.92 1.20 1.17
11. Davis, Wade, TB 3 0 54 0 0 70.1 48 20 19 5 29 87 2.43 1.09 12. Paton, Troy, Bal 1 0 54 0 0 552 45 15 15 5 12 49 2.43 1.02 13. Crain, Jesse, CWS 2 3 51 0 0 48 29 14 13 5 23 60 2.44 1.08 14. Strop, Pedro, Bal 5 2 70 0 3 66.1 52 18 18 2 37 58 2.44 1.34 15. Blevins, Jerry, Oak 5 1 63 0 1 65.1 45 20 18 7 25 54 2.48 1.07 16. Johnson, Jm, Bal 2 1 71 0 16 68.2 25 21 19 3 5 10 0 16 70.1 57 25 29 87 2.50 <td>Rk. Name, 2012 team 1. Rodney, Fernando, TB 2. McGee, Jake, TB 3. Oliver, Darren, Tor 4. Cook, Ryan, Oak 5. Burton, Jared, Min 6. Ross, Robbie, Tex 7. Soriano, Rafael, NYY 8. O'Day, Darren, Bal</td> <td></td> <td>2 5 3 6 3 6 2 7</td> <td>2 2 4 2 2 0 1 1</td> <td>76 69 62 71 64 58 69 69</td> <td>0 0 0 0 0 0 0 0</td> <td>48 0 2 14 5 0 42 0</td> <td>74.2 55.1 56.2 73.1 62 65 67.2 67</td> <td>43 33 43 42 41 55 55 55 49</td> <td>9 13 13 18 21 21 17 17</td> <td>5 12 13 17 15 16 17 17</td> <td>2 3 4 5 3 6 6</td> <td>15 11 15 27 16 23 24 14</td> <td>76 73 52 80 55 47 69 69</td> <td>0.60 1.95 2.06 2.09 2.18 2.22 2.26 2.28</td> <td>0.78 0.80 1.02 0.94 0.92 1.20 1.17 0.94</td>	Rk. Name, 2012 team 1. Rodney, Fernando, TB 2. McGee, Jake, TB 3. Oliver, Darren, Tor 4. Cook, Ryan, Oak 5. Burton, Jared, Min 6. Ross, Robbie, Tex 7. Soriano, Rafael, NYY 8. O'Day, Darren, Bal		2 5 3 6 3 6 2 7	2 2 4 2 2 0 1 1	76 69 62 71 64 58 69 69	0 0 0 0 0 0 0 0	48 0 2 14 5 0 42 0	74.2 55.1 56.2 73.1 62 65 67.2 67	43 33 43 42 41 55 55 55 49	9 13 13 18 21 21 17 17	5 12 13 17 15 16 17 17	2 3 4 5 3 6 6	15 11 15 27 16 23 24 14	76 73 52 80 55 47 69 69	0.60 1.95 2.06 2.09 2.18 2.22 2.26 2.28	0.78 0.80 1.02 0.94 0.92 1.20 1.17 0.94
12. Patton, Troy, Bal 1 0 54 0 0 55.2 45 15 15 5 12 49 2.43 1.02 13. Crain, Jesse, CWS 2 3 51 0 44 29 14 13 5 23 60 2.44 1.08 14. Stop, Pedro, Bal 5 2 70 0 3 66.1 52 18 18 2 37 58 2.44 1.04 15. Blevins, Jerry, Oak 5 1 63 0 1 65.1 45 20 18 7 25 54 2.48 1.07 16. Johnson, Jim, Bal 2 1 71 0 51 662 55 21 19 3 15 41 2.49 1.02 17. Wihelmsen, Tom, Sea 4 3 73 0 29 79.1 59 24 22 5 29 87 2.50 1.11 18 Balfour, Grant, Oak 3 5 <td< td=""><td>Rk. Name, 2012 team 1. Rodney, Fernando, TB 2. McGee, Jake, TB 3. Oliver, Darren, Tor 4. Cook, Ryan, Oak 5. Burton, Jared, Min 6. Ross, Robbie, Tex 7. Soriano, Rafael, NYY 8. O'Day, Darren, Bal 9. Herrera, Kelvin, KC</td><td></td><td>2 5 3 6 3 6 2 7 4</td><td>2 2 4 2 2 0 1 1 3</td><td>76 69 62 71 64 58 69 69 69 76</td><td>0 0 0 0 0 0 0 0 0</td><td>48 0 2 14 5 0 42 0 3</td><td>74.2 55.1 56.2 73.1 62 65 67.2 67 84.1</td><td>43 33 43 42 41 55 55 55 49 79</td><td>9 13 13 18 21 21 17 17 17 24</td><td>5 12 13 17 15 16 17 17 22</td><td>2 3 4 5 3 6 6 4</td><td>15 11 15 27 16 23 24 14 21</td><td>76 73 52 80 55 47 69 69 69 77</td><td>0.60 1.95 2.06 2.09 2.18 2.22 2.26 2.28 2.35</td><td>0.78 0.80 1.02 0.94 0.92 1.20 1.17 0.94 1.19</td></td<>	Rk. Name, 2012 team 1. Rodney, Fernando, TB 2. McGee, Jake, TB 3. Oliver, Darren, Tor 4. Cook, Ryan, Oak 5. Burton, Jared, Min 6. Ross, Robbie, Tex 7. Soriano, Rafael, NYY 8. O'Day, Darren, Bal 9. Herrera, Kelvin, KC		2 5 3 6 3 6 2 7 4	2 2 4 2 2 0 1 1 3	76 69 62 71 64 58 69 69 69 76	0 0 0 0 0 0 0 0 0	48 0 2 14 5 0 42 0 3	74.2 55.1 56.2 73.1 62 65 67.2 67 84.1	43 33 43 42 41 55 55 55 49 79	9 13 13 18 21 21 17 17 17 24	5 12 13 17 15 16 17 17 22	2 3 4 5 3 6 6 4	15 11 15 27 16 23 24 14 21	76 73 52 80 55 47 69 69 69 77	0.60 1.95 2.06 2.09 2.18 2.22 2.26 2.28 2.35	0.78 0.80 1.02 0.94 0.92 1.20 1.17 0.94 1.19
13. Crain, Jesse, CWS 2 3 51 0 0 48 29 14 13 5 23 60 2.44 1.08 14. Strop, Pedro, Bal 5 2 70 0 3 66.1 52 18 82 37 58 2.44 1.34 15. Blevins, Jan, Bal 2 1 61 65.1 62 18 73 02 97.1 59 24 22 5 29 87 2.50 1.11 16. Johnson, Jim, Bal 2 1 71 0 51 68.2 55 21 19 3 15 41 2.49 1.02 17. Wilhelmsen, Torn, Sea 4 3 73 0 24 74.2 41 21 21 4 28 72 2.50 1.11 18. Balfour, Grant, Oak 3 1 70 0 16 70.1 57 25 20 8 16 78 2.56 1.04 20. Parkins, Glen, Min 3 1 70 0 57 <td>Rk. Name, 2012 team 1. Rodney, Fernando, TB 2. McGee, Jake, TB 3. Oliver, Darren, Tor 4. Cook, Ryan, Oak 5. Burton, Jared, Min 6. Ross, Robbie, Tex 7. Soriano, Rafael, NYY 8. O'Day, Darren, Bal 9. Herrera, Kelvin, KC 10. Jones, Nate, CWS</td> <td></td> <td>2 5 3 6 3 6 2 7 4 8</td> <td>2 2 4 2 0 1 1 3 0</td> <td>76 69 62 71 64 58 69 69 76 65</td> <td>0 0 0 0 0 0 0 0 0 0 0 0</td> <td>48 0 2 14 5 0 42 0 3 0</td> <td>74.2 55.1 56.2 73.1 62 65 67.2 67 84.1 71.2</td> <td>43 33 42 41 55 55 49 79 67</td> <td>9 13 13 18 21 21 17 17 17 24 19</td> <td>5 12 13 17 15 16 17 17 22 19</td> <td>2 3 4 5 3 6 6 4 4 4</td> <td>15 11 15 27 16 23 24 14 21 32</td> <td>76 73 52 80 55 47 69 69 77 65</td> <td>0.60 1.95 2.06 2.09 2.18 2.22 2.26 2.28 2.35 2.39</td> <td>0.78 0.80 1.02 0.94 0.92 1.20 1.17 0.94 1.19 1.38</td>	Rk. Name, 2012 team 1. Rodney, Fernando, TB 2. McGee, Jake, TB 3. Oliver, Darren, Tor 4. Cook, Ryan, Oak 5. Burton, Jared, Min 6. Ross, Robbie, Tex 7. Soriano, Rafael, NYY 8. O'Day, Darren, Bal 9. Herrera, Kelvin, KC 10. Jones, Nate, CWS		2 5 3 6 3 6 2 7 4 8	2 2 4 2 0 1 1 3 0	76 69 62 71 64 58 69 69 76 65	0 0 0 0 0 0 0 0 0 0 0 0	48 0 2 14 5 0 42 0 3 0	74.2 55.1 56.2 73.1 62 65 67.2 67 84.1 71.2	43 33 42 41 55 55 49 79 67	9 13 13 18 21 21 17 17 17 24 19	5 12 13 17 15 16 17 17 22 19	2 3 4 5 3 6 6 4 4 4	15 11 15 27 16 23 24 14 21 32	76 73 52 80 55 47 69 69 77 65	0.60 1.95 2.06 2.09 2.18 2.22 2.26 2.28 2.35 2.39	0.78 0.80 1.02 0.94 0.92 1.20 1.17 0.94 1.19 1.38
14. Strop, Pedro, Bal 5 2 70 0 3 66.1 52 18 18 2 37 58 2.44 1.34 15. Blevins, Jerry, Oak 5 1 63 0 1 65.1 45 20 18 7 25 54 2.49 1.02 16. Johnson, Jim, Bal 2 1 71 0 51 68.2 55 21 19 3 15 41 2.49 1.02 17. Winhelmsen, Tom, Sea 4 3 73 0 29 79.1 59 24 22 5 29 87 2.50 1.1 18. Balfour, Grant, Oak 3 2 75 0 24 74.2 41 21 21 4 28 72 2.53 0.92 19. Janssen, Casey, Tor 1 1 62 0 2 70 53 20 20 7 24 76 2.57 1.10 21. Pestins, Gien, Min 3	Rk. Name, 2012 team 1. Rodney, Fernando, TB 2. McGee, Jake, TB 3. Oliver, Darren, Tor 4. Cook, Ryan, Oak 5. Burton, Jared, Min 6. Ross, Robbie, Tex 7. Soriano, Rafael, NYY 8. O'Day, Darren, Bal 9. Herrera, Kelvin, KC 10. Jones, Nate, CWS 11. Davis, Wade, TB		2 5 3 6 3 6 2 7 7 4 8 3	2 2 4 2 0 1 1 3 0 0 0	76 69 62 71 64 58 69 69 69 76 65 54	0 0 0 0 0 0 0 0 0 0 0 0 0 0	48 0 2 14 5 0 42 0 3 0 0 0 0	74.2 55.1 56.2 73.1 62 65 67.2 67 84.1 71.2 70.1	43 33 42 41 55 55 49 79 67 48	9 13 13 18 21 17 17 19 20	5 12 13 17 15 16 17 17 22 19 19	2 3 4 5 3 6 6 4 4 4 5	15 11 15 27 16 23 24 14 21 32 29	76 73 52 80 55 47 69 69 77 65 87	0.60 1.95 2.06 2.09 2.18 2.22 2.26 2.28 2.35 2.39 2.43	0.78 0.80 1.02 0.94 0.92 1.20 1.17 0.94 1.19 1.38 1.09
15. Blevins, Jerry, Oak 5 1 63 0 1 65.1 45 20 18 7 25 54 2.48 1.07 16. Johnson, Jim, Bal 2 1 71 0 51 68.2 55 21 19 3 15 41 2.49 1.02 17. Wilhelmsen, Tom, Sea 4 3 73 0 29 79.1 59 24 22 5 29 87 2.50 1.11 18. Balfour, Grant, Oak 3 2 75 0 24 74.2 41 21 24 28 72 255 0.90 2.55 0.90 2.55 0.90 2.55 0.90 2.56 1.01 19. Janssen, Casey, Tor 1 1 62 0 2 70 53 20 0 7 24 76 2.56 1.04 20. Plestano, Vinnie, Cle 3 3 70 0 2 70 53 20 7 24 76	Rk. Name, 2012 team 1. Rodney, Fernando, TB 2. McGee, Jake, TB 3. Oliver, Darren, Tor 4. Cook, Ryan, Oak 5. Burton, Jared, Min 6. Ross, Robbie, Tex 7. Soriano, Rafael, NYY 8. O'Day, Darren, Bal 9. Herrera, Kelvin, KC 10. Jones, Nate, CWS 11. Davis, Wade, TB 12. Patton, Troy, Bal		2 5 3 6 2 7 4 8 3 1	2 2 4 2 2 0 1 1 3 0 0 0 0	76 69 62 71 64 58 69 69 76 65 54 54	0 0 0 0 0 0 0 0 0 0 0 0 0 0	48 0 2 14 5 0 42 0 3 3 0 0 0 0 0	74.2 55.1 56.2 73.1 62 65 67.2 67 84.1 71.2 70.1 55.2	43 33 42 41 55 55 49 79 67 48 45	9 13 13 18 21 17 17 17 24 19 20 15	5 12 13 17 15 16 17 17 17 22 19 19 15	2 3 4 5 3 6 6 4 4 4 5 5	15 11 15 27 16 23 24 14 21 32 29 12	76 73 52 80 55 47 69 69 77 65 87 49	0.60 1.95 2.06 2.09 2.18 2.22 2.26 2.28 2.35 2.39 2.43 2.43	0.78 0.80 1.02 0.94 0.92 1.20 1.17 0.94 1.19 1.38 1.09 1.02
16. Johnson, Jim, Bal 2 1 71 0 51 68.2 55 21 19 3 15 41 2.49 1.02 17. Wilhelmsen, Tom, Sea 4 3 73 0 29 79.1 59 24 22 5 29 87 2.50 1.11 18. Balfour, Grant, Oak 3 2 75 0 24 74.2 41 21 21 4 28 72 2.53 0.92 19. Janssen, Casey, Tor 1 1 62 0 22 74.2 41 21 21 4 28 72 2.53 0.92 20. Perkins, Glen, Min 3 1 70 0 16 70.1 57 25 20 8 16 78 2.56 1.04 21. Pestano, Vinnie, Cle 3 3 70 0 53 20 20 7 24 76 2.57 1.10 23. Ayala, Luis, Bal 10 3 55 <td>Rk. Name, 2012 team 1. Rodney, Fernando, TB 2. McGee, Jake, TB 3. Oliver, Darren, Tor 4. Cook, Ryan, Oak 5. Burton, Jared, Min 6. Ross, Robbie, Tex 7. Soriano, Rafael, NYY 8. O'Day, Darren, Bal 9. Herrera, Kelvin, KC 10. Jones, Nate, CWS 11. Davis, Wade, TB 12. Patton, Troy, Bal 13. Crain, Jesse, CWS</td> <td></td> <td>2 5 3 6 2 7 4 8 3 1 2</td> <td>2 2 4 2 2 0 1 1 3 0 0 0 0 3</td> <td>76 69 62 71 64 58 69 69 76 65 54 54 51</td> <td>0 0 0 0 0 0 0 0 0 0 0 0 0 0 0 0 0</td> <td>48 0 2 14 5 0 42 0 3 3 0 0 0 0 0</td> <td>74.2 55.1 56.2 73.1 62 65 67.2 67 84.1 71.2 70.1 55.2 48</td> <td>43 33 42 41 55 55 49 79 67 48 45 29</td> <td>9 13 13 18 21 17 17 17 24 19 20 15 14</td> <td>5 12 13 17 15 16 17 17 22 19 19 19 15 13</td> <td>2 3 4 5 3 6 6 4 4 5 5 5 5</td> <td>15 11 15 27 16 23 24 14 21 32 29 12 23</td> <td>76 73 52 80 55 47 69 69 77 65 87 49 60</td> <td>0.60 1.95 2.06 2.09 2.18 2.22 2.26 2.28 2.35 2.39 2.43 2.43 2.43</td> <td>0.78 0.80 1.02 0.94 0.92 1.20 1.17 0.94 1.19 1.38 1.09 1.02 1.08</td>	Rk. Name, 2012 team 1. Rodney, Fernando, TB 2. McGee, Jake, TB 3. Oliver, Darren, Tor 4. Cook, Ryan, Oak 5. Burton, Jared, Min 6. Ross, Robbie, Tex 7. Soriano, Rafael, NYY 8. O'Day, Darren, Bal 9. Herrera, Kelvin, KC 10. Jones, Nate, CWS 11. Davis, Wade, TB 12. Patton, Troy, Bal 13. Crain, Jesse, CWS		2 5 3 6 2 7 4 8 3 1 2	2 2 4 2 2 0 1 1 3 0 0 0 0 3	76 69 62 71 64 58 69 69 76 65 54 54 51	0 0 0 0 0 0 0 0 0 0 0 0 0 0 0 0 0	48 0 2 14 5 0 42 0 3 3 0 0 0 0 0	74.2 55.1 56.2 73.1 62 65 67.2 67 84.1 71.2 70.1 55.2 48	43 33 42 41 55 55 49 79 67 48 45 29	9 13 13 18 21 17 17 17 24 19 20 15 14	5 12 13 17 15 16 17 17 22 19 19 19 15 13	2 3 4 5 3 6 6 4 4 5 5 5 5	15 11 15 27 16 23 24 14 21 32 29 12 23	76 73 52 80 55 47 69 69 77 65 87 49 60	0.60 1.95 2.06 2.09 2.18 2.22 2.26 2.28 2.35 2.39 2.43 2.43 2.43	0.78 0.80 1.02 0.94 0.92 1.20 1.17 0.94 1.19 1.38 1.09 1.02 1.08
17. Wilhelmsen, Tom, Sea 4 3 73 0 29 79.1 59 24 22 5 29 87 2.50 1.11 18. Balfour, Grant, Oak 3 2 75 0 24 74.2 41 21 21 4 28 72 2.53 0.92 19. Janssen, Casey, Tor 1 1 62 0 22 63.2 44 18 18 7 11 67 2.54 0.86 20. Perkins, Glen, Min 3 1 70 0 16 70.1 57 25 20 8 16 78 2.56 1.04 21. Pestano, Vinnie, Cle 3 3 70 0 2 70 53 20 20 7 24 76 2.57 1.10 22. Villarreal, Brayan, Det 3 5 50 0 0 54.2 38 20 16 3 28 66 2.63 1.21 23. Ayala, Luis, Bal 5	Rk. Name, 2012 team 1. Rodney, Fernando, TB 2. McGee, Jake, TB 3. Oliver, Darren, Tor 4. Cook, Ryan, Oak 5. Burton, Jared, Min 6. Ross, Robbie, Tex 7. Soriano, Rafael, NYY 8. O'Day, Darren, Bal 9. Herrera, Kelvin, KC 10. Jones, Nate, CWS 11. Davis, Wade, TB 12. Patton, Troy, Bal 13. Crain, Jesse, CWS 14. Strop, Pedro, Bal		2 5 3 6 2 7 4 8 3 1 2 5	2 2 4 2 0 1 1 3 0 0 0 0 0 3 2	76 69 62 71 64 58 69 69 76 65 54 54 51 70	0 0 0 0 0 0 0 0 0 0 0 0 0 0 0 0 0 0	48 0 2 14 5 0 42 0 3 3 0 0 0 0 0 0 3 3	74.2 55.1 56.2 73.1 62 65 67.2 67 84.1 71.2 70.1 55.2 48 66.1	43 33 42 41 55 55 49 79 67 48 45 29 52	9 13 13 18 21 17 17 24 19 20 15 14	5 12 13 17 15 16 17 17 17 22 19 19 19 15 13 18	2 3 4 5 3 6 6 4 4 5 5 5 5 2	15 11 15 27 16 23 24 14 21 32 29 12 23 37	76 73 52 80 55 47 69 69 77 65 87 49 60 58	0.60 1.95 2.06 2.09 2.18 2.22 2.26 2.28 2.35 2.39 2.43 2.43 2.43 2.44 2.44	0.78 0.80 1.02 0.94 0.92 1.20 1.17 0.94 1.19 1.38 1.09 1.02 1.08 1.34
18. Balfour, Grant, Oak 3 2 75 0 24 74.2 41 21 21 4 28 72 2.53 0.92 19. Janssen, Casey, Tor 1 1 62 0 22 63.2 44 18 18 7 11 67 2.54 0.86 20. Perkins, Glen, Min 3 1 70 0 16 70.1 57 25 20 8 16 78 2.57 1.10 21. Pestano, Vinnie, Cle 3 3 70 0 2 70 53 20 20 7 24 76 2.57 1.10 22. Villarreal, Brayan, Det 3 5 50 0 0 54.2 38 20 16 3 28 66 2.63 1.21 23. Ayala, Luis, Bal 5 5 66 0 1 75 81 27 22 7 14 51 2.64 1.27 24. Robertson, David, NYY 2 7 65 0 2 60.2 52	Rk. Name, 2012 team 1. Rodney, Fernando, TB 2. McGee, Jake, TB 3. Oliver, Darren, Tor 4. Cook, Ryan, Oak 5. Burton, Jared, Min 6. Ross, Robbie, Tex 7. Soriano, Rafael, NYY 8. O'Day, Darren, Bal 9. Herrera, Kelvin, KC 10. Jones, Nate, CWS 11. Davis, Wade, TB 12. Patton, Troy, Bal 13. Crain, Jesse, CWS 14. Strop, Pedro, Bal 15. Blevins, Jerry, Oak		2 5 3 6 2 7 4 8 3 1 2 5 5	2 2 4 2 0 1 1 3 0 0 0 0 0 3 2 1	76 69 62 71 64 58 69 69 76 65 54 51 70 63	0 0 0 0 0 0 0 0 0 0 0 0 0 0 0 0 0 0 0	48 0 2 14 5 0 42 0 3 3 0 0 0 0 0 0 0 3 1	74.2 55.1 56.2 73.1 62 65 67.2 67 84.1 71.2 70.1 55.2 48 66.1 65.1	43 33 42 41 55 55 49 79 67 48 45 29 52 45	9 13 13 18 21 17 17 19 20 15 14 18 20	5 12 13 17 15 16 17 17 17 22 19 19 19 15 13 18 18	2 3 4 5 3 6 6 4 4 5 5 5 5 2 7	15 11 15 27 16 23 24 14 21 32 29 12 23 37 25	76 73 52 80 55 47 69 69 77 65 87 49 60 58 54	0.60 1.95 2.06 2.09 2.18 2.22 2.26 2.28 2.35 2.39 2.43 2.43 2.43 2.44 2.44	0.78 0.80 1.02 0.94 0.92 1.20 1.17 0.94 1.17 0.94 1.19 1.38 1.09 1.02 1.08 1.34 1.07
19. Janssen, Casey, Tor 1 1 62 0 22 63.2 44 18 18 7 11 67 2.54 0.86 20. Perkins, Glen, Min 3 1 70 0 16 70.1 57 25 20 8 16 78 2.56 1.04 21. Pestano, Vinnie, Cle 3 3 70 0 2 70 53 20 20 7 24 76 2.57 1.10 22. Villarreal, Brayan, Det 3 5 50 0 54.2 38 20 16 3 28 66 2.63 1.21 23. Ayala, Luis, Bal 5 5 66 0 1 75 81 27 22 7 14 51 2.64 1.27 24. Robertson, David, NYY 2 7 65 0 2 60.2 52 19 18 5 19 81 2.67 1.17 25. Furbush, Charlie, Sea 5 2 48 0 46.1 28 15 <td< td=""><td>Rk. Name, 2012 team 1. Rodney, Fernando, TB 2. McGee, Jake, TB 3. Oliver, Darren, Tor 4. Cook, Ryan, Oak 5. Burton, Jared, Min 6. Ross, Robbie, Tex 7. Soriano, Rafael, NYY 8. O'Day, Darren, Bal 9. Herrera, Kelvin, KC 10. Jones, Nate, CWS 11. Davis, Wade, TB 12. Patton, Troy, Bal 13. Crain, Jesse, CWS 14. Strop, Pedro, Bal 15. Blevins, Jerry, Oak 16. Johnson, Jim, Bal</td><td></td><td>2 5 3 6 3 6 2 7 4 8 3 3 1 2 5 5 5 2</td><td>2 2 4 2 2 0 1 1 3 0 0 0 0 0 3 2 1 1</td><td>76 69 62 71 64 58 69 65 54 51 70 63 71</td><td>0 0 0 0 0 0 0 0 0 0 0 0 0 0 0 0 0 0 0</td><td>48 0 2 14 5 0 42 0 3 3 0 0 0 0 0 0 0 3 1 51</td><td>74.2 55.1 56.2 73.1 62 65 67.2 67 84.1 70.1 55.2 48 66.1 65.1 68.2</td><td>43 33 42 41 55 55 49 79 67 67 48 45 29 52 45 55</td><td>9 13 13 18 21 17 17 19 20 15 14 18 20 21</td><td>5 12 13 17 15 16 17 17 17 22 19 19 19 15 13 18 18 18 19</td><td>2 3 4 5 3 6 6 6 4 4 4 5 5 5 5 5 2 7 3</td><td>15 11 15 27 16 23 24 14 21 32 29 12 23 37 25 15</td><td>76 73 52 80 55 47 69 69 69 77 65 87 49 60 58 54 41</td><td>0.60 1.95 2.06 2.09 2.18 2.22 2.26 2.28 2.35 2.39 2.43 2.43 2.43 2.44 2.44 2.44 2.44</td><td>0.78 0.80 1.02 0.94 0.92 1.20 1.17 0.94 1.19 1.38 1.09 1.02 1.08 1.34 1.07 1.02</td></td<>	Rk. Name, 2012 team 1. Rodney, Fernando, TB 2. McGee, Jake, TB 3. Oliver, Darren, Tor 4. Cook, Ryan, Oak 5. Burton, Jared, Min 6. Ross, Robbie, Tex 7. Soriano, Rafael, NYY 8. O'Day, Darren, Bal 9. Herrera, Kelvin, KC 10. Jones, Nate, CWS 11. Davis, Wade, TB 12. Patton, Troy, Bal 13. Crain, Jesse, CWS 14. Strop, Pedro, Bal 15. Blevins, Jerry, Oak 16. Johnson, Jim, Bal		2 5 3 6 3 6 2 7 4 8 3 3 1 2 5 5 5 2	2 2 4 2 2 0 1 1 3 0 0 0 0 0 3 2 1 1	76 69 62 71 64 58 69 65 54 51 70 63 71	0 0 0 0 0 0 0 0 0 0 0 0 0 0 0 0 0 0 0	48 0 2 14 5 0 42 0 3 3 0 0 0 0 0 0 0 3 1 51	74.2 55.1 56.2 73.1 62 65 67.2 67 84.1 70.1 55.2 48 66.1 65.1 68.2	43 33 42 41 55 55 49 79 67 67 48 45 29 52 45 55	9 13 13 18 21 17 17 19 20 15 14 18 20 21	5 12 13 17 15 16 17 17 17 22 19 19 19 15 13 18 18 18 19	2 3 4 5 3 6 6 6 4 4 4 5 5 5 5 5 2 7 3	15 11 15 27 16 23 24 14 21 32 29 12 23 37 25 15	76 73 52 80 55 47 69 69 69 77 65 87 49 60 58 54 41	0.60 1.95 2.06 2.09 2.18 2.22 2.26 2.28 2.35 2.39 2.43 2.43 2.43 2.44 2.44 2.44 2.44	0.78 0.80 1.02 0.94 0.92 1.20 1.17 0.94 1.19 1.38 1.09 1.02 1.08 1.34 1.07 1.02
20. Perkins, Glen, Min 3 1 70 0 16 70.1 57 25 20 8 16 78 2.56 1.04 21. Pestano, Vinnie, Cle 3 3 70 0 2 70 53 20 20 7 24 76 2.57 1.10 22. Villarreal, Brayan, Det 3 5 50 0 0 54.2 38 20 16 3 28 66 2.63 1.21 23. Ayala, Luis, Bal 5 5 66 0 1 75 81 27 22 7 14 51 2.64 1.27 24. Robertson, David, NYY 2 7 65 0 2 60.2 52 19 18 5 19 81 2.67 1.17 25. Furbush, Charlie, Sea 5 5 66 0 37 64.1 28 15 14 3 16 53 2.72 0.93 1.6 73 24 77 38	Rk. Name, 2012 team 1. Rodney, Fernando, TB 2. McGee, Jake, TB 3. Oliver, Darren, Tor 4. Cook, Ryan, Oak 5. Burton, Jared, Min 6. Ross, Robbie, Tex 7. Soriano, Rafael, NYY 8. O'Day, Darren, Bal 9. Herrera, Kelvin, KC 10. Jones, Nate, CWS 11. Davis, Wade, TB 12. Patton, Troy, Bal 13. Crain, Jesse, CWS 14. Strop, Pedro, Bal 15. Blevins, Jerry, Oak 16. Johnson, Jim, Bal 17. Wilhelmsen, Tom, Sea		2 5 3 6 3 6 2 7 4 8 3 1 2 5 5 5 2 4	2 2 4 2 2 0 1 1 3 0 0 0 0 0 3 2 1 1 3	76 69 62 71 64 58 69 65 54 51 70 63 71 73	0 0 0 0 0 0 0 0 0 0 0 0 0 0 0 0 0 0 0	48 0 2 14 5 0 42 0 3 3 0 0 0 0 0 0 0 0 0 0 1 51 29	74.2 55.1 56.2 73.1 62 65 67.2 67 84.1 70.1 55.2 48 66.1 65.1 68.2 79.1	43 33 42 41 55 55 49 79 67 67 48 45 29 52 45 55 59	9 13 13 18 21 17 17 17 19 20 15 14 18 20 21 22 23	5 12 13 17 15 16 17 17 17 22 19 19 19 15 13 18 18 18 19 22	2 3 4 5 3 6 6 6 4 4 4 5 5 5 5 5 2 7 7 3 5	15 11 15 27 16 23 24 14 21 32 29 12 23 37 25 15 29	76 73 52 80 55 47 69 69 77 65 87 49 60 58 58 54 41 87	0.60 1.95 2.06 2.09 2.18 2.22 2.26 2.28 2.35 2.39 2.43 2.43 2.43 2.44 2.44 2.44 2.44 2.49 2.50	0.78 0.80 1.02 0.94 0.92 1.20 1.17 0.94 1.19 1.38 1.09 1.02 1.08 1.34 1.07 1.02 1.11
21. Pestano, Vinnie, Cle 3 3 70 0 2 70 53 20 7 24 76 2.57 1.10 22. Villarreal, Brayan, Det 3 5 50 0 0 54.2 38 20 16 3 28 66 2.63 1.21 23. Ayala, Luis, Bal 5 5 66 0 1 75 81 27 22 7 14 51 2.64 1.27 24. Robertson, David, NYY 2 7 65 0 2 60.2 52 19 18 5 19 81 2.67 1.17 25. Furbush, Charlie, Sea 5 2 48 0 0 46.1 28 15 14 3 16 53 2.72 0.95 26. Nathan, Joe, Tex 3 5 66 0 37 64.1 55 23 20 7 13 78 2.80 1.06 27. Rapada, Clay, NYY 3 0 70 0 38.1 29 14 12 <td>Rk. Name, 2012 team 1. Rodney, Fernando, TB 2. McGee, Jake, TB 3. Oliver, Darren, Tor 4. Cook, Ryan, Oak 5. Burton, Jared, Min 6. Ross, Robbie, Tex 7. Soriano, Rafael, NYY 8. O'Day, Darren, Bal 9. Herrera, Kelvin, KC 10. Jones, Nate, CWS 11. Davis, Wade, TB 12. Patton, Troy, Bal 13. Crain, Jesse, CWS 14. Strop, Pedro, Bal 15. Blevins, Jerry, Oak 16. Johnson, Jim, Bal 17. Wilhelmsen, Tom, Sea 18. Balfour, Grant, Oak</td> <td></td> <td>2 5 3 6 2 7 4 8 3 1 2 5 5 5 2 4 3</td> <td>2 2 4 2 2 0 1 1 3 0 0 0 0 3 2 1 1 1 3 2</td> <td>76 69 62 71 64 58 69 65 54 51 70 63 71 73</td> <td>0 0 0 0 0 0 0 0 0 0 0 0 0 0 0 0 0 0 0</td> <td>48 0 2 14 5 0 42 0 3 3 0 0 0 0 0 0 0 0 0 0 1 51 29 24</td> <td>74.2 55.1 56.2 73.1 62 65 67.2 67 84.1 71.2 70.1 55.2 48 66.1 65.1 68.2 79.1 74.2</td> <td>43 33 42 41 55 55 49 79 67 48 45 52 45 52 45 55 59 41</td> <td>9 13 13 18 21 17 17 19 20 15 14 18 20 21 22 23</td> <td>5 12 13 17 15 16 17 17 17 22 19 19 19 15 13 18 18 18 19 22 21</td> <td>2 3 4 5 3 6 6 6 4 4 4 5 5 5 5 5 2 7 7 3 5 4</td> <td>15 11 15 27 16 23 24 14 21 32 29 12 23 37 25 15 29 28</td> <td>76 73 52 80 55 47 69 69 77 65 87 49 60 58 58 54 41 87 72</td> <td>0.60 1.95 2.06 2.09 2.18 2.22 2.26 2.28 2.35 2.39 2.43 2.43 2.43 2.44 2.44 2.44 2.44 2.44</td> <td>0.78 0.80 1.02 0.94 0.92 1.20 1.17 0.94 1.19 1.38 1.09 1.02 1.08 1.34 1.07 1.02 1.11 0.92</td>	Rk. Name, 2012 team 1. Rodney, Fernando, TB 2. McGee, Jake, TB 3. Oliver, Darren, Tor 4. Cook, Ryan, Oak 5. Burton, Jared, Min 6. Ross, Robbie, Tex 7. Soriano, Rafael, NYY 8. O'Day, Darren, Bal 9. Herrera, Kelvin, KC 10. Jones, Nate, CWS 11. Davis, Wade, TB 12. Patton, Troy, Bal 13. Crain, Jesse, CWS 14. Strop, Pedro, Bal 15. Blevins, Jerry, Oak 16. Johnson, Jim, Bal 17. Wilhelmsen, Tom, Sea 18. Balfour, Grant, Oak		2 5 3 6 2 7 4 8 3 1 2 5 5 5 2 4 3	2 2 4 2 2 0 1 1 3 0 0 0 0 3 2 1 1 1 3 2	76 69 62 71 64 58 69 65 54 51 70 63 71 73	0 0 0 0 0 0 0 0 0 0 0 0 0 0 0 0 0 0 0	48 0 2 14 5 0 42 0 3 3 0 0 0 0 0 0 0 0 0 0 1 51 29 24	74.2 55.1 56.2 73.1 62 65 67.2 67 84.1 71.2 70.1 55.2 48 66.1 65.1 68.2 79.1 74.2	43 33 42 41 55 55 49 79 67 48 45 52 45 52 45 55 59 41	9 13 13 18 21 17 17 19 20 15 14 18 20 21 22 23	5 12 13 17 15 16 17 17 17 22 19 19 19 15 13 18 18 18 19 22 21	2 3 4 5 3 6 6 6 4 4 4 5 5 5 5 5 2 7 7 3 5 4	15 11 15 27 16 23 24 14 21 32 29 12 23 37 25 15 29 28	76 73 52 80 55 47 69 69 77 65 87 49 60 58 58 54 41 87 72	0.60 1.95 2.06 2.09 2.18 2.22 2.26 2.28 2.35 2.39 2.43 2.43 2.43 2.44 2.44 2.44 2.44 2.44	0.78 0.80 1.02 0.94 0.92 1.20 1.17 0.94 1.19 1.38 1.09 1.02 1.08 1.34 1.07 1.02 1.11 0.92
22. Villarreal, Brayan, Det 3 5 50 0 0 54.2 38 20 16 3 28 66 2.63 1.21 23. Ayala, Luis, Bal 5 5 66 0 1 75 81 27 22 7 14 51 2.64 1.27 24. Robertson, David, NYY 2 7 65 0 2 60.2 52 19 18 5 19 81 2.67 1.17 25. Furbush, Charlie, Sea 5 2 48 0 0 46.1 28 15 14 3 16 53 2.72 0.95 26. Nathan, Joe, Tex 3 5 66 0 37 64.1 55 23 20 7 13 78 2.80 1.06 27. Rapada, Clay, NYY 3 0 70 0 0 38.1 29 14 12 2 17 38 2.82 1.20 28. Holland, Greg, KC 7 4 67 0 16 67 58	Rk. Name, 2012 team 1. Rodney, Fernando, TB 2. McGee, Jake, TB 3. Oliver, Darren, Tor 4. Cook, Ryan, Oak 5. Burton, Jared, Min 6. Ross, Robbie, Tex 7. Soriano, Rafael, NYY 8. O'Day, Darren, Bal 9. Herrera, Kelvin, KC 10. Jones, Nate, CWS 11. Davis, Wade, TB 12. Patton, Troy, Bal 13. Crain, Jesse, CWS 14. Strop, Pedro, Bal 15. Blevins, Jerry, Oak 16. Johnson, Jim, Bal 17. Wilhelmsen, Tom, Sea 18. Balfour, Grant, Oak 19. Janssen, Casey, Tor		2 5 3 6 2 7 4 8 3 1 2 5 5 5 2 4 3 1	2 2 4 2 0 1 1 1 3 0 0 0 0 0 3 2 1 1 1 3 2 1	76 69 62 71 64 58 69 69 65 54 51 70 63 71 75 62	0 0 0 0 0 0 0 0 0 0 0 0 0 0 0 0 0 0 0	48 0 2 14 5 0 42 0 3 0 0 0 0 0 0 0 0 0 0 0 0 0 0 0 1 51 29 24 22	74.2 55.1 56.2 73.1 62 65 67.2 67 84.1 71.2 70.1 55.2 48 66.1 65.1 65.2 79.1 74.2 63.2	43 33 43 44 45 55 49 79 67 48 45 29 52 45 55 55 59 41 44	9 13 13 18 21 17 17 17 19 20 15 14 18 20 15 14 20 21 24 20 15 14 18 20 21 24 21	5 12 13 17 15 16 17 17 17 22 19 19 15 13 18 18 18 18 19 22 21 18	2 3 3 4 5 3 6 6 6 4 4 5 5 5 5 5 2 7 7 3 5 5 4 7	15 11 15 27 16 23 24 14 21 32 29 12 23 37 25 15 29 28 11	76 73 52 80 55 47 69 67 65 87 49 60 58 54 41 87 72 67	0.60 1.95 2.06 2.09 2.18 2.22 2.26 2.28 2.35 2.39 2.43 2.43 2.44 2.44 2.44 2.44 2.44 2.44 2.49 2.50 2.53 2.54	0.78 0.80 1.02 0.94 0.92 1.20 1.17 0.94 1.19 1.38 1.09 1.02 1.08 1.34 1.07 1.02 1.34 1.07 1.02 0.86
23. Ayala, Luis, Bal 5 5 66 0 1 75 81 27 22 7 14 51 2.64 1.27 24. Robertson, David, NYY 2 7 65 0 2 60.2 52 19 18 5 19 81 2.67 1.17 25. Furbush, Charlie, Sea 5 2 48 0 0 46.1 28 15 14 3 16 53 2.72 0.95 26. Nathan, Joe, Tex 3 5 66 0 37 64.1 55 23 20 7 13 78 2.80 1.06 27. Rapada, Clay, NYY 3 0 70 0 0 38.1 29 14 12 2 17 38 2.82 1.20 28. Holland, Greg, KC 7 4 67 0 16 67 53 27 22 4 25 53 2.96 1.16 30. Jepsen, Kevin, LAA 3 2 49 0 2 44.2 39	Rk. Name, 2012 team 1. Rodney, Fernando, TB 2. McGee, Jake, TB 3. Oliver, Darren, Tor 4. Cook, Ryan, Oak 5. Burton, Jared, Min 6. Ross, Robbie, Tex 7. Soriano, Rafael, NYY 8. O'Day, Darren, Bal 9. Herrera, Kelvin, KC 10. Jones, Nate, CWS 11. Davis, Wade, TB 12. Patton, Troy, Bal 13. Crain, Jesse, CWS 14. Strop, Pedro, Bal 15. Blevins, Jerry, Oak 16. Johnson, Jim, Bal 17. Wilhelmsen, Tom, Sea 18. Balfour, Grant, Oak 19. Janssen, Casey, Tor 20. Perkins, Glen, Min		2 5 3 6 2 7 4 8 3 1 2 5 5 5 2 4 3 1 3	2 2 4 2 0 1 1 3 3 0 0 0 0 3 2 1 1 3 2 2 1 1 3 2 2 1	76 69 62 71 64 58 69 69 76 65 54 51 70 63 71 73 75 62 70	0 0 0 0 0 0 0 0 0 0 0 0 0 0 0 0 0 0 0	48 0 2 14 5 0 42 0 15 12 29 24 22 16	74.2 55.1 56.2 73.1 62 67 84.1 71.2 70.1 55.2 48 66.1 65.1 68.2 79.1 74.2 63.2 70.1	43 33 42 41 55 55 55 49 79 67 48 45 29 52 45 55 55 55 55 55 59 41 44 44 57	9 13 13 13 13 18 21 17 17 17 24 19 20 15 14 18 20 21 24 21 24 21 24 21 24 25	5 12 13 17 15 16 17 17 22 19 19 19 15 13 18 18 18 18 19 22 21 18 20	2 3 3 4 5 3 6 6 6 4 4 4 5 5 5 5 2 7 7 3 5 5 4 4 7 8	15 11 15 27 16 23 24 14 21 32 29 12 23 37 25 15 29 28 11 16	76 73 52 80 55 47 69 77 65 87 49 60 58 54 41 87 72 67 78	0.60 1.95 2.06 2.09 2.18 2.22 2.28 2.35 2.39 2.43 2.43 2.44 2.44 2.44 2.48 2.49 2.50 2.53 2.54 2.56	0.78 0.80 1.02 0.94 0.92 1.20 1.17 0.94 1.79 1.38 1.09 1.02 1.08 1.34 1.07 1.02 1.34 1.07 1.02 1.34 1.07 1.02 0.86 1.04
24. Robertson, David, NYY 2 7 65 0 2 60.2 52 19 18 5 19 81 2.67 1.17 25. Furbush, Charlie, Sea 5 2 48 0 0 46.1 28 15 14 3 16 53 2.72 0.95 26. Nathan, Joe, Tex 3 5 66 0 37 64.1 55 23 20 7 13 78 2.80 1.06 27. Rapada, Clay, NYY 3 0 70 0 0 38.1 29 14 12 2 17 38 2.82 1.20 28. Holland, Greg, KC 7 4 67 0 16 67 58 22 22 2 34 91 2.96 1.37 29. Smith, Joe, Cle 7 4 72 0 0 67 53 27 22 4 25 53 2.96 1.16 30. Jepsen, Kevin, LAA 3 2 66 0 0 62.1 63	Rk. Name, 2012 team 1. Rodney, Fernando, TB 2. McGee, Jake, TB 3. Oliver, Darren, Tor 4. Cook, Ryan, Oak 5. Burton, Jared, Min 6. Ross, Robbie, Tex 7. Soriano, Rafael, NYY 8. O'Day, Darren, Bal 9. Herrera, Kelvin, KC 10. Jones, Nate, CWS 11. Davis, Wade, TB 12. Patton, Troy, Bal 13. Crain, Jesse, CWS 14. Strop, Pedro, Bal 15. Blevins, Jerry, Oak 16. Johnson, Jim, Bal 17. Wilhelmsen, Tom, Sea 18. Balfour, Grant, Oak 19. Janssen, Casey, Tor 20. Perkins, Glen, Min 21. Pestano, Vinnie, Cle		2 5 3 6 2 7 4 8 3 1 2 5 5 5 2 4 3 1 3 3	2 2 4 2 0 1 1 3 0 0 0 0 3 2 1 1 3 2 1 1 3 3	76 69 62 71 64 58 69 69 76 65 54 51 70 63 71 73 75 62 70 70	0 0 0 0 0 0 0 0 0 0 0 0 0 0 0 0 0 0 0	48 0 2 14 5 0 42 0 3 3 0 0 0 0 0 0 0 0 0 0 0 0 3 1 1 51 29 24 22 16 2	74.2 55.1 56.2 73.1 62 65 67.2 84.1 71.2 70.1 55.2 48 66.1 65.1 68.2 79.1 74.2 63.2 70.1 70.1	43 33 43 42 41 55 55 55 79 67 48 45 29 52 45 55 59 41 44 44 57 53	9 13 13 18 21 17 17 24 19 20 15 14 18 20 15 14 18 20 21 24 21 24 21 24 21 24 21 20	5 12 13 17 15 16 17 22 19 15 13 17 22 19 15 13 18 18 19 22 21 18 20 20	2 3 3 4 5 3 6 6 6 4 4 4 5 5 5 5 2 7 7 3 5 5 4 7 8 7	15 11 15 27 16 23 24 14 21 32 29 12 23 37 25 15 29 28 11 16 24	76 73 52 80 55 47 69 77 65 87 49 60 58 54 41 87 72 67 78 76	0.60 1.95 2.06 2.09 2.18 2.22 2.26 2.28 2.35 2.39 2.43 2.43 2.43 2.44 2.44 2.44 2.48 2.49 2.50 2.53 2.54 2.56 2.57	0.78 0.80 1.02 0.94 0.92 1.20 1.17 0.94 1.38 1.09 1.02 1.08 1.34 1.07 1.08 1.34 1.07 1.02 0.92 0.86 1.04 1.10
25. Furbush, Charlie, Sea 5 2 48 0 0 46.1 28 15 14 3 16 53 2.72 0.95 26. Nathan, Joe, Tex 3 5 66 0 37 64.1 55 23 20 7 13 78 2.80 1.06 27. Rapada, Clay, NYY 3 0 70 0 0 38.1 29 14 12 2 17 38 2.82 1.20 28. Holland, Greg, KC 7 4 67 0 16 67 58 22 22 2 34 91 2.96 1.37 29. Smith, Joe, Cle 7 4 72 0 0 67 53 27 22 4 25 53 2.96 1.16 30. Jepsen, Kevin, LAA 3 2 49 0 2 44.2 39 17 15 3 12 38 3.02 1.14 31. Badenhop, Burke, TB 3	Rk. Name, 2012 team 1. Rodney, Fernando, TB 2. McGee, Jake, TB 3. Oliver, Darren, Tor 4. Cook, Ryan, Oak 5. Burton, Jared, Min 6. Ross, Robbie, Tex 7. Soriano, Rafael, NYY 8. O'Day, Darren, Bal 9. Herrera, Kelvin, KC 10. Jones, Nate, CWS 11. Davis, Wade, TB 12. Patton, Troy, Bal 13. Crain, Jesse, CWS 14. Strop, Pedro, Bal 15. Blevins, Jerry, Oak 16. Johnson, Jim, Bal 17. Wilhelmsen, Tom, Sea 18. Balfour, Grant, Oak 19. Janssen, Casey, Tor 20. Perkins, Glen, Min 21. Pestano, Vinnie, Cle 22. Villarreal, Brayan, Det		2 5 3 6 2 7 4 8 3 1 2 5 5 5 5 2 4 3 1 3 3 3	2 2 4 2 0 1 1 3 0 0 0 0 3 2 1 1 3 2 1 1 3 3	76 69 62 71 64 58 69 69 76 65 54 51 70 63 71 73 75 62 70 70 50	0 0 0 0 0 0 0 0 0 0 0 0 0 0 0 0 0 0 0	48 0 2 14 5 0 42 0 3 3 0 0 0 0 0 0 0 0 0 0 0 0 3 1 1 51 29 24 22 16 2	74.2 55.1 56.2 73.1 62 65 67.2 84.1 71.2 70.1 55.2 48 66.1 65.1 68.2 79.1 74.2 63.2 70.1 70.1	43 33 43 42 41 55 55 55 79 67 48 45 29 52 45 55 59 41 44 44 57 53	9 13 13 18 21 17 17 24 19 20 15 14 18 20 15 14 18 20 21 24 21 24 21 24 21 24 21 20	5 12 13 17 15 16 17 22 19 15 13 18 19 22 21 18 20 20 16	2 3 4 5 3 6 6 6 4 4 4 5 5 5 2 7 3 5 4 7 8 7 3 3	15 11 15 27 16 23 24 14 21 32 29 12 23 37 25 15 29 28 11 16 24	76 73 52 80 55 47 69 77 65 87 49 60 58 54 41 87 72 67 78 76	0.60 1.95 2.06 2.09 2.18 2.22 2.26 2.28 2.35 2.39 2.43 2.43 2.43 2.44 2.44 2.44 2.48 2.49 2.50 2.53 2.54 2.56 2.57	0.78 0.80 1.02 0.94 0.92 1.20 1.17 0.94 1.38 1.09 1.02 1.08 1.34 1.07 1.08 1.34 1.07 1.02 0.92 0.86 1.04 1.10
26. Nathan, Joe, Tex 3 5 66 0 37 64.1 55 23 20 7 13 78 2.80 1.06 27. Rapada, Clay, NYY 3 0 70 0 0 38.1 29 14 12 2 17 38 2.82 1.20 28. Holland, Greg, KC 7 4 67 0 16 67 58 22 22 2 34 91 2.96 1.37 29. Smith, Joe, Cle 7 4 72 0 0 67 53 27 22 4 25 53 2.96 1.16 30. Jepsen, Kevin, LAA 3 2 49 0 2 44.2 39 17 15 3 12 38 3.02 1.14 31. Badenhop, Burke, TB 3 2 66 0 62.1 63 24 21 6 12 42 3.03 1.20 32. Howell, J.P., TB 1 0 55 <td>Rk. Name, 2012 team 1. Rodney, Fernando, TB 2. McGee, Jake, TB 3. Oliver, Darren, Tor 4. Cook, Ryan, Oak 5. Burton, Jared, Min 6. Ross, Robbie, Tex 7. Soriano, Rafael, NYY 8. O'Day, Darren, Bal 9. Herrera, Kelvin, KC 10. Jones, Nate, CWS 11. Davis, Wade, TB 12. Patton, Troy, Bal 13. Crain, Jesse, CWS 14. Strop, Pedro, Bal 15. Blevins, Jerry, Oak 16. Johnson, Jim, Bal 17. Wilhelmsen, Tom, Sea 18. Balfour, Grant, Oak 19. Janssen, Casey, Tor 20. Perkins, Glen, Min 21. Pestano, Vinnie, Cle 22. Villarreal, Brayan, Det 23. Ayala, Luis, Bal</td> <td></td> <td>2 5 3 6 2 7 4 8 3 1 2 5 5 5 2 4 3 1 3 3 3 5</td> <td>2 2 4 2 0 1 1 3 0 0 0 0 0 3 2 1 1 1 3 2 1 1 3 5</td> <td>76 69 62 71 64 58 69 69 76 65 54 51 70 63 71 73 75 62 70 70 50</td> <td>0 0 0 0 0 0 0 0 0 0 0 0 0 0 0 0 0 0 0</td> <td>48 0 2 14 5 0 42 0 3 3 0 0 0 0 0 0 0 0 0 0 0 0 0 0 0 0</td> <td>74.2 55.1 56.2 73.1 62 65 67.2 78.4.1 71.2 70.1 55.2 48 66.1 68.2 79.1 74.2 63.2 79.1 74.2 70.1 55.2 48 66.1 68.2 79.1 74.2 70.1 70.2 70.1 70 54.2 75</td> <td>43 33 43 42 41 55 55 55 67 48 45 29 52 45 55 59 52 45 55 59 41 44 45 57 53 38</td> <td>9 13 13 18 21 17 17 24 19 20 15 14 18 20 21 24 21 24 21 24 21 24 21 20 21 22 23 24 25 20 20</td> <td>5 12 13 17 15 16 17 22 19 15 13 18 19 22 21 18 20 20 16</td> <td>2 3 4 5 3 6 6 4 4 5 5 5 2 7 3 5 4 7 8 7 3 7</td> <td>15 11 15 27 16 23 24 14 21 32 29 12 23 37 25 15 29 28 11 16 24</td> <td>76 73 52 80 55 47 69 69 77 65 87 49 60 58 54 41 87 72 67 78 76 66</td> <td>0.60 1.95 2.06 2.09 2.18 2.22 2.26 2.28 2.35 2.39 2.43 2.43 2.44 2.44 2.44 2.44 2.44 2.49 2.50 2.53 2.54 2.56 2.57 2.63</td> <td>0.78 0.80 1.02 0.94 0.92 1.20 1.17 0.94 1.17 0.94 1.19 1.38 1.09 1.02 1.08 1.34 1.07 1.02 1.11 0.92 0.86 1.04 1.10 1.21</td>	Rk. Name, 2012 team 1. Rodney, Fernando, TB 2. McGee, Jake, TB 3. Oliver, Darren, Tor 4. Cook, Ryan, Oak 5. Burton, Jared, Min 6. Ross, Robbie, Tex 7. Soriano, Rafael, NYY 8. O'Day, Darren, Bal 9. Herrera, Kelvin, KC 10. Jones, Nate, CWS 11. Davis, Wade, TB 12. Patton, Troy, Bal 13. Crain, Jesse, CWS 14. Strop, Pedro, Bal 15. Blevins, Jerry, Oak 16. Johnson, Jim, Bal 17. Wilhelmsen, Tom, Sea 18. Balfour, Grant, Oak 19. Janssen, Casey, Tor 20. Perkins, Glen, Min 21. Pestano, Vinnie, Cle 22. Villarreal, Brayan, Det 23. Ayala, Luis, Bal		2 5 3 6 2 7 4 8 3 1 2 5 5 5 2 4 3 1 3 3 3 5	2 2 4 2 0 1 1 3 0 0 0 0 0 3 2 1 1 1 3 2 1 1 3 5	76 69 62 71 64 58 69 69 76 65 54 51 70 63 71 73 75 62 70 70 50	0 0 0 0 0 0 0 0 0 0 0 0 0 0 0 0 0 0 0	48 0 2 14 5 0 42 0 3 3 0 0 0 0 0 0 0 0 0 0 0 0 0 0 0 0	74.2 55.1 56.2 73.1 62 65 67.2 78.4.1 71.2 70.1 55.2 48 66.1 68.2 79.1 74.2 63.2 79.1 74.2 70.1 55.2 48 66.1 68.2 79.1 74.2 70.1 70.2 70.1 70 54.2 75	43 33 43 42 41 55 55 55 67 48 45 29 52 45 55 59 52 45 55 59 41 44 45 57 53 38	9 13 13 18 21 17 17 24 19 20 15 14 18 20 21 24 21 24 21 24 21 24 21 20 21 22 23 24 25 20 20	5 12 13 17 15 16 17 22 19 15 13 18 19 22 21 18 20 20 16	2 3 4 5 3 6 6 4 4 5 5 5 2 7 3 5 4 7 8 7 3 7	15 11 15 27 16 23 24 14 21 32 29 12 23 37 25 15 29 28 11 16 24	76 73 52 80 55 47 69 69 77 65 87 49 60 58 54 41 87 72 67 78 76 66	0.60 1.95 2.06 2.09 2.18 2.22 2.26 2.28 2.35 2.39 2.43 2.43 2.44 2.44 2.44 2.44 2.44 2.49 2.50 2.53 2.54 2.56 2.57 2.63	0.78 0.80 1.02 0.94 0.92 1.20 1.17 0.94 1.17 0.94 1.19 1.38 1.09 1.02 1.08 1.34 1.07 1.02 1.11 0.92 0.86 1.04 1.10 1.21
26. Nathan, Joe, Tex 3 5 66 0 37 64.1 55 23 20 7 13 78 2.80 1.06 27. Rapada, Clay, NYY 3 0 70 0 0 38.1 29 14 12 2 17 38 2.82 1.20 28. Holland, Greg, KC 7 4 67 0 16 67 58 22 22 2 34 91 2.96 1.37 29. Smith, Joe, Cle 7 4 72 0 0 67 53 27 22 4 25 53 2.96 1.16 30. Jepsen, Kevin, LAA 3 2 49 0 2 44.2 39 17 15 3 12 38 3.02 1.14 31. Badenhop, Burke, TB 3 2 66 0 62.1 63 24 21 6 12 42 3.03 1.20 32. Howell, J.P., TB 1 0 55 <td>Rk. Name, 2012 team 1. Rodney, Fernando, TB 2. McGee, Jake, TB 3. Oliver, Darren, Tor 4. Cook, Ryan, Oak 5. Burton, Jared, Min 6. Ross, Robbie, Tex 7. Soriano, Rafael, NYY 8. O'Day, Darren, Bal 9. Herrera, Kelvin, KC 10. Jones, Nate, CWS 11. Davis, Wade, TB 12. Patton, Troy, Bal 13. Crain, Jesse, CWS 14. Strop, Pedro, Bal 15. Blevins, Jerry, Oak 16. Johnson, Jim, Bal 17. Wilhelmsen, Tom, Sea 18. Balfour, Grant, Oak 19. Janssen, Casey, Tor 20. Perkins, Glen, Min 21. Pestano, Vinnie, Cle 22. Villarreal, Brayan, Det 23. Ayala, Luis, Bal</td> <td></td> <td>2 5 3 6 2 7 4 8 3 1 2 5 5 5 2 4 3 1 3 3 3 5</td> <td>2 2 4 2 0 1 1 3 0 0 0 0 0 3 2 1 1 1 3 2 1 1 3 5 5 5</td> <td>76 69 62 71 64 58 69 69 76 65 54 51 70 63 71 73 75 62 70 70 50 66</td> <td>0 0 0 0 0 0 0 0 0 0 0 0 0 0 0 0 0 0 0</td> <td>48 0 2 14 5 0 42 0 3 3 0 0 0 0 0 0 0 0 0 0 0 0 0 0 0 0</td> <td>74.2 55.1 56.2 73.1 62 65 67.2 78.4.1 71.2 70.1 55.2 48 66.1 68.2 79.1 74.2 63.2 79.1 74.2 70.1 55.2 48 66.1 68.2 79.1 74.2 70.1 70.2 70.1 70 54.2 75</td> <td>43 33 43 44 55 55 49 79 67 48 45 29 52 45 55 59 41 47 53 38 81</td> <td>9 13 13 18 21 17 24 19 20 15 14 18 20 15 14 18 20 21 18 25 20 20 20 20 21 18 25 20 20 20 20 20 20 20</td> <td>5 12 13 17 15 16 17 22 19 15 13 18 19 22 21 18 20 20 16 22</td> <td>2 3 4 5 3 6 6 4 4 5 5 5 2 7 3 5 4 7 8 7 3 7</td> <td>15 11 15 27 16 23 24 14 21 32 29 12 23 37 25 15 29 28 11 16 24</td> <td>76 73 52 80 55 47 69 69 77 65 87 49 60 58 54 41 87 72 67 78 76 66 51</td> <td>0.60 1.95 2.06 2.09 2.18 2.22 2.26 2.28 2.35 2.39 2.43 2.43 2.44 2.44 2.44 2.44 2.44 2.49 2.50 2.53 2.55 2.55 2.55 2.57 2.63 2.64</td> <td>0.78 0.80 1.02 0.94 0.92 1.20 1.17 0.94 1.19 1.38 1.09 1.02 1.08 1.34 1.07 1.02 1.34 1.07 1.02 1.11 0.92 1.21 1.21 1.27</td>	Rk. Name, 2012 team 1. Rodney, Fernando, TB 2. McGee, Jake, TB 3. Oliver, Darren, Tor 4. Cook, Ryan, Oak 5. Burton, Jared, Min 6. Ross, Robbie, Tex 7. Soriano, Rafael, NYY 8. O'Day, Darren, Bal 9. Herrera, Kelvin, KC 10. Jones, Nate, CWS 11. Davis, Wade, TB 12. Patton, Troy, Bal 13. Crain, Jesse, CWS 14. Strop, Pedro, Bal 15. Blevins, Jerry, Oak 16. Johnson, Jim, Bal 17. Wilhelmsen, Tom, Sea 18. Balfour, Grant, Oak 19. Janssen, Casey, Tor 20. Perkins, Glen, Min 21. Pestano, Vinnie, Cle 22. Villarreal, Brayan, Det 23. Ayala, Luis, Bal		2 5 3 6 2 7 4 8 3 1 2 5 5 5 2 4 3 1 3 3 3 5	2 2 4 2 0 1 1 3 0 0 0 0 0 3 2 1 1 1 3 2 1 1 3 5 5 5	76 69 62 71 64 58 69 69 76 65 54 51 70 63 71 73 75 62 70 70 50 66	0 0 0 0 0 0 0 0 0 0 0 0 0 0 0 0 0 0 0	48 0 2 14 5 0 42 0 3 3 0 0 0 0 0 0 0 0 0 0 0 0 0 0 0 0	74.2 55.1 56.2 73.1 62 65 67.2 78.4.1 71.2 70.1 55.2 48 66.1 68.2 79.1 74.2 63.2 79.1 74.2 70.1 55.2 48 66.1 68.2 79.1 74.2 70.1 70.2 70.1 70 54.2 75	43 33 43 44 55 55 49 79 67 48 45 29 52 45 55 59 41 47 53 38 81	9 13 13 18 21 17 24 19 20 15 14 18 20 15 14 18 20 21 18 25 20 20 20 20 21 18 25 20 20 20 20 20 20 20	5 12 13 17 15 16 17 22 19 15 13 18 19 22 21 18 20 20 16 22	2 3 4 5 3 6 6 4 4 5 5 5 2 7 3 5 4 7 8 7 3 7	15 11 15 27 16 23 24 14 21 32 29 12 23 37 25 15 29 28 11 16 24	76 73 52 80 55 47 69 69 77 65 87 49 60 58 54 41 87 72 67 78 76 66 51	0.60 1.95 2.06 2.09 2.18 2.22 2.26 2.28 2.35 2.39 2.43 2.43 2.44 2.44 2.44 2.44 2.44 2.49 2.50 2.53 2.55 2.55 2.55 2.57 2.63 2.64	0.78 0.80 1.02 0.94 0.92 1.20 1.17 0.94 1.19 1.38 1.09 1.02 1.08 1.34 1.07 1.02 1.34 1.07 1.02 1.11 0.92 1.21 1.21 1.27
27. Rapada, Clay, NYY 3 0 70 0 0 38.1 29 14 12 2 17 38 2.82 1.20 28. Holland, Greg, KC 7 4 67 0 16 67 58 22 22 2 34 91 2.96 1.37 29. Smith, Joe, Cle 7 4 72 0 0 67 53 27 22 4 25 53 2.96 1.16 30. Jepsen, Kevin, LAA 3 2 49 0 2 44.2 39 17 15 3 12 38 3.02 1.14 31. Badenhop, Burke, TB 3 2 66 0 62.1 63 24 21 6 12 42 3.03 1.20 32. Howell, J.P., TB 1 0 55 0 0 50.1 39 17 17 7 22 42 3.04 1.21 33. Downs, Scott, LAA 1 1 57 0 9 45.2 43 17 16	Rk. Name, 2012 team 1. Rodney, Fernando, TB 2. McGee, Jake, TB 3. Oliver, Darren, Tor 4. Cook, Ryan, Oak 5. Burton, Jared, Min 6. Ross, Robbie, Tex 7. Soriano, Rafael, NYY 8. O'Day, Darren, Bal 9. Herrera, Kelvin, KC 10. Jones, Nate, CWS 11. Davis, Wade, TB 12. Patton, Troy, Bal 13. Crain, Jesse, CWS 14. Strop, Pedro, Bal 15. Blevins, Jerry, Oak 16. Johnson, Jim, Bal 17. Wilhelmsen, Tom, Sea 18. Balfour, Grant, Oak 19. Janssen, Casey, Tor 20. Perkins, Glen, Min 21. Pestano, Vinnie, Cle 22. Villarreal, Brayan, Det 23. Ayala, Luis, Bal 24. Robertson, David, NYY		2 5 3 6 2 7 4 8 3 1 2 5 5 5 2 4 3 1 3 3 3 5 2	2 2 4 2 0 1 1 3 0 0 0 0 3 2 1 1 1 3 2 1 1 1 3 5 5 5 7	76 69 62 71 64 58 69 65 54 51 70 63 71 73 75 62 70 70 50 66	0 0 0 0 0 0 0 0 0 0 0 0 0 0 0 0 0 0 0	48 0 2 14 5 0 42 0 3 3 0 0 0 0 0 0 0 0 0 0 0 0 0 0 0 0	74.2 55.1 56.2 73.1 62 65 67.2 78.4 70.1 55.2 48 66.1 68.2 79.1 74.2 70.1 55.2 48 66.1 68.2 79.1 74.2 70.1 70 54.2 75 60.2	43 33 43 42 41 55 55 49 79 67 48 45 29 52 45 55 59 41 44 45 55 59 41 44 57 53 38 81 52	9 13 13 13 18 21 17 24 19 20 15 14 18 20 21 14 18 20 21 18 25 20 20 20 20 27 19	5 12 13 17 15 16 17 22 19 15 13 18 19 22 21 18 20 20 16 22 18	2 3 4 5 3 6 6 4 4 5 5 2 7 3 5 4 7 8 7 3 7 5 5	15 11 15 27 16 23 24 14 21 32 29 12 23 37 25 15 29 28 11 16 24	76 73 52 80 55 47 69 67 78 76 66 51 81	0.60 1.95 2.06 2.09 2.18 2.22 2.26 2.28 2.35 2.39 2.43 2.43 2.44 2.44 2.44 2.44 2.44 2.49 2.50 2.53 2.54 2.55 2.57 2.63 2.64 2.67	0.78 0.80 1.02 0.94 0.92 1.20 1.17 0.94 1.19 1.38 1.09 1.02 1.08 1.34 1.07 1.02 1.11 0.92 0.86 1.04 1.10 1.21 1.27 1.17
28. Holland, Greg, KC 7 4 67 0 16 67 58 22 22 2 34 91 2.96 1.37 29. Smith, Joe, Cle 7 4 72 0 0 67 53 27 22 4 25 53 2.96 1.16 30. Jepsen, Kevin, LAA 3 2 49 0 2 44.2 39 17 15 3 12 38 3.02 1.14 31. Badenhop, Burke, TB 3 2 66 0 0 62.1 63 24 21 6 12 42 3.03 1.20 32. Howell, J.P., TB 1 0 55 0 0 50.1 39 17 17 7 22 42 3.04 1.21 33. Downs, Scott, LAA 1 1 57 0 9 45.2 43 17 16 3 17 32 3.15 1.31 34. Kelley, Shawn, Sea 2 4 <td>Rk. Name, 2012 team 1. Rodney, Fernando, TB 2. McGee, Jake, TB 3. Oliver, Darren, Tor 4. Cook, Ryan, Oak 5. Burton, Jared, Min 6. Ross, Robbie, Tex 7. Soriano, Rafael, NYY 8. O'Day, Darren, Bal 9. Herrera, Kelvin, KC 10. Jones, Nate, CWS 11. Davis, Wade, TB 12. Patton, Troy, Bal 13. Crain, Jesse, CWS 14. Strop, Pedro, Bal 15. Blevins, Jerry, Oak 16. Johnson, Jim, Bal 17. Wilhelmsen, Tom, Sea 18. Balfour, Grant, Oak 19. Janssen, Casey, Tor 20. Perkins, Glen, Min 21. Pestano, Vinnie, Cle 22. Villarreal, Brayan, Det 23. Ayala, Luis, Bal 24. Robertson, David, NYY 25. Furbush, Charlie, Sea</td> <td></td> <td>2 5 3 6 2 7 4 8 3 1 2 5 5 2 4 3 3 3 3 3 5 5 2 2 5</td> <td>2 2 4 2 0 1 1 3 0 0 0 0 0 3 2 1 1 3 2 1 1 3 2 1 1 3 5 5 5 7 2</td> <td>76 69 62 71 64 58 69 65 54 51 70 63 71 73 75 62 70 70 50 66 65 48</td> <td>0 0 0 0 0 0 0 0 0 0 0 0 0 0 0 0 0 0 0</td> <td>$\begin{array}{c} 48 \\ 0 \\ 2 \\ 14 \\ 5 \\ 0 \\ 42 \\ 0 \\ 3 \\ 0 \\ 0 \\ 0 \\ 0 \\ 0 \\ 0 \\ 0 \\ 0$</td> <td>74.2 55.1 56.2 73.1 62 65 67.2 67 84.1 70.1 55.2 48 66.1 65.2 79.1 74.2 63.2 79.1 74.2 63.2 70.1 54.2 75 60.2 46.1 </td> <td>43 33 42 41 55 55 49 79 67 48 45 29 52 45 55 59 41 44 44 57 53 38 81 52 28</td> <td>9 13 13 13 18 21 17 17 24 19 20 15 14 18 20 21 24 21 24 21 24 21 24 21 20 21 24 21 24 21 24 21 24 21 22 20 20 20 20 20 20 20 20 20 20 20 20 21 15</td> <td>5 12 13 17 15 16 17 19 15 13 18 18 19 22 21 18 20 16 22 18 10 20 16 22 18 14</td> <td>2 3 4 5 3 6 6 4 4 5 5 2 7 3 5 4 7 8 7 3 7 5 3 3 5 4 7 3 5 4 7 3 5 4 7 3 5 5 5 5 5 5 5 5 5 5 5 5 5</td> <td>15 11 15 27 16 23 24 14 21 32 29 12 23 37 25 15 29 28 11 16 24 19 16</td> <td>76 73 52 80 55 47 69 69 67 65 87 49 60 58 54 41 87 72 67 67 78 76 66 51 81 53 53</td> <td>0.60 1.95 2.06 2.09 2.18 2.22 2.26 2.28 2.35 2.39 2.43 2.43 2.44 2.44 2.44 2.44 2.44 2.50 2.53 2.54 2.56 2.57 2.63 2.64 2.67 2.72</td> <td>0.78 0.80 1.02 0.94 0.92 1.20 1.17 0.94 1.17 0.94 1.17 1.38 1.38 1.39 1.09 1.02 1.08 1.34 1.07 1.02 1.11 0.92 0.86 1.04 1.10 1.21 1.27 1.17 0.95</td>	Rk. Name, 2012 team 1. Rodney, Fernando, TB 2. McGee, Jake, TB 3. Oliver, Darren, Tor 4. Cook, Ryan, Oak 5. Burton, Jared, Min 6. Ross, Robbie, Tex 7. Soriano, Rafael, NYY 8. O'Day, Darren, Bal 9. Herrera, Kelvin, KC 10. Jones, Nate, CWS 11. Davis, Wade, TB 12. Patton, Troy, Bal 13. Crain, Jesse, CWS 14. Strop, Pedro, Bal 15. Blevins, Jerry, Oak 16. Johnson, Jim, Bal 17. Wilhelmsen, Tom, Sea 18. Balfour, Grant, Oak 19. Janssen, Casey, Tor 20. Perkins, Glen, Min 21. Pestano, Vinnie, Cle 22. Villarreal, Brayan, Det 23. Ayala, Luis, Bal 24. Robertson, David, NYY 25. Furbush, Charlie, Sea		2 5 3 6 2 7 4 8 3 1 2 5 5 2 4 3 3 3 3 3 5 5 2 2 5	2 2 4 2 0 1 1 3 0 0 0 0 0 3 2 1 1 3 2 1 1 3 2 1 1 3 5 5 5 7 2	76 69 62 71 64 58 69 65 54 51 70 63 71 73 75 62 70 70 50 66 65 48	0 0 0 0 0 0 0 0 0 0 0 0 0 0 0 0 0 0 0	$\begin{array}{c} 48 \\ 0 \\ 2 \\ 14 \\ 5 \\ 0 \\ 42 \\ 0 \\ 3 \\ 0 \\ 0 \\ 0 \\ 0 \\ 0 \\ 0 \\ 0 \\ 0$	74.2 55.1 56.2 73.1 62 65 67.2 67 84.1 70.1 55.2 48 66.1 65.2 79.1 74.2 63.2 79.1 74.2 63.2 70.1 54.2 75 60.2 46.1	43 33 42 41 55 55 49 79 67 48 45 29 52 45 55 59 41 44 44 57 53 38 81 52 28	9 13 13 13 18 21 17 17 24 19 20 15 14 18 20 21 24 21 24 21 24 21 24 21 20 21 24 21 24 21 24 21 24 21 22 20 20 20 20 20 20 20 20 20 20 20 20 21 15	5 12 13 17 15 16 17 19 15 13 18 18 19 22 21 18 20 16 22 18 10 20 16 22 18 14	2 3 4 5 3 6 6 4 4 5 5 2 7 3 5 4 7 8 7 3 7 5 3 3 5 4 7 3 5 4 7 3 5 4 7 3 5 5 5 5 5 5 5 5 5 5 5 5 5	15 11 15 27 16 23 24 14 21 32 29 12 23 37 25 15 29 28 11 16 24 19 16	76 73 52 80 55 47 69 69 67 65 87 49 60 58 54 41 87 72 67 67 78 76 66 51 81 53 53	0.60 1.95 2.06 2.09 2.18 2.22 2.26 2.28 2.35 2.39 2.43 2.43 2.44 2.44 2.44 2.44 2.44 2.50 2.53 2.54 2.56 2.57 2.63 2.64 2.67 2.72	0.78 0.80 1.02 0.94 0.92 1.20 1.17 0.94 1.17 0.94 1.17 1.38 1.38 1.39 1.09 1.02 1.08 1.34 1.07 1.02 1.11 0.92 0.86 1.04 1.10 1.21 1.27 1.17 0.95
29. Smith, Joe, Cle 7 4 72 0 0 67 53 27 22 4 25 53 2.96 1.16 30. Jepsen, Kevin, LAA 3 2 49 0 2 44.2 39 17 15 3 12 38 3.02 1.14 31. Badenhop, Burke, TB 3 2 66 0 0 62.1 63 24 21 6 12 42 3.03 1.20 32. Howell, J.P., TB 1 0 55 0 0 50.1 39 17 17 7 22 42 3.04 1.21 33. Downs, Scott, LAA 1 1 57 0 9 45.2 43 17 16 3 17 32 3.15 1.31 34. Kelley, Shawn, Sea 2 4 47 0 0 44.1 43 20 16 5 15 45 3.25 1.31 35. Adams, Mike, Tex 5 3 61 0 1 52.1 56 21	Rk. Name, 2012 team 1. Rodney, Fernando, TB 2. McGee, Jake, TB 3. Oliver, Darren, Tor 4. Cook, Ryan, Oak 5. Burton, Jared, Min 6. Ross, Robbie, Tex 7. Soriano, Rafael, NYY 8. O'Day, Darren, Bal 9. Herrera, Kelvin, KC 10. Jones, Nate, CWS 11. Davis, Wade, TB 12. Patton, Troy, Bal 13. Crain, Jesse, CWS 14. Strop, Pedro, Bal 15. Blevins, Jerry, Oak 16. Johnson, Jim, Bal 17. Wilhelmsen, Tom, Sea 18. Balfour, Grant, Oak 19. Janssen, Casey, Tor 20. Perkins, Glen, Min 21. Pestano, Vinnie, Cle 22. Villarreal, Brayan, Det 23. Ayala, Luis, Bal 24. Robertson, David, NYY 25. Furbush, Charlie, Sea 26. Nathan, Joe, Tex		2 5 3 6 3 6 2 7 4 8 3 1 2 5 5 2 4 3 1 3 3 3 5 5 2 2 5 3	2 2 4 2 0 1 1 3 0 0 0 0 0 0 3 2 1 1 3 2 1 1 3 2 1 1 3 5 5 5 7 7 2 5	76 69 62 71 64 58 69 65 54 51 70 63 71 73 75 62 70 50 66 65 48 66	0 0 0 0 0 0 0 0 0 0 0 0 0 0 0 0 0 0 0	48 0 2 14 5 0 42 0 3 0 0 0 0 0 0 0 0 0 0 1 51 29 24 22 16 2 0 1 2 0 37	74.2 55.1 56.2 73.1 62 65 67.2 84.1 70.1 55.2 48 66.1 65.1 68.2 79.1 74.2 63.2 70.1 54.2 75 60.2 46.1	43 33 43 43 42 41 55 55 49 79 67 48 45 29 52 45 59 41 44 57 53 38 81 52 28 55	9 13 13 13 18 21 17 17 24 19 20 15 14 18 20 21 24 21 24 21 24 21 24 21 24 21 24 21 24 21 24 21 24 21 24 21 18 25 20 20 20 20 21 15 23	5 12 13 17 15 16 17 19 15 13 18 18 19 22 21 18 20 20 16 22 18 14 20	2 3 4 5 3 6 6 4 4 5 5 2 7 3 5 4 7 8 7 3 7 5 3 7 7	15 11 15 27 16 23 24 14 21 32 29 12 23 37 25 15 29 28 11 16 24 19 16 13	76 73 52 80 55 47 69 69 77 65 87 49 60 58 54 41 87 72 67 68 54 41 87 72 67 78 76 66 51 81 53 78	0.60 1.95 2.06 2.09 2.18 2.22 2.26 2.28 2.39 2.43 2.43 2.43 2.44 2.44 2.44 2.44 2.44 2.49 2.50 2.53 2.54 2.56 2.57 2.63 2.64 2.67 2.72 2.80	0.78 0.80 1.02 0.94 0.92 1.20 1.17 0.94 1.17 0.91 1.17 0.92 1.17 0.94 1.17 0.91 1.18 1.09 1.02 1.08 1.34 1.07 1.02 1.11 0.92 0.86 1.04 1.10 1.21 1.27 1.17 0.95 1.06
30. Jepsen, Kevin, LAA 3 2 49 0 2 44.2 39 17 15 3 12 38 3.02 1.14 31. Badenhop, Burke, TB 3 2 66 0 0 62.1 63 24 21 6 12 42 3.03 1.20 32. Howell, J.P., TB 1 0 55 0 0 50.1 39 17 17 7 22 42 3.04 1.21 33. Downs, Scott, LAA 1 1 57 0 9 45.2 43 17 16 3 17 32 3.15 1.31 34. Kelley, Shawn, Sea 2 4 47 0 0 44.1 43 20 16 5 15 45 3.25 1.31 35. Adams, Mike, Tex 5 3 61 0 1 52.1 56 21 19 4 17 45 3.27 1.39	Rk. Name, 2012 team 1. Rodney, Fernando, TB 2. McGee, Jake, TB 3. Oliver, Darren, Tor 4. Cook, Ryan, Oak 5. Burton, Jared, Min 6. Ross, Robbie, Tex 7. Soriano, Rafael, NYY 8. O'Day, Darren, Bal 9. Herrera, Kelvin, KC 10. Jones, Nate, CWS 11. Davis, Wade, TB 12. Patton, Troy, Bal 13. Crain, Jesse, CWS 14. Strop, Pedro, Bal 15. Blevins, Jerry, Oak 16. Johnson, Jim, Bal 17. Wilhelmsen, Tom, Sea 18. Balfour, Grant, Oak 19. Janssen, Casey, Tor 20. Perkins, Glen, Min 21. Pestano, Vinnie, Cle 22. Villarreal, Brayan, Det 23. Ayala, Luis, Bal 24. Robertson, David, NYY 25. Furbush, Charlie, Sea 26. Nathan, Joe, Tex 27. Rapada, Clay, NYY		2 5 3 6 2 7 4 8 3 1 2 5 5 5 2 4 3 3 3 5 5 2 5 3 3 3	2 2 4 2 0 1 1 1 3 0 0 0 0 0 0 3 2 1 1 1 3 2 1 1 1 3 5 5 7 7 2 2 5 0	76 69 62 71 64 58 69 69 65 54 51 70 63 71 75 62 70 50 66 65 48 66 70	0 0 0 0 0 0 0 0 0 0 0 0 0 0 0 0 0 0 0	48 0 2 14 5 0 42 0 0 0 0 0 0 0 0 0 0 0 1 51 29 24 22 16 2 0 1 2 0 37 0	74.2 55.1 56.2 73.1 62 65 67.2 67 84.1 71.2 70.1 55.2 48 66.1 65.1 68.2 79.1 74.2 63.2 70.1 54.2 75.6 60.2 46.1 64.1 38.1	43 33 43 34 42 41 55 55 49 79 67 48 45 29 52 45 55 59 41 44 57 53 38 81 52 28 55 29	9 13 13 13 18 21 17 17 17 19 20 15 14 18 20 21 24 21 18 20 21 24 21 18 25 20 20 20 21 18 25 20 20 20 20 21 18 25 20 20 20 20 21 18 25 20 20 21 15 23 14	5 12 13 17 15 16 17 17 19 19 15 13 18 18 19 22 21 18 20 21 18 20 21 18 20 16 22 18 14 20 12	2 3 4 5 3 6 6 4 4 5 5 5 2 7 3 5 4 7 8 7 3 7 5 3 7 2 2 7 3 5 2 7 3 5 5 2 7 7 3 5 5 2 7 7 3 5 5 5 5 5 5 5 5 5 5 5 5 5	15 11 15 27 16 23 24 14 21 32 29 12 23 37 25 15 29 28 11 16 24 19 16 13 17	76 73 52 80 55 47 69 77 65 87 49 60 58 54 41 87 72 67 78 76 66 51 81 53 78 38	0.60 1.95 2.06 2.09 2.18 2.22 2.28 2.35 2.39 2.43 2.43 2.44 2.44 2.44 2.44 2.44 2.44 2.44 2.50 2.53 2.54 2.56 2.57 2.63 2.64 2.67 2.67 2.72 2.80 2.82	0.78 0.80 1.02 0.94 0.92 1.20 1.17 0.94 1.19 1.38 1.09 1.02 1.08 1.34 1.09 1.02 1.08 1.34 1.07 1.02 1.08 1.34 1.07 1.02 1.11 0.92 0.86 1.04 1.10 1.21 1.27 1.17 0.95 1.06 1.20
31.Badenhop, Burke, TB32660062.1632421612423.031.2032.Howell, J.P., TB10550050.1391717722423.041.2133.Downs, Scott, LAA11570945.2431716317323.151.3134.Kelley, Shawn, Sea24470044.1432016515453.251.3135.Adams, Mike, Tex53610152.1562119417453.271.39	Rk. Name, 2012 team 1. Rodney, Fernando, TB 2. McGee, Jake, TB 3. Oliver, Darren, Tor 4. Cook, Ryan, Oak 5. Burton, Jared, Min 6. Ross, Robbie, Tex 7. Soriano, Rafael, NYY 8. O'Day, Darren, Bal 9. Herrera, Kelvin, KC 10. Jones, Nate, CWS 11. Davis, Wade, TB 12. Patton, Troy, Bal 13. Crain, Jesse, CWS 14. Strop, Pedro, Bal 15. Blevins, Jerry, Oak 16. Johnson, Jim, Bal 17. Wilhelmsen, Tom, Sea 18. Balfour, Grant, Oak 19. Janssen, Casey, Tor 20. Perkins, Glen, Min 21. Pestano, Vinnie, Cle 22. Villarreal, Brayan, Det 23. Ayala, Luis, Bal 24. Robertson, David, NYY 25. Furbush, Charlie, Sea 26. Nathan, Joe, Tex 27. Rapada, Clay, NYY 28.		2 5 3 6 2 7 4 8 3 1 2 5 5 5 2 4 3 3 3 5 2 2 5 3 3 7	2 2 4 2 0 1 1 1 3 0 0 0 0 0 3 2 1 1 3 2 1 1 3 5 5 5 7 7 2 2 5 0 0 4	76 69 62 71 64 58 69 69 76 65 54 51 70 63 71 73 75 62 70 50 66 65 48 66 70 67	0 0 0 0 0 0 0 0 0 0 0 0 0 0 0 0 0 0 0	48 0 2 14 5 0 42 0 0 0 0 0 0 0 0 0 0 0 0 0 0 1 2 16 2 0 37 0 16	74.2 55.1 56.2 73.1 62 65 67.2 67 84.1 71.2 70.1 55.2 48 66.1 65.1 68.2 79.1 74.2 63.2 70.1 54.2 75 60.2 75 60.2 75 60.2 76.1 70 54.2 75 60.2 75 60.2 75 60.2 75 60.2 75 60.2 75 60.2 66.1 64.1 38.1 67	43 33 43 33 43 41 55 55 49 79 67 48 45 29 52 45 55 59 41 44 57 53 38 81 52 28 55 29 58	9 13 17 17 17 17 17 17 14 18 20 21 14 25 20 20 27 19 15 23 14 22	5 12 13 17 15 16 17 17 19 15 13 18 18 19 22 21 18 20 21 18 20 16 22 18 14 20 12 22	2 3 4 5 3 6 6 4 4 5 5 5 2 7 7 3 5 4 7 3 7 5 3 7 5 2 2 2 7 3 5 5 2 2 7 3 5 5 5 5 5 5 5 5 5 5 5 5 5	15 11 15 27 16 23 24 14 21 32 29 12 23 37 25 15 29 28 11 16 24 19 16 13 17 34	76 73 52 80 55 47 69 77 65 87 49 60 58 54 41 87 72 67 78 76 66 51 81 53 78 38 91	0.60 1.95 2.06 2.09 2.18 2.22 2.28 2.35 2.39 2.43 2.43 2.44 2.44 2.44 2.48 2.49 2.50 2.53 2.54 2.56 2.57 2.63 2.64 2.67 2.67 2.72 2.80 2.82 2.96	0.78 0.80 1.02 0.94 0.92 1.20 1.17 0.94 1.19 1.38 1.09 1.02 1.08 1.34 1.07 1.02 1.08 1.34 1.07 1.02 1.11 0.92 0.86 1.04 1.10 1.21 1.27 1.17 0.95 1.06 1.20 1.37
32. Howell, J.P., TB 1 0 55 0 0 50.1 39 17 17 7 22 42 3.04 1.21 33. Downs, Scott, LAA 1 1 57 0 9 45.2 43 17 16 3 17 32 3.15 1.31 34. Kelley, Shawn, Sea 2 4 47 0 0 44.1 43 20 16 5 15 45 3.25 1.31 35. Adams, Mike, Tex 5 3 61 0 1 52.1 56 21 19 4 17 45 3.27 1.39	Rk. Name, 2012 team 1. Rodney, Fernando, TB 2. McGee, Jake, TB 3. Oliver, Darren, Tor 4. Cook, Ryan, Oak 5. Burton, Jared, Min 6. Ross, Robbie, Tex 7. Soriano, Rafael, NYY 8. O'Day, Darren, Bal 9. Herrera, Kelvin, KC 10. Jones, Nate, CWS 11. Davis, Wade, TB 12. Patton, Troy, Bal 13. Crain, Jesse, CWS 14. Strop, Pedro, Bal 15. Blevins, Jerry, Oak 16. Johnson, Jim, Bal 17. Wilhelmsen, Tom, Sea 18. Balfour, Grant, Oak 19. Janssen, Casey, Tor 20. Perkins, Glen, Min 21. Pestano, Vinnie, Cle 22. Villarreal, Brayan, Det 23. Ayala, Luis, Bal 24. Robertson, David, NYY 25. Furbush, Charlie, Sea 26. Nathan, Joe, Tex 27. Rapada, Clay, NYY 28.		2 5 3 6 2 7 4 8 3 1 2 5 5 5 2 4 3 1 3 3 5 5 2 4 3 3 5 5 5 3 3 7 7 7	2 2 4 2 0 1 1 3 0 0 0 0 0 3 2 1 1 3 2 2 1 1 3 3 5 5 5 7 7 2 5 0 0 4 4	76 69 62 71 64 58 69 69 76 65 54 51 70 63 711 73 75 62 70 50 66 65 48 66 70 67	0 0 0 0 0 0 0 0 0 0 0 0 0 0 0 0 0 0 0	48 0 2 14 5 0 42 0 0 0 0 0 0 0 0 0 0 0 0 0 1 29 24 22 16 2 0 37 0 16 0	74.2 55.1 56.2 73.1 62 65 67.2 84.1 71.2 70.1 55.2 48 66.1 65.1 68.2 79.1 74.2 63.2 70.1 70 54.2 75 60.2 46.1 63.1 64.1 38.1 67	43 33 43 34 42 41 55 55 79 67 48 45 29 52 45 55 59 41 44 57 53 38 81 52 28 55 29 58 53	9 13 13 13 13 13 13 13 13 13 13 13 13 13 13 13 13 13 13 13 14 18 20 21 24 21 24 21 24 21 24 21 24 21 24 21 18 25 20 27 15 23 14 22 27	5 12 13 17 15 16 17 22 19 15 13 18 18 19 22 21 18 20 21 18 20 16 22 18 14 20 12 22 22	2 3 4 5 3 6 6 4 4 5 5 5 2 7 3 5 4 7 3 7 5 3 7 5 3 7 5 3 7 5 4 4 7 8 7 3 7 5 4 4 4 5 5 5 5 2 7 7 3 5 5 5 5 5 5 5 5 5 5 5 5 5	15 11 15 27 16 23 24 14 21 32 29 12 23 37 25 15 29 28 11 16 24 19 16 13 17 34 25	76 73 52 80 55 47 69 69 77 65 87 49 60 58 54 41 87 72 67 78 76 66 51 81 53 78 38 91 53	0.60 1.95 2.06 2.09 2.18 2.22 2.28 2.35 2.39 2.43 2.43 2.44 2.44 2.44 2.48 2.49 2.50 2.53 2.54 2.56 2.57 2.63 2.64 2.67 2.63 2.64 2.67 2.80 2.82 2.96	0.78 0.80 1.02 0.94 0.92 1.20 1.17 0.94 1.17 0.94 1.17 0.94 1.17 0.94 1.19 1.38 1.09 1.08 1.34 1.07 1.11 0.92 0.86 1.04 1.10 1.27 1.17 0.95 1.06 1.20 1.37 1.16
33. Downs, Scott, LAA 1 1 57 0 9 45.2 43 17 16 3 17 32 3.15 1.31 34. Kelley, Shawn, Sea 2 4 47 0 0 44.1 43 20 16 5 15 45 3.25 1.31 35. Adams, Mike, Tex 5 3 61 0 1 52.1 56 21 19 4 17 45 3.27 1.39	Rk. Name, 2012 team 1. Rodney, Fernando, TB 2. McGee, Jake, TB 3. Oliver, Darren, Tor 4. Cook, Ryan, Oak 5. Burton, Jared, Min 6. Ross, Robbie, Tex 7. Soriano, Rafael, NYY 8. O'Day, Darren, Bal 9. Herrera, Kelvin, KC 10. Jones, Nate, CWS 11. Davis, Wade, TB 12. Patton, Troy, Bal 13. Crain, Jesse, CWS 14. Strop, Pedro, Bal 15. Blevins, Jerry, Oak 16. Johnson, Jim, Bal 17. Wilhelmsen, Tom, Sea 18. Balfour, Grant, Oak 19. Janssen, Casey, Tor 20. Perkins, Glen, Min 21. Pestano, Vinnie, Cle 22. Villarreal, Brayan, Det 23. Ayala, Luis, Bal 24. Robertson, David, NYY 25. Furbush, Charlie, Sea 26. Nathan, Joe, Tex 27. Rapada, Clay, NYY 28.		2 5 3 6 2 7 4 8 3 1 2 5 5 5 2 4 3 3 3 5 2 2 4 3 3 5 5 5 3 3 7 7 7 7 3	2 2 4 2 0 1 1 3 0 0 0 0 3 2 1 1 1 3 2 2 1 1 1 3 5 5 5 7 2 5 0 0 4 4 4 2	76 69 62 71 64 58 69 69 76 65 54 51 70 63 711 73 75 62 70 50 66 65 48 66 70 70 50 66 67 72 49	0 0 0 0 0 0 0 0 0 0 0 0 0 0 0 0 0 0 0	48 0 2 14 5 0 42 0 3 0 0 0 0 0 0 0 0 0 0 0 29 24 22 16 2 0 37 0 16 0 2	74.2 55.1 56.2 73.1 62 65 67.2 84.1 71.2 70.1 55.2 48 66.1 65.1 68.2 70.1 55.2 48 66.1 68.2 70.1 74.2 63.2 70.1 70 54.2 75 60.2 46.1 38.1 67 67 44.2	43 33 43 33 43 42 41 55 55 9 67 48 45 29 52 45 55 59 41 44 57 53 38 81 52 28 55 29 58 53 39	9 13 17 17 17 17	5 12 13 17 15 16 17 22 19 19 15 13 18 18 19 22 21 18 20 16 22 18 14 20 16 22 18 14 20 12 22 15	2 3 4 5 3 6 6 4 4 5 5 5 2 7 7 3 5 4 7 8 7 3 7 5 3 7 5 3 7 5 3 7 2 2 4 4 3 5 5 5 5 2 2 7 3 5 5 5 5 5 5 5 5 5 5 5 5 5	15 11 15 27 16 23 24 14 21 32 29 12 23 37 25 15 29 28 11 16 24 19 16 13 17 34 25 12	76 73 52 80 55 47 69 69 77 65 87 49 60 58 54 41 87 72 67 78 76 66 51 81 53 38 91 53 38	0.60 1.95 2.06 2.09 2.18 2.22 2.26 2.28 2.35 2.39 2.43 2.43 2.43 2.44 2.44 2.44 2.48 2.49 2.50 2.53 2.54 2.56 2.57 2.63 2.64 2.67 2.72 2.82 2.96 2.96 3.02	0.78 0.80 1.02 0.94 0.92 1.20 1.17 0.94 1.19 1.38 1.09 1.38 1.09 1.34 1.07 1.08 1.34 1.07 1.02 0.86 1.04 1.10 1.21 1.27 1.17 0.95 1.06 1.20 1.37 1.16
34. Kelley, Shawn, Sea 2 4 47 0 0 44.1 43 20 16 5 15 45 3.25 1.31 35. Adams, Mike, Tex 5 3 61 0 1 52.1 56 21 19 4 17 45 3.27 1.39	Rk. Name, 2012 team 1. Rodney, Fernando, TB 2. McGee, Jake, TB 3. Oliver, Darren, Tor 4. Cook, Ryan, Oak 5. Burton, Jared, Min 6. Ross, Robbie, Tex 7. Soriano, Rafael, NYY 8. O'Day, Darren, Bal 9. Herrera, Kelvin, KC 10. Jones, Nate, CWS 11. Davis, Wade, TB 12. Patton, Troy, Bal 13. Crain, Jesse, CWS 14. Strop, Pedro, Bal 15. Blevins, Jerry, Oak 16. Johnson, Jim, Bal 17. Wilhelmsen, Tom, Sea 18. Balfour, Grant, Oak 19. Janssen, Casey, Tor 20. Perkins, Glen, Min 21. Pestano, Vinnie, Cle 22. Villarreal, Brayan, Det 23. Ayala, Luis, Bal 24. Robertson, David, NYY 25. Furbush, Charlie, Sea 26. Nathan, Joe, Tex 27. Rapada, Clay, NYY 28.		2 5 3 6 2 7 4 8 3 1 2 5 5 5 2 4 3 3 3 5 2 2 5 3 3 3 7 7 7 7 3 3 3	2 2 4 2 0 1 1 3 0 0 0 0 0 3 2 1 1 1 3 2 1 1 1 3 5 5 5 7 7 2 5 0 0 4 4 4 2 2	76 69 62 71 64 58 69 76 65 54 51 70 63 71 73 75 62 70 50 66 65 48 66 70 67 72 49 66	0 0 0 0 0 0 0 0 0 0 0 0 0 0 0 0 0 0 0	48 0 2 14 5 0 42 0 3 0 0 0 0 0 0 0 0 0 0 0 1 51 29 24 22 16 2 0 37 0 16 0 2 0	74.2 55.1 56.2 73.1 62 65 67.2 84.1 71.2 70.1 55.2 48 66.1 65.1 68.2 79.1 74.2 63.2 70.1 70 54.2 75 60.2 46.1 64.1 64.1 64.1 64.1 64.1 64.1 64.1 64.1 67 67 62.1	43 33 43 33 43 42 41 55 55 49 79 67 48 45 29 52 45 55 59 41 44 57 53 38 81 52 28 55 29 58 53 39 63	9 13 13 13 18 21 17 74 19 20 15 14 18 20 21 24 21 18 20 21 24 21 18 25 20 20 27 19 15 23 14 22 23 14 22 27 17 24	5 12 13 17 15 16 17 22 19 19 15 13 18 18 22 21 18 20 16 22 118 20 16 22 18 14 20 12 22 15 21	2 3 4 5 3 6 6 4 4 4 5 5 5 2 7 3 5 4 7 3 5 4 7 3 7 5 3 7 5 3 7 5 3 7 5 3 6 6 6 6 6 7 7 7 8 7 7 5 5 5 5 5 5 5 5 5 5 5 5 5	15 11 15 27 16 23 24 14 21 32 29 12 23 37 25 15 29 28 11 16 24 28 14 19 16 13 17 34 25 12	76 73 52 80 55 47 69 69 77 65 87 49 60 58 54 41 87 72 67 78 76 66 51 81 53 38 91 53 38 42	0.60 1.95 2.06 2.09 2.18 2.22 2.26 2.35 2.39 2.43 2.43 2.44 2.44 2.44 2.44 2.44 2.44 2.49 2.50 2.53 2.54 2.56 2.57 2.63 2.64 2.67 2.72 2.63 2.64 2.67 2.72 2.80 2.96 2.96 3.02 3.03	0.78 0.80 1.02 0.94 0.92 1.20 1.17 0.94 1.19 1.38 1.09 1.02 1.08 1.34 1.07 1.02 1.11 0.92 1.10 1.21 1.10 1.21 1.27 1.17 0.95 1.06 1.20 1.37 1.16 1.14
35. Adams, Mike, Tex 5 3 61 0 1 52.1 56 21 19 4 17 45 3.27 1.39	Rk. Name, 2012 team 1. Rodney, Fernando, TB 2. McGee, Jake, TB 3. Oliver, Darren, Tor 4. Cook, Ryan, Oak 5. Burton, Jared, Min 6. Ross, Robbie, Tex 7. Soriano, Rafael, NYY 8. O'Day, Darren, Bal 9. Herrera, Kelvin, KC 10. Jones, Nate, CWS 11. Davis, Wade, TB 12. Patton, Troy, Bal 13. Crain, Jesse, CWS 14. Strop, Pedro, Bal 15. Blevins, Jerry, Oak 16. Johnson, Jim, Bal 17. Wilhelmsen, Tom, Sea 18. Balfour, Grant, Oak 19. Janssen, Casey, Tor 20. Perkins, Glen, Min 21. Pestano, Vinnie, Cle 22. Villarreal, Brayan, Det 23. Ayala, Luis, Bal 24. Robertson, David, NYY 25. Furbush, Charlie, Sea 26. Nathan, Joe, Tex 27. Rapada, Clay, NYY 28.		2 5 3 6 2 7 4 8 3 1 2 5 5 5 2 4 4 3 1 2 5 5 5 2 4 4 3 3 3 5 2 5 5 5 5 2 5 5 7 7 7 7 3 3 7 7 7 3 3 1 1	2 2 4 2 0 1 1 3 0 0 0 0 0 0 3 2 1 1 1 3 2 1 1 1 3 2 1 1 1 3 5 5 5 7 7 2 5 0 0 4 4 4 2 2 0 0 0 0 0 0 0 0 0 0 0 0 0	76 69 62 71 64 58 69 65 54 51 70 63 71 73 75 62 70 50 66 65 48 66 70 67 72 49 66 55	0 0 0 0 0 0 0 0 0 0 0 0 0 0 0 0 0 0 0	48 0 2 14 5 0 42 0 3 0 0 0 0 0 0 0 0 0 1 51 29 24 22 16 2 0 37 0 37 0 2 0 37 0 2 0 37 0 2 0 0 0 0 0 0 0 0 0 0 0 0	74.2 55.1 56.2 73.1 62 65 67.2 67 84.1 70.1 55.2 48 66.1 65.2 70.1 55.2 48 66.1 68.2 79.1 74.2 63.2 70.1 70 54.2 75 60.2 46.1 38.1 38.1 67 67 67 67 67 67 62.1 50.1	43 33 43 34 42 41 55 55 49 79 67 48 45 29 52 45 55 59 41 44 57 53 38 81 52 28 55 29 58 53 39 63 39	9 13 13 13 18 21 17 24 19 20 15 14 18 20 15 14 18 20 21 18 20 21 18 25 20 20 27 19 15 23 14 22 27 17 24 17	5 12 13 17 15 16 17 22 19 19 15 13 18 19 22 21 18 20 16 22 18 14 20 16 22 18 14 20 12 22 15 21 17	2 3 3 4 5 3 6 6 4 4 4 5 5 5 2 7 3 5 4 7 3 5 4 7 3 7 5 3 7 5 3 7 5 3 7 5 3 7 7 5 3 7 7 5 3 7 7 5 3 7 7 5 5 2 7 7 3 5 5 5 2 7 7 3 5 5 5 2 7 7 3 5 5 5 2 7 7 3 5 5 5 2 7 7 3 5 5 5 5 5 5 5 5 5 7 7 5 5 5 7 7 7 5 5 7 7 7 5 5 7 7 7 5 5 7 7 7 5 3 7 7 5 3 7 7 5 3 7 7 5 3 7 7 5 3 7 7 5 3 7 7 5 3 7 7 5 3 7 7 5 3 7 7 5 3 7 7 5 3 7 7 5 3 3 7 7 5 3 3 7 7 5 3 3 7 7 5 3 3 7 7 5 3 3 7 7 5 3 3 7 7 5 3 3 7 7 5 3 3 7 7 5 3 7 7 5 3 7 7 5 3 7 7 5 3 7 7 5 3 7 7 5 3 7 7 5 3 7 7 7 5 3 7 7 7 7 7 7 7 7 7 7 7 7 7	15 11 15 27 16 23 24 14 21 32 29 12 23 37 25 15 29 28 11 16 24 28 14 19 16 13 17 34 25 12 22	76 73 52 80 55 47 69 69 77 65 87 49 60 58 54 41 87 72 67 78 76 66 51 81 53 38 91 53 38 42 42	0.60 1.95 2.06 2.09 2.18 2.22 2.26 2.28 2.35 2.39 2.43 2.43 2.44 2.44 2.44 2.44 2.44 2.49 2.50 2.53 2.54 2.55 2.57 2.63 2.64 2.67 2.72 2.80 2.80 2.82 2.96 3.02 3.03 3.04	0.78 0.80 1.02 0.94 0.92 1.20 1.17 0.94 1.19 1.38 1.09 1.02 1.08 1.34 1.07 1.02 1.11 0.92 1.11 0.92 1.04 1.10 1.21 1.27 1.17 0.95 1.06 1.20 1.37 1.16 1.14 1.20 1.21
	Rk. Name, 2012 team 1. Rodney, Fernando, TB 2. McGee, Jake, TB 3. Oliver, Darren, Tor 4. Cook, Ryan, Oak 5. Burton, Jared, Min 6. Ross, Robbie, Tex 7. Soriano, Rafael, NYY 8. O'Day, Darren, Bal 9. Herrera, Kelvin, KC 10. Jones, Nate, CWS 11. Davis, Wade, TB 12. Patton, Troy, Bal 13. Crain, Jesse, CWS 14. Strop, Pedro, Bal 15. Blevins, Jerry, Oak 16. Johnson, Jim, Bal 17. Wilhelmsen, Tom, Sea 18. Balfour, Grant, Oak 19. Janssen, Casey, Tor 20. Perkins, Glen, Min 21. Pestano, Vinnie, Cle 22. Villarreal, Brayan, Det 23. Ayala, Luis, Bal 24. Robertson, David, NYY 25. Furbush, Charlie, Sea 26. Nathan, Joe, Tex 27. Rapada, Clay, NYY 28.		2 5 3 6 2 7 4 8 3 1 2 5 5 5 2 4 4 3 1 2 5 5 2 4 4 3 1 3 3 5 2 2 5 5 3 3 7 7 7 3 3 3 1 1 1 1 1	2 2 4 2 0 1 1 3 0 0 0 0 0 0 3 2 1 1 1 3 2 1 1 1 3 2 1 1 1 3 5 5 5 7 7 2 5 0 0 4 4 4 2 2 0 0 1 1 3 3 2 1 1 1 3 0 0 0 0 0 1 1 1 3 0 0 0 0 0 1 1 1 3 0 0 0 0	76 69 62 71 64 58 69 61 54 51 70 63 71 73 75 62 70 50 66 65 48 66 70 67 72 49 66 55 57	0 0 0 0 0 0 0 0 0 0 0 0 0 0 0 0 0 0 0	48 0 2 14 5 0 42 0 3 0 0 0 0 0 0 0 0 0 3 1 51 29 24 22 16 2 0 377 0 22 0 377 0 2 0 2 0 2 0 2 0 9	74.2 55.1 56.2 73.1 62 65 67.2 67 84.1 70.1 55.2 48 66.1 68.2 79.1 74.2 63.2 70.1 70 54.2 75 60.2 46.1 38.1 67 44.2 62.1 50.1 45.2	43 33 43 33 43 42 41 55 55 49 79 67 48 45 29 52 45 55 59 41 44 57 53 38 81 52 28 55 29 58 53 39 63 39 43	9 13 13 13 18 21 17 24 19 20 15 14 18 20 21 24 21 18 20 21 24 21 18 25 20 20 20 20 20 20 21 18 25 20 20 20 21 15 23 14 22 27 17 24 17 24	5 12 13 17 15 16 17 22 19 19 15 13 18 19 22 21 18 20 16 22 18 14 20 16 22 18 14 20 12 22 15 21 17 16	2 3 4 5 3 6 6 4 4 5 5 5 2 7 3 5 4 7 3 5 4 7 3 7 5 3 7 2 2 7 3 5 4 4 7 5 3 7 2 7 3 5 5 2 7 7 3 5 5 2 7 7 3 5 5 2 7 7 3 5 5 2 7 7 3 5 5 2 7 7 3 5 5 2 7 7 3 5 5 2 7 7 3 5 5 2 7 7 3 5 5 2 7 7 3 5 5 2 7 7 3 5 5 2 7 7 5 5 2 7 7 5 5 2 7 7 5 5 2 7 7 5 3 7 7 5 3 7 7 5 3 7 7 5 3 7 7 5 3 7 7 5 3 7 7 5 3 7 7 5 3 7 7 5 3 7 7 5 3 7 7 5 3 7 7 5 3 3 7 7 5 3 7 7 5 3 7 7 5 3 7 7 5 3 7 7 5 3 7 7 5 3 7 7 5 3 7 7 5 3 7 7 5 3 7 7 2 2 4 4 3 7 7 5 3 7 7 2 2 4 4 3 7 7 5 3 7 7 2 2 4 4 3 7 7 5 3 7 7 2 2 4 4 3 7 7 7 2 2 4 4 3 7 7 7 3 7 7 2 2 4 3 3 7 7 3 3 7 7 2 2 4 3 3 7 7 3 3 7 7 3 3 7 7 2 2 4 3 3 7 7 7 2 2 4 3 3 7 7 7 3 3 7 7 7 7 7 7 2 2 4 3 3 7 7 7 7 7 2 2 4 3 3 7 7 7 7 7 7 7 7 7 7 7 7 7	15 11 15 27 16 23 24 14 21 32 29 12 23 37 25 15 29 28 11 16 24 19 16 13 17 34 25 12 12 22 17	76 73 52 80 55 47 69 69 67 72 67 78 76 66 51 81 53 38 91 53 38 42 32	0.60 1.95 2.06 2.09 2.18 2.22 2.26 2.28 2.35 2.39 2.43 2.43 2.44 2.44 2.44 2.44 2.44 2.44 2.44 2.49 2.50 2.53 2.54 2.55 2.57 2.63 2.64 2.67 2.72 2.80 2.82 2.96 3.02 3.03 3.04 3.15	0.78 0.80 1.02 0.94 0.92 1.20 1.17 0.94 1.17 0.94 1.19 1.38 1.09 1.02 1.08 1.34 1.07 1.02 1.11 0.92 0.86 1.04 1.10 1.21 1.27 1.17 0.95 1.06 1.20 1.37 1.16 1.14 1.20 1.21
(uumuun +> yanes)	Rk. Name, 2012 team 1. Rodney, Fernando, TB 2. McGee, Jake, TB 3. Oliver, Darren, Tor 4. Cook, Ryan, Oak 5. Burton, Jared, Min 6. Ross, Robbie, Tex 7. Soriano, Rafael, NYY 8. O'Day, Darren, Bal 9. Herrera, Kelvin, KC 10. Jones, Nate, CWS 11. Davis, Wade, TB 12. Patton, Troy, Bal 13. Crain, Jesse, CWS 14. Strop, Pedro, Bal 15. Blevins, Jerry, Oak 16. Johnson, Jim, Bal 17. Wilhelmsen, Tom, Sea 18. Balfour, Grant, Oak 19. Janssen, Casey, Tor 20. Perkins, Glen, Min 21. Pestano, Vinnie, Cle 22. Villarreal, Brayan, Det 23. Ayala, Luis, Bal 24. Robertson, David, NYY 25. Furbush, Charlie, Sea 26. Nathan, Joe, Tex 27. Rapada, Clay, NYY 28.		2 5 3 6 2 7 4 8 3 1 2 5 5 5 2 4 3 1 2 5 5 2 4 3 3 3 5 2 2 5 3 3 7 7 7 3 3 3 1 1 2 5 5 5 2 2 5 5 3 3 7 7 7 7 4 8 8 3 3 7 7 7 7 7 8 8 8 3 7 7 7 7 7 7 7	2 2 4 2 0 1 1 3 0 0 0 0 0 3 2 1 1 1 3 2 1 1 1 3 2 1 1 1 3 5 5 5 7 7 2 5 0 0 4 4 4 2 2 0 0 1 1 1 3 3 0 0 0 0 0 1 1 1 3 2 0 0 0 1 1 1 3 1 2 0 0 0 1 1 1 3 1 2 1 1 1 3 1 2 0 0 0 1 1 1 3 1 2 1 1 1 1 3 1 2 1 1 1 1 3 1 2 1 1 1 1	76 69 62 71 64 58 69 69 65 54 51 70 63 71 73 75 62 70 50 66 65 48 66 70 67 49 66 55 57 47	0 0 0 0 0 0 0 0 0 0 0 0 0 0 0 0 0 0 0	48 0 2 14 5 0 42 0 0 0 0 0 0 0 0 0 0 0 1 51 29 24 22 16 2 0 37 0 16 0 2 0 16 0 16 0 16 0 16 0 10 9 0	74.2 55.1 56.2 73.1 62 65 67.2 78.41 70.1 55.2 48 66.1 68.2 79.1 74.2 63.2 79.1 74.2 63.2 70.1 70 54.2 75 60.2 46.1 38.1 67 44.2 62.1 50.1 45.2 44.1	43 33 43 42 41 55 55 49 79 67 48 45 29 52 45 55 59 41 44 45 55 59 41 44 57 53 38 81 52 28 55 29 58 53 39 63 39 43 43 43	9 13 13 13 18 21 17 24 19 20 15 14 18 20 21 24 21 24 21 24 21 24 21 24 21 24 21 24 21 24 21 24 21 22 20 20 20 20 20 20 21 23 14 22 27 17 24 17 20	5 12 13 17 15 16 17 12 19 15 13 18 19 22 21 18 20 16 22 18 14 20 16 22 18 14 20 16 22 18 14 20 12 22 15 21 17 16 16	2 3 4 5 3 6 6 4 4 5 5 5 2 7 3 5 4 7 3 5 4 7 3 7 5 3 7 2 2 7 3 5 4 4 7 5 5 2 7 3 5 2 7 3 5 5 2 7 7 3 5 5 2 7 7 3 5 5 2 7 7 3 5 5 2 7 7 3 5 5 2 7 7 3 5 5 2 7 7 3 5 5 2 7 7 3 5 5 5 2 7 7 3 5 5 5 2 7 7 3 5 5 2 7 7 3 5 5 2 7 7 3 5 5 2 7 7 3 7 7 5 3 7 7 5 3 7 7 5 3 7 7 5 3 7 7 5 3 7 7 5 3 7 7 5 3 7 7 5 3 3 7 7 5 3 3 7 7 5 3 3 7 7 5 3 3 7 7 5 3 3 7 7 5 3 3 7 7 5 3 3 7 7 5 3 3 7 7 5 3 3 7 7 5 3 3 7 7 5 3 3 7 7 5 3 3 7 7 2 2 4 4 3 3 7 7 5 3 3 7 7 5 3 3 7 7 2 2 4 4 3 3 5 5 3 3 7 7 5 3 3 7 7 5 3 5 5 3 5 5 5 5 5 5 5 5 5 5 5 5 5	15 11 15 27 16 23 24 14 21 32 29 12 23 37 25 15 29 28 11 16 24 19 16 13 17 34 25 12 25 12 25 12 22 17 15	76 73 52 80 55 47 69 69 67 78 76 66 51 81 53 38 91 53 38 42 32 45	0.60 1.95 2.06 2.09 2.18 2.22 2.26 2.28 2.35 2.39 2.43 2.44 2.44 2.44 2.44 2.44 2.44 2.44 2.50 2.53 2.54 2.55 2.57 2.63 2.64 2.67 2.72 2.80 2.82 2.96 2.96 3.02 3.03 3.04 3.15 3.25	0.78 0.80 1.02 0.94 0.92 1.20 1.17 0.94 1.17 0.94 1.19 1.38 1.09 1.02 1.08 1.34 1.07 1.02 1.11 0.92 0.86 1.04 1.10 1.21 1.27 1.17 0.95 1.06 1.20 1.37 1.16 1.14 1.20 1.21
	Rk. Name, 2012 team 1. Rodney, Fernando, TB 2. McGee, Jake, TB 3. Oliver, Darren, Tor 4. Cook, Ryan, Oak 5. Burton, Jared, Min 6. Ross, Robbie, Tex 7. Soriano, Rafael, NYY 8. O'Day, Darren, Bal 9. Herrera, Kelvin, KC 10. Jones, Nate, CWS 11. Davis, Wade, TB 12. Patton, Troy, Bal 13. Crain, Jesse, CWS 14. Strop, Pedro, Bal 15. Blevins, Jerry, Oak 16. Johnson, Jim, Bal 17. Wilhelmsen, Tom, Sea 18. Balfour, Grant, Oak 19. Janssen, Casey, Tor 20. Perkins, Glen, Min 21. Pestano, Vinnie, Cle 22. Villarreal, Brayan, Det 23. Ayala, Luis, Bal 24. Robertson, David, NYY 25. Furbush, Charlie, Sea 26. Nathan, Joe, Tex 27. Rapada, Clay, NYY 28.		2 5 3 6 2 7 4 8 3 1 2 5 5 5 2 4 3 1 2 5 5 2 4 3 3 3 5 2 2 5 3 3 7 7 7 3 3 3 1 1 2 5 5 5 2 2 5 5 3 3 7 7 7 7 4 8 8 3 3 7 7 7 7 7 8 8 8 3 7 7 7 7 7 7 7	2 2 4 2 0 1 1 3 0 0 0 0 0 3 2 1 1 1 3 2 1 1 1 3 2 1 1 1 3 5 5 5 7 7 2 5 0 0 4 4 4 2 2 0 0 1 1 1 3 3 0 0 0 0 0 1 1 1 3 2 0 0 0 1 1 1 3 1 2 0 0 0 1 1 1 3 1 2 1 1 1 3 1 2 0 0 0 1 1 1 3 1 2 1 1 1 1 3 1 2 1 1 1 1 3 1 2 1 1 1 1	76 69 62 71 64 58 69 69 65 54 51 70 63 71 73 75 62 70 50 66 65 48 66 70 67 49 66 55 57 47	0 0 0 0 0 0 0 0 0 0 0 0 0 0 0 0 0 0 0	48 0 2 14 5 0 42 0 0 0 0 0 0 0 0 0 0 0 1 51 29 24 22 16 2 0 37 0 16 0 2 0 16 0 16 0 16 0 16 0 10 9 0	74.2 55.1 56.2 73.1 62 65 67.2 78.41 70.1 55.2 48 66.1 68.2 79.1 74.2 63.2 79.1 74.2 63.2 70.1 70 54.2 75 60.2 46.1 38.1 67 44.2 62.1 50.1 45.2 44.1	43 33 43 42 41 55 55 49 79 67 48 45 29 52 45 55 59 41 44 45 55 59 41 44 57 53 38 81 52 28 55 29 58 53 39 63 39 43 43 43	9 13 13 13 18 21 17 24 19 20 15 14 18 20 21 24 21 24 21 24 21 24 21 24 21 24 21 24 21 24 21 24 21 22 20 20 20 20 20 20 21 23 14 22 27 17 24 17 20	5 12 13 17 15 16 17 12 19 15 13 18 19 22 21 18 20 16 22 18 14 20 16 22 18 14 20 16 22 18 14 20 12 22 15 21 17 16 16	2 3 4 5 3 6 6 4 4 5 5 5 2 7 3 5 4 7 3 5 4 7 3 7 5 3 7 2 2 7 3 5 4 4 7 5 5 2 7 3 5 2 7 3 5 5 2 7 7 3 5 5 2 7 7 3 5 5 2 7 7 3 5 5 2 7 7 3 5 5 2 7 7 3 5 5 2 7 7 3 5 5 2 7 7 3 5 5 5 2 7 7 3 5 5 5 2 7 7 3 5 5 2 7 7 3 5 5 2 7 7 3 5 5 2 7 7 3 7 7 5 3 7 7 5 3 7 7 5 3 7 7 5 3 7 7 5 3 7 7 5 3 7 7 5 3 7 7 5 3 3 7 7 5 3 3 7 7 5 3 3 7 7 5 3 3 7 7 5 3 3 7 7 5 3 3 7 7 5 3 3 7 7 5 3 3 7 7 5 3 3 7 7 5 3 3 7 7 5 3 3 7 7 5 3 3 7 7 2 2 4 4 3 3 7 7 5 3 3 7 7 5 3 3 7 7 2 2 4 4 3 3 5 5 3 3 7 7 5 3 3 7 7 5 3 5 5 3 5 5 5 5 5 5 5 5 5 5 5 5 5	15 11 15 27 16 23 24 14 21 32 29 12 23 37 25 15 29 28 11 16 24 19 16 13 17 34 25 12 25 12 25 12 22 17 15	76 73 52 80 55 47 69 69 67 78 76 66 51 81 53 38 91 53 38 42 32 45	0.60 1.95 2.06 2.09 2.18 2.22 2.26 2.28 2.35 2.39 2.43 2.44 2.44 2.44 2.44 2.44 2.44 2.44 2.50 2.53 2.54 2.55 2.57 2.63 2.64 2.67 2.72 2.80 2.82 2.96 2.96 3.02 3.03 3.04 3.15 3.25	0.78 0.80 1.02 0.94 0.92 1.20 1.17 0.94 1.17 0.94 1.19 1.38 1.09 1.02 1.08 1.34 1.07 1.02 1.11 0.92 0.86 1.04 1.10 1.21 1.27 1.17 0.95 1.06 1.20 1.37 1.16 1.14 1.20 1.21



2012 Leaders

		Games
1.	Logan, Boone, NYY	80
2.	Herrera, Kelvin, KC	76
-	Rodney, Fernando, TB	76
-	Peralta, Joel, TB	76
5.	Balfour, Grant, Oak	75
6.	Thornton, Matt, CWS	74
7.	Benoit, Joaquin, Det	73
-	Crow, Aaron, KC	73
-	Wilhelmsen, Tom, Sea	73
10.	Smith, Joe, Cle	72
-	Collins, Tim, KC	72
12.	Cook, Ryan, Oak	71
-	Valverde, Jose, Det	71
-	Johnson, Jim, Bal	71
15.	Rapada, Clay, NYY	70
-	Strop, Pedro, Bal	70
-	Perkins, Glen, Min	70
-	Pestano, Vinnie, Cle	70
		Games started
1.	Chen, Bruce, KC	34
-	Masterson, Justin, Cle	34
-	Wilson, C.J., LAA	34
4.	Vargas, Jason, Sea	33
-	Kuroda, Hiroki, NYY	33
-	Lester, Jon, Bos	33
-	Hernandez, Felix, Sea	33
-	Verlander, Justin, Det	33
-	Shields, James, TB	33
10.	Scherzer, Max, Det	32
-	Peavy, Jake, CWS	32
-	Chen, Wei-Yin, Bal	32
-	Harrison, Matt, Tex	32
-	Hochevar, Luke, KC	32
-	Romero, Ricky, Tor	32
-	Hughes, Phil, NYY	32

		Base on balls
1.	Romero, Ricky, Tor	105
2.	Jimenez, Ubaldo, Cle	95
3.	Wilson, C.J., LAA	91
4.	Darvish, Yu, Tex	89
5.	Masterson, Justin, Cle	88
6.	Liriano, Francisco, Min/ChA	87
7.	Moore, Matt, TB	81
8.	Doubront, Felix, Bos	71
9.	Lester, Jon, Bos	68
10.	Buchholz, Clay, Bos	64
11.	Parker, Jarrod, Oak	63
-	Floyd, Gavin, CWS	63
13.	Hochevar, Luke, KC	61
-	Santana, Ervin, LAA	61
15.	Verlander, Justin, Det	60
-	Scherzer, Max, Det	60
17.	Harrison, Matt, Tex	59
-	Price, David, TB	59
-	Hellickson, Jeremy, TB	59
-	Mendoza, Luis, KC	59
21.	Shields, James, TB	58
22.	Chen, Wei-Yin, Bal	57
23.	Hernandez, Felix, Sea	56
-	Nova, Ivan, NYY	56
-	Millwood, Kevin, Sea	56
26.	Vargas, Jason, Sea	55
27.	Alvarez, Henderson, Tor	54
28.	Deduno, Samuel, Min	53
29.	Holland, Derek, Tex	52
30.	Lowe, Derek, Cle/NYY	51
-	Kuroda, Hiroki, NYY	51
-	Sale, Chris, CWS	51
33.	Peavy, Jake, CWS	49
34.	Chen, Bruce, KC	47
-	Drabek, Kyle, Tor	47

		Wins
1.	Price, David, TB	20
-	Weaver, Jered, LAA	20
3.	Harrison, Matt, Tex	18
4.	Verlander, Justin, Det	17
-	Sale, Chris, CWS	17
6.	Kuroda, Hiroki, NYY	16
-	Scherzer, Max, Det	16
-	Hughes, Phil, NYY	16
-	Darvish, Yu, Tex	16
10.	Shields, James, TB	15
-	Sabathia, CC, NYY	15
12.	Vargas, Jason, Sea	14
13.	Wilson, C.J., LAA	13
-	Hernandez, Felix, Sea	13
-	Milone, Tommy, Oak	13
-	Parker, Jarrod, Oak	13
17.	Chen, Wei-Yin, Bal	12
-	Haren, Dan, LAA	12
19.	Floyd, Gavin, CWS	12
20.	Nova, Ivan, NYY	12
21.	Holland, Derek, Tex	12
-	Diamond, Scott, Min	12
23.	Chen, Bruce, KC	11
-	Masterson, Justin, Cle	11
-	Peavy, Jake, CWS	11
-	Moore, Matt, TB	11
-	Buchholz, Clay, Bos	11
-	Doubront, Felix, Bos	11
-	Beavan, Blake, Sea	11
-	Cobb, Alex, TB	11
31.	Hellickson, Jeremy, TB	10
-	Porcello, Rick, Det	10
-	Fister, Doug, Det	10
-	Colon, Bartolo, Oak	10
-	Morrow, Brandon, Tor	10
		Strikeouts
1.	Verlander, Justin, Det	239
2.		231

1.	Verlander, Justin, Det	239
2.	Scherzer, Max, Det	231
3.	Shields, James, TB	223
-	Hernandez, Felix, Sea	223
5.	Darvish, Yu, Tex	221
6.	Price, David, TB	205
7.	Sabathia, CC, NYY	197
8.	Peavy, Jake, CWS	194
9.	Sale, Chris, CWS	192
10.	Moore, Matt, TB	175
11.	Wilson, C.J., LAA	173
12.	Liriano, Francisco, Min/ChA	167
-	Doubront, Felix, Bos	167
-	Kuroda, Hiroki, NYY	167
15.	Lester, Jon, Bos	166
16.	Hughes, Phil, NYY	165
17.	Masterson, Justin, Cle	159
18.	Chen, Wei-Yin, Bal	154
19.	Nova, Ivan, NYY	153
20.	Holland, Derek, Tex	145
21.	Floyd, Gavin, CWS	144
-	Hochevar, Luke, KC	144
23.	Jimenez, Ubaldo, Cle	143
24.	Weaver, Jered, LAA	142
	Haren, Dan, LAA	142
26.	Vargas, Jason, Sea	141
27.	Parker, Jarrod, Oak	140
-	Chen, Bruce, KC	140
29.	Fister, Doug, Det	137
-	Milone, Tommy, Oak	137
31.	Santana, Ervin, LAA	133
_	Harrison, Matt, Tex	133
33.	Buchholz, Clay, Bos	129
34.	Romero, Ricky, Tor	124
-	Hellickson, Jeremy, TB	124

1.		
	Verlander, Justin, Det	238.1
2.	Hernandez, Felix, Sea	232
3.	Shields, James, TB	227.2
4.	Kuroda, Hiroki, NYY	219.2
5.	Peavy, Jake, CWS	219
6.	Vargas, Jason, Sea	217.1
7.	Harrison, Matt, Tex	213.1
8.	Price, David, TB	211
9.	Masterson, Justin, Cle	206.1
10.	Lester, Jon, Bos	205.1
11.	Wilson, C.J., LAA	202.1
12.	Sabathia, CC, NYY	200
13.	Chen, Wei-Yin, Bal	192.2
14.	Sale, Chris, CWS	192
15.	Chen, Bruce, KC	191.2
16.	Hughes, Phil, NYY	191.1
-	Darvish, Yu, Tex	191.1
18.	Milone, Tommy, Oak	190
19.	Buchholz, Clay, Bos	189.1
20.	Weaver, Jered, LAA	188.2
21.	Scherzer, Max, Det	187.2
22.	Alvarez, Henderson, Tor	187.1
23.	Hochevar, Luke, KC	185.1
24.	Parker, Jarrod, Oak	181.1
25.	Romero, Ricky, Tor	181
26.	Santana, Ervin, LAA	178
27.	Moore, Matt, TB	177.1
28.	Hellickson, Jeremy, TB	177
29.	Haren, Dan, LAA	176.2
-	Jimenez, Ubaldo, Cle	176.2
31.	Porcello, Rick, Det	176.1
32.	Holland, Derek, Tex	175.1
33.	Diamond, Scott, Min	173
34.	Nova, Ivan, NYY	170.1
35.	Floyd, Gavin, CWS	168

(min. 162 IP) 1. Weaver, Jered, LAA

2.	Verlander, Justin, Det	1.057
3.	Peavy, Jake, CWS	1.096
4.	Price, David, TB	1.100
5.	Sale, Chris, CWS	1.135
6.	Sabathia, CC, NYY	1.140
7.	Hernandez, Felix, Sea	1.142
8.	Kuroda, Hiroki, NYY	1.165
9.	Shields, James, TB	1.168
10.	Vargas, Jason, Sea	1.178
11.	Holland, Derek, Tex	1.221
12.	Diamond, Scott, Min	1.243
13.	Hellickson, Jeremy, TB	1.254
14.	Harrison, Matt, Tex	1.261
15.	Chen, Wei-Yin, Bal	1.261
16.	Parker, Jarrod, Oak	1.263
17.	Hughes, Phil, NYY	1.265
18.	Santana, Ervin, LAA	1.270
19.	Scherzer, Max, Det	1.274
20.	Milone, Tommy, Oak	1.279
21.	Darvish, Yu, Tex	1.281
22.	Haren, Dan, LAA	1.291
23.	Buchholz, Clay, Bos	1.326
24.	Wilson, C.J., LAA	1.344
25.	Moore, Matt, TB	1.348
26.	Floyd, Gavin, CWS	1.363
27.	Chen, Bruce, KC	1.367
28.	Lester, Jon, Bos	1.383
29.	Mendoza, Luis, KC	1.416
30.	Hochevar, Luke, KC	1.419
31.	Alvarez, Henderson, Tor	1.441
32.	Masterson, Justin, Cle	1.454
33.	Nova, Ivan, NYY	1.468
34.	Porcello, Rick, Det	1.531
35.	Jimenez, Ubaldo, Cle	1.613

		Saves
1.	Johnson, Jim, Bal	51
2.	Rodney, Fernando, TB	48
3.	Soriano, Rafael, NYY	42
4.	Perez, Chris, Cle	39
5.	Nathan, Joe, Tex	37
6.	Valverde, Jose, Det	35
7.	Wilhelmsen, Tom, Sea	29
-	Reed, Addison, CWS	29
9.	Aceves, Alfredo, Bos	25
10.	Balfour, Grant, Oak	24
11.	Janssen, Casey, Tor	22
12.	Perkins, Glen, Min	16
-	Holland, Greg, KC	16
14.	Cook, Ryan, Oak	14
-	Capps, Matt, Min	14
16.	Downs, Scott, LAA	9
17.	Bailey, Andrew, Bos	6
18.	Burton, Jared, Min	5
-	Rivera, Mariano, NYY	5
20.	Santiago, Hector, CWS	4
21.	Herrera, Kelvin, KC	3
-	Strop, Pedro, Bal	3
-	Ogando, Alexi, Tex	3
-	Thornton, Matt, CWS	3
25.	lwakuma, Hisashi, Sea	2
-	Benoit, Joaquin, Det	2
-	Pestano, Vinnie, Cle	2
-	Peralta, Joel, TB	2
-	Crow, Aaron, KC	2
-	Robertson, David, NYY	2
-	Oliver, Darren, Tor	2
-	Jepsen, Kevin, LAA	2
-	Luetge, Lucas, Sea	2
-	Santos, Sergio, Tor	2
35.	Lowe, Derek, Cle/NYY	1

(min	. 45 games)	WHIP
1.	Rodney, Fernando, TB	.777
2.	McGee, Jake, TB	.795
3.	Janssen, Casey, Tor	.864
4.	Burton, Jared, Min	.919
5.	Balfour, Grant, Oak	.924
6.	O'Day, Darren, Bal	.940
7.	Cook, Ryan, Oak	.941
8.	Furbush, Charlie, Sea	.950
9.	Peralta, Joel, TB	.985
10.	Ogando, Alexi, Tex	1.000
11.	Johnson, Jim, Bal	1.019
12.	Oliver, Darren, Tor	1.023
13.	Patton, Troy, Bal	1.024
14.	Perkins, Glen, Min	1.038
15.	Nathan, Joe, Tex	1.057
16.	Dotel, Octavio, Det	1.069
17.	Blevins, Jerry, Oak	1.071
18.	Crain, Jesse, CWS	1.083
19.	Delabar, Steve, Sea/Tor	1.091
20.	Davis, Wade, TB	1.095
21.	Pestano, Vinnie, Cle	1.100
22.	Wilhelmsen, Tom, Sea	1.109
23.	Perez, Chris, Cle	1.127
24.	Benoit, Joaquin, Det	1.141
25.	Jepsen, Kevin, LAA	1.142
26.	Smith, Joe, Cle	1.164
27.	Soriano, Rafael, NYY	1.167
28.	Robertson, David, NYY	1.170
29.	Crow, Aaron, KC	1.175
30.	Herrera, Kelvin, KC	1.186
31.	Miller, Andrew, Bos	1.190
32.	Ross, Robbie, Tex	1.200
33.	Rapada, Clay, NYY	1.200
34.	Badenhop, Burke, TB	1.203
35.	Villarreal, Brayan, Det	1.207



WHIP

1.018

1.	Name 2012 team	14/	L	6	68	00	She	IP	U U	в	ED	ЦВ	BB	SO	EDA	WILID
	Name, 2012 team Kershaw, Clayton, LAD	<u>W</u> 14	 9	G 33	GS 33	2 CG	Sho 2	227.2	<u>Н</u> 170	R 70	ER 64	HR 16	63	229	2.53	WHIP 1.02
	Dickey, R.A., NYM	20	6	34	33	5	3	233.2	192	78	71	24	54	229	2.33	1.02
	Cueto, Johnny, Cin	19	9	33	33	2	0	233.2	205	73	67	15	49	170	2.73	1.17
		19	5		32	2	2	217	177		68	21	 51			1.04
	Cain, Matt, SF	16		32						73			-	193	2.79	
	Lohse, Kyle, StL		3	33	33	0	0	211	192	74	67	19	38	143	2.86	1.09
	Gonzalez, Gio, Wsh	21	8	32	32	2	1	199.1	149	69	64	9	76	207	2.89	1.13
7.	, , ,	12	8	32	32	0	0	195.2	186	69	64	18	43	153	2.94	1.17
	Hamels, Cole, Phi	17	6	31	31	2	2	215.1	190	80	73	24	52	216	3.05	1.12
	Lee, Cliff, Phi	6	9	30	30	0	0	211	207	79	74	26	28	207	3.16	1.11
10.		16	11	32	29	0	0	194.2	193	79	72	14	37	144	3.33	1.18
11.	Bumgarner, Madison, SF	16	11	32	32	2	1	208.1	183	87	78	23	49	191	3.37	1.11
12.	Vogelsong, Ryan, SF	14	9	31	31	0	0	189.2	171	76	71	17	62	158	3.37	1.23
13.	Detwiler, Ross, Wsh	10	8	33	27	0	0	164.1	149	75	62	15	52	105	3.40	1.22
14.	Niese, Jonathon, NYM	13	9	30	30	0	0	190.1	174	77	72	22	49	155	3.40	1.17
15.	Latos, Mat, Cin	14	4	33	33	2	0	209.1	179	87	81	25	64	185	3.48	1.16
16.	Burnett, A.J., Pit	16	10	31	31	1	1	202.1	189	86	79	18	62	180	3.51	1.24
	Harang, Aaron, LAD	10	10	31	31	0	0	179.2	167	85	72	14	85	131	3.61	1.40
	Hudson, Tim, Atl	16	7	28	28	1	1	179	168	77	72	12	48	102	3.62	1.21
19.		16	9	33	33	0	0	204	185	86	83	26	81	204	3.66	1.30
	Maholm, Paul, ChN/Atl	13	11	32	31	1	1	189	178	80	77	20	53	140	3.67	1.22
	Bailey, Homer, Cin	13	10	33	33	2	1	208	206	97	85	20	<u> </u>	140	3.68	1.22
		13	10	33	33	0	0	198.1	188		82	26	52 54	162		1.24
22.										91					3.72	
23.		12	10	32	32	1	1	202	209	86	84	26	35	129	3.74	1.21
	Buehrle, Mark, Mia	13	13	31	31	1	0	202.1	197	88	84	26	40	125	3.74	1.17
25.	Rodriguez, Wandy, Hou/Pit	12	13	34	33	0	0	205.2	205	99	86	21	56	139	3.76	1.27
	Harrell, Lucas, Hou	11	11	32	32	1	1	193.2	185	90	81	13	78	140	3.76	1.36
27.		18	7	35	29	0	0	176	168	76	74	16	64	180	3.78	1.32
28.	Cahill, Trevor, Ari	13	12	32	32	2	1	200	184	93	84	16	74	156	3.78	1.29
29.	Johnson, Josh, Mia	8	14	31	31	0	0	191.1	180	84	81	14	65	165	3.81	1.28
30.	Samardzija, Jeff, ChC	9	13	28	28	1	0	174.2	157	79	74	20	56	180	3.81	1.22
31.	Wainwright, Adam, StL	14	13	32	32	3	2	198.2	196	96	87	15	52	184	3.94	1.25
32.	Westbrook, Jake, StL	13	11	28	28	1	0	174.2	191	85	77	12	52	106	3.97	1.39
	Richard, Clayton, SD	14	14	33	33	1	1	218.2	228	110	97	31	42	107	3.99	1.23
34.		15	12	33	33	1	0	208.1	216	101	93	28	55	187	4.02	1.30
35.	Jackson, Edwin, Wsh	10	11	31	31	1	0	189.2	173	90	85	23	58	168	4.03	1.22
<u> </u>	Minor, Mike, Atl	10	10	30	30	0	0	179.1	173	88	82	25	56	145	4.03	1.15
	, , ,		-			1										
37.		11		32	32		1	182.2	160	88	84	14	105	174	4.14	1.45
38.	Zito, Barry, SF	15	8	32	32	1	1	184.1	186	91	85	20	70	114	4.15	1.39
39.		12	11	32	28	0	0	171	176	89	80	20	46	89	4.21	1.30
40.	McDonald, James, Pit	12	8	30	29	1	0	171	147	85	80	21	69	151	4.21	1.26
41.		12	13	31	31	3	2	191	214	100	95	18	47	125	4.48	1.37
42.	Hanson, Tommy, Atl	13	10	31	31	0	0	174.2	183	95	87	27	71	161	4.48	1.45
43.	Leake, Mike, Cin	8	9	30	30	2	0	179	201	97	91	26	41	116	4.58	1.35
44.	Norris, Bud, Hou	7	13	29	29	0	0	168.1	165	90	87	23	66	165	4.65	1.37
45.	Blanton, Joe, Phi/LAD	10	13	31	30	2	1	191	207	106	100	29	34	166	4.71	1.26
46.	Lincecum, Tim, SF	10	15	33	33	0	0	186	183	111	107	23	90	190	5.18	1.47
(minim		10												130	0.10	
······	um 162 innings pitched)	10												130	J. 10	
· · · · · · · · · · · · · · · · · · ·		10	w	L	G	GS	Sv	IP	н	R	ER	HR	BB	so	ERA	WHIP
Rk.	um 162 innings pitched)	10	W 3	L	G 63	GS 0	Sv 42	IP 62.2	H 27	R 7	ER 7	HR 3	BB 14	SO	ERA	WHIP 0.65
Rk. 1.	um 162 innings pitched) Name, 2012 team	10														
Rk. 1. 2.	um 162 innings pitched) Name, 2012 team Kimbrel, Craig, Atl Chapman, Aroldis, Cin	10	3 5	1	63 68	0 0	42	62.2 71.2	27 35	7 13	7 12	3 4	14 23	SO 116 122	ERA 1.01 1.51	0.65 0.81
Rk. 1. 2. 3.	um 162 innings pitched) Name, 2012 team Kimbrel, Craig, Atl Chapman, Aroldis, Cin Medlen, Kris, Atl		3 5 10	1 5 1	63 68 50	0 0 12	42 38 1	62.2 71.2 138	27 35 103	7 13 26	7 12 24	3 4 6	14 23 23	SO 116 122 120	ERA 1.01 1.51 1.57	0.65 0.81 0.91
Rk. 1. 2. 3. 4.	um 162 innings pitched) Name, 2012 team Kimbrel, Craig, Atl Chapman, Aroldis, Cin Medlen, Kris, Atl O'Flaherty, Eric, Atl		3 5 10 3	1 5 1 0	63 68 50 64	0 0 12 0	42 38 1 0	62.2 71.2 138 57.1	27 35 103 47	7 13 26 14	7 12 24 11	3 4 6 3	14 23 23 19	SO 116 122 120 46	ERA 1.01 1.51 1.57 1.73	0.65 0.81 0.91 1.15
Rk. 1. 2. 3. 4. 5.	um 162 innings pitched) Name, 2012 team Kimbrel, Craig, Atl Chapman, Aroldis, Cin Medlen, Kris, Atl O'Flaherty, Eric, Atl Romo, Sergio, SF		3 5 10 3 4	1 5 1 0 2	63 68 50 64 69	0 0 12 0 0	42 38 1 0 14	62.2 71.2 138 57.1 55.1	27 35 103 47 37	7 13 26 14 11	7 12 24 11 11	3 4 6 3 5	14 23 23 19 10	SO 116 122 120 46 63	ERA 1.01 1.51 1.57 1.73 1.79	0.65 0.81 0.91 1.15 0.85
Rk. 1. 2. 3. 4. 5. 6.	um 162 innings pitched) Name, 2012 team Kimbrel, Craig, Atl Chapman, Aroldis, Cin Medlen, Kris, Atl O'Flaherty, Eric, Atl Romo, Sergio, SF Lopez, Wilton, Hou		3 5 10 3 4 6	1 5 1 0 2 3	63 68 50 64 69 64	0 0 12 0 0 0	42 38 1 0 14 10	62.2 71.2 138 57.1 55.1 66.1	27 35 103 47 37 61	7 13 26 14 11 18	7 12 24 11 11 16	3 4 6 3 5 4	14 23 23 19 10 8	SO 116 122 120 46 63 54	ERA 1.01 1.51 1.57 1.73 1.79 2.17	0.65 0.81 0.91 1.15 0.85 1.04
Rk. 1. 2. 3. 4. 5. 6. 7.	um 162 innings pitched) Name, 2012 team Kimbrel, Craig, Atl Chapman, Aroldis, Cin Medlen, Kris, Atl O'Flaherty, Eric, Atl Romo, Sergio, SF Lopez, Wilton, Hou Boggs, Mitchell, StL		3 5 10 3 4 6 4	1 5 1 0 2 3 1	63 68 50 64 69 64 78	0 0 12 0 0 0 0	42 38 1 0 14 10 0	62.2 71.2 138 57.1 55.1 66.1 73.1	27 35 103 47 37 61 56	7 13 26 14 11 18 20	7 12 24 11 11 16 18	3 4 6 3 5 4 5	14 23 23 19 10 8 21	SO 116 122 120 46 63 54 58	ERA 1.01 1.51 1.57 1.73 1.79 2.17 2.21	0.65 0.81 0.91 1.15 0.85 1.04 1.05
Rk. 1. 2. 3. 4. 5. 6. 7. 8.	um 162 innings pitched) Name, 2012 team Kimbrel, Craig, Atl Chapman, Aroldis, Cin Medlen, Kris, Atl O'Flaherty, Eric, Atl Romo, Sergio, SF Lopez, Witon, Hou Boggs, Mitchell, StL Stammen, Craig, Wsh		3 5 10 3 4 6 4 6	1 5 1 0 2 3 1 1	63 68 50 64 69 64 78 59	0 0 12 0 0 0 0 0	42 38 1 0 14 10 0 1	62.2 71.2 138 57.1 55.1 66.1 73.1 88.1	27 35 103 47 37 61 56 70	7 13 26 14 11 18 20 27	7 12 24 11 11 16 18 23	3 4 6 3 5 4 5 7	14 23 23 19 10 8 21 36	SO 116 122 120 46 63 54 58 87	ERA 1.01 1.51 1.57 1.73 1.79 2.17 2.21 2.34	0.65 0.81 0.91 1.15 0.85 1.04 1.05 1.20
Rk. 1. 2. 3. 4. 5. 6. 7. 8. 9.	um 162 innings pitched) Name, 2012 team Kimbrel, Craig, Atl Chapman, Aroldis, Cin Medlen, Kris, Atl O'Flaherty, Eric, Atl Romo, Sergio, SF Lopez, Withon, Hou Boggs, Mitchell, StL Stammen, Craig, Wsh Jansen, Kenley, LAD		3 5 10 3 4 6 4 6 5	1 5 1 0 2 3 1 1 3	63 68 50 64 69 64 78 59 65	0 0 12 0 0 0 0 0 0	42 38 1 0 14 10 0 1 1 25	62.2 71.2 138 57.1 55.1 66.1 73.1 88.1 65	27 35 103 47 37 61 56 70 33	7 13 26 14 11 18 20 27 18	7 12 24 11 11 16 18 23 17	3 4 6 3 5 4 5 7 6	14 23 23 19 10 8 21 36 22	SO 116 122 120 46 63 54 58 87 99	ERA 1.01 1.51 1.57 1.73 1.79 2.17 2.21 2.34 2.35	0.65 0.81 0.91 1.15 0.85 1.04 1.05 1.20 0.85
Rk. 1. 2. 3. 4. 5. 6. 7. 8. 9. 10.	um 162 innings pitched) Name, 2012 team Kimbrel, Craig, Atl Chapman, Aroldis, Cin Medlen, Kris, Atl O'Flaherty, Eric, Atl Romo, Sergio, SF Lopez, Wilton, Hou Boggs, Mitchell, StL Stammen, Craig, Wsh Jansen, Kenley, LAD Burnett, Sean, Wsh		3 5 10 3 4 6 4 6 5 1	1 5 1 0 2 3 1 1 3 2	63 68 50 64 69 64 78 59 65 70	0 0 12 0 0 0 0 0 0 0 0 0 0	42 38 1 0 14 10 0 1 25 2	62.2 71.2 138 57.1 55.1 66.1 73.1 88.1 65 56.2	27 35 103 47 37 61 56 70 33 58	7 13 26 14 11 18 20 27 18 16	7 12 24 11 11 16 18 23 17 15	3 4 6 3 5 4 5 7 6 4	14 23 23 19 10 8 21 36 22 12	SO 116 122 120 46 63 54 58 87 99 57	ERA 1.01 1.51 1.57 1.73 1.79 2.17 2.21 2.34 2.35 2.38	0.65 0.81 0.91 1.15 0.85 1.04 1.05 1.20 0.85 1.24
Rk. 1. 2. 3. 4. 5. 6. 7. 8. 9. 10. 11.	um 162 innings pitched) Name, 2012 team Kimbrel, Craig, Atl Chapman, Aroldis, Cin Medlen, Kris, Atl O'Flaherty, Eric, Atl Romo, Sergio, SF Lopez, Wilton, Hou Boggs, Mitchell, StL Stammen, Craig, Wsh Jansen, Kenley, LAD Burnett, Sean, Wsh Gregerson, Luke, SD		3 5 10 3 4 6 4 6 5 1 2	1 5 1 0 2 3 1 1 3 2 0	63 68 50 64 69 64 78 59 65 70 77	0 0 12 0 0 0 0 0 0 0 0 0 0 0 0	42 38 1 0 14 10 0 1 25 2 9	62.2 71.2 138 57.1 55.1 66.1 73.1 88.1 65 56.2 71.2	27 35 103 47 37 61 56 70 33 58 57	7 13 26 14 11 18 20 27 18 16 19	7 12 24 11 16 18 23 17 15 19	3 4 6 3 5 4 5 7 6 4 7 6 4 7	14 23 23 19 10 8 21 36 22 12 21	SO 116 122 120 46 63 54 58 87 99 57 72	ERA 1.01 1.51 1.57 1.73 1.79 2.17 2.21 2.34 2.35 2.38 2.39	0.65 0.81 0.91 1.15 0.85 1.04 1.05 1.20 0.85 1.24 1.09
Rk. 1. 2. 3. 4. 5. 6. 7. 8. 9. 10. 11. 12.	um 162 innings pitched) Name, 2012 team Kimbrel, Craig, Atl Chapman, Aroldis, Cin Medlen, Kris, Atl O'Flaherty, Eric, Atl Romo, Sergio, SF Lopez, Wilton, Hou Boggs, Mitchell, StL Stammen, Craig, Wsh Jansen, Kenley, LAD Burnett, Sean, Wsh Gregerson, Luke, SD Papelbon, Jonathan, Phi		3 5 10 3 4 6 4 6 5 1 2 5	1 5 1 2 3 1 1 3 2 0 6	63 68 50 64 69 64 78 59 65 70 77 70	0 0 12 0 0 0 0 0 0 0 0 0 0 0 0	42 38 1 0 14 10 0 1 25 2 9 38	62.2 71.2 138 57.1 55.1 66.1 73.1 88.1 65 56.2 71.2 70	27 35 103 47 37 61 56 70 33 58 57 56	7 13 26 14 11 18 20 27 18 16 19 22	7 12 24 11 16 18 23 17 15 19 19	3 4 6 3 5 4 5 7 6 4 7 8	14 23 19 10 8 21 36 22 12 21 18	SO 116 122 120 46 63 54 54 58 87 99 57 72 92	ERA 1.01 1.51 1.57 1.73 1.79 2.17 2.21 2.34 2.35 2.38 2.39 2.44	0.65 0.81 0.91 1.15 0.85 1.04 1.05 1.20 0.85 1.24 1.09 1.06
Rk. 1. 2. 3. 4. 5. 6. 7. 8. 9. 10. 11. 12.	um 162 innings pitched) Name, 2012 team Kimbrel, Craig, Atl Chapman, Aroldis, Cin Medlen, Kris, Atl O'Flaherty, Eric, Atl Romo, Sergio, SF Lopez, Wilton, Hou Boggs, Mitchell, StL Stammen, Craig, Wsh Jansen, Kenley, LAD Burnett, Sean, Wsh Gregerson, Luke, SD		3 5 10 3 4 6 4 6 5 1 2 5 5 5	1 5 1 0 2 3 1 1 3 2 0	63 68 50 64 69 64 78 59 65 70 77 70 74	0 0 12 0 0 0 0 0 0 0 0 0 0 0 0 0 0 0	42 38 1 0 14 10 0 1 25 2 9	62.2 71.2 138 57.1 55.1 66.1 73.1 88.1 65 56.2 71.2 70 68.2	27 35 103 47 37 61 56 70 33 58 57 56 65	7 13 26 14 11 18 20 27 18 16 19	7 12 24 11 16 18 23 17 15 19 19 19	3 4 6 3 5 7 7 6 4 7 8 4	14 23 23 19 10 8 21 36 22 12 21	SO 116 122 120 46 63 54 58 87 99 99 57 72 92 61	ERA 1.01 1.51 1.57 1.73 1.79 2.17 2.21 2.34 2.35 2.38 2.39	0.65 0.81 0.91 1.15 0.85 1.04 1.05 1.20 0.85 1.24 1.09
Rk. 1. 2. 3. 4. 5. 6. 7. 8. 9. 10. 11. 12. 13.	um 162 innings pitched) Name, 2012 team Kimbrel, Craig, Atl Chapman, Aroldis, Cin Medlen, Kris, Atl O'Flaherty, Eric, Atl Romo, Sergio, SF Lopez, Wilton, Hou Boggs, Mitchell, StL Stammen, Craig, Wsh Jansen, Kenley, LAD Burnett, Sean, Wsh Gregerson, Luke, SD Papelbon, Jonathan, Phi		3 5 10 3 4 6 4 6 5 1 2 5	1 5 1 2 3 1 1 3 2 0 6	63 68 50 64 69 64 78 59 65 70 77 70	0 0 12 0 0 0 0 0 0 0 0 0 0 0 0	42 38 1 0 14 10 0 1 25 2 9 38	62.2 71.2 138 57.1 55.1 66.1 73.1 88.1 65 56.2 71.2 70	27 35 103 47 37 61 56 70 33 58 57 56	7 13 26 14 11 18 20 27 18 16 19 22	7 12 24 11 16 18 23 17 15 19 19	3 4 6 3 5 4 5 7 6 4 7 8	14 23 19 10 8 21 36 22 12 21 18	SO 116 122 120 46 63 54 54 58 87 99 57 72 92	ERA 1.01 1.51 1.57 1.73 1.79 2.17 2.21 2.34 2.35 2.38 2.39 2.44	0.65 0.81 0.91 1.15 0.85 1.04 1.05 1.20 0.85 1.24 1.09 1.06
Rk. 1. 2. 3. 4. 5. 6. 7. 8. 9. 10. 11. 12. 13. 14.	um 162 innings pitched) Name, 2012 team Kimbrel, Craig, Atl Chapman, Aroldis, Cin Medlen, Kris, Atl O'Flaherty, Eric, Atl Romo, Sergio, SF Lopez, Wilton, Hou Boggs, Mitchell, StL Stammen, Craig, Wsh Jansen, Kenley, LAD Burnett, Sean, Wsh Gregerson, Luke, SD Papelbon, Jonathan, Phi Parnell, Bobby, NYM		3 5 10 3 4 6 4 6 5 1 2 5 5 5	1 5 1 0 2 3 1 1 3 2 0 6 4	63 68 50 64 69 64 78 59 65 70 77 70 74	0 0 12 0 0 0 0 0 0 0 0 0 0 0 0 0 0 0	42 38 1 0 14 10 0 1 25 2 9 38 7	62.2 71.2 138 57.1 55.1 66.1 73.1 88.1 65 56.2 71.2 70 68.2	27 35 103 47 37 61 56 70 33 58 57 56 65	7 13 26 14 11 18 20 27 18 16 19 22 24	7 12 24 11 16 18 23 17 15 19 19 19	3 4 6 3 5 7 7 6 4 7 8 4	14 23 19 10 8 21 36 22 12 21 18 20	SO 116 122 120 46 63 54 58 87 99 99 57 72 92 61	ERA 1.01 1.51 1.57 1.73 1.79 2.17 2.21 2.34 2.35 2.38 2.39 2.44 2.49	0.65 0.81 0.91 1.15 0.85 1.04 1.05 1.20 0.85 1.24 1.09 1.06 1.24
Rk. 1. 2. 3. 4. 5. 6. 7. 8. 9. 10. 11. 12. 13. 14. 15.	um 162 innings pitched) Name, 2012 team Kimbrel, Craig, Atl Chapman, Aroldis, Cin Medlen, Kris, Atl O'Flaherty, Eric, Atl Romo, Sergio, SF Lopez, Wilton, Hou Boggs, Mitchell, StL Stammen, Craig, Wsh Jansen, Kenley, LAD Burnett, Sean, Wsh Gregerson, Luke, SD Papelbon, Jonathan, Phi Parnell, Bobby, NYM Ziegler, Brad, Ari		3 5 10 3 4 6 4 6 5 1 2 5 5 6	1 5 1 0 2 3 1 1 1 3 2 0 6 6 4 1	63 68 50 64 69 64 78 59 65 70 74 77	0 0 12 0 0 0 0 0 0 0 0 0 0 0 0 0 0 0 0 0	42 38 1 0 14 10 0 1 25 2 9 38 7 0	62.2 71.2 138 57.1 55.1 66.1 73.1 88.1 65 56.2 71.2 70 68.2 68.2	27 35 103 47 37 61 56 70 33 58 57 56 65 54	7 13 26 14 11 18 20 27 18 16 19 22 24 21	7 12 24 11 16 18 23 17 15 19 19 19 19	3 4 6 3 5 4 5 7 6 4 7 6 4 7 8 8 4 2	14 23 19 10 8 21 36 22 12 21 18 20 21	SO 116 122 120 46 63 54 58 87 99 57 72 99 57 72 92 61 42	ERA 1.01 1.51 1.57 1.73 2.17 2.21 2.34 2.35 2.38 2.39 2.44 2.49 2.49	0.65 0.81 0.91 1.15 0.85 1.04 1.05 1.20 0.85 1.24 1.09 1.06 1.24 1.09
Rk. 1. 2. 3. 4. 5. 6. 7. 8. 9. 10. 11. 12. 13. 14. 15. 16.	um 162 innings pitched) Name, 2012 team Kimbrel, Craig, Atl Chapman, Aroldis, Cin Medlen, Kris, Atl O'Flaherty, Eric, Atl Romo, Sergio, SF Lopez, Wilton, Hou Boggs, Mitchell, StL Stammen, Craig, Wsh Jansen, Kenley, LAD Burnett, Sean, Wsh Gregerson, Luke, SD Papelbon, Jonathan, Phi Parnell, Bobby, NYM Ziegler, Brad, Ari Hernandez, David, Ari Lopez, Javier, SF		3 5 10 3 4 6 4 6 5 1 2 5 5 6 2 3	1 5 1 0 2 3 1 1 1 3 2 0 6 4 1 3 0	63 68 50 64 69 64 78 59 65 70 77 70 74 77 72 70	0 0 12 0 0 0 0 0 0 0 0 0 0 0 0 0 0 0 0 0	42 38 1 0 14 10 0 1 25 2 9 38 7 0 4	62.2 71.2 138 57.1 55.1 66.1 73.1 88.1 65 56.2 71.2 70 68.2 68.1 36	27 35 103 47 37 61 56 70 33 58 57 56 65 54 48 37	7 13 26 14 11 18 20 27 18 16 19 22 24 21 21 13	7 12 24 11 11 16 18 23 17 15 19 19 19 19 19 19 19 19 10	3 4 6 3 5 4 5 7 6 4 7 6 4 7 8 4 4 2 2 4 1	14 23 19 10 8 21 36 22 12 21 18 20 21 18 20 21 14	SO 116 122 120 46 63 54 58 87 99 57 72 99 57 72 92 61 42 98 28	ERA 1.01 1.51 1.77 2.17 2.21 2.34 2.35 2.38 2.39 2.44 2.49 2.49 2.49 2.50 2.50	0.65 0.81 0.91 1.15 0.85 1.04 1.05 1.20 0.85 1.24 1.09 1.24 1.09 1.24 1.09 1.02 1.42
Rk. 1. 2. 3. 4. 5. 6. 7. 8. 9. 10. 11. 12. 13. 14. 15. 16. 17.	um 162 innings pitched) Name, 2012 team Kimbrel, Craig, Atl Chapman, Aroldis, Cin Medlen, Kris, Atl O'Flaherty, Eric, Atl Romo, Sergio, SF Lopez, Wilton, Hou Boggs, Mitchell, StL Stammen, Craig, Wsh Jansen, Kenley, LAD Burnett, Sean, Wsh Gregerson, Luke, SD Papelbon, Jonathan, Phi Parnell, Bobby, NYM Ziegler, Brad, Ari Lopez, Javier, SF Marshall, Sean, Cin		3 5 10 3 4 6 4 6 5 1 2 5 5 6 2 3 5	1 5 1 0 2 3 1 1 1 3 2 0 6 4 1 3 0 5	63 68 50 64 69 64 78 59 65 70 77 70 74 77 72 70 73	0 0 12 0 0 0 0 0 0 0 0 0 0 0 0 0 0 0 0 0	42 38 1 0 14 10 0 1 25 2 9 9 38 7 0 4 7 9	62.2 71.2 138 57.1 55.1 66.1 73.1 88.1 65 56.2 71.2 70 68.2 68.1 36 61	27 35 103 47 37 61 56 70 33 58 57 56 65 54 48 37 55	7 13 26 14 11 18 20 27 18 16 19 22 24 21 21 13 18	7 12 24 11 16 18 23 17 15 19 19 19 19 19 19 19 19 19 19 10 17	3 4 6 3 5 4 5 7 6 4 7 6 4 7 8 4 2 2 4 1 3	14 23 19 10 8 21 36 22 12 21 18 20 21 22 14 16	SO 116 122 120 46 63 54 58 87 99 57 72 92 61 42 98 28 74	ERA 1.01 1.51 1.57 1.73 1.79 2.17 2.21 2.34 2.35 2.38 2.39 2.44 2.49 2.49 2.50 2.50 2.51	0.65 0.81 0.91 1.15 0.85 1.04 1.05 1.20 0.85 1.24 1.09 1.24 1.09 1.24 1.09 1.24 1.09 1.24 1.02 1.42
Rk. 1. 2. 3. 4. 5. 6. 7. 8. 9. 10. 11. 12. 13. 14. 15. 16. 17. 18.	um 162 innings pitched) Name, 2012 team Kimbrel, Craig, Atl Chapman, Aroldis, Cin Medlen, Kris, Atl O'Flaherty, Eric, Atl Romo, Sergio, SF Lopez, Withon, Hou Boggs, Mitchell, StL Stammen, Craig, Wsh Jansen, Kenley, LAD Burnett, Sean, Wsh Gregerson, Luke, SD Papelbon, Jonathan, Phi Parnell, Bobby, NYM Ziegler, Brad, Ari Hernandez, David, Ari Lopez, Javier, SF Marshall, Sean, Cin Belisario, Ronald, LAD		3 5 10 3 4 6 5 1 2 5 5 6 2 3 5 8	1 5 1 0 2 3 1 1 1 3 2 0 6 4 1 3 0 6 5 1	63 68 50 64 69 64 78 59 65 70 77 70 74 77 70 73	0 0 12 0 0 0 0 0 0 0 0 0 0 0 0 0 0 0 0 0	42 38 1 0 14 10 0 1 25 2 9 38 7 0 4 7 9 1	62.2 71.2 138 57.1 55.1 66.1 73.1 88.1 65 56.2 71.2 70 68.2 68.2 68.1 36 61 71	27 35 103 47 37 61 56 70 33 58 57 56 65 54 48 37 55 55 47	7 13 26 14 11 18 20 27 18 16 19 22 24 21 21 21 13 18 22	7 12 24 11 16 18 23 17 15 19 19 19 19 19 19 19 19 10 17 20	3 4 6 3 5 7 6 4 7 6 4 7 8 4 2 4 1 3 3	14 23 19 10 8 21 36 22 12 21 28 20 21 18 20 21 23 14 16 29	SO 116 122 120 46 63 54 58 87 99 57 72 92 61 42 98 98 28 74 69	ERA 1.01 1.51 1.77 1.73 1.79 2.17 2.21 2.34 2.35 2.38 2.39 2.44 2.49 2.49 2.49 2.49 2.50 2.50 2.51 2.54	0.65 0.81 0.91 1.15 0.85 1.04 1.05 1.20 0.85 1.24 1.09 1.06 1.24 1.09 1.02 1.42 1.16 1.07
Rk. 1. 2. 3. 4. 5. 6. 7. 8. 9. 10. 11. 12. 13. 14. 15. 16. 17. 18. 19.	um 162 innings pitched) Name, 2012 team Kimbrel, Craig, Atl Chapman, Aroldis, Cin Medlen, Kris, Atl O'Flaherty, Eric, Atl Romo, Sergio, SF Lopez, Witon, Hou Boggs, Mitchell, StL Stammen, Craig, Wsh Jansen, Kenley, LAD Burnett, Sean, Wsh Gregerson, Luke, SD Papelbon, Jonathan, Phi Parnell, Bobby, NYM Ziegler, Brad, Ari Hernandez, David, Ari Lopez, Javier, SF Marshall, Sean, Cin Belisario, Ronald, LAD Guerra, Javy, LAD		3 5 10 3 4 6 5 5 5 5 6 2 3 5 5 8 8 2	1 5 1 0 2 3 1 1 1 3 2 0 6 4 1 3 0 5 5 1 3	63 68 50 64 69 64 78 59 65 70 74 77 70 74 77 70 73 68 45	0 0 12 0 0 0 0 0 0 0 0 0 0 0 0 0 0 0 0 0	42 38 1 0 14 10 0 1 25 2 9 38 7 0 4 7 9 1 8	62.2 71.2 138 57.1 55.1 66.1 73.1 88.1 65 56.2 71.2 70 68.2 68.2 68.1 36 61 71 45	27 35 103 47 37 61 56 70 33 58 57 56 65 54 48 37 55 55 47 44	7 13 26 14 11 18 20 27 18 16 19 22 24 21 13 18 22 13 18	7 12 24 11 16 18 23 17 15 19 19 19 19 19 19 19 19 10 17 20 13	3 4 6 3 5 7 6 4 7 6 4 7 8 4 2 4 4 1 3 3 3 1	14 23 19 10 8 21 36 22 12 21 18 20 21 18 20 21 16 29 23	SO 116 122 120 46 63 54 58 87 99 57 72 92 61 42 98 98 28 74 69 37	ERA 1.01 1.51 1.57 1.73 1.79 2.17 2.21 2.34 2.35 2.38 2.39 2.44 2.49 2.49 2.49 2.49 2.50 2.51 2.54 2.60	0.65 0.81 0.91 1.15 0.85 1.04 1.05 1.20 0.85 1.24 1.09 1.06 1.24 1.09 1.02 1.42 1.16 1.07 1.49
Rk. 1. 2. 3. 4. 5. 6. 7. 8. 9. 10. 11. 12. 13. 14. 15. 16. 17. 18. 19. 20.	um 162 innings pitched) Name, 2012 team Kimbrel, Craig, Atl Chapman, Aroldis, Cin Medlen, Kris, Atl O'Flaherty, Eric, Atl Romo, Sergio, SF Lopez, Wilton, Hou Boggs, Mitchell, StL Stammen, Craig, Wsh Jansen, Kenley, LAD Burnett, Sean, Wsh Gregerson, Luke, SD Papelbon, Jonathan, Phi Parnell, Bobby, NYM Ziegler, Brad, Ari Hernandez, David, Ari Lopez, Javier, SF Marshall, Sean, Cin Belisario, Ronald, LAD Guerra, Javy, LAD		3 5 10 3 4 6 5 5 5 5 6 2 3 5 5 8 8 2 5 5	1 5 1 0 2 3 1 1 1 1 3 2 0 6 4 1 3 0 5 5 1 3 2	63 68 50 64 69 64 78 59 65 70 74 77 70 73 68 45 68	0 0 12 0 0 0 0 0 0 0 0 0 0 0 0 0 0 0 0 0	42 38 1 0 14 10 0 1 25 2 9 38 7 0 4 4 7 9 1 8 15	62.2 71.2 138 57.1 55.1 66.1 73.1 88.1 65 56.2 71.2 70 68.2 68.1 36 61 71 45 63.2	27 35 103 47 37 61 56 56 56 55 56 65 54 48 37 55 55 47 44 44 54	7 13 26 14 11 18 20 27 18 16 19 22 24 21 21 13 18 22 13 26	7 12 24 11 11 16 18 23 17 15 19 19 19 19 19 19 19 19 10 17 20 13 19	3 4 6 3 5 7 6 4 7 7 6 4 7 8 4 2 4 1 3 3 1 3	14 23 19 10 8 21 36 22 12 21 18 20 21 18 20 21 18 20 21 18 20 21 16 29 23 29	SO 116 122 120 46 63 54 58 87 99 57 72 92 61 42 98 61 42 98 28 74 69 37 68	ERA 1.01 1.51 1.57 1.73 2.17 2.21 2.34 2.35 2.38 2.39 2.44 2.49 2.49 2.49 2.49 2.50 2.50 2.51 2.54 2.60 2.69	0.65 0.81 0.91 1.15 0.85 1.04 1.05 1.20 0.85 1.24 1.09 1.06 1.24 1.09 1.02 1.42 1.16 1.07 1.49 1.30
Rk. 1. 2. 3. 4. 5. 6. 7. 8. 9. 10. 11. 12. 13. 14. 15. 16. 17. 18. 19. 20. 21.	um 162 innings pitched) Name, 2012 team Kimbrel, Craig, Atl Chapman, Aroldis, Cin Medlen, Kris, Atl O'Flaherty, Eric, Atl Romo, Sergio, SF Lopez, Wilton, Hou Boggs, Mitchell, StL Stammen, Craig, Wsh Jansen, Kenley, LAD Burnett, Sean, Wsh Gregerson, Luke, SD Papelbon, Jonathan, Phi Parnell, Bobby, NYM Ziegler, Brad, Ari Hernandez, David, Ari Lopez, Javier, SF Marshall, Sean, Cin Belisario, Ronald, LAD Guerra, Javy, LAD		3 5 10 3 4 6 4 6 5 5 5 5 6 2 3 5 5 6 2 3 5 5 8 2 5 5 1	1 5 1 0 2 3 1 1 1 3 2 0 6 4 1 3 0 5 5 1 3 2 2 2	63 68 50 64 69 64 78 59 65 70 74 77 70 73 68 67	0 0 12 0 0 0 0 0 0 0 0 0 0 0 0 0 0 0 0 0	42 38 1 0 14 10 0 1 25 2 9 38 7 0 4 4 7 9 1 8 15 3	62.2 71.2 138 57.1 55.1 66.1 73.1 88.1 65 56.2 71.2 70 68.2 68.1 36 61 71 45 63.2 63.1	27 35 103 47 37 61 56 70 33 58 57 56 65 54 48 37 55 54 48 37 55 54 47 44 55	7 13 26 14 11 18 20 27 18 16 19 22 24 21 21 13 18 22 13 26 23	7 12 24 11 16 18 23 17 15 19 19 19 19 19 19 19 19 10 17 20 13 19 19	3 4 6 3 5 7 6 4 7 8 4 7 8 4 2 4 1 3 3 3 1 1 3 1	14 23 23 19 10 8 21 36 22 12 21 18 20 21 18 20 21 16 29 23 29 23	SO 116 122 120 46 63 54 58 87 99 57 72 92 61 42 98 74 69 37 68 57	ERA 1.01 1.51 1.57 1.73 1.79 2.17 2.21 2.34 2.35 2.38 2.39 2.44 2.49 2.49 2.50 2.50 2.50 2.51 2.54 2.60 2.69 2.70	0.65 0.81 0.91 1.15 0.85 1.04 1.05 1.20 0.85 1.24 1.09 1.06 1.24 1.09 1.06 1.24 1.09 1.06 1.24 1.09 1.06 1.24 1.09 1.02 1.42 1.16 1.07 1.49 1.30 1.26
Rk. 1. 2. 3. 4. 5. 6. 7. 8. 9. 10. 11. 12. 13. 14. 15. 16. 17. 18. 19. 20. 21. 22.	um 162 innings pitched) Name, 2012 team Kimbrel, Craig, Atl Chapman, Aroldis, Cin Medlen, Kris, Atl O'Flaherty, Eric, Atl Romo, Sergio, SF Lopez, Wilton, Hou Boggs, Mitchell, StL Stammen, Craig, Wsh Jansen, Kenley, LAD Burnett, Sean, Wsh Gregerson, Luke, SD Papelbon, Jonathan, Phi Parnell, Bobby, NYM Ziegler, Brad, Ari Hernandez, David, Ari Lopez, Javier, SF Marshall, Sean, Cin Belisario, Ronald, LAD Guerra, Javy, LAD Cishek, Steve, Mia Affeldt, Jeremy, SF Hanrahan, Joel, Pit		3 5 10 3 4 6 5 1 2 5 6 2 5 6 2 3 5 6 2 5 6 2 5 6 2 5 1 5 1 5	1 5 1 0 2 3 1 1 1 3 2 0 6 4 1 3 0 6 4 1 3 0 5 1 1 3 2 2 2 2	63 68 50 64 69 64 78 59 65 70 74 77 70 74 77 70 73 68 67 63	0 0 12 0 0 0 0 0 0 0 0 0 0 0 0 0 0 0 0 0	42 38 1 0 14 10 0 1 25 2 9 38 7 0 4 7 9 38 7 0 4 1 5 3 36	62.2 71.2 138 57.1 55.1 66.1 73.1 88.1 65 56.2 71.2 70 68.2 68.2 68.1 36 61 71 74 55 63.2 63.1 59.2	27 35 103 47 37 61 56 70 33 35 8 57 56 65 54 48 37 55 54 48 37 55 54 48 37 55 54 48 37 55 54 40	7 13 26 14 11 18 20 27 18 16 19 22 24 21 21 21 13 18 22 13 26 23 18	7 12 24 11 16 18 23 17 15 19 19 19 19 19 19 19 19 10 17 20 13 19 19 19 19	3 4 6 3 5 7 6 4 7 8 4 7 8 4 2 4 1 3 3 3 1 3 3 1 8	14 23 19 10 8 21 36 22 11 18 20 21 18 20 21 16 29 23 36	SO 116 122 120 46 63 54 58 87 99 57 72 92 61 42 98 28 74 69 37 68 57 67	ERA 1.01 1.51 1.57 1.73 1.79 2.17 2.21 2.34 2.35 2.38 2.39 2.44 2.49 2.49 2.50 2.50 2.51 2.51 2.54 2.60 2.69 2.70 2.72	0.65 0.81 0.91 1.15 0.85 1.04 1.05 1.20 0.85 1.24 1.09 1.06 1.24 1.09 1.06 1.24 1.09 1.02 1.42 1.16 1.07 1.49 1.30 1.26 1.27
Rk. 1. 2. 3. 4. 5. 6. 7. 8. 9. 10. 11. 12. 13. 14. 15. 16. 17. 18. 19. 20. 21. 22. 23.	um 162 innings pitched) Name, 2012 team Kimbrel, Craig, Atl Chapman, Aroldis, Cin Medlen, Kris, Atl O'Flaherty, Eric, Atl Romo, Sergio, SF Lopez, Wilton, Hou Boggs, Mitchell, StL Stammen, Craig, Wsh Jansen, Kenley, LAD Burnett, Sean, Wsh Gregerson, Luke, SD Papelbon, Jonathan, Phi Parnell, Bobby, NYM Ziegler, Brad, Ari Hernandez, David, Ari Lopez, Javier, SF Marshall, Sean, Cin Belisario, Ronald, LAD Cushek, Steve, Mia Affeldt, Jeremy, SF Hanrahan, Joel, Pit Motte, Jason, StL		$ \begin{array}{r} 3 \\ 5 \\ 10 \\ 3 \\ 4 \\ 6 \\ 4 \\ 6 \\ 5 \\ 1 \\ 2 \\ 5 \\ 5 \\ 6 \\ 2 \\ 5 \\ 5 \\ 8 \\ 2 \\ 5 \\ 5 \\ 1 \\ 5 \\ 8 \\ 2 \\ 5 \\ 1 \\ 5 \\ 4 \\ 4 \end{array} $	1 5 1 0 2 3 1 1 1 3 2 0 6 4 1 3 0 6 4 1 3 0 5 1 1 3 2 2 2 2 2 5	63 68 50 64 69 64 78 59 65 70 74 77 70 73 68 67 63 67	0 0 12 0 0 0 0 0 0 0 0 0 0 0 0 0 0 0 0 0	42 38 1 0 14 10 0 1 25 2 9 38 7 0 4 7 9 38 7 0 4 1 5 3 36 42	62.2 71.2 138 57.1 55.1 66.1 73.1 88.1 65 56.2 71.2 70 68.2 68.1 36 61 71 45 63.2 63.1 59.2 72	27 35 103 47 37 61 56 70 33 35 8 57 56 65 54 48 37 55 54 48 37 55 47 44 55 47 44 49	7 13 26 14 11 18 20 27 18 16 19 22 24 21 21 13 18 22 13 26 23 18 23	7 12 24 11 11 16 18 23 17 15 19 19 19 19 19 19 19 19 10 17 20 13 19 19 19 19 19	3 4 6 3 5 7 6 4 4 7 8 4 2 4 1 3 3 3 1 3 3 1 8 9	14 23 19 10 8 21 36 22 11 18 20 21 12 21 18 20 21 22 14 16 29 23 29 23 36 17	SO 116 122 120 46 63 54 58 87 99 57 72 92 61 42 98 28 74 42 98 28 74 69 37 68 57 67 86	ERA 1.01 1.51 1.57 1.73 1.79 2.17 2.21 2.34 2.35 2.38 2.39 2.44 2.49 2.49 2.50 2.50 2.50 2.51 2.54 2.60 2.69 2.70 2.72 2.75	0.65 0.81 0.91 1.15 0.85 1.04 1.05 1.20 0.85 1.24 1.09 1.24 1.09 1.24 1.09 1.24 1.09 1.24 1.09 1.24 1.09 1.24 1.09 1.26 1.27 0.92
Rk. 1. 2. 3. 4. 5. 6. 7. 8. 9. 10. 11. 12. 13. 14. 15. 16. 17. 18. 19. 20. 21. 22. 23.	um 162 innings pitched) Name, 2012 team Kimbrel, Craig, Atl Chapman, Aroldis, Cin Medlen, Kris, Atl O'Flaherty, Eric, Atl Romo, Sergio, SF Lopez, Wilton, Hou Boggs, Mitchell, StL Stammen, Craig, Wsh Jansen, Kenley, LAD Burnett, Sean, Wsh Gregerson, Luke, SD Papelbon, Jonathan, Phi Parnell, Bobby, NYM Ziegler, Brad, Ari Hernandez, David, Ari Lopez, Javier, SF Marshall, Sean, Cin Belisario, Ronald, LAD Guerra, Javy, LAD Cishek, Steve, Mia Affeldt, Jeremy, SF Hanrahan, Joel, Pit		3 5 10 3 4 6 4 6 5 5 1 2 5 5 6 2 3 5 5 8 2 5 5 1 5 5 4 1	1 5 1 0 2 3 1 1 1 3 2 0 6 4 1 3 0 6 4 1 3 0 5 1 1 3 2 2 2 2 2 5 4	63 68 50 64 69 64 78 59 65 70 74 77 70 74 77 70 73 68 67 63	0 0 12 0 0 0 0 0 0 0 0 0 0 0 0 0 0 0 0 0	42 38 1 0 14 10 0 1 25 2 9 38 7 0 4 7 9 38 7 0 4 7 9 1 8 15 3 36 42 31	62.2 71.2 138 57.1 55.1 66.1 73.1 88.1 56.2 71.2 70 68.2 68.1 36 61 71 45 63.2 63.1 59.2 72 57.2	27 35 103 47 37 61 56 70 33 35 58 57 56 65 54 48 37 55 54 48 37 55 54 47 40 49 53	7 13 26 14 11 18 20 27 18 16 19 22 24 21 21 21 13 18 22 13 26 23 18	7 12 24 11 11 16 18 23 17 15 19 19 19 19 10 17 20 13 19 19 10 17 20 13 19 19 18 22 18 22	3 4 6 3 5 7 6 4 7 8 4 1 3 1 3 1 8 9 6	14 23 19 10 8 21 36 22 12 21 18 20 21 22 14 16 29 23 29 23 36 17 12	SO 116 122 120 46 63 54 58 87 99 57 72 92 61 42 98 28 74 69 37 68 57 67 86 57	ERA 1.01 1.51 1.57 1.73 1.79 2.17 2.21 2.34 2.35 2.38 2.39 2.44 2.49 2.49 2.50 2.50 2.51 2.51 2.54 2.60 2.69 2.70 2.72	0.65 0.81 0.91 1.15 0.85 1.04 1.05 1.20 0.85 1.24 1.09 1.06 1.24 1.09 1.06 1.24 1.09 1.02 1.42 1.16 1.07 1.49 1.30 1.26 1.27
Rk. 1. 2. 3. 4. 5. 6. 7. 8. 9. 10. 11. 12. 13. 14. 15. 16. 17. 18. 19. 20. 21. 22. 23. 24.	um 162 innings pitched) Name, 2012 team Kimbrel, Craig, Atl Chapman, Aroldis, Cin Medlen, Kris, Atl O'Flaherty, Eric, Atl Romo, Sergio, SF Lopez, Wilton, Hou Boggs, Mitchell, StL Stammen, Craig, Wsh Jansen, Kenley, LAD Burnett, Sean, Wsh Gregerson, Luke, SD Papelbon, Jonathan, Phi Parnell, Bobby, NYM Ziegler, Brad, Ari Hernandez, David, Ari Lopez, Javier, SF Marshall, Sean, Cin Belisario, Ronald, LAD Cushek, Steve, Mia Affeldt, Jeremy, SF Hanrahan, Joel, Pit Motte, Jason, StL		$ \begin{array}{r} 3 \\ 5 \\ 10 \\ 3 \\ 4 \\ 6 \\ 4 \\ 6 \\ 5 \\ 1 \\ 2 \\ 5 \\ 5 \\ 6 \\ 2 \\ 5 \\ 5 \\ 8 \\ 2 \\ 5 \\ 5 \\ 1 \\ 5 \\ 8 \\ 2 \\ 5 \\ 1 \\ 5 \\ 4 \\ 4 \end{array} $	1 5 1 0 2 3 1 1 1 3 2 0 6 4 1 3 0 6 4 1 3 0 5 1 1 3 2 2 2 2 2 5	63 68 50 64 69 64 78 59 65 70 74 77 70 73 68 67 63 67	0 0 12 0 0 0 0 0 0 0 0 0 0 0 0 0 0 0 0 0	42 38 1 0 14 10 0 1 25 2 9 38 7 0 4 7 9 38 7 0 4 1 5 3 36 42	62.2 71.2 138 57.1 55.1 66.1 73.1 88.1 65 56.2 71.2 70 68.2 68.1 36 61 71 45 63.2 63.1 59.2 72	27 35 103 47 37 61 56 70 33 35 8 57 56 65 54 48 37 55 54 48 37 55 47 44 55 47 44 49	7 13 26 14 11 18 20 27 18 16 19 22 24 21 21 13 18 22 13 26 23 18 23	7 12 24 11 11 16 18 23 17 15 19 19 19 19 19 19 19 19 10 17 20 13 19 19 19 19 19	3 4 6 3 5 7 6 4 4 7 8 4 2 4 1 3 3 3 1 3 3 1 8 9	14 23 19 10 8 21 36 22 11 18 20 21 12 21 18 20 21 22 14 16 29 23 29 23 36 17	SO 116 122 120 46 63 54 58 87 99 57 72 92 61 42 98 28 74 42 98 28 74 69 37 68 57 67 86	ERA 1.01 1.51 1.77 2.17 2.21 2.34 2.35 2.38 2.39 2.44 2.49 2.50 2.50 2.50 2.51 2.54 2.60 2.60 2.60 2.70 2.77 2.75 2.81	0.65 0.81 0.91 1.15 0.85 1.04 1.05 1.20 0.85 1.24 1.09 1.06 1.24 1.09 1.02 1.42 1.09 1.02 1.42 1.09 1.24 1.09 1.24 1.09 1.24 1.09 1.24 1.09 1.24 1.09 1.22 1.42 1.30 1.26 1.27 0.92



1.	Belisle, Matt, Col	80
-	Choate, Randy, Mia/LAD	80
-	Camp, Shawn, ChC	80
4.	Boggs, Mitchell, StL	78
-	Rodriguez, Francisco, Mil	78
6.	Ziegler, Brad, Ari	77
-	Wright, Wesley, Hou	77
-	Russell, James, ChC	77
-	Gregerson, Luke, SD	77
10.	Durbin, Chad, Atl	76
11.	Axford, John, Mil	75
-	Brothers, Rex, Col	75
13.	Parnell, Bobby, NYM	74
-	Clippard, Tyler, Wsh	74
-	Lindblom, Josh, LAD/Phi	74
16.	Casilla, Santiago, SF	73
-	Rauch, Jon, NYM	73
-	Bell, Heath, Mia	73
-	Marshall, Sean, Cin	73
20.	Veras, Jose, Mil	72
-	Hernandez, David, Ari	72
22.	Rodriguez, Fernando, Hou	71
-	Reynolds, Matt, Col	71
		Games started
1.	Rodriguez, Wandy, Hou/Pit	33
-	Dickey, R.A., NYM	33
-	Capuano, Chris, LAD	33
-	Latos, Mat, Cin	33
-	Bailey, Homer, Cin	33
-	Gallardo, Yovani, Mil	33
-	Cueto, Johnny, Cin	33
-	Kershaw, Clayton, LAD	33
-	Lincecum, Tim, SF	33
-	Richard, Clayton, SD	33
-	Kennedy, Ian, Ari	33
-	Lohse, Kyle, StL	33

Games

		Base on balls
1.	Volquez, Edinson, SD	105
2.	Lincecum, Tim, SF	90
3.	Harang, Aaron, LAD	85
4.	Gallardo, Yovani, Mil	81
5.	Harrell, Lucas, Hou	78
6.	Gonzalez, Gio, Wsh	76
7.	Zambrano, Carlos, Mia	75
8.	Cahill, Trevor, Ari	74
9.	Hanson, Tommy, Atl	71
10.	Zito, Barry, SF	70
11.	McDonald, James, Pit	69
12.	Norris, Bud, Hou	66
13.	Johnson, Josh, Mia	65
14.	Latos, Mat, Cin	64
-	Lynn, Lance, StL	64
16.	Kershaw, Clayton, LAD	63
17.	Burnett, A.J., Pit	62
-	Vogelsong, Ryan, SF	62
19.	Jackson, Edwin, Wsh	58
20.	Rodriguez, Wandy, Hou/Pit	56
-	Minor, Mike, Atl	56
-	Samardzija, Jeff, ChC	56
	Bedard, Erik, Pit	56
24.	Kennedy, Ian, Ari	55
25.	Dickey, R.A., NYM	54
	Capuano, Chris, LAD	54
-	Wood, Travis, ChC	54
28.	Maholm, Paul, ChN/Atl	53
29.	Hamels, Cole, Phi	52
-	Bailey, Homer, Cin	52
-	Wainwright, Adam, StL	52
-	Westbrook, Jake, StL	52
-	Detwiler, Ross, Wsh	52
34.	Cain, Matt, SF	51
-	White, Alex, Col	51

		Wins
1.	Gonzalez, Gio, Wsh	21
2.	Dickey, R.A., NYM	20
3.	Cueto, Johnny, Cin	19
4.	Lynn, Lance, StL	18
5.	Hamels, Cole, Phi	17
6.	Lohse, Kyle, StL	16
-	Gallardo, Yovani, Mil	16
-	Cain, Matt, SF	16
-	Bumgarner, Madison, SF	16
-	Burnett, A.J., Pit	16
-	Miley, Wade, Ari	16
-	Hudson, Tim, Atl	16
13.	Kennedy, Ian, Ari	15
-	Zito, Barry, SF	15
-	Strasburg, Stephen, Wsh	15
16.	Kershaw, Clayton, LAD	14
-	Richard, Clayton, SD	14
-	Latos, Mat, Cin	14
-	Wainwright, Adam, StL	14
-	Vogelsong, Ryan, SF	14
21.	Bailey, Homer, Cin	13
-	Cahill, Trevor, Ari	13
-	Maholm, Paul, ChN/Atl	13
-	Hanson, Tommy, Atl	13
-	Buehrle, Mark, Mia	13
-	Niese, Jonathon, NYM	13
-	Westbrook, Jake, StL	13
28.	Rodriguez, Wandy, Hou/Pit	12
-	Capuano, Chris, LAD	12
-	Zimmermann, Jordan, Wsh	12
-	Arroyo, Bronson, Cin	12
-	Nolasco, Ricky, Mia	12
-	McDonald, James, Pit	12
-	Correia, Kevin, Pit	12
35.	Volquez, Edinson, SD	11

		Strikeouts
1.	Dickey, R.A., NYM	230
2.	Kershaw, Clayton, LAD	229
3.	Hamels, Cole, Phi	216
4.	Gonzalez, Gio, Wsh	207
-	Lee, Cliff, Phi	207
6.	Gallardo, Yovani, Mil	204
7.	Strasburg, Stephen, Wsh	197
8.	Cain, Matt, SF	193
9.	Bumgarner, Madison, SF	191
10.	Lincecum, Tim, SF	190
11.	Kennedy, Ian, Ari	187
12.	Latos, Mat, Cin	185
13.	Wainwright, Adam, StL	184
14.	Lynn, Lance, StL	180
-	Burnett, A.J., Pit	180
-	Samardzija, Jeff, ChC	180
17.	Volquez, Edinson, SD	174
18.	Cueto, Johnny, Cin	170
19.	Jackson, Edwin, Wsh	168
-	Bailey, Homer, Cin	168
21.	Blanton, Joe, Phi/LAD	166
22.	Norris, Bud, Hou	165
-	Johnson, Josh, Mia	165
24.	Capuano, Chris, LAD	162
25.	Hanson, Tommy, Atl	161
26.	Vogelsong, Ryan, SF	158
27.	Cahill, Trevor, Ari	156
28.	Niese, Jonathon, NYM	155
29.	Zimmermann, Jordan, Wsh	153
30.	McDonald, James, Pit	151
31.	Minor, Mike, Atl	145
32.	Miley, Wade, Ari	144
33.	Lohse, Kyle, StL	143
-	Estrada, Marco, Mil	143
35.	Harrell, Lucas, Hou	140

		Innings pitched
1.	Dickey, R.A., NYM	233.2
2.	Kershaw, Clayton, LAD	227.2
3.	Cain, Matt, SF	219.1
4.	Richard, Clayton, SD	218.2
5.	Cueto, Johnny, Cin	217
6.	Hamels, Cole, Phi	215.1
7.	Lohse, Kyle, StL	211
-	Lee, Cliff, Phi	211
9.	Latos, Mat, Cin	209.1
10.	Bumgarner, Madison, SF	208.1
-	Kennedy, Ian, Ari	208.1
12.	Bailey, Homer, Cin	208
13.	Rodriguez, Wandy, Hou/Pit	205.2
14.	Gallardo, Yovani, Mil	204
15.	Burnett, A.J., Pit	202.1
-	Buehrle, Mark, Mia	202.1
17.	Arroyo, Bronson, Cin	202
18.	Cahill, Trevor, Ari	200
19.	Gonzalez, Gio, Wsh	199.1
20.	Wainwright, Adam, StL	198.2
21.	Capuano, Chris, LAD	198.1
22.	Zimmermann, Jordan, Wsh	195.2
23.	Miley, Wade, Ari	194.2
24.	Harrell, Lucas, Hou	193.2
25.	Johnson, Josh, Mia	191.1
26.	Nolasco, Ricky, Mia	191
-	Blanton, Joe, Phi/LAD	191
28.	Niese, Jonathon, NYM	190.1
29.	Vogelsong, Ryan, SF	189.2
-	Jackson, Edwin, Wsh	189.2
31.	Maholm, Paul, ChN/Atl	189
32.	Lincecum, Tim, SF	186
33.	Zito, Barry, SF	184.1
34.	Volquez, Edinson, SD	182.2
35.	Harang, Aaron, LAD	179.2
(min	162 IP)	WHIP
-	Kershaw, Clayton, LAD	1.023
	Cain, Matt, SF	1.040
-	Dickey, R.A., NYM	1.053
	Lohse, Kyle, StL	1.090
	Bumgarner, Madison, SF	1.114
	Lee, Cliff, Phi	1.114
7.	Hamels, Cole, Phi	1.124
8.	Gonzalez, Gio, Wsh	1.129

2012 Leaders

Savos

		Saves
1.	Motte, Jason, StL	42
-	Kimbrel, Craig, Atl	42
3.	Chapman, Aroldis, Cin	38
-	Papelbon, Jonathan, Phi	38
5.	Hanrahan, Joel, Pit	36
6.	Axford, John, Mil	35
7.	Clippard, Tyler, Wsh	32
-	Putz, J.J., Ari	32
9.	Betancourt, Rafael, Col	31
10.	Jansen, Kenley, LAD	25
-	Casilla, Santiago, SF	25
12.	Francisco, Frank, NYM	23
-	Street, Huston, SD	23
14.	Marmol, Carlos, ChC	20
15.	Bell, Heath, Mia	19
16.	Cishek, Steve, Mia	15
17.	Romo, Sergio, SF	14
18.	Lopez, Wilton, Hou	10
19.	Gregerson, Luke, SD	9
-	Marshall, Sean, Cin	9
-	Rodriguez, Henry, Wsh	9
22.	Guerra, Javy, LAD	8
23.	Parnell, Bobby, NYM	7
-	Thayer, Dale, SD	7
-	Lopez, Javier, SF	7
26.	Hernandez, David, Ari	4
-	Rauch, Jon, NYM	4
-	Dolis, Rafael, ChC	4
-	Storen, Drew, Wsh	4
30.	Belisle, Matt, Col	3
-	Rodriguez, Francisco, Mil	3
-	Affeldt, Jeremy, SF	3
-	Hensley, Clay, SF	3
-	Cruz, Juan, Pit	3
-	Henderson, Jim, Mil	3
(45 mmmm	WHID

WHIP (min. 45 games) 1. Kimbrel, Craig, Atl .654 2. Chapman, Aroldis, Cin .809 3. Jansen, Kenley, LAD .846 4. Romo, Sergio, SF .849 5. Medlen, Kris, Atl .913 6. Motte, Jason, StL .917 7. Rauch, Jon, NYM .988 8. Hernandez, David, Ari 1.024 9. Putz, J.J., Ari 1.031 10. Lopez, Wilton, Hou 1.040 11. Mujica, Edward, Mia/Stl 1.041 12. Boggs, Mitchell, StL 1.050 13. Papelbon, Jonathan, Phi 1.057 14. Belisario, Ronald, LAD 1.070 15. Gregerson, Luke, SD 1.088 16. Ziegler, Brad, Ari 1.092 17. Watson, Tony, Pit 1.125 18. Betancourt, Rafael, Col 1.127 19. Thayer, Dale, SD 1.127 20. Grilli, Jason, Pit 1.142 21. Mattheus, Ryan, Wsh 1.146 22. Hughes, Jared, Pit 1.150 23. O'Flaherty, Eric, Atl 1.151 24. Clippard, Tyler, Wsh 1.156 25. Marshall, Sean, Cin 1.164 26. Byrdak, Tim, NYM 1.174 27. Wright, Wesley, Hou 1.185 28. Stammen, Craig, Wsh 1.200 29. LeCure, Sam, Cin 1.204 30. Choate, Randy, Mia/LAD 1.216 31. Casilla, Santiago, SF 1.216 1.235 32. Burnett, Sean, Wsh 33. Parnell, Bobby, NYM 1.238 34. Brach, Brad, SD 1.245 35. Affeldt, Jeremy, SF 1.263

9. Minor, Mike, Atl

10. Latos, Mat, Cin

12. Cueto, Johnny, Cin

13. Buehrle, Mark, Mia

15. Miley, Wade, Ari

16. Hudson, Tim, Atl

17. Arroyo, Bronson, Cin

18. Jackson, Edwin, Wsh

19. Samardzija, Jeff, ChC

20. Capuano, Chris, LAD

22. Detwiler, Ross, Wsh

23. Vogelsong, Ryan, SF

24. Richard, Clayton, SD

Burnett, A.J., Pit

27. Wainwright, Adam, StL

28. Blanton, Joe, Phi/LAD

29. McDonald, James, Pit

Johnson, Josh, Mia

32. Cahill, Trevor, Ari

33. Correia, Kevin, Pit

34. Kennedy, Ian, Ari

35. Gallardo, Yovani, Mil

Rodriguez, Wandy, Hou/Pit

25. Bailey, Homer, Cin

Maholm, Paul, ChN/Atl

14. Niese, Jonathon, NYM

Zimmermann, Jordan, Wsh

11.

21.

26.

30.

31.



1.154

1.161

1.170

1.171

1.171

1.172

1.181

1.207

1.208

1.218

1.219

1.220

1.222

1.223

1.228

1.235

1.240

1.241

1.248

1.262

1.263

1.269

1.281

1.290

1.298

1.301

1.304

ABBREVIATIONS

1B	First base; first baseman
2B	Second base; second baseman;
	double
3B	Third base; third baseman;
00	triple
AB	At bats
AL	American League
AVG	
B	Batting average
-	Bats
BB	Bases on balls (walks)
BF	Batters Faced
С	Catcher
CF	Center field; Center-fielder
CG	Complete game
CS	Caught stealing
DH	Designated hitter
E	Errors
ER	Earned runs
ERA	Earned run average
FA	Free agent
G	Games
GS	Games started
Н	Hits
HBP	Hit by pitch
HR	Home runs
Ht	Height
IP	Innings pitched
 K/9	Strikeouts per 9 innings
K/BB	Strikeouts/walk ratio
L	Left; losses
LF	Left field: left-fielder

TEAMS

AriArizonaAtlAtlantaBalBaltimoreBosBostonChCChicago CubsCinCincinnatiCleClevelandColColoradoCWSChicago WSDetDetroitFlaFloridaHouHoustonKCKansas CityLAALos Angeles AngelsLADLos Angeles DodgersMiaMiamiMilMilwaukeeMinMinnesotaNYMNY MetsNYYNY YankeesOakOaklandPhiPhiladelphiaPitPittsburghSDSan DiegoSeaSeattleSFSan FranciscoStLSt. LouisTBTampa BayTexTexasTorTorontoWshWashington	8
--	---



